

MINUTES

Ordinary Council Meeting 28 July 2020

Table of Contents

1	Declarat	tion of Opening / Acknowledgement of Country	4
2	Apologi	es / Members on Leave of Absence	4
3	(A) Publ	ic Question Time and Receiving of Public Statements	4
	(B) Resp	oonse to Previous Public Questions Taken On Notice	7
4	Applicat	tions for Leave of Absence	8
5	The Rec	eiving of Petitions, Deputations and Presentations	8
6	Confirm	ation of Minutes	8
7	Announ	cements by the Presiding Member (Without Discussion)	8
8	Declarat	tions of Interest	8
•			
Items	s Approve	ed "En Bloc":	10
	10.3	Tender 570/19 - Pavement Marking Services - Appointment of Successful Tenderer	11
	10.4	Tender 577/19 - Concrete Crossovers and Cast In-situ Concrete Paths - Appointment of Successful Tenderer	12
	11.2	Advertising of Amendment to Community Funding Policy - Emergency Relief Donations for Seniors and the Vulnerable	13
	11.3	Investment Report as at 31 May 2020	25
	11.4	Authorisation of Expenditure for the Period 1 May 2020 to 31 May 2020	31
	11.5	Financial Statements as at 31 May 2020	45
	12.2	Advertising of new Meeting Procedures Policy	113
	12.5	New Lease of Robertson Park Tennis Centre to Tennis Association of Western Australia	125
	12.6	Enabling Model for Service Delivery and Best Practice Regulation	127
	12.7	Advertising of new Local Government Property Local Law 2020 and new Election Signs Policy	.129
	12.10	Elected Members Professional Development - 2019/2020	191
	12.11	Information Bulletin	196
Items	s With Dis	scussion	333
	10.1	Waste Strategy Project 2 - Bulk Hard Waste Options Appraisal - Progress Report	333
	11.1	Draft Youth Action Plan 2020-2022	401
	11.6	Adoption of 2020/21 Annual Budget [ABSOLUTE MAJORITY DECISION REQUIRED]	417
	12.1	Report and Minutes of the Audit CommiTtee Meeting held on 30 June 2020	527
	12.4	Advertising of new lease of portion of the Beatty Park Leisure Centre to Beatty Park Physiotherapy Pty Ltd	544
	12.8	Proposed Transfer of Anzac Cottage to the National Trust of Western Australia	548
	12.9	Advertising of amended Development on City Owned and Managed Land Policy	556
	10.2	Tender 576/20 - Pavement Profiling & Supply and Laying of Hot Mixed Asphalt - Appointment of Successful Tenderer	575
	12.3	Appointment of Elected Members and Community Representatives to Advisory Groups	576
13	Motions	of Which Previous Notice Has Been Given	582
14	Questio	ns by Members of Which Due Notice Has Been Given (Without Discussion)	.582
15	Represe	entation on Committees and Public Bodies	582
16	Urgent E	Business	582

17	Confidential Items/Matters For Which the Meeting May be Closed	582
18	Closure	582

MINUTES OF CITY OF VINCENT ORDINARY COUNCIL MEETING HELD VIA E-MEETING AND AT THE ADMINISTRATION AND CIVIC CENTRE 244 VINCENT STREET, LEEDERVILLE ON TUESDAY, 28 JULY 2020 AT 6PM

PRESENT: Mayor Emma Cole Presiding Member

Cr Susan Gontaszewski
Cr Alex Castle
Cr Joanne Fotakis
Cr Jonathan Hallett
Cr Dan Loden
Cr Joshua Topelberg
Cr Sally Smith
South Ward
North Ward
North Ward
North Ward

IN ATTENDANCE: David MacLennan Chief Executive Officer

Andrew Murphy Executive Director Infrastructure &

Environment

Virginia Miltrup Executive Director Community &

Business Services

Vanisha Govender Executive Manager Financial Services

Jay Naidoo A/Executive Director Strategy &

Development

Meluka Bancroft Executive Manager Corporate Strategy &

Governance

Wendy Barnard Council Liaison Officer

Public: Four members of the public.

1 DECLARATION OF OPENING / ACKNOWLEDGEMENT OF COUNTRY

The Presiding Member, Mayor Emma Cole declared the meeting open at 6.00pm and read the following Acknowledgement of Country statement:

"The City of Vincent would like to acknowledge the Traditional Owners of the land, the Whadjuk people of the Noongar nation and pay our respects to Elders past, present and emerging".

2 APOLOGIES / MEMBERS ON LEAVE OF ABSENCE

Cr Ashley Wallace is on leave of absence from 21 – 28 July 2020.

3 (A) PUBLIC QUESTION TIME AND RECEIVING OF PUBLIC STATEMENTS

No questions and statements were submitted prior to the Meeting. The following is a summary of questions and submission received and responses provided at the Meeting. This is not a verbatim record of comments made at the Meeting. Responses to questions not answered at the Meeting will be provided in the next Council Meeting Agenda.

3.1 Andrew Main of North Perth

Yesterday I met with the CEO to discuss my concerns with the lack of, and the inadequate nature of, community consultation undertaken by the City for a number of projects. Some of my questions follow on from this meeting.

- 1. For each of the projects listed below can you please advise the following:
 - Was community engagement conducted? If so:
 - When did this occur?

- Were all residents and ratepayers aware or advised that they could be involved in the consultation process?
- How were residents and ratepayers notified that a consultation process was occurring?
- How was this engagement undertaken, for example written submissions, forums or other.
- How many people participated in the consultation process?
- What was the response of council following the feedback received, for example did the project scope change?
- What was the cost of each project?
- Was consultation in accordance with the City's community consultation policy?

The projects are as follows:

- Beatty Park Reserve
- Demolition of Pavilion
- Replacement of Bollards
- Use of grassed area for car parking
- New landscaping on demolished Pavillon site
- Leake Street open space
- Replacement of bollards
- Landscaping at southern end

Other projects

- Construction of Roundabout at intersection of Lincoln and Wright streets highgate
- Protected bike lane project Carr st West Perth
- Construction of protected bike lane Loftus St Leederville
- Construction of shared path Keith Frame Reserve
- 2. In relation to 'black spot' road funding in general, how and when are residents and ratepayers of the city involved in the process to determine which projects the city seeks funding for?
- 3. In answer to a question I asked at the council meeting on May 19 2020, the City advised that the already overdue consultation for the North Perth traffic calming project would occur 'this financial year'. Given that we are now in a new financial year, and this consultation has not taken place, can you advise when this consultation will occur.

4. Street tree replacement process

The City's approach to the replacement of street trees appears ad-hoc and without reference to a publicly available plan to guide decisions. This can lead to sub-optimal outcomes.

I note that other councils have developed and endorsed plans which detail the tree species that will be planted on each street within their district. In my opinion this enables transparency and good decision making processes. Will the City consider adopting a similar approach.

5. Vincent St bike path damage

Weeks ago concrete was removed and gravel put in its place opposite the intersection with Cleaver St. There are no warning signs and it is dangerous. When will it be repaired?

The Presiding Member, Mayor Emma Cole, thanked Mr Main for his comments.

3.2 Peter Jeffries of Mount Lawley

Mr Jefferies did not apply to be a member of the Arts Advisory Group within the timeframe due to technology issues. He requested that his application be considered by Council at the meeting. He is a former member of the Arts Advisory Group and Coordinator of the Vincent Writers Centre.

The Presiding Member, Mayor Emma Cole, thanked Mr Jeffries for his comments.

3.3 Dudley Maier of Highgate

Built Form Policy

- 1. Tables on pages 21, 47 and 60 specify lot boundary setbacks for lots that are less than or equal to 14 metres wide, and lots that are greater than or equal to 14 metres wide. So what boundary setback applies to lots that are exactly 14m?
- 2. Local Housing Objective P1.8.6 on page 33 requires that developments for single houses and grouped dwellings must demonstrate the capacity to meet a specified sustainability performance standard. The standards shown are the 'global warming potential' and 'net fresh water use'.
 - Given that the 'global warming standard' for single houses and group dwellings is "less than 2,250kg CO_2 equivalent per occupant, per year", how will the City determine at the planning stage how many people will occupy the building, and therefore what the total CO_2 equivalent may be.
- 3. What physical infrastructure, other than the bare minimum required by the National Construction Code, will influence CO₂ equivalent emissions?
- 4. Given that the 'net fresh water usage' standard for single housing and group dwellings is "less than 57 cubic metres per occupant per year" how will the City determine, at the planning stage, how many people will occupy a building and therefore what the net fresh water use may be?
- 5. How can the design possibly affect the amount of fresh water consumed per resident and what physical infrastructure, as opposed to behaviours, impact water usage?
- 6. Have all development applications submitted after 17 June 2020 been required to demonstrate adherence to P1.8.6? If not, why not?
- 7. Given that the policy states that "an urban design study is to be submitted with the development application" has the City been requiring all development applications submitted since 17 June 2020 to include such a document? If not, why not?

Other Questions

- 8. The City's Code of Conduct says that "in order to ensure the Code remains current and relevant it will be reviewed and presented to Council for readoption no more than three months after each ordinary election." Why has the Administration failed to do this, particularly given that the three month expired well before COVID-19 became an issue.
 - The following response was provided by the CEO during the meeting:
 - The CEO advised that the changes to the Local Government Act, passed last year, includes a mandatory Code of Conduct for all Elected Members, so that means that Council does not need to approve its own Code of Conduct.
- 9. Given that case law and legal advice, and the 'Newbury Principles', which states that planning conditions must be imposed for a planning purpose, must fairly and reasonably relate to a development and must be reasonable, can the city confirm that all the recently funding projects funded by the Percent for Art contributions have conformed to the 'Newbury Principles', in particular the free sports casting workshops for Footy Diehards, the Absurdist video game and the music video/documentary.
- 10. Why does the answer to one of my previous questions about the DSR lease say that "the Administration did not engage an external property consultant to assist the lease discussion when the payment of \$8,800 was made on 28 November 2019 to Knight Frank (Pty) Ltd for "lease negotiations for 246 Vincent Street.

The following response was provided by the CEO during the meeting:

The CEO advised that the response included in the 28 July 2020 Agenda to the question submitted at the 16 June 2020 Council Meeting should have stated that the City did engage an external property consultant to assist with the lease discussion - Knight Frank was engaged to provide the market valuation and assist with the initial lease negotiations. The Minutes have been updated to reflect this (as shown in red and strikethrough).

The Presiding Member, Mayor Emma Cole, advised that responses to the above questions would be included in the agenda for the next Ordinary Council Meeting.

There being no further speakers, Public Question Time closed at approximately 6.13pm.

(B) RESPONSE TO PREVIOUS PUBLIC QUESTIONS TAKEN ON NOTICE

These questions were taken on notice at the Ordinary Council Meeting on 16 June 2020.

3.1 Dudley Maier of Highgate

With regards to the lease for 246 Vincent Street:

- What would the total income from the rent component (i.e. excluding the payment for parking) be over the 10 year period if no incentive was involved, the initial payment was \$754,800, and the rent increased by 3% per annum? \$8,652,936 plus GST
- What is 40% of this amount?
 \$3,461,174 plus GST
- Who performed due diligence on the lease proposal?

The responsible legal and property officer in Administration. Administration did not engage an external property consultant to assist in the lease discussion.

Please note that the above amount is higher than the incentive as agreed by the City and the Department of Works (which is \$3,019,200 plus \$25,000 plus GST). The incentive agreed was put forward by the Department of Works, and did not take into account the annual 3% rent increase. This amount was agreed by the Department and the City, and is expressly stated in the Deed of Variation and Extension of Lease.

 Now that the lease for 246 Vincent Street has been finalised, will the Administration make public the valuation that was Attachment 6 of the item that went to the 10 December 2019 Meeting? If not, why not?

The valuation report has commercial value to the valuer and therefore remains confidential in accordance with section 5.23(2)(e)(ii) of the Local Government Act 1995. In respect to the market value, it is not a statutory requirement for the City to release the market value, and it is not Administration's view that it is in the public interest to release the market value.

 What council workshops have been held since 28 April and what topics were discussed at each workshop?

There was a Council Workshop on 26 May, the topics discussed were:

- Public Health Plan
- Policy Review and Development Policy
- Proposed Meeting Procedures Policy Council Proceedings
- Annual Council delegations review
- Place Management 1.9
- Asset Management
- Bulk Hard Waste Options Appraisal
- Future use of 245 Vincent Street, Leederville

- Hyde Park Café Proposal
- Community engagement on budget
- There was also a Workshop on 23 June 2020, the topics discussed were:
- Draft Youth Action Plan 2020-2022
- Lease of Community Building at Woodville Reserve, 10 Farmer Street, North Perth
- Enabling Model for Service Delivery and Best Practice Regulation
- SCP Implementation Audit and Two Year Review
- Policy and Strategy Development and Review Policy
- Governance Framework
- Meeting Procedure Policy
- Future use of 1 Linwood Court, Osborne Park
- Local Government Property Local Law and Election Sign Policy
- Development on City owned and managed land policy
- Financial Hardship Guidelines
- Asset Management Framework

4 APPLICATIONS FOR LEAVE OF ABSENCE

Nil

5 THE RECEIVING OF PETITIONS, DEPUTATIONS AND PRESENTATIONS

Nil

6 CONFIRMATION OF MINUTES

COUNCIL DECISION

Moved: Cr Hallett, Seconded: Cr Castle

That the minutes of the Ordinary Meeting held on 16 June 2020 be confirmed.

CARRIED UNANIMOUSLY (8-0)

For: Mayor Cole, Cr Gontaszewski, Cr Castle, Cr Fotakis, Cr Hallett, Cr Loden, Cr Topelberg and Cr

Smith

Against: Nil

(Cr Wallace was on approved leave of absence for the Meeting.)

7 ANNOUNCEMENTS BY THE PRESIDING MEMBER (WITHOUT DISCUSSION)

Nil

8 DECLARATIONS OF INTEREST

- **8.1** Cr Alex Castle declared an impartiality interest in Item 12.3 Appointment of Elected Members and Community Representatives to Advisory Groups. The extent of her interest is that she is an acquaintance of several of the nominees for positions on the Advisory Groups.
- **8.2** Cr Sally Smith declared an impartiality interest in Item 12.3 Appointment of Elected Members and Community Representatives to Advisory Groups. The extent of her interest is that one of the community nominees was a colleague of hers.

- **8.3** Cr Jonathan Hallett declared an impartiality interest in Item 12.3 Appointment of Elected Members and Community Representatives to Advisory Groups. The extent of his interest is that he has previously worked with one of the community applicants.
- 8.4 Mayor Emma Cole declared an impartiality interest in Item 12.3 Appointment of Elected Members and Community Representatives to Advisory Groups. The extent of her interest is that one of the community nominees is an acquaintance of hers.
- 8.5 Cr Alex Castle declared a financial interest in Item 12.8 Proposed Transfer of Anzac Cottage to the National Trust of Western Australia. The extent of her interest is that the Friends of ANZAC Cottage are clients of her business.
- **8.6** Cr Susan Gontaszewski declared an impartiality interest in Item 12.3 Appointment of Elected Members and Community Representatives to Advisory Groups. The extent of her interest is that she has a personal association with one of the nominees for the Arts Advisory Group.
- 8.7 Cr Joanne Fotakis declared an impartiality interest in Item 12.3 Appointment of Elected Members and Community Representatives to Advisory Groups. The extent of her interest is that she served on the City of Vincent's Arts Advisory Group with two of the nominees, and one of the nominees displayed one of her yard signs during the 2017 Local Government election campaign.
- 8.8 Cr Alex Castle declared a financial interest in Item 12.3 Appointment of Elected Members and Community Representatives to Advisory Groups. The extent of her interest is that her daughter babysits for one of the applicants for the Advisory Groups.

REPORTS

The Presiding Member, Mayor Emma Cole, advised the meeting of:

(a) Items which are the subject of a question, comment or deputation from Members of the Public, being:

Item 12.3.

(b) Items which require an Absolute Majority decision which have not already been the subject of a public question/comment, being:

Item 11.6.

(c) Items which Council Members/Officers have declared a financial or proximity interest, being: Items 12.3, 12.8.

The Presiding Member, Mayor Emma Cole, requested Council Members to indicate:

(d) Items which Council Members wish to discuss which have not already been the subject of a public question/comment or require an absolute majority decision and the following was advised:

COUNCIL MEMBER	ITEMS TO BE DISCUSSED
Cr Gontaszewski	12.4, 12.9
Cr Castle	11.1
Cr Loden	10.2
Cr Topelberg	10.1, 12.1, 12.8

The Presiding Member, Mayor Emma Cole therefore requested the Chief Executive Officer, David MacLennan, to advise the meeting of:

(e) Unopposed items which will be moved "En Bloc", being:

Items 10.3, 10.4, 11.2, 11.3, 11.4, 11.5, 12.2, 12.5, 12.6, 12.7, 12.10 and 12.11

(f) Confidential Reports which will be considered behind closed doors, being:

ITEMS APPROVED "EN BLOC":

The following Items were adopted unopposed and without discussion "En Bloc", as recommended:

RECOMMENDATION

That the following unopposed items be adopted "En Bloc", as recommended:

Items 10.3, 10.4, 11.2, 11.3, 11.4, 11.5, 12.2, 12.5, 12.6, 12.7, 12.10 and 12.11

10.3 TENDER 570/19 - PAVEMENT MARKING SERVICES - APPOINTMENT OF SUCCESSFUL TENDERER

Attachments: 1. Evaluation Worksheet - Confidential

RECOMMENDATION:

That Council ACCEPTS the tender submitted by Line Marking Specialists (Bay Corporation Pty Ltd) for Tender 570/19 for Pavement Marking Services.

COUNCIL DECISION ITEM 10.3

Moved: Cr Topelberg, Seconded: Cr Castle

That the recommendation be adopted.

CARRIED UNANIMOUSLY "EN BLOC" (8-0)

(Cr Wallace was on approved leave of absence for the Meeting.)

10.4 TENDER 577/19 - CONCRETE CROSSOVERS AND CAST IN-SITU CONCRETE PATHS - APPOINTMENT OF SUCCESSFUL TENDERER

Attachments: 1. Evaluation Schedule - Confidential

RECOMMENDATION:

That Council ACCEPTS the tender submitted by Cobblestone Concrete Pty Ltd for Tender 577/19 for the construction of Concrete Crossovers and Cast In-situ Concrete Paths.

COUNCIL DECISION ITEM 10.4

Moved: Cr Topelberg, Seconded: Cr Castle

That the recommendation be adopted.

CARRIED UNANIMOUSLY "EN BLOC" (8-0)

(Cr Wallace was on approved leave of absence for the Meeting.)

11.2 ADVERTISING OF AMENDMENT TO COMMUNITY FUNDING POLICY - EMERGENCY RELIEF DONATIONS FOR SENIORS AND THE VULNERABLE

Attachments: 1. Draft Policy 3.10.11 - Community Funding 1.

RECOMMENDATION:

That Council:

- 1. APPROVES the amendment to Policy 3.10.11 Community Funding, at Attachment 1;
- 2. AUTHORISES the Chief Executive Officer to provide local public notice of the amended Policy 3.10.11 Community Funding for a period of 21 days; and
- 3. NOTES that at the conclusion of the public notice period any submissions received would be presented to Council for consideration.

COUNCIL DECISION ITEM 11.2

Moved: Cr Topelberg, Seconded: Cr Castle

That the recommendation be adopted.

CARRIED UNANIMOUSLY "EN BLOC" (8-0)

(Cr Wallace was on approved leave of absence for the Meeting.)



Responsible directorate	Community and Business Services
Responsible team	Community Partnerships
Responsible officer	Senior Community Partner
Affected teams	Community Partnerships
Legislation / local law requirements	Section 135 of the Health Act 1911 Schedule 3.1 of the Local Government Act 1995.
Relevant delegations	Delegation 2.2.19 - Defer payment, grant discounts, waive fees or write off debts
Related policy procedures and documents	Council Policy No. 3.8.3 – Concerts and Event Council Policy No. 7.6.9 – Heritage Assistance Fund. Sustainable Environment Strategy. Community Funding Application and Assessment Overview Collaborative Grants Application Form Community Innovation Application Form Community Support Grants Application Form Cultural Kickstart Application Form Donations Application Form Female Sports Participation Grants Form Transport Assistance Application Form Youth Development Grants Application Form Reduction or Waiving of Fees Application Form

PURPOSE

The City of Vincent regularly receives requests from a range of community groups, organisations and individuals for the provision of financial support towards projects, programs, events and other initiatives. The total sum of these requests exceeds the level of financial support available, and as such, it is not possible to provide support in every instance.

This Policy outlines the various Community Funding opportunities available from the City of Vincent with the specific funding category purpose and eligibility criteria then guiding the level of financial support that may or may not be provided.

The Community Funding opportunities outlined in this policy are solely for the purpose of delivering positive outcomes in the City of Vincent for the local community.

Applicants are not guaranteed funding and no applicant can be guaranteed full funding. Any initiatives previously supported through Community Funding cannot be guaranteed funding in future years and this should be closely considered when developing an application.

This Policy is supported by specific funding category guidelines, criteria and application forms that Administration may update from time-to-time to ensure Community Funding reflects Council and community priorities.

Page | 1 TRIM Reference: D20/80595



The availability of financial support remains subject to Community Funding allocations within Council's Annual Budget that may vary from year-to-year based upon Council and community priorities.

Council's Advisory Groups may be consulted in the assessment of Community Funding applications based upon their Terms of Reference and specific expertise.

OBJECTIVE

- To provide financial assistance through grants, sponsorship, donations, waivers and in-kind support which assist groups, organisations and individuals to deliver positive community outcomes.
- To utilise community funding as a strategic opportunity to strengthen quality of life within Vincent through improved community engagement, partnerships and participation
- To complement and support both Council and community priorities through a range of community funding initiatives

SCOPE

This Policy applies to City of Vincent based groups, community groups, not-for-profit organisations and charities located in or servicing the local community, schools located within the City of Vincent, organisations and individuals seeking financial support towards projects, programs, events and other initiatives.

POLICY

The City of Vincent recognises that community funding provides a significant opportunity to work collaboratively with the local groups, organisations and individuals to deliver activities which increase social participation, promote social inclusion and strengthen connections within our community. A variety of funding initiatives are offered each year to meet the diverse range of interests, demands and priorities throughout the Vincent community.

1. Seeding Grants

Seeding Grants aim to support City of Vincent based groups, organisations and individuals seeking to implement a new, innovative project that will benefit the local community. 'Cultural Kickstart' grants are available for new projects related to cultural development, artistic development, community art projects or events. 'Community Innovation' grants are available for new projects related to community development, education or recreation.

Grant applications are assessed and approved by Administration based upon funding category guidelines and criteria. A one-off amount up to \$5,000 may be available for each individual project through this funding category.

2. Community Support Grants

Community Support Grants aim to support City of Vincent based groups, organisations and individuals to deliver programs and services that address key social issues impacting the local community. Grants are available for programs and services that demonstrate outcomes that will build a strong and resilient community as well as initiatives that ensure the ongoing sustainability of community organisations.

Page | 2 TRIM Reference: D20/80595



Grant applications are assessed and approved by Administration based upon funding category guidelines and criteria. An amount up to \$10,000 may be available for each individual program or service through this funding category.

3. Youth Development Grants

Youth Development Grants aim to support young people within the City of Vincent who are dedicated to addressing key social, economic and environmental issues within the local community. Focus areas include community and social entrepreneurship, environment and sustainability, arts and creative expression, and leadership and personal development.

Grant applications are assessed and approved by Administration based upon funding category guidelines and criteria. An amount up to \$1,000 may be available for each individual program or service through this funding category

4. Collaborative Grants

Collaborative Grants aim to establish partnerships between the City of Vincent and service delivery agencies that reside and/or operate within our local community in order to effectively respond to a recognised community focus area as determined by Council. This focus area will be reviewed on an annual basis to ensure alignment with Council priorities and community demands.

Funding applications are considered and approved by an Assessment Panel comprising Council representatives. An amount up to \$85,000 may be available for each individual project, program or service through this funding category.

5. Female Sports Participation Grants

Female Sports Participation Grants aim to support City of Vincent based sport and recreation clubs and State Sporting Associations to establish activities, programs or projects that promote and encourage equal participation of women and girls in sport. Grant applications are assessed and approved by Administration based upon funding category guidelines and criteria. An amount up to \$2,000 may be available for each individual activity, program or project through this funding category.

6. Festival and Event Sponsorship

Festival and Event Sponsorship aims to support City of Vincent based groups and organisations to deliver festivals, events and other similar activities which contribute to community vibrancy. Sponsorship will be provided through direct funding and/or in-kind services with the level of support determined by the value to the Vincent community in terms of economic, cultural and social outcomes. Through a formal Sponsorship Agreement applicants are be required to acknowledge support from the City of Vincent.

Sponsorship applications are assessed annually by Council's Arts Advisory Group who provide a recommendation to Council for formal consideration. There is no maximum amount of funding for each festival or event through this funding category with amounts awarded based on alignment with the Guidelines and Criteria as well as Council priorities.

Applicants should also refer to Council Policy No. 3.8.3 - Concerts and Events.

Page | 3 TRIM Reference: D20/80595



7. Town Team Grants

Town Team Grants aim to support the six recognised Town Teams within the City of Vincent (Beaufort Street Network, Leederville Connect, Mt Hawthorn Hub, North Perth Local, Northbridge Common and West End Arts Precinct) to deliver initiatives that improve the performance of Town Centres and/or assistance with their ongoing governance and sustainability.

Grant applications are assessed and approved by Administration based upon funding category guidelines, Town Centre Place Plans and Town Team Action Plans. An equal amount of funding will be made available to each Town Team annually, subject to Community Funding allocations within Council's Annual Budget

Environmental Grants

Environmental Grants are designed to assist and encourage schools, community groups and organisations to implement local projects or initiatives that align with the objectives of the City of Vincent Sustainable Environment Strategy.

Grant applications are assessed and approved by Administration based upon funding category guidelines and criteria. An amount up to \$2,000 may be available for each individual project, program orservice through this funding category.

9. Heritage Assistance Fund

The Heritage Assistance Fund provides financial assistance to persons who wish to undertake approved heritage conservation projects on places listed on the City of Vincent Municipal Heritage Inventory. Applicants should also refer to *Council Policy No.* 7.6.9 – *Heritage Assistance Fund*.

Grant applications are assessed and approved by Administration based upon funding category guidelines and criteria. An amount up to \$5,000 may be available as a matched grant of 50% for each individual project through this funding category.

10. Heritage Plaques Program

The Heritage Plaques Program provides financial assistance to persons who wish to install a plaque or alterative form of interpretation to recognise and celebrate places of heritage interest in the City of Vincent that are either in situ or have been demolished.

Grant applications are assessed and approved by Administration based upon funding category guidelines and criteria. An amount up to \$1,000 may be available as a matched grant of 50% for each individual project through this funding category.

11. Active Transport Schools Grants

Active Transport Schools Grants provide financial assistance for schools located within the City of Vincent towards Active Transport Events, Bike Education and/or Partnered Perth Bike Network (PBN) Connecting Schools Grants. The grants should encourage, support and celebrate children, parents and staff in the City to choose active transport options to get to and from school.

Grant applications are assessed and approved by Administration based upon funding category guidelines and criteria. An amount up to \$1,000 may be available for each individual program or service through this funding category.

Page | 4 TRIM Reference: D20/80595



12. Active Transport Community Initiatives Grants

Active Transport Community Initiatives Grants provide financial assistance to eligible community groups and not-for-profit organisations to help fund community programs that promote or assists the community to engage in active transport. The grant can be applied to the presentation of a one off event or the development of a program which encourages, supports or celebrates initiatives that promote Vincent residents choosing active transport options.

Grant applications are assessed and approved by Administration based upon funding category guidelines and criteria. An amount up to \$2,500 may be available for each individual program or service through this funding category.

13. Transport Assistance

Transport Assistance is provided to eligible residents who have difficulty accessing transport to and from medical appointments. Such assistance is provided through direct referral to community based organisations that provide transport services or through prepaid taxi vouchers.

Requests for assistance are assessed and approved by Administration based upon funding category guidelines and criteria. An amount up to \$100 may be available to individuals and \$150 may be available to each couple annually, in the form of pre- paid taxi vouchers, through this funding category.

14. Special Assistance Welfare

Special Assistance Welfare is provided by the City of Vincent to undertake repairs on a property and/or remove items to prevent the serving of a notice under Section 135 of the *Health Act 1911* "Unfit for Human Habitation" or Schedule 3.1 of the *Local Government Act 1995*. Such support is provided where an individual requires financial assistance to improve the condition of their premises with any funds paid directly to service providers/businesses engaged to undertake the works. No funds are paid to the individual(s) inhabiting the property.

Determinations regarding the provision of Special Welfare Assistance and the amounts required are made by Administration on a case-by-case basis.

15. Donations

General donations towards not-for-profit organisations and charities located in or servicing the local community will be considered where such assistance supports the delivery of projects, programs or services. The applicant must identify the specific community need or benefit based upon local research or consultation.

Donation requests are assessed and approved by Administration. An amount up to \$500 may be available.

16. Waiving of Fees (including In-kind Donations)

The waiving or reduction of fees for community groups, organisations and individuals will be considered where such assistance supports the delivery of projects, programs, services or fundraising initiatives. The applicant must identify the specific community benefits associated with their activity and demonstrate their limited financial capacity to pay relevant fees.

This may include (but is not limited to):

The hire of community facilities and town halls (bonds excluded)

Page | 5 TRIM Reference: D20/80595



- Banner pole hire
- Road closures/obstructions and special event parking
- The hire of parks, reserves and playing fields
- Street entertainment and busking permits;
- Stall Holder / Trader Permits (except food related stalls)

Waiver requests are assessed and approved by Administration. An amount up to \$2,000-may be available with any requests above this amount requiring decision making by Council

17. Emergency Relief Donations

Emergency Relief Donations may be available to residents who are considered vulnerable due to experiencing hardship, or being at risk of hardship during a declared State of Emergency. The donation shall be in the form of the purchase of essential goods and/or services for the affected resident. No cash donations are permitted under this funding stream.

Administration will determine the level of need on a case by case basis and following investigation of whether appropriate assistance is available through other existing emergency relief programs or services.

A total amount of up to \$500 over a six month period may be available for each individual through this funding category.

DEFINITIONS

"Donation" is a cash contribution to an organisation or group for the purpose of assisting an activity, event or program with a charitable, welfare or community service orientated purpose.

"Emergency Relief Donation" is a charitable contribution of essential goods and/or services made to eligible residents during a declared state of emergency.

"Fees and Charges" are stipulated monetary amounts established through Council's Annual Fees and Charges Schedule and levied where an organisation, group or individual seeks to use of a City of Vincent managed facility or reserve.

"Grant" is a cash contribution made to an organisation or group for the sole purpose of delivering a specific project with mutually agreed outcomes and performance measures. Grants must be fully acquitted at the conclusion of the project.

"In-kind donation" is a contribution to an organisation or group through the provision of City of Vincent services, resources and facilities although no monies are physically exchanged.

"Sponsorship" is a cash and/or in-kind contribution to an organisation or group for a specific purpose or event where the City of Vincent receives public recognition for its contribution in a manner negotiated by both parties. Sponsorship must be fully acquitted at the conclusion of the project or event.

Page | 6 TRIM Reference: D20/80595



OFFICE USE ONLY	
Initial Council adoption	DATE: 27/06/2017, REF# D17/67260
Reviewed / Amended (An annual review of Collaborative Grants is required under clause 4)	DATE: 24/07/2018, REF#: D19/36552 DATE: 18/09/2018, REF#: D19/133707
Next Review Date	DATE: 12/05/2020,

Page | 7 TRIM Reference: D20/80595



Attachment 1: Community Funding Application and Assessment Overview

Funding Category	Eligibility	Maximum Amount	Application Deadline	Assessment & Approval Process
Seeding Grants	Not-for-profit organisations, clubs, associations, social enterprises, and registered charities	\$5,000	Applications accepted throughout the year until funds are exhausted	Administration will assess applications based on category guidelines and criteria, including alignment with Council's strategic priorities
Community Support Grants	Not-for-profit organisations, clubs, associations, social enterprises, and registered charities	\$10,000	Applications accepted throughout the year until funds are exhausted	Administration will assess applications based on category guidelines and criteria, including alignment with Council's strategic priorities
Youth Development Grants	Not-for-profit organisations, clubs, associations, social enterprises, registered charities and individuals	\$1,000	Applications accepted throughout the year	Administration will assess applications based on category guidelines and criteria, including alignment with Council's strategic priorities
Collaborative Grants	Service delivery agencies, not-for-profit organisations, social Enterprises and registered charities	\$85,000	Annually in September or as specific community needs are identified by Council.	Assessment Panel comprising Council and Administration representatives will assess applications based on category guidelines and criteria

Page | 8



Funding Category	Eligibility	Maximum Amount	Application Deadline	Assessment & Approval Process
Female Sports Participation Grants	Not-for-profit organisations, State Sporting associations and sport and recreation clubs.	\$2,000	Applications accepted throughout the year.	Administration will assess applications based on category guidelines and criteria, including alignment with Council's strategic priorities
Festival and Event Sponsorship	Not-for-profit organisations, clubs, associations, social enterprises, and registered charities	N/A	Annually in March	Administration will assess applications based on category guidelines and criteria, and prepare a report for consideration at an Ordinary Meeting of Council
Town Team Grants	Beaufort Street Network, Leederville Connect, Mount Hawthorn Hub, North Perth Local, and OnWilliam- Northbridge Common and West End Arts Precinct	Subject to Annual Budget	Applications accepted throughout the year until specific Town Team funds are exhausted	Administration will assess applications based on Town Centre Place Plans, Town Team Action Plans, and category guidelines and criteria
Environmental Grants	Schools, not-for-profit organisations, clubs, associations, social enterprises, and registered charities	\$2,000	Annually in March	Administration will assess applications based on category guidelines and criteria, including alignment with Council's strategic priorities
Heritage Assistance Fund	Property owners with a place on the City of Vincent Municipal Heritage Inventory and/or State Register of Heritage Places or within a heritage area	50% of the total cost of works up to \$5,000 maximum	Applications accepted throughout the year until funds are exhausted or as specific needs are identified by Heritage Officers	Administration will assess applications based on category guidelines and criteria, including alignment with Council's strategic priorities

Page | 9 TRIM Reference: D20/80595



Funding Category	Eligibility	Maximum Amount	Application Deadline	Assessment & Approval Process
Heritage Plaques Program	Property owners and not- for-profit organisations	50% contribution up to \$1,000 maximum	Applications accepted throughout the year until funds are exhausted	Administration will assess applications based on category guidelines and criteria, including alignment with Council's strategic priorities
Active Transport Schools Grants	Schools	\$1,000	Applications accepted throughout the year until funds are exhausted	Administration will assess applications based on category guidelines and criteria, including alignment with Council's strategic priorities
Active Transport Community Initiatives Grants	Not-for-profit organisations, clubs, associations, social enterprises, and registered charities	\$2,500	Applications accepted throughout the year until funds are exhausted	Administration will assess applications based on category guidelines and criteria, including alignment with Council's strategic priorities
Transport Assistance	Residents with demonstrated difficulty accessing transport to attend medical appointments	\$100 for individuals or \$150 for couples	Applications accepted throughout the year until funds are exhausted	Administration will assess applications based on category guidelines and criteria, and the availability of alternative Home and Community Care (HaCC) services
Special Assistance Welfare	Residents requiring property repairs to prevent serving of a notice under Section 135 of the Health Act 1911 or Schedule 3.1 of the Local Government Act 1995	N/A	N/A	Administration will assess situations where such assistance is required on a case-by-case basis

Page | 10 TRIM Reference: D20/80595



Funding Category	Eligibility	Maximum Amount	Application Deadline	Assessment & Approval Process
Donations	Non-profit-organisations and registered charities	\$500	Applications accepted throughout the year until funds are exhausted	Administration will assess applications based on category guidelines and criteria, including alignment with Council's strategic priorities
Waiving of Fees	Not-for-profit organisations, clubs, associations, social enterprises, registered charities and individuals	\$2,000	Applications accepted throughout the year	Administration will assess applications based on category guidelines and criteria, including alignment with Council's strategic priorities
Emergency Relief Donations	Residents	\$500	Applications are accepted during a declared emergency or disaster	Administration will assess applications based on category guidelines and criteria, and the availability of alternative emergency relief services

Page | 11 TRIM Reference: D20/80595

11.3 INVESTMENT REPORT AS AT 31 MAY 2020

Attachments: 1. Investment report as at 31 May 2020 U

RECOMMENDATION:

That Council NOTES the Investment Report for the month ended 31 May 2020 as detailed in Attachment 1.

COUNCIL DECISION ITEM 11.3

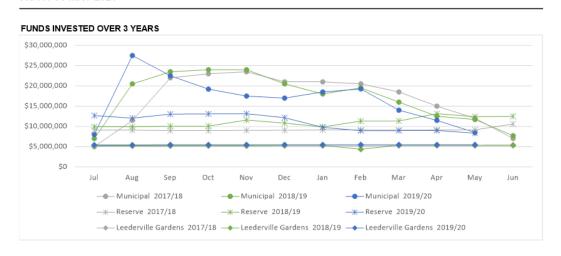
Moved: Cr Topelberg, Seconded: Cr Castle

That the recommendation be adopted.

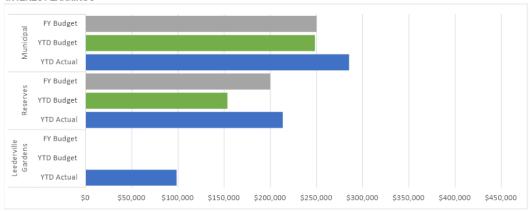
CARRIED UNANIMOUSLY "EN BLOC" (8-0)

Cr Wallace was on approved leave of absence for the Meeting.)

CITY OF VINCENT INVESTMENT PERFORMANCE AS AT 31 MAY 2020



INTEREST EARNINGS



INTEREST RATE COMPARISON



1

CITY OF VINCENT INVESTMENT POLICY COMPLIANCE AS AT 31 MAY 2020

TOTAL PORTFOLIO EXPOSURE

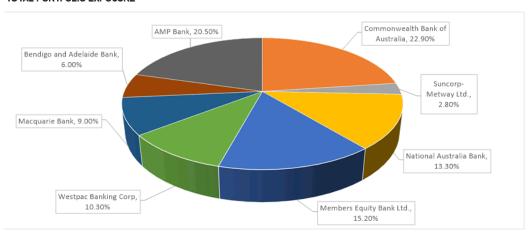
0.00%

10.00%

20.00%

30.00%

40.00%



A-1+ A-1 A-2

50.00%

■ Investment Policy Limit ■ Maximum Invested

60.00%

70.00%

80.00%

90.00%

100.00%

FOSSIL FUEL INVESTMENT \$50,000,000 100.00% 90.00% \$40,000,000 80.00% 70.00% 60.00% \$30,000,000 50.00% \$20,000,000 40.00% 30.00% \$10,000,000 20.00% 10.00% \$0 0.00% Jul-19 Aug-19 Sep-19 Oct-19 Nov-19 Dec-19 Jan-20 Feb-20 Mar-20 Apr-20 May-20 Jun-20 Non Fossil Fuel Investment (\$) Fossil Fuel Investment (\$) ---- % of Non Fossil Fuel Investment

2

 $^{* \}textit{Selection of non fossil fuel investments is based on information provided by www.marketforces.org.au.} \\$

CITY OF VINCENT INVESTMENT PORTFOLIO AS AT 31 MAY 2020

	Municipal	Reserve	Trust	Leederville Gardens Inc Surplus Trust	Total	Total
	\$	\$	\$	\$	\$	%
BY INVESTMENT HOLDINGS						
Operating Accounts	5,515,971	1,100,396	0	0	6,616,367	22.9%
Term Deposits	8,500,000	8,330,410	0	5,477,621	22,308,031	77.1%
Equity Shares	11,000 14,026,971	9,430,806	0 0	5,477,621	11,000 28,935,398	0.0% 100.0 %
BY INSTITUTION						
Bendigo and Adelaide Bank	1,750,000	0	0	0	1,750,000	6.0%
Commonwealth Bank of Australia	5,515,971	1,100,396	0	0	6,616,367	22.9%
Members Equity Bank Ltd.	1,500,000	994,448	0	1,910,419	4,404,867	15.2%
National Australia Bank	1,750,000	0	0	2,107,457	3,857,457	13.3%
North Perth Community Bank	11,000	0	0	0	11,000	0.0%
Suncorp-Metway Ltd.	0	792,423	0	0	792,423	2.8%
Westpac Banking Corp	0	1,520,118	0	1,459,745	2,979,863	10.3%
AMP Bank	3,500,000	2,431,695	0	0	5,931,695	20.5%
Macquarie Bank	0	2,591,726	0	0	2,591,726	9.0%
	14,026,971	9,430,806	0	5,477,621	28,935,398	100.0%
DV CDEDIT DATINGS (SUODT TEDM	ICCIIE)					
BY CREDIT RATINGS (SHORT-TERM A-1+	7,265,971	2,620,514	0	3,567,202	13,453,687	46.5%
A-1	0	4,137,519	0	0	4,137,519	14.3%
A-2	6,761,000	2,672,773	0	1,910,419	11,344,192	39.2%
	14,026,971	9,430,806	0	5,477,621	28,935,398	100.0%
DV TERMS						
	5.515.971	1.100.396	0	0	6.616.367	22.9%
0-30 days	5,515,971 0	1,100,396 0	0	0	6,616,367 0	
0-30 days 31-90 days	0	1,100,396 0 753,370	0 0 0	0 0 0	0	0.0%
0-30 days 31-90 days 91-180 days	0 5,000,000	0 753,370	0	0	0 5,753,370	0.0% 19.9%
0-30 days 31-90 days 91-180 days 181-270 days	0	0	0	0	0	0.0% 19.9% 29.3%
0-30 days 31-90 days 91-180 days 181-270 days 270-365 days	0 5,000,000 3,500,000	0 753,370 4,985,314	0 0 0	0 0 0	0 5,753,370 8,485,314	0.0% 19.9% 29.3%
BY TERMS 0-30 days 31-90 days 91-180 days 181-270 days 270-365 days > 1 year	5,000,000 3,500,000 0	0 753,370 4,985,314 2,591,726	0 0 0	0 0 0 5,477,621	0 5,753,370 8,485,314 8,069,347	22.9% 0.0% 19.9% 29.3% 27.9%
0-30 days 31-90 days 91-180 days 181-270 days 270-365 days > 1 year	5,000,000 3,500,000 0 11,000	0 753,370 4,985,314 2,591,726 0	0 0 0 0	0 0 0 5,477,621 0	0 5,753,370 8,485,314 8,069,347 11,000	0.0% 19.9% 29.3% 27.9%
0-30 days 31-90 days 91-180 days 181-270 days 270-365 days > 1 year	0 5,000,000 3,500,000 0 11,000 14,026,971	0 753,370 4,985,314 2,591,726 0 9,430,806	0 0 0 0 0	0 0 0 5,477,621 0 5,477,621	0 5,753,370 8,485,314 8,069,347 11,000 28,935,398	0.0% 19.9% 29.3% 27.9%
0-30 days 31-90 days 91-180 days 181-270 days 270-365 days > 1 year BY MATURITY 0-30 days	0 5,000,000 3,500,000 0 11,000 14,026,971	0 753,370 4,985,314 2,591,726 0 9,430,806	0 0 0 0 0	0 0 0 5,477,621 0 5,477,621	0 5,753,370 8,485,314 8,069,347 11,000 28,935,398	0.0% 19.9% 29.3% 27.9% 100.0%
0-30 days 31-90 days 91-180 days 181-270 days 270-365 days > 1 year BY MATURITY 0-30 days 31-90 days	0 5,000,000 3,500,000 0 11,000 14,026,971 9,015,971 3,000,000	0 753,370 4,985,314 2,591,726 0 9,430,806 2,887,267 3,198,443	0 0 0 0 0	0 0 0 5,477,621 0 5,477,621 1,459,745 4,017,876	0 5,753,370 8,485,314 8,069,347 11,000 28,935,398 13,362,983 10,216,319	0.0% 19.9% 29.3% 27.9% 100.0% 46.2% 35.3%
0-30 days 31-90 days 91-180 days 181-270 days 270-365 days > 1 year BY MATURITY 0-30 days 31-90 days 91-180 days	9,015,971 3,000,000 2,000,000	0 753,370 4,985,314 2,591,726 0 9,430,806 2,887,267 3,198,443 753,370	0 0 0 0 0	0 0 0 5,477,621 0 5,477,621 1,459,745 4,017,876 0	0 5,753,370 8,485,314 8,069,347 11,000 28,935,398 13,362,983 10,216,319 2,753,370	0.0% 19.9% 29.3% 27.9% 100.0% 46.2% 35.3% 9.5%
0-30 days 31-90 days 91-180 days 181-270 days 270-365 days > 1 year BY MATURITY 0-30 days 31-90 days 91-180 days 181-270 days	9,015,971 3,000,000 2,000,000 3,500,000 11,000 14,026,971	0 753,370 4,985,314 2,591,726 0 9,430,806 2,887,267 3,198,443 753,370 2,591,726	0 0 0 0 0	0 0 0 5,477,621 0 5,477,621 1,459,745 4,017,876 0 0	0 5,753,370 8,485,314 8,069,347 11,000 28,935,398 13,362,983 10,216,319 2,753,370 2,591,726	0.0% 19.9% 29.3% 27.9% 100.0% 46.2% 35.3% 9.5% 9.0%
0-30 days 31-90 days 91-180 days 181-270 days 270-365 days > 1 year BY MATURITY 0-30 days 31-90 days 91-180 days 181-270 days 270-365 days	9,015,971 3,000,000 2,000,000 3,500,000 11,000 14,026,971	0 753,370 4,985,314 2,591,726 0 9,430,806 2,887,267 3,198,443 753,370 2,591,726 0	0 0 0 0 0	0 0 0 5,477,621 0 5,477,621 1,459,745 4,017,876 0 0	0 5,753,370 8,485,314 8,069,347 11,000 28,935,398 13,362,983 10,216,319 2,753,370 2,591,726 0	0.0% 19.9% 29.3% 27.9% 100.0% 46.2% 35.3% 9.5% 9.0% 0.0%
0-30 days 31-90 days 91-180 days 181-270 days 270-365 days	9,015,971 3,000,000 2,000,000 3,500,000 11,000 14,026,971	0 753,370 4,985,314 2,591,726 0 9,430,806 2,887,267 3,198,443 753,370 2,591,726	0 0 0 0 0	0 0 0 5,477,621 0 5,477,621 1,459,745 4,017,876 0 0	0 5,753,370 8,485,314 8,069,347 11,000 28,935,398 13,362,983 10,216,319 2,753,370 2,591,726	0.0% 19.9% 29.3% 27.9% 100.0% 46.2% 35.3% 9.5% 9.0% 0.0%
0-30 days 31-90 days 91-180 days 181-270 days 270-365 days > 1 year BY MATURITY 0-30 days 31-90 days 91-180 days 181-270 days 270-365 days	9,015,971 3,000,000 2,000,000 0 11,000 0 11,000	0 753,370 4,985,314 2,591,726 0 9,430,806 2,887,267 3,198,443 753,370 2,591,726 0	0 0 0 0 0	0 0 0 5,477,621 0 5,477,621 1,459,745 4,017,876 0 0 0	0 5,753,370 8,485,314 8,069,347 11,000 28,935,398 13,362,983 10,216,319 2,753,370 2,591,726 0 11,000	0.0% 19.9% 29.3% 27.9% 100.0% 46.2% 35.3% 9.5% 9.0% 0.0%
0-30 days 31-90 days 91-180 days 181-270 days 270-365 days > 1 year BY MATURITY 0-30 days 31-90 days 91-180 days 181-270 days 270-365 days > 1 year	9,015,971 3,000,000 2,000,000 0 11,000 14,026,971	0 753,370 4,985,314 2,591,726 0 9,430,806 2,887,267 3,198,443 753,370 2,591,726 0 0 9,430,806	0 0 0 0 0	0 0 0 5,477,621 0 5,477,621 1,459,745 4,017,876 0 0 0	0 5,753,370 8,485,314 8,069,347 11,000 28,935,398 13,362,983 10,216,319 2,753,370 2,591,726 0 11,000	0.0% 19.9% 29.3% 27.9% 100.0% 46.2% 35.3% 9.5% 9.0% 0.0%
0-30 days 31-90 days 91-180 days 181-270 days 270-365 days > 1 year BY MATURITY 0-30 days 31-90 days 91-180 days 181-270 days 270-365 days > 1 year	9,015,971 3,000,000 2,000,000 0 11,000 14,026,971	0 753,370 4,985,314 2,591,726 0 9,430,806 2,887,267 3,198,443 753,370 2,591,726 0 0 9,430,806	0 0 0 0 0	0 0 0 5,477,621 0 5,477,621 1,459,745 4,017,876 0 0 0	0 5,753,370 8,485,314 8,069,347 11,000 28,935,398 13,362,983 10,216,319 2,753,370 2,591,726 0 11,000 28,935,398	0.0% 19.9% 29.3% 27.9% 100.0% 46.2% 35.3% 9.5% 9.0% 0.0% 100.0%
0-30 days 31-90 days 91-180 days 181-270 days 270-365 days > 1 year BY MATURITY 0-30 days 31-90 days 181-270 days 181-270 days > 1 year	0 5,000,000 3,500,000 0 11,000 14,026,971 9,015,971 3,000,000 2,000,000 0 0 11,000 14,026,971	0 753,370 4,985,314 2,591,726 0 9,430,806 2,887,267 3,198,443 753,370 2,591,726 0 0 9,430,806	0 0 0 0 0	0 0 0 5,477,621 0 5,477,621 1,459,745 4,017,876 0 0 0 5,477,621	0 5,753,370 8,485,314 8,069,347 11,000 28,935,398 13,362,983 10,216,319 2,753,370 2,591,726 0 11,000 28,935,398	0.0% 19.9% 29.3% 27.9% 100.0% 46.2% 35.3% 9.5% 9.0% 0.0% 100.0%

J

CITY OF VINCENT INVESTMENT INTEREST EARNINGS AS AT 31 MAY 2020

NUNICIPAL FUNDS 248,326 404,600 250,000 420,000 Interest Earnings 285,217 502,804 285,217 526,801 % Income to Budget 114,86% 124,27% 114,09% 125,43% RESERVE FUNDS					
S					
MUNICIPAL FUNDS Budget 248,326 404,600 250,000 420,000 Interest Earnings 285,217 502,804 285,217 526,801 % Income to Budget 114,86% 124,27% 114,09% 125,43% RESERVE FUNDS Budget 153,552 206,000 200,000 226,060 Interest Earnings 213,489 268,488 213,489 295,189 % Income to Budget 139,03% 130,33% 106,74% 130,58% LEEDERVILLE GARDENS INC SURPLUS TRUST Budget 0 0 0 0 Interest Earnings 98,473 129,660 98,473 141,214 % Income to Budget 401,878 610,600 450,000 646,060 Interest Earnings 597,179 900,952 597,179 932,204 % Income to Budget 148,60% 147,55% 132,71% 149,09% Variance 195,301 290,352 147,179 317,144 % Variance to B					
Budget 248,326 404,600 250,000 420,000 Interest Earnings 285,217 502,804 285,217 526,801 % Income to Budget 114,86% 124,27% 114,09% 125,43% RESERVE FUNDS Budget 153,552 206,000 200,000 226,060 Interest Earnings 213,489 268,488 213,489 295,189 % Income to Budget 139,03% 130,33% 106,74% 130,58% LEEDERVILLE GARDENS INC SURPLUS TRUST Budget 0 0 0 0 0 % Income to Budget 0 0 0 0 0 0 TOTAL 0		\$	\$	\$	\$
Interest Earnings 285,217 502,804 285,217 526,801 % Income to Budget 114,86% 124,27% 114,09% 125,43% RESERVE FUNDS Budget 153,552 206,000 200,000 226,060 Interest Earnings 213,489 268,488 213,489 295,189 % Income to Budget 139,03% 130,33% 106,74% 130,58% LEEDERVILLE GARDENS INC SURPLUS TRUST Budget 0 0 0 0 Interest Earnings 98,473 129,660 98,473 141,214 % Income to Budget 0.00% 0.00% 0.00% 0.00% TOTAL Budget 401,878 610,600 450,000 646,060 Interest Earnings 597,179 900,952 597,179 963,204 % Income to Budget 148,60% 147,55% 132,71% 149,09% Variance to Budget 48,60% 47,55% 32,71% 49,09% TOTAL (EXCL. LE					
Keserve Funds 114.86% 124.27% 114.09% 125.43% Reserve Funds 153,552 206,000 200,000 226,060 Interest Earnings 213,489 268,488 213,489 295,189 % Income to Budget 139.03% 130.33% 106.74% 130.58% LEEDERVILLE GARDENS INC SURPLUS TRUST Budget 0 0 0 0 Interest Earnings 98,473 129,660 98,473 141,214 % Income to Budget 0.00% 0.00% 0.00% 0.00% TOTAL Budget 401,878 610,600 450,000 646,060 Interest Earnings 597,179 900,952 597,179 963,204 % Income to Budget 148,60% 147,55% 132,71% 149,09% TOTAL (EXCL. LEEDERVILLE GARDENS INC SURPLUS TRUST) Budget 401,878 610,600 450,000 646,060 Interest Earnings 498,706 771,292 498,706 821,990 Willian		·	,	·	
RESERVE FUNDS Budget 153,552 206,000 200,000 226,060 Interest Earnings 213,489 268,488 213,489 295,189 % Income to Budget 139,03% 130,33% 106,74% 130,58% LEEDERVILLE GARDENS INC SURPLUS TRUST Budget 0 0 0 0 0 0 0 0 Interest Earnings 98,473 129,660 98,473 141,214 % Income to Budget 401,878 610,600 450,000 646,060 Interest Earnings 597,179 900,952 597,179 963,204 % Income to Budget 148,60% 147,55% 132,71% 149,09% Variance Budget 48,60% 47,55% 32,71% 49,09% TOTAL (EXCL. LEEDERVILLE GARDENS INC SURPLUS TRUST) TOTAL (EXCL. LEEDERVILLE GARDENS INC SURPLUS TRUST) Budget 401,878 610,600 450,000 649,000 Formula (148,60%) 47,55% 32,71% 49,09% Formula (148,60%) 47,55% 32,71% 49,00% 4	-	,	,	,	
Budget 153,552 206,000 200,000 226,060 Interest Earnings 213,489 268,488 213,489 295,189 % Income to Budget 139,03% 130,33% 106,74% 130,58% LEEDERVILLE GARDENS INC SURPLUS TRUST Budget 0 0 0 0 Interest Earnings 98,473 129,660 98,473 141,214 % Income to Budget 0.00% 0.00% 0.00% 0.00% TOTAL Budget 401,878 610,600 450,000 646,060 Interest Earnings 597,179 900,952 597,179 963,204 % Income to Budget 148,60% 147,55% 132,71% 149,09% Variance 195,301 290,352 147,179 317,144 % Variance to Budget 48,60% 47,55% 32,71% 49,09% TOTAL (EXCL. LEEDERVILLE GARDENS INC SURPLUS TRUST) 80,00 450,000 646,060 Interest Earnings 498,706 771,292 498,7	% Income to Budget	114.86%	124.27%	114.09%	125.43%
Budget 153,552 206,000 200,000 226,060 Interest Earnings 213,489 268,488 213,489 295,189 % Income to Budget 139,03% 130,33% 106,74% 130,58% LEEDERVILLE GARDENS INC SURPLUS TRUST Budget 0 0 0 0 Interest Earnings 98,473 129,660 98,473 141,214 % Income to Budget 0.00% 0.00% 0.00% 0.00% TOTAL Budget 401,878 610,600 450,000 646,060 Interest Earnings 597,179 900,952 597,179 963,204 % Income to Budget 148,60% 147,55% 132,71% 149,09% Variance 195,301 290,352 147,179 317,144 % Variance to Budget 48,60% 47,55% 32,71% 49,09% TOTAL (EXCL. LEEDERVILLE GARDENS INC SURPLUS TRUST) 80,00 450,000 646,060 Interest Earnings 498,706 771,292 498,7					
Interest Earnings 213,489 268,488 213,489 295,189 130,03% 130,33% 106,74% 130,58% 130,03% 130,33% 106,74% 130,58% 130,58% 130,33% 106,74% 130,58% 130,58% 130,33% 106,74% 130,58% 130,58% 130,33% 106,74% 130,58% 130,33% 106,74% 130,58% 130,33% 106,74% 130,58% 130,33% 106,74% 130,58% 130,58% 130,58% 141,214 14,214 141,214 141,214 141,214 141,214 141,214 141,214 141,214 141,214 141,214 141,214 141,214 141,214 14,214 141,214 141,214 141,214 141,214 141,214 141,21	RESERVE FUNDS				
Name to Budget 139.03% 130.33% 106.74% 130.58%	Budget	153,552	206,000	200,000	226,060
Companies Comp	Interest Earnings	213,489	268,488	213,489	295,189
Budget 0 0 0 0 Interest Earnings 98,473 129,660 98,473 141,214 % Income to Budget 0.00% 0.00% 0.00% 0.00% TOTAL Budget 401,878 610,600 450,000 646,060 Interest Earnings 597,179 900,952 597,179 963,204 % Income to Budget 148,60% 147,55% 132,71% 149,09% Variance 195,301 290,352 147,179 317,144 % Variance to Budget 48,60% 47,55% 32,71% 49,09% TOTAL (EXCL. LEEDERVILLE GARDENS INC SURPLUS TRUST) Budget 401,878 610,600 450,000 646,060 Interest Earnings 498,706 771,292 498,706 821,990 % Income to Budget 124,09% 126,32% 110,82% 127,23% Variance 96,828 160,692 48,706 175,930	% Income to Budget	139.03%	130.33%	106.74%	130.58%
Budget 0 0 0 0 Interest Earnings 98,473 129,660 98,473 141,214 % Income to Budget 0.00% 0.00% 0.00% 0.00% TOTAL Budget 401,878 610,600 450,000 646,060 Interest Earnings 597,179 900,952 597,179 963,204 % Income to Budget 148,60% 147,55% 132,71% 149,09% Variance 195,301 290,352 147,179 317,144 % Variance to Budget 48,60% 47,55% 32,71% 49,09% TOTAL (EXCL. LEEDERVILLE GARDENS INC SURPLUS TRUST) Budget 401,878 610,600 450,000 646,060 Interest Earnings 498,706 771,292 498,706 821,990 % Income to Budget 124,09% 126,32% 110,82% 127,23% Variance 96,828 160,692 48,706 175,930					
Interest Earnings 98,473 129,660 98,473 141,214 14,214 141,214 141,214 141,214 141,214 141,214 141,214	LEEDERVILLE GARDENS INC SURPLUS TRUS	т			
TOTAL Budget 401,878 610,600 450,000 646,060 Interest Earnings 597,179 900,952 597,179 963,204 % Income to Budget 148,60% 147,55% 132,71% 149,09% Variance 195,301 290,352 147,179 317,144 % Variance to Budget 48,60% 47,55% 32,71% 49.09% TOTAL (EXCL. LEEDERVILLE GARDENS INC SURPLUS TRUST) Budget 401,878 610,600 450,000 646,060 Interest Earnings 498,706 771,292 498,706 821,990 % Income to Budget 124,09% 126,32% 110,82% 127,23% Variance 96,828 160,692 48,706 175,930					
TOTAL Budget 401,878 610,600 450,000 646,060 Interest Earnings 597,179 900,952 597,179 963,204 % Income to Budget 148.60% 147.55% 132.71% 149.09% Variance 195,301 290,352 147,179 317,144 % Variance to Budget 48.60% 47.55% 32.71% 49.09% TOTAL (EXCL. LEEDERVILLE GARDENS INC SURPLUS TRUST) Budget 401,878 610,600 450,000 646,060 Interest Earnings 498,706 771,292 498,706 821,990 % Income to Budget 124.09% 126.32% 110.82% 127.23% Variance 96,828 160,692 48,706 175,930	•	98,473	129,660	98,473	141,214
Budget 401,878 610,600 450,000 646,060 Interest Earnings 597,179 900,952 597,179 963,204 % Income to Budget 148.60% 147.55% 132.71% 149.09% Variance 195,301 290,352 147,179 317,144 % Variance to Budget 48.60% 47.55% 32.71% 49.09% TOTAL (EXCL. LEEDERVILLE GARDENS INC SURPLUS TRUST) Budget 401,878 610,600 450,000 646,060 Interest Earnings 498,706 771,292 498,706 821,990 % Income to Budget 124.09% 126.32% 110.82% 127.23% Variance 96,828 160,692 48,706 175,930	% Income to Budget	0.00%	0.00%	0.00%	0.00%
Budget 401,878 610,600 450,000 646,060 Interest Earnings 597,179 900,952 597,179 963,204 % Income to Budget 148.60% 147.55% 132.71% 149.09% Variance 195,301 290,352 147,179 317,144 % Variance to Budget 48.60% 47.55% 32.71% 49.09% TOTAL (EXCL. LEEDERVILLE GARDENS INC SURPLUS TRUST) Budget 401,878 610,600 450,000 646,060 Interest Earnings 498,706 771,292 498,706 821,990 % Income to Budget 124.09% 126.32% 110.82% 127.23% Variance 96,828 160,692 48,706 175,930					
Interest Earnings 597,179 900,952 597,179 963,204 % Income to Budget 148.60% 147.55% 132.71% 149.09% Variance 195,301 290,352 147,179 317,144 % Variance to Budget 48.60% 47.55% 32.71% 49.09% TOTAL (EXCL. LEEDERVILLE GARDENS INC SURPLUS TRUST) Budget 401,878 610,600 450,000 646,060 Interest Earnings 498,706 771,292 498,706 821,990 % Income to Budget 124.09% 126.32% 110.82% 127.23% Variance 96,828 160,692 48,706 175,930	TOTAL				
W Income to Budget 148.60% 147.55% 132.71% 149.09% Variance 195,301 290,352 147,179 317,144 % Variance to Budget 48.60% 47.55% 32.71% 49.09% TOTAL (EXCL. LEEDERVILLE GARDENS INC SURPLUS TRUST) Budget 401,878 610,600 450,000 646,060 Interest Earnings 498,706 771,292 498,706 821,990 % Income to Budget 124.09% 126.32% 110.82% 127.23% Variance 96,828 160,692 48,706 175,930			610,600	,	,
Variance 195,301 290,352 147,179 317,144 % Variance to Budget 48.60% 47.55% 32.71% 49.09% TOTAL (EXCL. LEEDERVILLE GARDENS INC SURPLUS TRUST) Budget 401,878 610,600 450,000 646,060 Interest Earnings 498,706 771,292 498,706 821,990 % Income to Budget 124.09% 126.32% 110.82% 127.23% Variance 96,828 160,692 48,706 175,930		597,179	900,952	597,179	963,204
W Variance to Budget 48.60% 47.55% 32.71% 49.09% TOTAL (EXCL. LEEDERVILLE GARDENS INC SURPLUS TRUST) Budget 401,878 610,600 450,000 646,060 Interest Earnings 498,706 771,292 498,706 821,990 % Income to Budget 124.09% 126.32% 110.82% 127.23% Variance 96,828 160,692 48,706 175,930	% Income to Budget	148.60%	147.55%	132.71%	149.09%
TOTAL (EXCL. LEEDERVILLE GARDENS INC SURPLUS TRUST) Budget 401,878 610,600 450,000 646,060 Interest Earnings 498,706 771,292 498,706 821,990 % Income to Budget 124.09% 126.32% 110.82% 127.23% Variance 96,828 160,692 48,706 175,930	Variance	195,301	290,352	147,179	317,144
Budget 401,878 610,600 450,000 646,060 Interest Earnings 498,706 771,292 498,706 821,990 % Income to Budget 124.09% 126.32% 110.82% 127.23% Variance 96,828 160,692 48,706 175,930	% Variance to Budget	48.60%	47.55%	32.71%	49.09%
Budget 401,878 610,600 450,000 646,060 Interest Earnings 498,706 771,292 498,706 821,990 % Income to Budget 124.09% 126.32% 110.82% 127.23% Variance 96,828 160,692 48,706 175,930					
Interest Earnings 498,706 771,292 498,706 821,990 % Income to Budget 124.09% 126.32% 110.82% 127.23% Variance 96,828 160,692 48,706 175,930	TOTAL (EXCL. LEEDERVILLE GARDENS INC. S	SURPLUS TRUST)			
% Income to Budget 124.09% 126.32% 110.82% 127.23% Variance 96,828 160,692 48,706 175,930	_		,	,	,
Variance 96,828 160,692 48,706 175,930	•	498,706	771,292	498,706	821,990
	% Income to Budget	124.09%	126.32%	110.82%	127.23%
% Variance to Budget 24.09% 26.32% 10.82% 27.23%	Variance	96,828	160,692	48,706	175,930
	% Variance to Budget	24.09%	26.32%	10.82%	27.23%

CITY OF VINCENT CURRENT INVESTMENT HOLDING AS AT 31 MAY 2020

Funds	Institution	Investment Date	Maturity Date	Term	Interest Rate	Principa \$
OPERATING ACC	DUNTS					
Municipal	Commonwealth Bank of Australia					5,515,971
Reserve	Commonwealth Bank of Australia					1,100,396
Total Operating Fu	ınds					6,616,367
EQUITY SHARES						
Municipal	North Perth Community Bank	23/11/2001				11,000
Total Shares						11,000
TERM DEPOSITS						
Leederville Gardens	s Inc : Westpac Banking Corp	14/06/2019	12/06/2020	364	2.25%	1,459,745
Leederville Gardens	s Inc : National Australia Bank	22/07/2019	21/07/2020	365	1.90%	2,107,457
Leederville Gardens	s Inc : Members Equity Bank Ltd.	04/09/2019	24/08/2020	355	1.60%	1,910,419
Reserve	Members Equity Bank Ltd.	24/09/2019	01/06/2020	251	1.65%	994,448
Reserve	Suncorp-Metway Ltd.	18/10/2019	22/06/2020	248	1.58%	792,422
Reserve	Westpac Banking Corp	26/11/2019	20/07/2020	237	1.63%	1,520,118
Municipal	National Australia Bank	22/01/2020	02/06/2020	132	1.55%	1,750,000
Municipal	Bendigo and Adelaide Bank	22/01/2020	22/06/2020	152	1.55%	1,750,000
Municipal	Members Equity Bank Ltd.	04/02/2020	13/07/2020	160	1.60%	1,500,000
Municipal	AMP Bank	05/02/2020	04/08/2020	181	1.80%	1,500,000
Municipal	AMP Bank	27/02/2020	31/08/2020	186	1.85%	2,000,000
Reserve	AMP Bank	05/02/2020	17/08/2020	194	1.80%	1,678,325
Reserve	Macquarie Bank	12/03/2020	14/12/2020	277	1.65%	2,591,726
Reserve	AMP Bank	07/04/2020	07/09/2020	153	1.70%	753,370
Total Term Deposi	ts					22,308,031
Total Investment I	naturdina At Call					28,935,398

11.4 AUTHORISATION OF EXPENDITURE FOR THE PERIOD 1 MAY 2020 TO 31 MAY 2020

Attachments: 1. Payments by EFT and Payroll May 20 🗓 🖫

2. Payments by Direct Debit May 20 🗓 🖫

RECOMMENDATION:

That Council RECEIVES the list of accounts paid under delegated authority for the period 1 May 2020 to 31 May 2020 as detailed in Attachments 1, 2 and 3 as summarised below:

EFT payments, including payroll \$3,719,609.35

Cheques \$0.00

Direct debits, including credit cards \$114,313.74

Total payments for May 2020 \$3,833,923.09

COUNCIL DECISION ITEM 11.4

Moved: Cr Topelberg, Seconded: Cr Castle

That the recommendation be adopted.

CARRIED UNANIMOUSLY "EN BLOC" (8-0)

(Cr Wallace was on approved leave of absence for the Meeting.)

Creditors Report - Payments by EFT, BPAY and Payroll 01/05/20 to 31/05/20							
		01/05/20 to 31/05/20					
Date	Payee	Description		ount			
08/05/2020	A Aghsami	Refund of infrastructure bond	\$	500.00			
26/05/2020	A Duckworth-Smith	Design advisory fee	\$	400.00			
08/05/2020	A Kilzer Macau	Refund of parking permit	\$	180.00			
26/05/2020	Academy Services WA Pty Ltd	Cleaning services and cleaning materials - various locations	\$	22,135.49			
26/05/2020	Access Icon Pty Ltd	Supply of side entry frames and covers	\$	4,479.75			
08/05/2020	Access Metals	Sign installation - Vincent Street	\$	748.00			
26/05/2020	Acurix Networks Pty Ltd	Public Wi Fi service - various locations	\$	3,381.40			
26/05/2020	Aeroture	Reconciliation Action Plan - Six seasons video	\$	1,650.00			
08/05/2020	Alerton Australia	Install trending buttons to all plant; geothermal pump repairs - BPLC	\$	2,426.05			
08/05/2020	Alinta Energy	Gas charges - various locations	\$	103.65			
26/05/2020	Alinta Energy	Gas charges - Admin	\$	1.199.55			
08/05/2020	Allflow Industrial	Service oil/water separator	\$	137.50			
26/05/2020	Alsco Pty Ltd	Air freshener supplies	\$	58.51			
08/05/2020	APARC	Credit card transactions for parking terminals; sensors maintenance	\$	10,959.48			
26/05/2020	APARC	Ticket supplies for ticket issuing parking meters; supply and install parking	Ψ	10,909.40			
20,00,2020	,	sensors	\$	57,860.00			
08/05/2020	Aquawellbeing.com	Fitness instructor fees	\$	130.00			
08/05/2020	Artery Media Solutions	Artwork repair - Ever and ever mural on William Street	\$	2,090.00			
26/05/2020	Asphaltech Pty Ltd	Asphalt supplies	\$	1,747.98			
08/05/2020	Assured Group WA Pty Ltd	Certification services - William St	\$	440.00			
26/05/2020	Atom Supply	Supply of masks	\$	536.71			
26/05/2020	Ausblue Pty Ltd	Ad blue supplies - additive to reduce truck carbon emissions	\$	950.40			
08/05/2020	Australia Post	Postage charges	\$	909.66			
08/05/2020	Australia Post (Agency Commission)	Commission charges	\$	95.01			
08/05/2020	Australian HVAC Services Pty Ltd	Air conditioning renewal - Depot	\$	76,714.00			
26/05/2020	Australian HVAC Services Pty Ltd	Air conditioning maintenance and repairs - various locations	\$	12,653.86			
08/05/2020	Australian Paper	Supply of envelopes	\$	368.50			
05/05/2020	Australian Services Union	Payroll deduction	\$	284.90			
19/05/2020	Australian Services Union	Payroll deduction	\$	284.90			
05/05/2020	Australian Taxation Office	Payroll deduction	\$	174,050.00			
19/05/2020	Australian Taxation Office	Payroll deduction	\$	170,318.50			
08/05/2020	Award Contracting	Locating services - various locations	\$	2,403.50			
08/05/2020	AWB Co	Plumbing services - various locations	\$	1,331.64			
26/05/2020	AWB Co	Plumbing services - various locations	\$	1,475.41			
08/05/2020	B Saxby	Refund of parking permits	\$	151.59			

Page 1 of 10

Item 11.4- Attachment 1

Date	Payee	Description	Amo	unt
08/05/2020	Bakers Delight North Perth	Catering supplies - Ride2Work breakfast	\$	60.00
26/05/2020	Balcatta Mowers & Chainsaws Pty Ltd	Garden equipment repairs - Depot	\$	291.60
26/05/2020	Basketball WA	Reconciliation Action Plan - Kambarang Sports and Cultural Showcase	\$	2,400.00
19/05/2020	BCITF Building & Construction Industry Training Fund	Levy collection	\$	27,325.23
08/05/2020	Ben Trager Homes	Refund of infrastructure bond	\$	3,000.00
08/05/2020	Benara Nurseries	Plant supplies	\$	14,571.41
08/05/2020	Bike Dr Cycle Services Pty Ltd	Popup Bike Doctor sessions	\$	320.00
08/05/2020	Bindi Bindi Dreaming	Reconciliation Action Plan - Cultural session - cooking class	\$	1,650.00
26/05/2020	Birds Eye Media	Pop up play at Birdwood Square - video	\$	1,732.50
26/05/2020	Blackwoods	Hardware supplies - Depot	\$	882.02
08/05/2020	Blank Walls International Pty Ltd	Artist fee - mural at Tennyson Street (balance of payment)	\$	825.00
08/05/2020	Bobjoy Pty Ltd	Refund of infrastructure bond	\$	350.00
26/05/2020	BOC Limited	Medical oxygen supplies and CO2 for beverage	\$	925.30
08/05/2020	Bollinger the Automatic Choice	Repair automatic gate - Depot	\$	259.01
26/05/2020	Boral Construction Materials Group Limited	Concrete supplies	\$	1,941.84
08/05/2020	Boya Equipment	Plant repairs and maintenance	\$	201.12
08/05/2020	Boyan Electrical Services	Electrical services - various locations	\$	3,321.72
26/05/2020	Boyan Electrical Services	Electrical services - Loftus Community Centre	\$	104.94
08/05/2020	Bridgestone Australia Ltd	Tyre services	\$	27.50
08/05/2020	Briskleen Supplies	Toiletry and cleaning products - BPLC; sanipod service	\$	1,870.54
26/05/2020	Briskleen Supplies	Toiletry and cleaning products - BPLC; sanipod service	\$	4,410.11
26/05/2020	Bucher Municipal Pty Ltd	Plant repairs and maintenance	\$	8,215.41
08/05/2020	Bunnings Trade	Hardware supplies - various departments	\$	994.65
26/05/2020	Bunnings Trade	Hardware supplies - various departments	\$	1,369.16
26/05/2020	C J Conner	Part refund of dog registration	\$	150.00
08/05/2020	C Papasergio	Refund of parking permit	\$	52.72
08/05/2020	C Sewell	Artist fee - Concept design for Hobart Street mural	\$	250.00
08/05/2020	Caltex Australia Petroleum Pty Ltd	Fuel and oils	\$	21,038.74
08/05/2020	Catalyse Pty Ltd	FOGO community consultation; Youth Action Plan demographic profile of youth in the City	\$	10,587.50
05/05/2020	Child Support Agency	Payroll deduction	\$	887.14
19/05/2020	Child Support Agency	Payroll deduction	\$	887.14
26/05/2020	Chindarsi Architects	Design advisory fee	\$	440.00
26/05/2020	Chittering Valley Worm Farm	Worms and castings	\$	110.00
08/05/2020	Christou Nominees Pty Ltd	Design advisory fees	\$	770.00
26/05/2020	Christou Nominees Pty Ltd	Design advisory fees	\$	1,540.00
08/05/2020	City of Stirling	Green waste tipping fees; Meals on Wheels - 2 months	\$	11,317.18
26/05/2020	City of Stirling	Meals on Wheels - 2 months	\$	788.22
05/05/2020	City of Vincent	Payroll deduction - staff contributions to vehicles	\$	1,416.58

Page 2 of 10

Date	Payee	Description	Am	ount
19/05/2020	City of Vincent	Payroll deduction - staff contributions to vehicles	\$	1,347.31
05/05/2020	City of Vincent Staff Social Club	Payroll deduction	\$	500.00
19/05/2020	City of Vincent Staff Social Club	Payroll deduction	\$	492.00
08/05/2020	Cleanaway	Recycling contract	\$	54,659.19
08/05/2020	Cleansweep WA	Hire of road sweepers - various locations	\$	412.50
26/05/2020	Cleansweep WA	Hire of road sweepers - various locations	\$	616.00
08/05/2020	Cleantex Pty Ltd	Washroom consumables - Admin	\$	322.17
08/05/2020	ClimateClever Pty Ltd	Data web program to monitor carbon footprint	\$	935.00
26/05/2020	ClimateClever Pty Ltd	Data web program to monitor carbon footprint	\$	709.50
26/05/2020	Coates Hire Operations Pty Ltd	Plant hire - various	\$	598.26
08/05/2020	Cobblestone Concrete Pty Ltd	Repair and replace crossover - Flinders Street	\$	2,024.00
26/05/2020	Compu-Stor	Records digitisation and off-site storage	\$	3,261.91
26/05/2020	Connect Call Centre Services	After hours calls service	\$	849.15
26/05/2020	Corsign WA Pty Ltd	Sign supplies - various	\$	3,069.00
15/05/2020	Cr A Castle	Council meeting fee	\$	1,935.83
15/05/2020	Cr Ashley Wallace	Council meeting fee	\$	1,935.83
15/05/2020	Cr D Loden	Council meeting fee	\$	1,935.83
15/05/2020	Cr J Fotakis	Council meeting fee	\$	1,935.83
15/05/2020	Cr J Hallett	Council meeting fee	\$	1,935.83
15/05/2020	Cr J Topelberg	Council meeting fee	\$	1,935.83
15/05/2020	Cr S Gontaszewski	Deputy Mayoral allowance	\$	3,255.70
15/05/2020	Cr Sally Smith	Council meeting fee	\$	1,935.83
26/05/2020	CSP Group Pty Ltd	Supply of sprayers	\$	119.80
26/05/2020	Culture Counts (Australia) Pty Ltd	Data collection, platform access and reporting	\$	9,592.00
26/05/2020	D B Green	Fitness instructor fees	\$	589.72
08/05/2020	D Boylen	Refund of parking permit	\$	180.00
08/05/2020	D Markovic	Refund of infrastructure bond	\$	3,000.00
08/05/2020	D Morrissy	Expense reimbursement - supplies relating to COVID19 (hazard tape, safety	\$	377.19
08/05/2020	D Quek	Refund of parking permit	\$	180.00
08/05/2020	Danica Zuks Photography	Video of Mayor and RSL President Speeches - Anzac Day via social media	\$	400.00
26/05/2020	Department of Justice	Refund of infringement through fines enforcement	\$	242.35
19/05/2020	Department of Mines, Industry Regulation and Safety	Building services levy collection	\$	36,566.95
08/05/2020	Department of Planning Lands and Heritage	Amended DAP fee	\$	241.00
26/05/2020	Department of Transport	Vehicle ownership searches	\$	4,134.40
05/05/2020	Depot Social Club	Payroll deduction	\$	60.00
19/05/2020	Depot Social Club	Payroll deduction	\$	60.00
08/05/2020	Devco Builders	Maintenance and repairs - various locations	\$	16,828.64
26/05/2020	Devco Builders	Maintenance and repairs - various locations	\$	135,234.50
08/05/2020	Domus Nursery	Supply of plants	\$	7,105.37

Page 3 of 10

Date 26/05/2020	Payee Description		Amount	
	Domus Nursery	Supply of plants	\$	534.86
26/05/2020	Donegan Enterprises Pty Ltd	Playground repairs, maintenance and safety inspections - various locations	\$	5,280.00
26/05/2020	Downer EDI Engineering Power Pty Ltd	Bi annual service and maintenance - Leederville and Beaufort Street CCTV		-
		camera networks	\$	5,542.19
26/05/2020	Downer EDI Works Pty Ltd	Traffic signal modification - various locations	\$	270,712.20
26/05/2020	Dulux Australia	Paint supplies	\$	165.14
08/05/2020	E Avent	Refund of parking permit	\$	180.00
08/05/2020	E Cotton	Refund of parking permit	\$	180.00
26/05/2020	EcoAdvance	Consultancy services - Solar photovoltaic system feasibility study	\$	1,069.20
08/05/2020	Economic Development Australia Limited	Annual corporate membership fee	\$	2,200.00
08/05/2020	EJ Australia Pty Ltd	Supply of hydro wave grates	\$	4,933.50
08/05/2020	Elliotts Irrigation Pty Ltd	Reticulation repairs and maintenance - various locations	\$	2,335.07
26/05/2020	Elliotts Irrigation Pty Ltd	Reticulation repairs and maintenance - various locations	\$	1,422.56
08/05/2020	Enviroblast Cannington	Pressure cleaning services	\$	1,588.95
26/05/2020	Enviroblast Cannington	Pressure cleaning services	\$	145.20
26/05/2020	Enzed Malaga	Plant repairs and maintenance	\$	437.86
08/05/2020	Eric Hood Pty Ltd	Painting services - Depot	\$	53,959.40
26/05/2020	ES2 Pty Ltd	Office 365 security configuration	\$	1,650,00
08/05/2020	Flexi Staff Pty Ltd	Temporary staff - various departments	\$	22,261.64
26/05/2020	Flexi Staff Pty Ltd	Temporary staff - various departments	\$	10,233.12
26/05/2020	Flick Anticimex Pty Ltd	Pest control services - various locations	\$	3,333.97
26/05/2020	Focus Networks	Manage corporate WiFi, firewall and onsite managed network support; VPN		,
		licences	\$	22,752.52
08/05/2020	G De Filippo	Crossover subsidy	\$	677.00
08/05/2020	G Griffin	Refund of parking permit	\$	180.00
26/05/2020	Guardian Tactile Systems Pty Ltd	Supply and install warning tactiles - Kayle/Bourke Street	\$	283.69
08/05/2020	H N Pecherczyk	Part refund of dog registration	\$	150.00
08/05/2020	Hans Andresen	Banner removal - Scarborough Beach Road/Fitzgerald Street	\$	1,870.00
05/05/2020	Health Insurance Fund of WA	Payroll deduction	\$	277.80
19/05/2020	Health Insurance Fund of WA	Payroll deduction	\$	272.30
26/05/2020	ID Consulting Pty Ltd	Population profile subscription fee	\$	35,200.00
26/05/2020	InterStream Pty Ltd	Webcast and hosting service	\$	1,386.00
08/05/2020	Investors Edge Real Estate	Refund of planning application fee	\$	147.00
26/05/2020	Ip Khalsa Pty Ltd	Mail delivery service - 6 months	\$	1,701.70
08/05/2020	IRP Pty Ltd	Temporary staff - various departments	\$	5,274.50
26/05/2020	IRP Pty Ltd	Temporary staff - Engineering	\$	1,597.42
08/05/2020	Isubscribe Pty Ltd	Library magazine subscriptions	\$	429.28
26/05/2020	J A Marwick	Heritage assistance fund	\$	1,721.68
08/05/2020	J Griffin	Refund of parking permit	\$	180.00

Page 4 of 10

Date	Payee	Description	Amount		
08/05/2020	J L Grant	Part refund of dog registration	\$	150.00	
26/05/2020	J M Petroboni	Refund of infrastructure bond	\$	1,000.00	
26/05/2020	J Owens	Expense reimbursement - fuel paid from personal funds	\$	46.51	
26/05/2020	J Webster	Part refund of dog registration	\$	51.66	
08/05/2020	Jessica Wyld Photography Pty Ltd	Photography - City of Vincent Locations - Build Stock Library	\$	3,135.00	
26/05/2020	Joe Crisafio Kia	Vehicle service and repairs	\$	470.00	
26/05/2020	Kennards Hire	Equipment hire - message board	\$	190.00	
08/05/2020	Kerbing West	Kerbing services - various locations	\$	4,719.61	
26/05/2020	Kevrek (Australia) Pty Ltd	Plant repairs and maintenance	\$	648.45	
26/05/2020	Kleen West Distributors	Cleaning supplies - various	\$	926.20	
08/05/2020	Kone Elevators Pty Ltd	Lift service and repairs - Mount Hawthorn Community Centre	\$	5,903.32	
26/05/2020	Konica Minolta Business Solutions Australia Pty Ltd	Copy costs - various locations	\$	1,109.25	
26/05/2020	KP Electric (Australia) Pty Ltd	Electrical services - various locations	\$	700.43	
08/05/2020	L A Lacrimini	Expense reimbursement - vinyl and latex gloves	\$	69.98	
08/05/2020	L Abro	Refund of parking permit	\$	180.00	
26/05/2020	L F Cheng	Refund of parking permit	\$	128.57	
08/05/2020	L Mallozzi	Crossover subsidy	\$	3,224.00	
08/05/2020	L P Wilkinson	Refund of parking permits	\$	196.36	
08/05/2020	L Tate	Refund of parking permit	\$	180.00	
05/05/2020	L.G.R.C.E.U.	Payroll deduction	\$	20.50	
19/05/2020	L.G.R.C.E.U.	Payroll deduction	\$	20.50	
08/05/2020	Landgate	Gross rental valuations for interims	\$	359.17	
26/05/2020	Landgate	Land enquiries	\$	78.60	
08/05/2020	Leo Heaney Pty Ltd	Street tree watering and pruning services - various locations	\$	16,269.00	
26/05/2020	Leo Heaney Pty Ltd	Street tree watering and pruning services - various locations	\$	8,378.55	
26/05/2020	LGISWA	Refund of insurance payment paid to COV in error	\$	1,320.00	
08/05/2020	Light Application Pty Ltd	Projector repairs - North Perth Common	\$	209.00	
08/05/2020	Line Marking Specialists	Line marking services - various locations	\$	5,373.50	
26/05/2020	Line Marking Specialists	Line marking services - various locations	\$	3,793.78	
26/05/2020	Linkbuild (WA) Pty Ltd	Refund of infrastructure bond	\$	500.00	
08/05/2020	Lion Dairy and Drinks (LD&D) Australia Pty Ltd	Milk supplies - various departments	\$	40.80	
26/05/2020	Lion Dairy and Drinks (LD&D) Australia Pty Ltd	Milk supplies - various departments	\$	40.80	
26/05/2020	Local Government Professionals Australia WA	Staff training - Executive support event	\$	68.00	
08/05/2020	LO-GO Appointments	Temporary staff - Waste	\$	4,248.64	
26/05/2020	LO-GO Appointments	Temporary staff - Waste	\$	6,841.56	
08/05/2020	M J Robinson	Crossover subsidy	\$	999.00	
08/05/2020	M J West	Part refund of Beatty Park Leisure Centre fees	\$	718.95	
08/05/2020	M R Robertson	Refund of parking permit	\$	180.00	
26/05/2020	Mackay Urban Design	Design advisory fee	\$	440.00	

Page 5 of 10

Date	Payee	Description	Amount	
08/05/2020	Main Roads WA	Line marking installation - Vincent/Morrison Street	\$	5,434.24
26/05/2020	Manheim Pty Ltd	Towing services	\$	236.50
08/05/2020	Marketforce Pty Ltd	Advertising services - various departments	\$	1,165.31
26/05/2020	Marketforce Pty Ltd	Advertising services - various departments	\$	9,037.37
08/05/2020	Massey's Herd	Milk supplies - Depot	\$	448.80
26/05/2020	Maxima Group Training	School based trainees - Apprenticeship Cert II in business	\$	392.20
08/05/2020	Mayday Services	Bobcat, truck and mini excavator hire - various locations	\$	10,127.15
26/05/2020	Mayday Services	Bobcat, truck and mini excavator hire - various locations	\$	15,905.45
15/05/2020	Mayor E Cole	Mayoral allowance	\$	7,875.25
08/05/2020	McIntosh & Son WA	Plant repairs and maintenance	\$	902.90
26/05/2020	McLeods Barristers & Solicitors	Legal services - various compliance and R-code matters	\$	2,091.74
04/05/2020	Mercer Spectrum	Superannuation	\$	5,953.29
26/05/2020	MessageMedia	SMS integrating for Phoenix	\$	33.00
26/05/2020	Metropolitan Cash Register Company	Supply of cash register - Loftus Community Centre	\$	826.89
26/05/2020	Midland Brick Company	Supply of brick pavers	\$	1,226.28
08/05/2020	Mindarie Regional Council	Processable and non processable waste	\$	125,335.28
26/05/2020	Mindarie Regional Council	Processable and non processable waste	\$	53,926.13
26/05/2020	Moore Stephens (WA) Pty Ltd	Audit certification - Roads to recovery annual return	\$	13,750.00
26/05/2020	Mulvay Builders	Refund of infrastructure bond	\$	3,000.00
26/05/2020	My Media Intelligence Pty Ltd	Media monitoring	\$	550.00
08/05/2020	N Elliss	Refund of parking permit	\$	180.00
08/05/2020	N Rossetti	Refund of parking permits	\$	360.00
26/05/2020	N Whale	Newsletter layout - Local History Centre	\$	600.00
08/05/2020	Natural Area Holdings Pty Ltd	Weed control - Les Lilleyman Reserve	\$	2,475.00
26/05/2020	Natural Area Holdings Pty Ltd	Weed control - Tony Di Scerni pathway	\$	1,293.27
08/05/2020	New Dimension Mechanical Services	Air conditioning repairs - BPLC	\$	1,910.08
26/05/2020	Node1 Internet	Fixed wireless internet charges	\$	199.00
26/05/2020	North Perth Bowling & Recreation Club Inc.	Reimbursement - storm damage electrical repairs	\$	214.50
26/05/2020	Northsands Resources	Construction waste disposal services	\$	3,194.40
26/05/2020	Officeworks Ltd	Office supplies and consumables	\$	17.25
26/05/2020	Optus Billing Services Pty Ltd	Telephone and internet charges - various locations (2 months)	\$	24,092.72
08/05/2020	Osborne Park Volkswagen	Vehicle service and repairs	\$	2,451.05
08/05/2020	P Garth	Refund of parking permit	\$	180.00
08/05/2020	Perth Auto Alliance Pty Ltd	Vehicle service and repairs	\$	560.00
26/05/2020	PFD Food Services Pty Ltd	Beatty Park Café supplies	\$	726.95
08/05/2020	Phase3 Landscape Construction Pty Ltd	Construction of Banks Reserve active zone - progress claim	\$	118,146.49
08/05/2020	Pirtek Malaga	Plant repairs and maintenance	\$	230.79
08/05/2020	Pixel Poetry	Anzac Day at home videos	\$	1,050.00
08/05/2020	Plastic Card Printing Pty Ltd	Supply of authorisation cards	\$	74.80

Page 6 of 10

Date	Payee	Description	Am	Amount	
26/05/2020	Print and Sign Co	Printing services - various departments	\$	592.02	
08/05/2020	Pro Turf Services	Plant repairs and maintenance	\$	4,431.68	
08/05/2020	Professional Tree Surgeons	Tree pruning and removal services - various locations	\$	14,630.00	
26/05/2020	Professional Tree Surgeons	Tree pruning and removal services - various locations	\$	5,038.00	
08/05/2020	Proficiency Group Pty Ltd	Functional and technical health check - Content Manager	\$	3,080.00	
08/05/2020	Programmed Integrated Workforce Ltd	Temporary staff - Waste	\$	5,650.27	
26/05/2020	Programmed Integrated Workforce Ltd	Temporary staff - Waste	\$	3,549.52	
26/05/2020	Protector Fire Services Pty Ltd	Fire equipment maintenance - various locations	\$	605.00	
08/05/2020	Quality Press	Printing services - postcards for community support network	\$	1,317.80	
08/05/2020	R J Ostle	Expense reimbursement - clip folders for vehicles	\$	13.50	
08/05/2020	R Willis	Refund of parking permit	\$	39.54	
26/05/2020	Raymond Sleeman	Fitness instructor fees	\$	170.52	
26/05/2020	Regents Commercial	Rent and variable outgoings - Barlee Street car park	\$	12,280.80	
26/05/2020	Renew Property Maintenance	Clearing rights of way and tipping fees - various locations	\$	7,747.00	
08/05/2020	Rentokil Initial Pty Ltd	Pest control services - BPLC	\$	1,355.84	
26/05/2020	Replants.com Pty Ltd	Design advisory fees	\$	440.00	
26/05/2020	Retech Rubber	Repairs to soft fall play area - Hyde Park	\$	990.00	
26/05/2020	Ringie	Deployment of mobile and remote access through Cisco expressway	\$	495.00	
08/05/2020	RPG Auto Electrics	Plant repairs and maintenance	\$	2,650.67	
26/05/2020	RPG Auto Electrics	Plant repairs and maintenance	\$	3,353.09	
08/05/2020	S Byford	Report - public art maintenance costs	\$	250.00	
26/05/2020	S Jamieson	Expense reimbursement - saddle for Rangers eBike and TravelSmart break	fast		
		prize	\$	144.48	
08/05/2020	S L Waldeck	Refund of infrastructure bond	\$	1,000.00	
01/05/2020	S M Graham	Refund of parking permits	\$	360.00	
08/05/2020	S Tweddle	Crossover subsidy	\$	2,904.00	
08/05/2020	S Y Siow	Refund of parking permit	\$	180.00	
08/05/2020	Sam's Repairs & Maintenance	Sign installation and maintenance - various locations	\$	4,983.00	
26/05/2020	Sam's Repairs & Maintenance	Sign installation and maintenance - various locations	\$	2,343.00	
26/05/2020	SAS Locksmiths	Key cutting and lock maintenance service	\$	1,556.00	
26/05/2020	Scarboro Motors Pty Ltd	Vehicle service and repairs	\$	886.72	
08/05/2020	Sea of Blue Pty Ltd	Refund of Loton Park parking permits	\$	15,000.00	
26/05/2020	Seadoo Sport and Leisure	Plant repairs and maintenance	\$	108.90	
08/05/2020	Securus	Security services - Royal Park Pavilion	\$	98.49	
26/05/2020	Securus	Security services - Forrest Pavilion	\$	212.50	
26/05/2020	Sia Sasha Ivanovich Architects	Design advisory fees	\$	1,540.00	
26/05/2020	Sid Thoo	Design advisory fee	\$	440.00	
08/05/2020	Sigma Chemicals	Pool chemicals	\$	729.14	

Page 7 of 10

Date	Payee	Description	Amount
26/05/2020	Sigma Chemicals	Pool chemicals	\$ 171.05
08/05/2020	Signbiz WA Pty Ltd	Sign supplies - Hyde Park	\$ 407.00
08/05/2020	SJR Civil Consulting Pty Ltd	Consultancy services - MRRG submissions	\$ 3,432.00
05/05/2020	Smartsalary Pty Limited	Payroll deduction	\$ 1,416.60
19/05/2020	Smartsalary Pty Limited	Payroll deduction	\$ 1,416.60
26/05/2020	Solo Resource Recovery	Pressure cleaning services - various locations	\$ 26,044.70
26/05/2020	Spider Waste Collection Services Pty Ltd	Mattress collection services	\$ 1,039.50
26/05/2020	Sports Turf Technology Pty Ltd	Turf inspections - various locations	\$ 825.00
26/05/2020	St John Ambulance Western Australia Ltd	First aid kit supplies - Depot	\$ 173.70
08/05/2020	State Law Publisher	Government gazette advertising	\$ 150.00
08/05/2020	Statewide Cleaning Supplies Pty Ltd	Cleaning supplies - BPLC	\$ 83.52
08/05/2020	Steann Pty Ltd	Bulk green waste collection	\$ 34,739.11
26/05/2020	Stephen Carrick Architects Pty Ltd	Design advisory fee	\$ 440.00
26/05/2020	Stott Hoare	Supply of computer and accessories	\$ 2,435.40
08/05/2020	StrataGreen	Garden equipment supplies - various	\$ 850.93
26/05/2020	StrataGreen	Garden equipment supplies - various	\$ 353.35
26/05/2020	Suez Recycling & Recovery Pty Ltd	Waste collection - BPLC	\$ 96.25
15/05/2020	SuperChoice Services Pty Ltd	Superannuation	\$ 199,946.97
08/05/2020	Synergy	Electricity and gas charges - various locations	\$ 138,087.14
19/05/2020	Synergy	Electricity and gas charges - various locations	\$ 10,195.44
26/05/2020	Synergy	Electricity and gas charges - various locations	\$ 29,566.17
08/05/2020	T Chiranakorn	Refund of parking permit	\$ 180.00
08/05/2020	T Cooper	Refund of parking permit	\$ 180.00
08/05/2020	T Denholm	Artist fee - Lightbox laneway exhibition	\$ 1,000.00
08/05/2020	T Long	Refund of parking permit	\$ 180.00
08/05/2020	T Zheng	Refund of parking permits	\$ 360.00
26/05/2020	Talis Consultants Pty Ltd - ATF Talis Unit Trust	Consultancy - Waste strategy implementation	\$ 7,612.00
26/05/2020	Tamala Park Regional Council	GST for sale of land	\$ 2,892.53
26/05/2020	Technical Irrigation Imports	Software update for reticulation controllers	\$ 545.60
26/05/2020	Technology One Ltd	GIS consulting services	\$ 3,935.80
08/05/2020	Telstra Corporation Ltd	Telephone and internet charges - various locations	\$ 4,076.34
26/05/2020	Telstra Corporation Ltd	Telephone and internet charges - various locations	\$ 876.92
08/05/2020	Terrene Global	Seniors computer workshop - Library	\$ 200.00
26/05/2020	The BBQ Man	Bin and pressure cleaning services - various locations	\$ 1,584.00
26/05/2020	The de Mol Group of Companies Pty Ltd	Electricity reimbursement for Beaufort Street CCTV equipment	\$ 66.00
26/05/2020	The Re Store (WA) Pty Ltd	Reward vouchers - VIP Lunch and Learn program	\$ 180.00
08/05/2020	The Royal Life Saving Society Western Australia Inc	Servicing of AIDS memorial fountain	\$ 1,079.89
26/05/2020	The Royal Life Saving Society Western Australia Inc	Winter shutdown- Hyde Park water playground; watch around water wristbands -	,
		BPLC	\$ 792.00

Page 8 of 10

Date	Payee	Description	Am	ount
15/05/2020	The Trustee for Fergco Family Super Fund	Superannuation	\$	1,920.74
15/05/2020	The Trustee for Guild Retirement Fund	Superannuation	\$	464.16
08/05/2020	Thrifty Car Rental	Vehicle hire	\$	318.40
08/05/2020	Tom Lawton - Bobcat Hire	Bobcat hire	\$	4,637.60
26/05/2020	Tom Lawton - Bobcat Hire	Bobcat hire	\$	7,300.70
26/05/2020	Total Eden Pty Ltd	Reticulation supplies	\$	615.04
26/05/2020	Totally Workwear	Uniform supplies - various departments	\$	2,718.41
08/05/2020	Tranen Pty Ltd	Supply of seeds	\$	148.50
08/05/2020	Trisley's Hydraulic Services Pty Ltd	Pool equipment maintenance and water treatment - BPLC	\$	1,298.00
08/05/2020	Truck Centre (WA) Pty Ltd	Truck repairs and maintenance	\$	3,765.90
08/05/2020	Turf Developments (WA) Pty Ltd	Turf maintenance - Les Lilleyman Reserve	\$	6,297.50
26/05/2020	Turfmaster Facility Management	Turf maintenance - Leederville Oval	\$	4,521.00
08/05/2020	Tyres 4U Pty Ltd	Tyre replacements and maintenance	\$	6,039.92
26/05/2020	Tyres 4U Pty Ltd	Tyre replacements and maintenance	\$	1,136.41
08/05/2020	V Pantos	Part refund of Beatty Park Leisure Centre fees	\$	62.32
08/05/2020	V Viznyuk	Refund of parking permit	\$	180.00
08/05/2020	Vigilant Traffic Management Group Pty Ltd	Traffic management services - various locations	\$	3,815.32
26/05/2020	Vigilant Traffic Management Group Pty Ltd	Traffic management services - various locations	\$	15,961.59
26/05/2020	W.A. Limestone Co	Limestone supplies	\$	1,723.47
08/05/2020	WA Police	Reimbursement of unspent funds	\$	2,310.85
08/05/2020	WA Safety Tape & Mesh	Supply of traffic cones	\$	752.00
08/05/2020	Water Corporation	Water charges - various locations	\$	14,058.69
26/05/2020	Water Corporation	Water charges - various locations	\$	26,296.94
08/05/2020	WC Convenience Management Pty Ltd	Maintenance of exeloos - various locations	\$	7,984.88
08/05/2020	Western Resource Recovery Pty Ltd	Grease trap maintenance - Loftus Recreation Centre	\$	128.70
08/05/2020	West-Sure Group Pty Ltd	Cash collection services - Admin (2 months)	\$	376.20
08/05/2020	Wilson Security	Security services - Loftus Recreation Centre	\$	126.50
08/05/2020	Winc Australia Pty Ltd	Office supplies and consumables	\$	238.74
26/05/2020	Winc Australia Pty Ltd	Office supplies and consumables	\$	1,121.05
08/05/2020	Work Metrics Pty Ltd	Online inductions - BPLC	\$	110.00
26/05/2020	Workwear Group Pty Ltd	Uniform supplies - Customer services	\$	673.20
26/05/2020	Worldwide East Perth	Printing services - business cards	\$	99.00
08/05/2020	YMCA of Perth Youth & Community Services Inc	Community budget grant - 1 July 2019 to 31 March 2020	\$	41,250.00
08/05/2020	Zoho Corporation Pty Ltd	Annual subscription - ManageEngine	\$	1,227.72
08/05/2020	Zurich Australian Insurance Ltd	Insurance excess	\$	500.00
			\$	2,672,281.60
Payroll				

Page 9 of 10

Date	Payee	Description	Amo	unt
12/05/2020	Pay 23		\$	526,548.15
14/05/2020	Ad hoc		\$	1,318.46
26/05/2020	Pay 24		\$	519,461.14
Total Payrol			\$ 1	,047,327.75
Total Payme	nts		\$ 3	,719,609.35

Page 10 of 10

		Creditors Report - Payments	by Direct Debit		
		01/05/20 to 31/08	5/20		
Credit Card Transactions for the Period			Dindi		4
Card Holder	Date	Payee	Description	Am	ount
Discator Stratory and Davidonment	00/04/0000	D	7		0.50
Director Strategy and Development		Department of Local Government	Zoning by-law	\$	8.50
	28/04/2020		Company search	\$	9.00
	05/05/2020	ASIC	Company search	\$	9.00
				\$	26.50
Manager Marketing and Communications	07/04/2020	Planoly	Instagram management tool	\$	14.81
manager marketing and commencedions		International transaction fee	Instagram management tool	\$	0.37
	10/04/2020	I control of the cont	Email campaign	\$	339.55
	12/04/2020	·	Unknown payment, currently under dispute	\$	26.99
		Wufoo.com	Software for creation of online forms	\$	30.29
		International transaction fee	Software for creation of online forms	\$	0.76
	19/04/2020		Diagram templates for Marketing	\$	7.89
		1 2		· ·	
		International transaction fee	Diagram templates for Marketing	\$	0.20
		Asana.com	Subscription - Project management tool	\$	382.52
		International transaction fee	Subscription - Project management tool	\$	9.56
		Shutterstock	Image download subscription	\$	99.00
	25/04/2020		Music subscription	\$	11.99
	26/04/2020		Unknown payment, currently under dispute	\$	16.90
	04/05/2020	Createsend.com	Email campaign	\$	30.11
				\$	970.94
Manager ICT	00/04/0000	Node1 internet	Internet bandwidth	•	650.30
ivianager ici		R16 Trustico		\$	912.26
			Website security software subscription	\$	
		International transaction fee	Website security software subscription	\$	22.81
		R16 Trustico	Website security software subscription	\$	912.26
		International transaction fee	Website security software subscription	\$	22.81
		R16 Trustico	Website security software subscription	\$	912.26
		International transaction fee	Website security software subscription	\$	22.81
		R16 Trustico	Website security software subscription	\$	1,036.00
		International transaction fee	Website security software subscription	\$	25.90
		Cisco Webex	Video conferencing tool	\$	23.05
	20/04/2020	Zoom	Video conferencing	\$	400.28

Page 1 of 2

Card Holder	Date Payee		Description		Amount	
	23/04/2020	Officeworks	IT accessories	\$	20.00	
				\$	4,960.74	
Manager Community Partnerships	17/04/2020	Scientific American	Library magazine subscription	\$	94.16	
	17/04/2020	International transaction fee	Library magazine subscription	\$	2.35	
			, , , ,	\$	96.51	
Procurement and Contracts Officer	08/04/2020	Sydney Electric Bikes	Electric bike recharger	\$	225.00	
Todarement and Contracts Officer		Western Power	Application fee - streetlight installation	\$	497.92	
	10/04/2020	vvestem Fower	Application lee - streetilght installation	\$	722.92	
Total Corporate Credit Cards				\$	6,777.61	
Direct Debits						
Lease Fees	06/05/2020	All Leasing 279258	Parking meter upgrade kits	\$	1,115.04	
	21/05/2020	Pitney Bowes Leasing	Postal scales	\$	395.84	
			Total Lease Fees	\$	1,510.88	
Loan Repayments		Treasury Corporation	Department Sport and Recreation Building, Loftus Centre, Loftus Underground Car Park and Beatty Park Leisure Centre	\$	100,782.60	
Bank Fees and Charges		Commonwealth Bank	Bank fees	\$	5,242.65	
Total Direct Debits including Credit C	ards			\$	114,313.74	

Page 2 of 2

11.5 FINANCIAL STATEMENTS AS AT 31 MAY 2020

Attachments: 1. Financial Statements as at 31 May 2020 🗓 🖺

RECOMMENDATION:

That Council RECEIVES the financial statements for the month ended 31 May 2020 as shown in Attachment 1.

COUNCIL DECISION ITEM 11.5

Moved: Cr Topelberg, Seconded: Cr Castle

That the recommendation be adopted.

CARRIED UNANIMOUSLY "EN BLOC" (8-0)

(Cr Wallace was on approved leave of absence for the Meeting.)

Item 11.5 Page 45

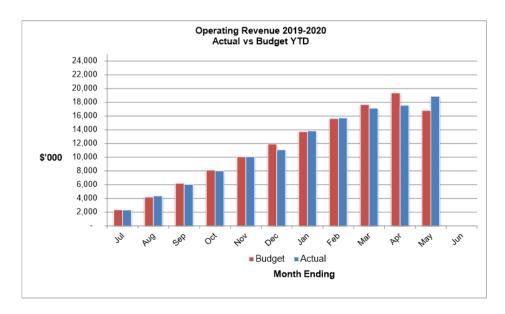
CITY OF VINCENT NOTE 1 - STATEMENT OF FINANCIAL ACTIVITY BY PROGRAM FOR THE PERIOD ENDED 31 MAY 2020

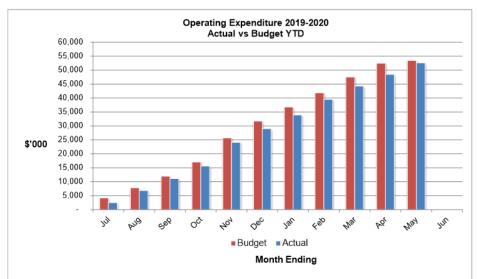


	Revised Budget 2019/20	YTD Budget 31/05/2020	YTD Actual 31/05/2020	YTD Variance	YTD Variance
	\$	\$	\$	\$	%
Opening Funding Surplus/(Deficit)	5,811,178	5,811,178	5,811,178	0	0.0%
Revenue from operating activities					
Governance	41,000	37,576	34,848	(2,728)	-7.3%
General Purpose Funding	1,867,021	1,783,253	2,510,911	727,658	40.89
Law, Order and Public Safety	164,357	161,602	308,251	146,649	90.79
Health	371,864	361,661	391,082	29,421	8.19
Education and Welfare	130,342	112,122	119,032	6,910	6.29
Community Amenities	1,209,062	1,113,558	1,120,920	7,362	0.79
Recreation and Culture	7,994,103	7,097,783	7,755,648	657,865	9.39
Transport	6,371,190	5,427,983	5,893,333	465,350	8.69
Economic Services	365,721	336,720	355,251	18,531	5.59
Other Property and Services	675,114	396,771	382,125	(14,646)	-3.79
	19,189,774	16,829,029	18,871,401	2,042,372	12.19
Expenditure from operating activities					
Governance	(3,550,734)	(3,493,927)	(3,172,324)	321,603	-9.2%
General Purpose Funding	(811,277)	(555,397)	(558,438)	(3,041)	0.59
Law, Order and Public Safety	(1,660,282)	(1,758,594)	(1,436,398)	322,196	-18.3%
Health	(1,653,285)	(1,407,280)	(1,395,963)	11,317	-0.89
Education and Welfare	(1,150,722)	(1,027,340)	(1,009,567)	17,773	-1.79
Community Amenities	(12,353,990)	(10,246,330)	(9,975,183)	271,147	-2.6%
Recreation and Culture	(21,656,102)	(19,052,387)	(19,884,986)	(832,599)	4.49
Transport	(14,007,395)	(12,537,305)	(12,508,718)	28,587	-0.2%
Economic Services	(556,308)	(477,545)	(531,440)	(53,895)	11.3%
Other Property and Services	(2,831,561)	(2,906,186)	(2,138,759)	767,427	-26.4%
	(60,231,656)	(53,462,291)	(52,611,776)	850,515	-1.6%
Add Deferred Rates Adjustment	0	0	18,263	18,263	0.0%
Add Back Depreciation	11,717,502	10,741,041	10,788,969	47,928	0.4%
Adjust (Profit)/Loss on Asset Disposal	(284,073)	(34,073)	(159,018)	(124,945)	366.7%
	11,433,429	10,706,968	10,648,214	(58,754)	-0.5%
Amount attributable to operating activities	(29,608,453)	(25,926,294)	(23,092,161)	2,834,133	-10.9%
Investing Activities Non-operating Grants, Subsidies and					
Contributions	1,470,228	1,455,073	1,310,108	(144,965)	-10.0%
Purchase Land and Buildings	(2,302,786)	(2,117,786)	(1,588,331)	529,455	-25.0%
Purchase Infrastructure Assets	(5,369,016)	(5,067,860)	(4,100,645)	967,215	-19.1%
Purchase Plant and Equipment	(2,550,820)	(2,550,820)	(2,273,828)	276,992	-10.9%
Purchase Furniture and Equipment	(915,403)	(400,697)	(245,388)	155,309	-38.8%
Proceeds from Joint Venture Operations	250,000	0	0	0	0.0%
Proceeds from Disposal of Assets	555,000	555,000	423,611	(131,389)	-23.7%
Amount attributable to investing activities	(8,862,797)	(8,127,090)	(6,474,473)	1,652,617	-20.3%
Financing Activities					
Principal elements of finance lease payments	0	0	(104,320)	(104,320)	0.0%
Repayment of Debentures	(6,143,961)	(6,034,516)	(6,033,028)	1,488	0.0%
Proceeds from New Debentures	1,000,000	1,000,000	1,000,000	0	0.0%
Transfer to Reserves	(3,339,635)	(1,600,523)	(1,767,887)	(167,364)	10.5%
Transfer from Reserves	5,445,566	5,083,066	4,919,965	(163,101)	-3.29
Amount attributable to financing activities	(3,038,030)	(1,551,973)	(1,985,270)	(433,297)	27.9%
Surplus/(Deficit) before general rates	(35,698,102)	(29,794,179)	(25,740,726)	4,053,453	-13.6%
Total amount raised from general rates	35,691,498	35,706,498	35,678,835	(27,663)	-0.1%
Closing Funding Surplus/(Deficit)	(6,604)	5,912,319	9,938,109	4,025,790	68.19

CITY OF VINCENT NOTE 1 - STATEMENT OF FINANCIAL ACTIVITY BY PROGRAM - GRAPH AS AT 31 May 2020

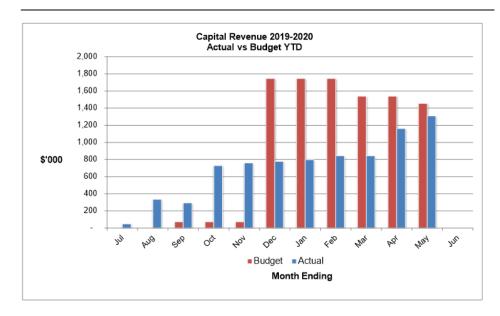


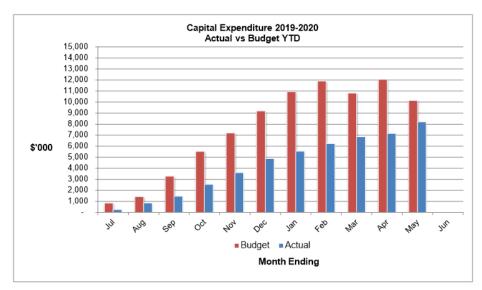




CITY OF VINCENT NOTE 1 - CAPITAL REVENUE / EXPENDITURE PROGRAM AS AT 31 May 2020







CITY OF VINCENT NOTE 2 - STATEMENT OF COMPREHENSIVE INCOME BY NATURE OR TYPE FOR THE PERIOD ENDED 31 MAY 2020



Revenue Rates Operating Grants, Subsidies and Contributions Fees and Charges Interest Earnings Other Revenue Expenses Employee Costs Materials and Contracts	2019/20 \$ 35,691,498 941,369 15,769,274 748,100 1,240,394 54,390,635 (24,915,201) (17,038,438) (1,627,490)	35,706,498 928,984 13,923,980 669,970 1,065,458 52,294,890 (22,205,093) (14,951,967) (1,483,513)	Actual 31/05/2020 \$ 35,678,835 1,619,890 15,177,929 786,812 1,047,286 54,310,752 (22,900,137) (14,236,370)	(27,663) 690,906 1,253,949 116,842 (18,172) 2,015,862	Variance % 0% 74.4% 9.0% 17.4% -1.7% 3.9%
Rates Operating Grants, Subsidies and Contributions Fees and Charges Interest Earnings Other Revenue Expenses Employee Costs	35,691,498 941,369 15,769,274 748,100 1,240,394 54,390,635 (24,915,201) (17,038,438) (1,627,490)	35,706,498 928,984 13,923,980 669,970 1,065,458 52,294,890 (22,205,093) (14,951,967)	35,678,835 1,619,890 15,177,929 786,812 1,047,286 54,310,752 (22,900,137)	(27,663) 690,906 1,253,949 116,842 (18,172) 2,015,862	0% 74.4% 9.0% 17.4% -1.7% 3.9%
Rates Operating Grants, Subsidies and Contributions Fees and Charges Interest Earnings Other Revenue Expenses Employee Costs	941,369 15,769,274 748,100 1,240,394 54,390,635 (24,915,201) (17,038,438) (1,627,490)	928,984 13,923,980 669,970 1,065,458 52,294,890 (22,205,093) (14,951,967)	1,619,890 15,177,929 786,812 1,047,286 54,310,752 (22,900,137)	690,906 1,253,949 116,842 (18,172) 2,015,862	74.4% 9.0% 17.4% -1.7% 3.9%
Operating Grants, Subsidies and Contributions Fees and Charges Interest Earnings Other Revenue Expenses Employee Costs	941,369 15,769,274 748,100 1,240,394 54,390,635 (24,915,201) (17,038,438) (1,627,490)	928,984 13,923,980 669,970 1,065,458 52,294,890 (22,205,093) (14,951,967)	1,619,890 15,177,929 786,812 1,047,286 54,310,752 (22,900,137)	690,906 1,253,949 116,842 (18,172) 2,015,862	74.4% 9.0% 17.4% -1.7% 3.9%
Fees and Charges Interest Earnings Other Revenue Expenses Employee Costs	15,769,274 748,100 1,240,394 54,390,635 (24,915,201) (17,038,438) (1,627,490)	13,923,980 669,970 1,065,458 52,294,890 (22,205,093) (14,951,967)	15,177,929 786,812 1,047,286 54,310,752 (22,900,137)	1,253,949 116,842 (18,172) 2,015,862 (695,044)	9.0% 17.4% -1.7% 3.9%
Interest Earnings Other Revenue Expenses Employee Costs	748,100 1,240,394 54,390,635 (24,915,201) (17,038,438) (1,627,490)	669,970 1,065,458 52,294,890 (22,205,093) (14,951,967)	786,812 1,047,286 54,310,752 (22,900,137)	116,842 (18,172) 2,015,862 (695,044)	17.4% -1.7% 3.9%
Other Revenue Expenses Employee Costs	1,240,394 54,390,635 (24,915,201) (17,038,438) (1,627,490)	1,065,458 52,294,890 (22,205,093) (14,951,967)	1,047,286 54,310,752 (22,900,137)	(18,172) 2,015,862 (695,044)	-1.7% 3.9% 3.1%
Expenses Employee Costs	54,390,635 (24,915,201) (17,038,438) (1,627,490)	52,294,890 (22,205,093) (14,951,967)	54,310,752 (22,900,137)	2,015,862 (695,044)	3.9%
Employee Costs	(24,915,201) (17,038,438) (1,627,490)	(22,205,093) (14,951,967)	(22,900,137)	(695,044)	3.1%
Employee Costs	(17,038,438) (1,627,490)	(14,951,967)		, , ,	
. ,	(17,038,438) (1,627,490)	(14,951,967)		, , ,	
Materials and Contracts	(1,627,490)		(14,236,370)	745 507	
materials and contracts	(,	(1.483.513)		715,597	-4.8%
Utility Charges	(44.747.500)	(1,400,010)	(1,468,598)	14,915	-1.0%
Depreciation on Non-Current Assets	(11,717,502)	(10,741,041)	(10,788,969)	(47,928)	0.4%
Interest Expenses	(713,748)	(568,232)	(569,811)	(1,579)	0.3%
Insurance Expenses	(534,879)	(490,314)	(453,016)	37,298	-7.6%
Other Expenditure	(3,477,834)	(2,826,068)	(2,114,412)	711,656	-25.2%
	(60,025,092)	(53,266,228)	(52,531,313)	734,915	-1.4%
	(5,634,457)	(971,338)	1,779,439	2,750,777	-283.2%
Non-operating Grants, Subsidies and Contributions	1,470,228	1,455,073	1,310,108	(144,965)	-10.0%
Profit on Disposal of Assets	241,185	241,185	241,247	62	0.0%
Loss on Disposal of Assets	(207,112)	(207,112)	(82,228)	124,884	-60.3%
	1,504,301	1,489,146	1,469,127	(20,019)	-1.3%
Net result	(4,130,156)	517,808	3,248,566	2,730,758	527.4%
Other comprehensive income					
Items that will not be reclassified subsequently to profit or loss					
Total other comprehensive income	0	0	0	0	0.0%
Total comprehensive income	(4,130,156)	517,808	3,248,566	2,730,758	527.4%

CITY OF VINCENT NOTES TO THE STATEMENT OF FINANCIAL ACTIVITY NOTE 3 - NET CURRENT FUNDING POSITION FOR THE PERIOD ENDED 31 MAY 2020



	Note	YTD Actual	FY Actual
		31/05/2020	30/06/2019
		\$	\$
Current Assets			
Cash Unrestricted		14,054,728	12,381,985
Cash Restricted		9,430,807	12,582,885
Investments		11,000	11,000
Receivables - Rates	7	1,477,332	648,084
Receivables - Other	8	2,124,947	3,057,940
Inventories		220,832	175,208
	_	27,319,646	28,857,102
Less: Current Liabilities			
Payables		(4,975,959)	(13,012,065)
Provisions - employee		(4,171,648)	(3,908,452)
	_	(9,147,607)	(16,920,517)
Unadjusted Net Current Assets		18,172,039	11,936,585
Adjustments and exclusions permitted by FM Reg 32			
Less: Reserves - restricted cash	6	(9,430,807)	(12,582,885)
Less: Restricted- Sundry Debtors(Non-Operating Grant)		(600,000)	(600,000)
Less: Shares transferred from non current asset		(11,000)	(11,000)
Add: Current portion of long term borrowings		836,694	6,097,295
Add: Infringement Debtors transferred to non current asset		971,183	971,183
•	_	(8,233,930)	(6,125,407)
Adjusted Net Current Assets	_	9,938,109	5,811,178

CITY OF VINCENT NOTE 4 - SUMMARY OF INCOME AND EXPENDITURE BY SERVICE AREAS AS AT 31 MAY 2020



	Revised Budget	YTD Budget	YTD Actual	YTD Variance	Variance
	2019/20	31/05/2020	31/05/2020		
	\$	\$	\$	\$	%
Chief Executive Officer					
Chief Executive Officer Expenditure					
Employee Costs	658,575	595,668	615,594	19,926	3%
Other Employee Costs	18,317	16,786	17,136	350	2%
Other Expenses	128,100	109,238	95,608	(13,630)	-12%
Operating Projects	100,000	69,800	64,381	(5,419)	-8%
Chief Executive Officer Expenditure Total	904,992	791,492	792,719	1,227	0%
Chief Executive Officer Indirect Costs					
Allocations	(904,991)	(691,729)	(792,719)	(100,990)	15%
Chief Executive Officer Indirect Costs Total	(904,991)	(691,729)	(792,719)	(100,990)	15%
Chief Executive Officer Total	1	99,763	0	(99,763)	-100%
Members of Council					
Members Of Council Expenditure					
Employee Costs	88,698	80,110	80,576	466	1%
Other Employee Costs	20,000	18,964	7,005	(11,959)	-63%
	429,982	392,352	398,874	6,522	2%
Other Expenses					
Members Of Council Expenditure Total	538,680	491,426	486,456	(4,970)	-1%
	538,680	491,426	486,456	(4,970)	-1%
Members Of Council Expenditure Total	538,680 52,502	491,426 41,924	486,456 44,212	(4,970) 2,288	-1% 5%
Members Of Council Expenditure Total Members Of Council Indirect Costs					

CITY OF VINCENT NOTE 4 - SUMMARY OF INCOME AND EXPENDITURE BY SERVICE AREAS AS AT 31 MAY 2020



	Revised Budget 2019/20 \$	YTD Budget 31/05/2020 \$	YTD Actual 31/05/2020 \$	YTD Variance	Variance %	Variance Comm
Director Corporate Services						
Director Corporate Services Expenditure Employee Costs	0	0	0	0		
Other Employee Costs	0	0	0	0		
Other Employee Costs Other Expenses	0	0	0	0		
	-	-	0	0		
Director Corporate Services Indirect Costs Total	0	0	0	0		
Director Corporate Services Total	0	0	0	0		
Corporate Strategy and Governance Revenue						
Corporate Strategy and Governance Revenue						
Revenue	0	0	(25)	(25)	100%	
Corporate Strategy and Governance Revenue Total	0	0	(25)	(25)	100%	
Corporate Strategy and Governance Revenue Total	0	0	(25)	(25)	100%	
Corporate Strategy and Governance Expenditure						
Corporate Strategy and Governance Expenditure						
Employee Costs	566,353	512,776	503,066	(9,710)	-2%	
Other Employee Costs	22,314	22,314	34,363	12,049	54%	
Other Expenses	141,025	107,675	90,656	(17,019)	-16%	
Operating Projects	0	0	0	0		
Corporate Strategy and Governance Expenditure Total	729,692	642,765	628,085	(14,680)	-2%	
Corporate Strategy and Governance Expenditure Total	729,692	642,765	628,085	(14,680)	-2%	
Corporate Strategy and Governance Indirect Costs						
Corporate Strategy and Governance Indirect Costs						
	396.285	321,048	327,780	6,732	2%	
Allocations	000,E00					
Allocations Corporate Strategy and Governance Indirect Costs Total	396,285	321,048	327,780	6,732	2%	

CITY OF VINCENT NOTE 4 - SUMMARY OF INCOME AND EXPENDITURE BY SERVICE AREAS AS AT 31 MAY 2020



	Revised Budget	YTD Budget	YTD Actual	YTD Variance	Variance	Variance Commentary
	2019/20	31/05/2020	31/05/2020	TTD Variance	variance	Tarance commentary
	\$	\$	\$	\$	%	
Human Resources						
Human Resources Revenue						
Revenue	(40,000)	(36,663)	(34,046)	2,617	-7%	
Human Resources Revenue Total	(40,000)	(36,663)	(34,046)	2,617	-7%	
Human Resources Expenditure						
Employee Costs	767,404	674,764	698,067	23,303	3%	
Other Employee Costs	81,803	84,080	64,221	(19,859)	-24%	
Other Expenses	97,912	89,644	91,618	1,974	2%	
Human Resources Expenditure Total	947,119	848,488	853,906	5,418	1%	
Human Resources Indirect Costs						
Allocations	(907,119)	(518,841)	(819,880)	(301,019)	58%	
Human Resources Indirect Costs Total	(907,119)	(518,841)	(819,860)	(301,019)	58%	
Human Resources Total	0	292,984	0	(292,984)	-100%	
Information Technology						
Information Technology Revenue						
Revenue	(1,359)	(1,359)	0	1,359	-100%	
Information Technology Revenue Total	(1,359)	(1,359)	0	1,359	-100%	
Information Technology Expenditure						
Employee Costs	554,831	501,085	447,810	(53,275)	-11%	Underspent on salaries due to vacancy.
Other Employee Costs	15.279	13,779	13,511	(269)	-2%	
Other Expenses	1,331,131	1,246,248	1,053,202	(193,046)	-15%	Timing variance of \$174,885 for software annual maintenance and licence fees.
Operating Projects	175,000	188,168	96,538	(91,630)		Underspent on IT strategy project.
Information Technology Expenditure Total	2,076,241	1,949,280	1,611,061	(338,219)	-17%	
Information Technology Indirect Costs						
Allocations	(2,074,882)	(1,863,621)	(1,611,061)	252,560	-14%	
Information Technology Indirect Costs Total	(2,074,882)	(1,863,621)	(1,611,061)	252,560	-14%	
Information Technology Total	0	84,300	0	(84,300)	-100%	

CITY OF VINCENT NOTE 4 - SUMMARY OF INCOME AND EXPENDITURE BY SERVICE AREAS AS AT 31 MAY 2020



	Revised Budget 2019/20	YTD Budget 31/05/2020	YTD Actual 31/05/2020	YTD Variance	Variance	Variance Commentary
	\$	\$	\$	\$	%	
Records Management						
Records Management Revenue						
Revenue	(1,000)	(913)	(773)	140	-15%	
Records Management Revenue Total	(1,000)	(913)	(773)	140	-15%	
Records Management Expenditure						
Employee Costs	292,525	264,203	271,684	7,481	3%	
Other Employee Costs	7,200	6,600	923	(5,677)	-86%	
Other Expenses	36,100	33,088	23,474	(9,614)	-29%	
Operating Projects	95,000	92,500	66,578	(25,922)	-28%	Timing variance of works.
Records Management Expenditure Total	430,825	396,391	362,659	(33,732)	-9%	
Records Management Indirect Costs						
Allocations	(429,825)	(358,352)	(361,886)	(3,534)	1%	
Records Management Indirect Costs Total	(429,825)	(358,352)	(361,886)	(3,534)	1%	
Records Management Total	0	37,126	(0)	(37,126)	-100%	-
Sustainability and Environment						
Sustainability and Environment Sustainability and Environment						
Employee Costs	133.285	120,252	106.484	(13,768)	-11%	
Other Employee Costs	15	15	15	(0)	-3%	
Other Expenses	48.350	48,350	29,309	(19,041)	-39%	
Operating Projects	33.000	33,000	35.228	2,228	7%	
Sustainability and Environment Total	214,650	201,617	171,035	(30,582)	-15%	
Sustainability and Environment Total	214,650	201,617	171.035	(30,582)	-15%	-
Justamability and Environment rotal				()		
Sustainability and Environment Indirect Cost						
Sustainability and Environment Indirect Cost						
Allocations	72,155	57,449	59,782	2,333	4%	
Sustainability and Environment Indirect Cost Total	72,155	57,449	59,782	2,333	4%	
Sustainability and Environment Indirect Cost Total	72,155	57,449	59,782	2,333	4%	

CITY OF VINCENT NOTE 4 - SUMMARY OF INCOME AND EXPENDITURE BY SERVICE AREAS AS AT 31 MAY 2020



	Revised Budget	YTD Budget	YTD Actual	YTD Variance	Variance	Variance Commentary
	2019/20	31/05/2020	31/05/2020			
	\$	\$	\$	\$	%	
Director Community and Business Services						
Director Community and Business Services						
Employee Costs	254,483	229,046	227,157	(1,889)	-1%	
Other Employee Costs	7,874	7,216	6,869	(347)	-5%	
Other Expenses	5,300	4,851	1,974	(2,877)	-59%	
Director Community and Business Services Total	267,657	241,113	235,999	(5,114)	-2%	
Director Community and Business Services Total	267,657	241,113	235,999	(5,114)	-2%	
Director Community and Business Ser Indirect Costs						
Director Community and Business Ser Indirect Costs						
Allocations	(267,657)	(214,288)	(235,999)	(21,711)	10%	
Director Community and Business Ser Indirect Costs Total	(267,657)	(214,288)	(235,999)	(21,711)	10%	
Director Community and Business Ser Indirect Costs Total	(201,001)	(214,200)	(200,000)	(21,111)	10%	
Director Community and Business Ser Indirect Costs Total	(267,657)	(214,288)	(235,999)	(21,711)	10%	-
Finance Services						
Finance Services Revenue						
Revenue	(1,500)	(1,212)	(1,322)	(110)	9%	
Finance Services Revenue Total	(1,500)	(1,212)	(1,322)	(110)	9%	
Thance services revenue rotal	(11111)	(/	, ,	14		
Finance Services Expenditure						
Employee Costs	779,679	702,906	751,770	48,864	7%	
Other Employee Costs	12,100	(1,000)	8,622	9,622	-962%	
Other Expenses	324,660	138,311	66,050	(72,261)	-52%	Underspent relates to consultancy and audit fees.
Finance Services Expenditure Total	1,116,439	840,217	826,441	(13,776)	-2%	
Finance Services Indirect Costs						
Allocations	(1,114,939)	(698,912)	(825,120)	(126,208)	18%	
Finance Services Indirect Costs Total	(1,114,939)	(698,912)	(825,120)	(126,208)	18%	
Finance Services Total	0	140,093	0	(140,093)	-100%	
rinance services rotal		.40,000		(1.40,000)	-10070	

CITY OF VINCENT NOTE 4 - SUMMARY OF INCOME AND EXPENDITURE BY SERVICE AREAS AS AT 31 MAY 2020



	Revised Budget	YTD Budget	YTD Actual	YTD Variance	Variance	Variance Commentary
	2019/20 \$	31/05/2020 \$	31/05/2020 \$	\$	%	
Insurance Premium						
Insurance Premium Expenditure						
Other Expenses	534,879	490,314	453,016	(37,298)	-8%	
Insurance Premium Expenditure Total	534,879	490,314	453,016	(37,298)	-8%	
Insurance Premium Recovery						
Allocations	(534,879)	(490,303)	(453,012)	37,291	-8%	1
Insurance Premium Recovery Total	(534,879)	(490,303)	(453,012)	37,291	-8%	
Insurance Premium Total	0	11	4	(7)	-68%	
L						
Insurance Claim						
Insurance Claim Recoup Revenue	(65,000)	(54,170)	(36,189)	17,981	-33%	
	(65,000)	(54,170)	(36,189)	17,981	-33%	
Insurance Claim Recoup Total	(65,000)	(54,170)	(36,189)	17,381	-3376	
Insurance Claim Expenditure						
Other Expenses	5,000	4,587	3,951	(636)	-14%	
Insurance Claim Expenditure Total	5,000	4,587	3,951	(636)	-14%	
Insurance Claim Total	(60,000)	(49,583)	(32,237)	17,346	-35%	_
Martin Barbard Commit						
Mindarie Regional Council						
Mindarie Regional Council Revenue Revenue	(118,589)	(108,680)	(101,375)	7.305	-7%	
				.,	-7%	
Mindarie Regional Council Revenue Total	(118,569)	(108,680)	(101,375)	7,305	-7%	
Mindarie Regional Council Expenditure						
Other Expenses	51,000	51,000	28,678	(22,322)		Timing variance of rates and levies.
Mindarie Regional Council Expenditure Total	51,000	51,000	28,678	(22,322)	-44%	
Mindarie Regional Council Total	(67,569)	(57,680)	(72,697)	(15,017)	26%	

CITY OF VINCENT NOTE 4 - SUMMARY OF INCOME AND EXPENDITURE BY SERVICE AREAS AS AT 31 MAY 2020



			NAME & C. I.			
	Revised Budget 2019/20	YTD Budget 31/05/2020	YTD Actual 31/05/2020	YTD Variance	Variance	Variance Commentary
	\$	\$	\$	\$	%	
General Purpose Revenue						
General Purpose Revenue						
Revenue	(1,175,921)	(1,127,799)	(1,846,174)	(718,375)	64%	Received federal & local roads grants in advance relating to 20/21.
General Purpose Revenue Total	(1,175,921)	(1,127,799)	(1,846,174)	(718,375)	64%	
General Purpose Revenue Total	(1,175,921)	(1,127,799)	(1,846,174)	(718,375)	64%	
Rates Services						
Rates Services Revenue						
Revenue	(38,382,598)	(36,361,952)	(36,343,572)	18,380	0%	
Rates Services Revenue Total	(36,382,598)	(36,361,952)	(36,343,572)	18,380	0%	
Rates Services Expenditure						
Employee Costs	259,637	234,492	249,478	14,986	6%	
Other Expenses	391,050	193,224	176,420	(16,804)	-9%	
Rates Services Expenditure Total	650,687	427,716	425,898	(1,818)	0%	
Rates Services Indirect Costs						
Allocations	160,590	127,681	132,541	4,860	4%	
Rates Services Indirect Costs Total	160,590	127,681	132,541	4,860	4%	
Rates Services Total	(35,571,321)	(35,806,555)	(35,785,134)	21,421	0%	

CITY OF VINCENT NOTE 4 - SUMMARY OF INCOME AND EXPENDITURE BY SERVICE AREAS AS AT 31 MAY 2020



	Revised Budget 2019/20	YTD Budget 31/05/2020	YTD Actual 31/05/2020	YTD Variance	Variance	Variance Commentary
	\$	\$	\$	\$	%	
Marketing and Communications						
Marketing and Communications Revenue						
Revenue	0	0	0	0		
Marketing and Communications Revenue Total	0	0	0	0		
Marketing and Communications Expenditure						
Employee Costs	861,323	782,477	811,824	29,347	4%	
Other Employee Costs	8,450	7,769	3,410	(4,359)	-56%	
Other Expenses	423,202	369,602	412,671	43,089	12% Timi	ng variance.
Operating Projects	6,130	6,130	6,130	0	0%	
Marketing and Communications Expenditure Total	1,299,105	1,165,978	1,234,035	68,057	6%	
Marketing and Communications Indirect Costs						
Allocations	422,314	337,466	357,928	20,482	6%	
Marketing and Communications Indirect Costs Total	422,314	337,466	357,928	20,462	6%	
Marketing and Communications Total	1,721,419	1,503,444	1,591,963	88,519	6%	
Recreation, Arts and Culture						
Recreation, Arts and Culture Revenue						
Revenue	(3,000)	(2,500)	(1,659)	841	-34%	
Recreation, Arts and Culture Revenue Total	(3,000)	(2,500)	(1,659)	841	-34%	
Recreation, Arts and Culture Expenditure						
Employee Costs	118,457	108,987	80,041	(26,946)	-25% Vac	ant position.
Other Employee Costs	4,530	4,147	4,088	(79)	-2%	
Other Expenses	120,050	102,618	58,767	(43,851)	-43% Timi	ng variance relating to the reconciliation programmes.
Operating Projects	0	0	0	0		
Recreation, Arts and Culture Expenditure Total	243,037	213,752	142,876	(70,876)	-33%	
Recreation, Arts and Culture Indirect Costs						
Allocations	73,908	68,049	66,254	(1,795)	-3%	
Community Partnerships Mgmt Admin Alloca	47,786	47,489	47,149	(340)	-1%	
Library Occupancy Costs Allocations	514	514	0	(514)	-100%	
Recreation, Arts and Culture Indirect Costs Total	122,208	116,052	113,403	(2,649)	-2%	
Recreation, Arts and Culture Total	362,245	327,304	254,620	(72,684)	-22%	

CITY OF VINCENT NOTE 4 - SUMMARY OF INCOME AND EXPENDITURE BY SERVICE AREAS AS AT 31 MAY 2020



	Revised Budget 2019/20	YTD Budget 31/05/2020	YTD Actual 31/05/2020	YTD Variance	Variance	Variance Commentary
	\$	\$	\$	\$	%	
Senior, Disability and Youth Services						
Senior, Disability and Youth Services Revenue						
Revenue	(12,000)	(10,900)	(18,327)	(7,427)	68%	
Senior, Disability and Youth Services Revenue Total	(12,000)	(10,900)	(18,327)	(7,427)	68%	
Senior, Disability and Youth Services Expenditure						
Employee Costs	353,705	322,876	332,862	9,986	3%	
Other Employee Costs	1,050	1,045	659	(386)	-37%	
Other Expenses	144,600	123,748	66,432	(57,314)	-46%	Timing variance of \$59,437 relating to donation/sponsorship.
Operating Projects	0	0	11,275	11,275	100%	Expenses to be reallocated in June.
Senior, Disability and Youth Services Expenditure Total	499,355	447,667	411,228	(36,439)	-8%	
Senior, Disability and Youth Serv Indirect Costs						
Allocations	166,814	129,942	144,794	14,852	11%	
Community Partnerships Mgmt Admin Alloca	110,662	109,974	109,862	(112)	0%	
Library Occupancy Costs Allocations	956	956	0	(956)	-100%	
Senior, Disability and Youth Serv Indirect Costs Total	278,432	240,872	254,657	13,785	6%	
enior, Disability and Youth Services Total	765,787	677,639	647,558	(30,081)	-4%	
Art and Culture						
Art and Culture						
Other Expenses	240,882	233,478	204,155	(29,323)	-13%	Timing variance on the delivery of events.
Art and Culture Total	240,882	233,478	204,155	(29,323)	-13%	
Art and Culture Indirect Costs						
Allocations	0	0	(1,980)	(1,980)	100%	
Art and Culture Indirect Costs Total	0	0	(1,980)	(1,980)	100%	
rt and Culture Total	240,882	233,478	202,175	(31,303)	-13%	-

CITY OF VINCENT NOTE 4 - SUMMARY OF INCOME AND EXPENDITURE BY SERVICE AREAS AS AT 31 MAY 2020



	Revised Budget	YTD Budget	YTD Actual	YTD Variance	Variance	Variance Commentary
	2019/20 \$	31/05/2020 \$	31/05/2020 \$	\$	%	
Beatty Park Leisure Centre Administration						
Beatty Park Leisure Centre Admin Revenue						
Revenue	(2,062,321)	(1,837,369)	(2,072,609)	(235,240)	13%	Revenue higher than anticipated due to early re-opening of the centre.
Beatty Park Leisure Centre Admin Revenue Total	(2,062,321)	(1,837,369)	(2,072,609)	(235,240)	13%	
Beatty Park Leisure Centre Admin Indirect Revenue						
Allocations	2,062,321	1,837,288	2,074,904	237,616	13%	
Beatty Park Leisure Centre Admin Indirect Revenue Total	2,062,321	1,837,288	2,074,904	237,616	13%	
Beatty Park Leisure Centre Admin Expenditure						
Employee Costs	942,005	760,137	742,898	(17,239)	-2%	
Other Employee Costs	11,745	9,767	6,497	(3,270)	-33%	
Other Expenses	206,410	183,375	200,109	16,734	9%	
Operating Projects	130,000	50,000	33,493	(16,507)	-33%	
Beatty Park Leisure Centre Admin Expenditure Total	1,290,160	1,003,279	982,996	(20,283)	-2%	
Beatty Park Leisure Centre Admin Indirect Costs						
Allocations	(1,290,160)	(983,895)	(985,290)	(1,395)	0%	
Beatty Park Leisure Centre Admin Indirect Costs Total	(1,290,160)	(983,895)	(985,290)	(1,395)	0%	
eatty Park Leisure Centre Administration Total	0	19,303	0	(19,303)	-100%	-

CITY OF VINCENT NOTE 4 - SUMMARY OF INCOME AND EXPENDITURE BY SERVICE AREAS AS AT 31 MAY 2020



	Revised Budget	YTD Budget	YTD Actual	YTD Variance	Variance	
	2019/20 \$	31/05/2020 \$	31/05/2020 \$	\$	%	
Beatty Park Leisure Centre Building						
Beatty Park Leisure Centre Building Revenue						
Revenue	(143,538)	(126,268)	(119,870)	6,398	-5%	
Beatty Park Leisure Centre Building Revenue Total	(143,536)	(126,268)	(119,870)	6,398	-5%	
Beatty Park Leisure Centre Occupancy Costs						
Building Maintenance	435,208	377,300	392,269	14,969	4%	
Ground Maintenance	43,248	36,958	42,212	5,254	14%	
Other Expenses	2,143,781	1,921,078	1,951,209	30,131	2%	
Beatty Park Leisure Centre Occupancy Costs Total	2,622,237	2,335,336	2,385,689	50,353	2%	
Beatty Park Leisure Centre Indirect Costs						
Allocations	(2,478,701)	(2,003,751)	(2,265,820)	(262,069)	13%	
Beatty Park Leisure Centre Indirect Costs Total	(2,478,701)	(2,003,751)	(2,265,820)	(262,069)	13%	
Beatty Park Leisure Centre Building Total	0	205,317	(0)	(205,317)	-100%	

CITY OF VINCENT NOTE 4 - SUMMARY OF INCOME AND EXPENDITURE BY SERVICE AREAS AS AT 31 MAY 2020



	Revised Budget 2019/20	YTD Budget 31/05/2020	YTD Actual 31/05/2020	YTD Variance	Variance	Variance Commentary
	\$	\$	\$	\$	%	
Swimming Pool Areas						
Swimming Pool Areas Revenue						
Revenue	(1,405,849)	(1,300,953)	(1,400,025)	(99,072)	8%	
Swimming Pool Areas Revenue Total	(1,405,849)	(1,300,953)	(1,400,025)	(99,072)	8%	
Swimming Pool Areas Indirect Revenue						
Allocations	(331,008)	(294,887)	(333.022)	(38,135)	13%	
Swimming Pool Areas Indirect Revenue Total	(331,006)	(294,887)	(333,022)	(38,135)	13%	
Swimming Pool Areas Expenditure						
Employee Costs	957,459	839,619	925,731	86,112	10%	Budget reduced in May 2020 in anticipation of COVID-19, however due to early re-opening of facilities & redeployment of existing staff, employee costs incurred as normal.
Other Employee Costs	18,200	18,200	18,148	(52)	0%	
Other Expenses	207,219	172,292	197,831	25,539	15%	\$10,359 relating to plant maintenance & \$10,833 for water treatment chemicals.
Swimming Pool Areas Expenditure Total	1,182,878	1,030,111	1,141,710	111,599	11%	
Swimming Pool Areas Indirect Costs						
Allocations	2,892,604	2,301,308	2,501,946	200,638	9%	
Swimming Pool Areas Indirect Costs Total	2,892,604	2,301,308	2,501,946	200,638	9%	
Swimming Pool Areas Total	2,338,627	1,735,579	1,910,608	175,029	10%	-

CITY OF VINCENT NOTE 4 - SUMMARY OF INCOME AND EXPENDITURE BY SERVICE AREAS AS AT 31 MAY 2020



	Revised Budget	YTD Budget	YTD Actual	YTD Variance	Variance	Variance Commentary
	2019/20 \$	31/05/2020 \$	31/05/2020 \$	\$	%	
Swim School				*		
Swim School Revenue						
Revenue	(1,182,804)	(1,045,243)	(1,193,264)	(148,021)	14% Reve	enue higher than anticipated due to early re-opening of the centre.
Swim School Revenue Total	(1,182,804)	(1,045,243)	(1,193,264)	(148,021)	14%	
Swim School Indirect Revenue						
Allocations	(3,508)	(3,123)	(3,527)	(404)	13%	
Swim School Indirect Revenue Total	(3,506)	(3,123)	(3,527)	(404)	13%	
Swim School Expenditure						
Employee Costs	785,498	687,282	723,660	36,378	5%	
Other Employee Costs	13,100	13,100	10,795	(2,305)	-18%	
Other Expenses	27,328	25,816	26,390	574	2%	
Swim School Expenditure Total	825,924	726,198	760,846	34,648	5%	
Swim School Indirect Costs						
Allocations	219,394	173,287	190,460	17,173	10%	
Swim School Indirect Costs Total	219,394	173,287	190,460	17,173	10%	
Swim School Total	(140,992)	(148,881)	(245,486)	(96,605)	65%	

CITY OF VINCENT NOTE 4 - SUMMARY OF INCOME AND EXPENDITURE BY SERVICE AREAS AS AT 31 MAY 2020



	Revised Budget	YTD Budget	YTD Actual	YTD Variance	Variance
	2019/20 \$	31/05/2020 \$	31/05/2020 \$	\$	%
Café	•	•	•	*	
Cafe Revenue					
Revenue	(531,197)	(492,784)	(531,401)	(38,617)	8%
Cafe Revenue Total	(531,197)	(492,784)	(531,401)	(38,617)	8%
Cafe Indirect Revenue					
Allocations	(3,508)	(3,123)	(3,527)	(404)	13%
Cafe Indirect Revenue Total	(3,506)	(3,123)	(3,527)	(404)	13%
Cafe Expenditure					
Employee Costs	311,034	276,656	297,324	20,668	7%
Other Employee Costs	0	0	0	0	
Other Expenses	256,762	234,273	253,670	19,397	8%
Cafe Expenditure Total	567,796	510,929	550,994	40,065	8%
Cafe Indirect Costs					
Allocations	110,914	88,000	97,273	9,273	11%
Cafe Indirect Costs Total	110,914	88,000	97,273	9,273	11%
ıfé Total	144,007	103,022	113,339	10,317	10%

CITY OF VINCENT NOTE 4 - SUMMARY OF INCOME AND EXPENDITURE BY SERVICE AREAS AS AT 31 MAY 2020



	Revised Budget 2019/20	YTD Budget 31/05/2020	YTD Actual 31/05/2020	YTD Variance	Variance	Variance Commentary
	\$	\$	\$1/05/2020	\$	%	
Retail						
Retail Revenue						
Revenue	(425,000)	(384,000)	(413,316)	(29,316)	8%	
Retail Revenue Total	(425,000)	(384,000)	(413,316)	(29,316)	8%	
Retail Indirect Revenue						
Allocations	(618)	(551)	(622)	(71)	13%	
Retail Indirect Revenue Total	(618)	(551)	(622)	(71)	13%	
Retail Expenditure						
Employee Costs	54,161	45,802	53,413	7,611	17%	
Other Employee Costs	0	0	0	0		
Other Expenses	285,613	268,235	204,428	(63,807)		Timing variance in stock purchase due to the leisure centre being closed during COVID - 19.
Retail Expenditure Total	339,774	314,037	257,842	(56,195)	-18%	
Retail Indirect Costs						
Allocations	91,192	71,590	76,947	5,357	7%	
Retail Indirect Costs Total	91,192	71,590	76,947	5,357	7%	
Retail Total	5,348	1,076	(79,150)	(80,226)	-7456%	-

CITY OF VINCENT NOTE 4 - SUMMARY OF INCOME AND EXPENDITURE BY SERVICE AREAS AS AT 31 MAY 2020



	Revised Budget 2019/20	YTD Budget 31/05/2020	YTD Actual 31/05/2020	YTD Variance	Variance
	\$	\$	\$	\$	%
Health and Fitness					
Health and Fitness Revenue					
Revenue	(130,160)	(119,209)	(130,021)	(10,812)	9%
Health and Fitness Revenue Total	(130,160)	(119,209)	(130,021)	(10,812)	9%
Health and Fitness Indirect Revenue					
Allocations	(1,140,689)	(1,016,204)	(1,147,629)	(131,425)	13%
Health and Fitness Indirect Revenue Total	(1,140,669)	(1,016,204)	(1,147,629)	(131,425)	13%
Health and Fitness Expenditure					
Employee Costs	489,055	424,913	456,767	31,854	7%
Other Employee Costs	2,574	2,074	1,335	(739)	-36%
Other Expenses	143,986	126,015	123,107	(2,908)	-2%
Health and Fitness Expenditure Total	635,615	553,002	581,209	28,207	5%
Health and Fitness Indirect Costs					
Allocations	623,681	492,338	533,838	41,500	8%
Health and Fitness Indirect Costs Total	623,681	492,338	533,838	41,500	8%
Health and Fitness Total	(11,533)	(90,073)	(162,603)	(72,530)	81%

CITY OF VINCENT NOTE 4 - SUMMARY OF INCOME AND EXPENDITURE BY SERVICE AREAS AS AT 31 MAY 2020



	Revised Budget	YTD Budget	YTD Actual	YTD Variance	Variance	Variance Commentary
	2019/20 \$	31/05/2020 \$	31/05/2020 \$	\$	%	
Group Fitness				*		
Group Fitness Revenue						
Revenue	(100,578)	(88,491)	(100,640)	(12,149)	14%	
Group Fitness Revenue Total	(100,578)	(88,491)	(100,640)	(12,149)	14%	i
Group Fitness Indirect Revenue						
Allocations	(387,303)	(345,042)	(389,667)	(44,625)	13%	
Group Fitness Indirect Revenue Total	(387,303)	(345,042)	(389,667)	(44,625)	13%	i
Group Fitness Expenditure						
Employee Costs	199,745	176,383	198,232	21,849	12%	 Budget reduced in May 2020 in anticipation of COVID-19, however due to early re-opening of facilities, employees recalled earlier than expected.
Other Employee Costs	1,500	1,500	915	(585)	-39%	
Other Expenses	127,449	114,911	117,499	2,588	2%	•
Group Fitness Expenditure Total	328,694	292,794	316,646	23,852	8%	•
Group Fitness Indirect Costs						
Allocations	212,761	169,515	184,027	14,512	9%	
Group Fitness Indirect Costs Total	212,761	169,515	184,027	14,512	9%	i e
Group Fitness Total	53,574	28,776	10,365	(18,411)	-64%	

CITY OF VINCENT NOTE 4 - SUMMARY OF INCOME AND EXPENDITURE BY SERVICE AREAS AS AT 31 MAY 2020



	Revised Budget	YTD Budget	YTD Actual	YTD Variance	Variance
	2019/20	31/05/2020	31/05/2020	110 14114110	101111100
	\$	\$	\$	\$	%
Aqua Fitness					
Aqua Fitness Revenue					
Revenue	(23,708)	(20,956)	(23,708)	(2,750)	13%
Aqua Fitness Revenue Total	(23,706)	(20,956)	(23,706)	(2,750)	13%
Aqua Fitness Indirect Revenue					
Allocations	(163,954)	(146,064)	(164,955)	(18,891)	13%
Aqua Fitness Indirect Revenue Total	(163,954)	(146,064)	(164,955)	(18,891)	13%
Aqua Fitness Expenditure					
Employee Costs	20,421	18,301	20,251	1,950	11%
Other Employee Costs	0	0	0	0	
Other Expenses	9,829	8,377	9,289	912	11%
Aqua Fitness Expenditure Total	30,250	26,678	29,540	2,862	11%
Aqua Fitness Indirect Costs					
Allocations	127,229	99,870	105,757	5,887	6%
Aqua Fitness Indirect Costs Total	127,229	99,870	105,757	5,887	6%
qua Fitness Total	(30,181)	(40,472)	(53,364)	(12,892)	32%

CITY OF VINCENT NOTE 4 - SUMMARY OF INCOME AND EXPENDITURE BY SERVICE AREAS AS AT 31 MAY 2020



	Revised Budget	YTD Budget	YTD Actual	YTD Variance	Variance
	2019/20	31/05/2020	31/05/2020		
	\$	\$	\$	\$	%
Crèche					
Crèche Revenue					
Revenue	(20,357)	(18,069)	(20,357)	(2,288)	13%
Crèche Revenue Total	(20,357)	(18,069)	(20,357)	(2,288)	13%
Crèche Indirect Revenue					
Allocations	(31,759)	(28,294)	(31,954)	(3,660)	13%
Crèche Indirect Revenue Total	(31,759)	(28,294)	(31,954)	(3,660)	13%
Crèche Expenditure					
Employee Costs	186,698	162,585	173,514	10,929	7%
Other Employee Costs	500	500	183	(317)	-63%
Other Expenses	1,198	1,043	837	(208)	-20%
Crèche Expenditure Total	188,392	164,128	174,534	10,406	6%
Crèche Indirect Costs					
Allocations	109,888	87,238	95,749	8,511	10%
Crèche Indirect Costs Total	109,888	87,238	95,749	8,511	10%
rèche Total	246,164	205,003	217,973	12,970	6%

CITY OF VINCENT NOTE 4 - SUMMARY OF INCOME AND EXPENDITURE BY SERVICE AREAS AS AT 31 MAY 2020



	Revised Budget 2019/20 \$	YTD Budget 31/05/2020 \$	YTD Actual 31/05/2020 \$	YTD Variance	Variance %	•
Community Partnership Mgmt Administration	•	*	•	*	79	
Community Partnerships Management Administration						
Employee Costs	172.084	172,084	173.360	1,276	1%	
Other Employee Costs	0	0	0	0		
Other Expenses	10.913	9.342	35,721	26.379	282%	Expenses to be reallocated in June.
Community Partnerships Management Administration Total	182,997	181,426	209,082	27,656	15%	
Community Partnerships Mgmt Admin Indirect Costs						
Allocations	67,932	67,932	49,546	(18,386)	-27%	•
Library Occupancy Costs Allocations	1,838	1,838	0	(1,838)	-100%	•
Community Partnerships Mgmt Admin Recove	(252,767)	(251,196)	(251,081)	115	0%	
Community Partnerships Mgmt Admin Indirect Costs Total	(182,997)	(181,426)	(201,536)	(20,110)	11%	
Community Partnership Mgmt Administration Total	0	0	7,546	7,546	100%	,
Community Connections Revenue Community Connections Revenue Revenue	0	0	(50,000)	(50,000)	100%	State graffiti hotspot grant received in advance from WA Police.
Community Connections Revenue Total	0	0	(50,000)	(50,000)	100%	
Community Connections Revenue Total	0	0	(50,000)	(50,000)	100%	
Customer Service Centre						
Customer Services Centre Expenditure						
Employee Costs	568,885	480,364	426,864	(53,500)	-11%	Favourable variance due to vacant positions.
Other Employee Costs	6,000	5,688	2,983	(2,725)	-48%	
Other Expenses	27,000	21,450	22,280	830	4%	•
Customer Services Centre Expenditure Total	601,885	507,502	452,107	(55,395)	-11%	
Customer Services Centre Indirect Costs						
Allocations	(601,885)	(501,041)	(452,107)	48,934	-10%	
Customer Services Centre Indirect Costs Total	(601,885)	(501,041)	(452,107)	48,934	-10%	
Customer Service Centre Total	0	6,461	0	(6,461)	-100%	7

CITY OF VINCENT NOTE 4 - SUMMARY OF INCOME AND EXPENDITURE BY SERVICE AREAS AS AT 31 MAY 2020



	Revised Budget 2019/20 \$	YTD Budget 31/05/2020 \$	YTD Actual 31/05/2020 \$	YTD Variance	Variance %	Variance Commer
	*	*	•	*	79	
Library Services						
Library Services Revenue						
Revenue	9,835	10,479	2,918	(7,581)	-72%	
Library Services Revenue Total	9,835	10,479	2,918	(7,561)	-72%	
Library Services Expenditure						
Employee Costs	995,564	819,742	891,807	72,065	9%	
Other Employee Costs	6,249	4,645	6,249	1,604	35%	
Other Expenses	83,513	66,892	75,157	8,265	12%	
Library Services Expenditure Total	1,085,326	891,279	973,213	81,934	9%	
Library Services Indirect Costs						
Allocations	477,057	371,128	392,489	21,381	6%	
Community Partnerships Mgmt Admin Alloca	31,442	31,247	31,357	110	0%	
Library Occupancy Costs Allocations	17,108	15,564	34,982	19,398	125%	
Library Services Indirect Costs Total	525,607	417,939	458,808	40,869	10%	
ibrary Services Total	1,620,768	1,319,697	1,434,939	115,242	9%	
Library Building						
Library Occupancy Costs						
Building Maintenance	95.000	92.359	111.007	18.648	20%	
Ground Maintenance	0	0	2,925	2,925	100%	
Other Expenses	151,584	138,515	141.280	2.745	2%	
Library Occupancy Costs Total	246,564	230,874	255,192	24,318	11%	
Library Indirect Costs						
Allocations	5,422	4,972	4,708	(264)	-5%	
Library Occupancy Costs Recovery	(50,397)	(45,358)	(114,144)	(88,786)	152%	
Library Indirect Costs Total	(44,975)	(40,386)	(109,436)	(69,050)	171%	
ibrary Building Total	201,589	190,488	145,755	(44,733)	-23%	

CITY OF VINCENT NOTE 4 - SUMMARY OF INCOME AND EXPENDITURE BY SERVICE AREAS AS AT 31 MAY 2020



	Revised Budget 2019/20 \$	YTD Budget 31/05/2020 \$	YTD Actual 31/05/2020 \$	YTD Variance	Variance %	Variance Commentary
	•	*	*	*	70	
Loftus Community Centre Revenue						
Loftus Community Centre Revenue						
Revenue	(4,000)	888	(191)	(859)	-129%	
Loftus Community Centre Revenue Total	(4,000)	668	(191)	(859)	-129%	
Loftus Community Centre Revenue Total	(4,000)	668	(191)	(859)	-129%	
Lords Community Centre Nevertue Total	()		()	()		
Loftus Community Centre Expenditure						
Loftus Community Centre Expenditure						
Employee Costs	85,000	71,922	43,355	(28,567)	-40%	Loftus Centre was closed due to COVID-19.
Building Maintenance	16,272	13,560	2,000	(11,580)	-85%	
Other Expenses	3,970	2,496	21,212	18,716	750%	
Loftus Community Centre Expenditure Total	105,242	87,978	66,567	(21,411)	-24%	
Loftus Community Centre Expenditure Total	105,242	87,978	66,567	(21,411)	-24%	
Loftus Community Centre Indirect Costs						
Loftus Community Centre Indirect Costs						
Allocations	6,950	5,790	0	(5,790)	-100%	
Loftus Community Centre Indirect Costs Total	6,950	5,790	0	(5,790)	-100%	
Loftus Community Centre Indirect Costs Total	6,950	5,790	0	(5,790)	-100%	

CITY OF VINCENT NOTE 4 - SUMMARY OF INCOME AND EXPENDITURE BY SERVICE AREAS AS AT 31 MAY 2020



	Revised Budget	YTD Budget	YTD Actual	YTD Variance	Variance	Variance Com
	2019/20 \$	31/05/2020 \$	31/05/2020 \$	\$	%	
Director Strategy and Development Services						
Director Strategy and Development Services						
Employee Costs	322,950	291,665	289,334	(2,331)	-1%	
Other Employee Costs	3,834	3,274	3,405	131	4%	
Other Expenses	2,530	2,211	808	(1,403)	-83%	
Director Strategy and Development Services Total	329,314	297,150	293,548	(3,602)	-1%	
irector Strategy and Development Services Total	329,314	297,150	293,548	(3,602)	-1%	
Director Strategy and Development Ser Indirect Co						
Director Strategy and Development Ser Indirect Co						
Allocations	(329,314)	(265,019)	(293,548)	(28,529)	11%	
Director Strategy and Development Ser Indirect Co Total	(329,314)	(265,019)	(293,548)	(28,529)	11%	
Director Strategy and Development Ser Indirect Co Total	(329,314)	(265,019)	(293,548)	(28,529)	11%	
Health Administration and Inspection						
Health Administration and Inspection Revenue						
Revenue	(344,605)	(334,662)	(339,343)	(4,681)	1%	
Health Administration and Inspection Revenue Total	(344,605)	(334,662)	(339,343)	(4,681)	1%	
Health Administration and Inspection Expenditure						
Employee Costs	930,824	840,671	802,754	(37,917)	-5%	
Other Employee Costs	22,483	18,540	19,665	1,125	6%	
Other Expenses	58,550	24,515	16,234	(8,281)	-34%	
Health Administration and Inspection Expenditure Total	1,011,857	883,726	838,653	(45,073)	-5%	
Health Administration and Inspection Indirect Cost						
Allocations	545,290	436,221	470,264	34,043	8%	
Health Administration and Inspection Indirect Cost Total	545,290	436,221	470,264	34,043	8%	
lealth Administration and Inspection Total	1,212,542	985,285	969,575	(15,710)	-2%	

CITY OF VINCENT NOTE 4 - SUMMARY OF INCOME AND EXPENDITURE BY SERVICE AREAS AS AT 31 MAY 2020



	Revised Budget	YTD Budget	YTD Actual	YTD Variance	Variance	Variance Commentary
	2019/20 \$	31/05/2020 \$	31/05/2020 \$	\$	%	
Food Control						
Food Control Revenue						
Revenue	(500)	(375)	0	375	-100%	
Food Control Revenue Total	(500)	(375)	0	375	-100%	
Food Control Expenditure						
Other Expenses	12,500	9,790	8,815	(975)	-10%	
Food Control Expenditure Total	12,500	9,790	8,815	(975)	-10%	
Food Control Total	12,000	9,415	8,815	(600)	-6%	
Health Clinics						
Health Clinics Revenue						
Revenue	(19,260)	(19,125)	(39,708)	(20,583)	108%	Additional lease income from Highgate Child Health Clinic and Loftus Child Health Clinic respectively.
Health Clinics Revenue Total	(19,260)	(19,125)	(39,708)	(20,583)	108%	
Health Clinics Expenditure						
Building Maintenance	17,650	16,787	13,821	(2,988)	-18%	
Ground Maintenance	0	0	2,745	2,745	100%	
Other Expenses	64,237	59,150	60,032	882	1%	
Health Clinics Expenditure Total	81,887	75,937	76,598	661	1%	
Health Clinics Indirect Costs						
Allocations	1,751	1,606	1,507	(99)	-6%	
Health Clinics Indirect Costs Total	1,751	1,606	1,507	(99)	-6%	
Health Clinics Total	64,378	58,418	38,398	(20,020)	-34%	-

CITY OF VINCENT NOTE 4 - SUMMARY OF INCOME AND EXPENDITURE BY SERVICE AREAS AS AT 31 MAY 2020



	Revised Budget 2019/20	YTD Budget 31/05/2020	YTD Actual 31/05/2020	YTD Variance	Variance	· · · · · · · · · · · · · · · · · · ·
	\$	\$	\$	\$	%	i
Statutory Planning Services						
Statutory Planning Services Revenue						
Revenue	(676,261)	(639,535)	(642,486)	(2,951)	0%	
Statutory Planning Services Revenue Total	(676,261)	(639,535)	(642,486)	(2,951)	0%	
Statutory Planning Services Expenditure						
Employee Costs	1,082,499	977,664	1,032,722	55,058	6%	
Other Employee Costs	11,492	10,163	9,741	(422)	-4%	
Other Expenses	254,791	245,248	169,923	(75,325)	-31%	\$18,747 development application panel expenses not required as yet and a timing variance of \$41,745 for legal fees.
Statutory Planning Services Expenditure Total	1,348,782	1,233,075	1,212,387	(20,688)	-2%	
Statutory Planning Services Indirect Costs						
Allocations	589,086	470,919	497,030	26,111	6%	•
Statutory Planning Services Indirect Costs Total	589,086	470,919	497,030	26,111	6%	
Statutory Planning Services Total	1,261,607	1,064,459	1,066,931	2,472	0%	
Compliance Services						
Compliance Services Revenue						
Revenue	(49,800)	(45,650)	(44,148)	1,502	-3%	
Compliance Services Revenue Total	(49,800)	(45,650)	(44,148)	1,502	-3%	
Compliance Services Expenditure						
Employee Costs	451,693	407,959	398,480	(9,479)	-2%	
Other Employee Costs	10,791	9,914	9,903	(11)	0%	i
Other Expenses	56,900	44,602	36,468	(8,134)	-18%	
Compliance Services Expenditure Total	519,384	462,475	444,851	(17,624)	-4%	
Compliance Services Indirect Costs						
Allocations	268,748	214,813	231,716	16,903	8%	i
Compliance Services Indirect Costs Total	268,748	214,813	231,716	16,903	8%	
Compliance Services Total	738,332	631,638	632,419	781	0%	7

CITY OF VINCENT NOTE 4 - SUMMARY OF INCOME AND EXPENDITURE BY SERVICE AREAS AS AT 31 MAY 2020



Revised Budget 2019/20 31/05/2020 31/05/2020 31/05/2020 3 /0	
Policy and Place Services Policy and Place Services Revenue (1,800) (1,850) (1,392) 259 -16% Policy and Place Services Revenue Total (1,800) (1,850) (1,392) 259 -16% Policy and Place Services Revenue Total (1,800) (1,850) (1,392) 259 -16% Policy and Place Services Revenue Total (1,800) (1,850) (1,392) 259 -16% Policy and Place Services Revenue Total (1,800) (1,850) (1,392) 259 -16% Policy and Place Services Revenue Total (1,800) (1,850) (1,392) 259 -16% Policy and Place Services Revenue Total (1,800) (1,850) (1,392) 259 -16% Policy and Place Services Revenue Total (1,800) (1,850) (1,392) 259 -16% Policy and Place Services Revenue Total (1,800) (1,850) (1,392) 259 -16% Policy and Place Services Revenue Total (1,800) (1,850) (1,392) 259 -16% Policy and Place Services Revenue Total (1,800) (1,850) (1,392) 259 -16% Policy and Place Services Revenue Total (1,800) (1,850) (1,392) 259 -16% Policy and Place Services Revenue Total (1,800) (1,850) (1,392) 259 -16% Policy and Place Services Revenue Total (1,800) (1,850) (1,850) (1,392) 259 -16% Policy and Place Services Revenue Total (1,800) (1,800) (1,850) (1,392) 259 -16% Policy and Place Services Revenue Total (1,800) (1,850) (1,850) (1,392) 259 -16% Policy and Place Services Revenue Total (1,800) (1,850) (1,850) (1,392) 259 -16% Policy and Place Services Revenue Total (1,800) (1,850) (1,850) (1,392) 259 -16% Policy and Place Services Revenue Total (1,800) (1,850) (1,850) (1,902) 259 -16% Policy and Place Services Revenue Total (1,800) (1,850) (1,850) (1,902) 259 -16% Policy and Place Services Revenue Total (1,800) (1,850) (1,850) (1,902) 259 -16% Policy and Place Services Revenue Total (1,800) (1,850) (1,850) (1,902) (1,902) (1,902) (1,902) (1,	entary
Policy and Place Services Revenue (1,800) (1,850) (1,392) 259 -16%	
Policy and Place Services Revenue (1,800) (1,850) (1,392) 259 -16%	
Revenue (1,800) (1,850) (1,392) 259 -16% Policy and Place Services Revenue Total (1,800) (1,650) (1,392) 259 -16% Policy and Place Servi Expenditure Employee Costs 1,229,103 1,105,728 994,431 (111,297) -10% Favourable variance due to vacant position. Other Employee Costs 24,854 24,149 20,275 (3,874) -16% Other Expenses 70,2077 271,809 246,563 (25,246) -9%	
Policy and Place Services Revenue Total (1.800) (1.850) (1.852) 259 -16%	
Policy and Place Serv Expenditure Employee Costs 1,229,103 1,105,728 994,431 (111,297) -10% Favourable variance due to vacant position. Other Employee Costs 24,854 24,149 20,275 (3,874) -16% Other Expenses 702,077 271,809 246,663 (25,246) -9%	
Employee Costs 1,229,103 1,105,728 994,431 (111,297) -10% Favourable variance due to vacant position. Other Employee Costs 24,854 24,149 20,275 3,874) -16% -16% Other Expenses 702,077 271,809 24,653 (25,246) -9%	
Other Employee Costs 24,854 24,149 20,275 (3,874) -16% Other Expenses 702,077 271,809 246,663 (25,246) -9%	
Other Expenses 702,077 271,809 248,563 (25,248) -9%	
Operating Projects 131,000 98,089 28,141 (69,948) -71% Budget conded forward to 2020/24	
Policy and Place Serv Expenditure Total 2,087,034 1,499,775 1,289,410 (210,365) -14%	
Policy and Place Services Indirect Cost	
Allocations 686,612 523,604 571,050 47,446 9%	
Policy and Place Services Indirect Cost Total 666,612 523,604 571,050 47,446 9%	
Policy and Place Services Total 2,751,846 2,021,729 1,859,068 (162,661) -8%	
<u>Building Control</u>	
Building Control Revenue	
Revenue (355.850) (328.849) (354.780) (27.931) 9%	
Building Control Revenue Total (355,850) (326,849) (354,780) (27,931) 9%	
Building Control Expenditure	
Employee Costs 319,438 288,507 311.318 22,811 8%	
Other Employee Costs 9.653 7,557 7.655 98 1%	
Other Expenses 12,350 6,577 7,855 1,278 19%	
Building Control Expenditure Total 341,441 302,641 326,828 24,187 8%	
Building Control Indirect Costs	
Allocations 200,267 160,304 172,309 12,005 7%	
Building Control Indirect Costs Total 200,267 160,304 172,309 12,005 7%	
Building Control Total 185,858 136,096 144,357 8,261 6%	

CITY OF VINCENT NOTE 4 - SUMMARY OF INCOME AND EXPENDITURE BY SERVICE AREAS AS AT 31 MAY 2020



	Revised Budget 2019/20 \$	YTD Budget 31/05/2020 \$	YTD Actual 31/05/2020 \$	YTD Variance	Variance %	Variance Commentary
Director Infrastructure and Environment Expe						
Director Infrastructure and Environment Expe						
Employee Costs	395,439	357,153	346,255	(10,898)	-3%	
Other Employee Costs	20,574	20,004	7,030	(12,974)	-65%	
Other Expenses	74,200	68,013	29,889	(38,124)	-58%	\$30,251 relating to consultant fees not required as yet.
Director Infrastructure and Environment Expe Total	490,213	445,170	383,174	(61,996)	-14%	
rector Infrastructure and Environment Expe Total	490,213	445,170	383,174	(61,996)	-14%	-
Director Infrastructure and Environment Indirect						
Director Infrastructure and Environment Indirect						
Allocations	(490,213)	(399,738)	(383,174)	16,564	-4%	
Director Infrastructure and Environment Indirect Total	(490,213)	(399,738)	(383,174)	16,564	-4%	
rector Infrastructure and Environment Indirect Total	(490,213)	(399,738)	(383,174)	16,564	-4%	
Ranger Services Administration						
Ranger Services Administration Revenue						
Revenue	(3,000)	(2,750)	(3,123)	(373)	14%	
Ranger Services Administration Revenue Total	(3,000)	(2,750)	(3,123)	(373)	14%	
Ranger Services Administration Expenditure						
Employee Costs	2,199,883	1,998,942	2,124,012	127,070	6%	
Other Employee Costs	72,047	68,457	64,643	(3,814)	-6%	
Other Expenses	230,500	211,424	116,560	(94,864)	-45%	Underspent in consulting fees, CCTV maintenance and legal cost.
Lease Expenses	0	0	1,128	1,128	100%	
Ranger Services Administration Expenditure Total	2,502,430	2,276,823	2,306,344	29,521	1%	
Ranger Services Administration Indirect Costs						
Allocations	(2,499,430)	(1,949,845)	(2,303,221)	(353,376)	18%	
Ranger Services Administration Indirect Costs Total	(2,499,430)	(1,949,845)	(2,303,221)	(353,376)	18%	

CITY OF VINCENT NOTE 4 - SUMMARY OF INCOME AND EXPENDITURE BY SERVICE AREAS AS AT 31 MAY 2020



	Revised Budget 2019/20	YTD Budget 31/05/2020	YTD Actual 31/05/2020	YTD Variance	Variance
	\$	\$	\$	\$	%
Fire Prevention					
Fire Prevention Revenue					
Revenue	(500)	0	(2.682)	(2,682)	100%
Fire Prevention Revenue Total	(500)	0	(2,682)	(2,682)	100%
rife rievention Revenue Total	(555)	•	(2,002)	(2,002)	10070
Fire Prevention Indirect Costs					
Allocations	35,618	28,781	31,985	3,204	11%
Fire Prevention Indirect Costs Total	35,618	28,781	31,985	3,204	11%
Fire Prevention Total	35,118	28,781	29,303	522	2%
Animal Control					
Animal Control Revenue					
Revenue	(84,007)	(81,834)	(93,952)	(12,118)	15%
Animal Control Revenue Total	(84,007)	(81,834)	(93,952)	(12,118)	15%
Animal Control Expenditure					
Other Expenses	12,300	11,264	14,890	3,626	32%
Animal Control Expenditure Total	12,300	11,264	14,890	3,626	32%
Animal Control Indirect Costs					
Allocations	285,054	230,342	274,204	43,862	19%
Animal Control Indirect Costs Total	285,054	230,342	274,204	43,862	19%
Animal Control Total	213,347	159,772	195,141	35,369	22%

CITY OF VINCENT NOTE 4 - SUMMARY OF INCOME AND EXPENDITURE BY SERVICE AREAS AS AT 31 MAY 2020



	Revised Budget 2019/20	YTD Budget 31/05/2020	YTD Actual 31/05/2020	YTD Variance	Variance	Variance Commentary
	\$	\$	\$	\$	%	
Local Laws (Law and Order)						
Local Laws (Law and Order) Revenue						
Revenue	(76,850)	(77,018)	(127,570)	(50,552)		ncome from Work Zones Licences and Permits.
Local Laws (Law and Order) Revenue Total	(76,850)	(77,018)	(127,570)	(50,552)	66%	
Local Laws (Law and Order) Expenditure						
Other Expenses	0	0	0	0		
Local Laws (Law and Order) Expenditure Total	0	0	0	0		
Local Laws (Law and Order) Indirect Costs						
Allocations	456,089	368,550	423,476	54,926	15%	
Local Laws (Law and Order) Indirect Costs Total	456,089	368,550	423,476	54,926	15%	
Local Laws (Law and Order) Total	379,239	291,532	295,907	4,375	2%	
Abandoned Vehicles						
Abandoned Vehicles Revenue						
Revenue	(6,500)	(4,072)	(5,345)	(1,273)	31%	
Abandoned Vehicles Revenue Total	(6,500)	(4,072)	(5,345)	(1,273)	31%	
Abandoned Vehicles Expenditure						
Other Expenses	9,000	8,250	3,655	(4,595)	-58%	
Abandoned Vehicles Expenditure Total	9,000	8,250	3,655	(4,595)	-56%	
Abandoned Vehicles Indirect Costs						
Allocations	399,077	322,481	365,509	43,028	13%	
Abandoned Vehicles Indirect Costs Total	399,077	322,481	365,509	43,028	13%	
Abandoned Vehicles Total	401,577	326,659	363,819	37,160	11%	

CITY OF VINCENT NOTE 4 - SUMMARY OF INCOME AND EXPENDITURE BY SERVICE AREAS AS AT 31 MAY 2020



	Revised Budget 2019/20	YTD Budget 31/05/2020	YTD Actual 31/05/2020	YTD Variance	Variance	Variance Commentary
	\$	\$	\$	\$	%	
Inspectorial Control						
Inspectorial Control Revenue						
Revenue	(1,677,900)	(1,665,608)	(1,701,409)	(35,801)	2%	
Inspectorial Control Revenue Total	(1,677,900)	(1,665,608)	(1,701,409)	(35,801)	2%	
Inspectorial Control Expenditure						
Other Expenses	1,064,287	1,010,169	928,198	(81,973)	-8%	
Inspectorial Control Expenditure Total	1,064,287	1,010,169	928,196	(81,973)	-8%	
Inspectorial Control Indirect Costs						
Allocations	2,536,997	2,050,063	2,272,470	222,407	11%	
Inspectorial Control Indirect Costs Total	2,536,997	2,050,063	2,272,470	222,407	11%	
Inspectorial Control Total	1,923,384	1,394,624	1,499,257	104,633	8%	
Car Park Control						
Car Park Control Revenue						
Revenue	(2,373,816)	(1,902,521)	(2,134,320)	(231,799)		Revenue higher than anticipated potentially due to increased activity from the re-opening of the economy.
Car Park Control Revenue Total	(2,373,816)	(1,902,521)	(2,134,320)	(231,799)	12%	
Car Park Control Expenditure						
Ground Maintenance	158,650	149,189	135,059	(14,130)	-9%	
Other Expenses	748,680	703,650	705,694	2,044	0%	
Car Park Control Expenditure Total	907,330	852,839	840,753	(12,086)	-1%	
Car Park Control Total	(1,466,486)	(1,049,682)	(1,293,566)	(243,884)	23%	

CITY OF VINCENT NOTE 4 - SUMMARY OF INCOME AND EXPENDITURE BY SERVICE AREAS AS AT 31 MAY 2020



	Revised Budget 2019/20	YTD Budget 31/05/2020	YTD Actual 31/05/2020	YTD Variance	Variance	Variance Commentary
	\$	\$	\$	\$	%	
Kerbside Parking Control						
Kerbside Parking Control Revenue						
Revenue	(2,190,978)	(1,782,021)	(1,982,815)	(200,794)	11%	Revenue higher than anticipated potentially due to increased activity from the
						re-opening of the economy
Kerbside Parking Control Revenue Total	(2,190,978)	(1,782,021)	(1,982,815)	(200,794)	11%	
Kerbside Parking Control Expenditure						
Other Expenses	549,011	494,047	402,265	(91,782)	-19%	Operating lease costs capitalised in accordance to the new accounting standards.
Kerbside Parking Control Expenditure Total	549,011	494,047	402,265	(91,782)	-19%	
Kerbside Parking Control Total	(1,641,967)	(1,287,974)	(1,580,550)	(292,576)	23%	-
Dog Pound Expenditure						
Dog Pound Expenditure						
Building Maintenance	1,300	1,188	4,420	3,232	272%	
Dog Pound Expenditure Total	1,300	1,188	4,420	3,232	272%	
Dog Pound Expenditure Total	1,300	1,188	4,420	3,232	272%	
Community Connections						
Community Connections Expenditure						
Employee Costs	52.089	47.047	54.088	7.021	15%	
Other Expenses	98,720	92,677	37,198	(55,481)	-60%	Timing variance in the delivery of works relating to Noongar Outreach and Safer Vincent initiatives.
Community Connections Expenditure Total	150,809	139,724	91,264	(48,460)	-35%	
Community Connections Indirect Costs						
Allocations	24,731	19,380	26,988	7,588	39%	
Community Partnerships Mgmt Admin Alloca	62,877	62,486	62,738	252	0%	
Library Occupancy Costs Allocations	889	811	1,781	970	120%	
Community Connections Indirect Costs Total	88,497	82,677	91,487	8,810	11%	
Community Connections Total	239,306	222,401	182,751	(39,650)	-18%	-
Community Connections Total	200,000	222,401	702,701	(30,000)	-1070	_

CITY OF VINCENT NOTE 4 - SUMMARY OF INCOME AND EXPENDITURE BY SERVICE AREAS AS AT 31 MAY 2020



	Revised Budget 2019/20	YTD Budget 31/05/2020	YTD Actual 31/05/2020	YTD Variance	Variance	Variance Commentary
	\$	\$	\$	\$	%	
Engineering Design Services						
Engineering Design Services Revenue						
Revenue	(6,000)	(3,351)	(3,256)	95	-3%	
Engineering Design Services Revenue Total	(6,000)	(3,351)	(3,256)	95	-3%	
Engineering Design Services Expenditure						
Employee Costs	613,736	554,299	538,946	(15,353)	-3%	
Other Employee Costs	31,014	28,386	92,238	63,852	225%	Vacant position being covered through agency labour costs.
Other Expenses	222,750	200,081	113,602	(88,479)		Timing variance of \$87,230 for consultancies relating to asset management, and \$14,271 for traffic survey/road assessment.
Operating Projects	250,000	250,000	250,000	0	0%	
Engineering Design Services Expenditure Total	1,117,500	1,032,766	994,786	(37,980)	-4%	
Engineering Design Services Indirect Costs						
Allocations	333,054	266,628	277,287	10,639	4%	
Engineering Design Services Indirect Costs Total	333,054	266,628	277,267	10,639	4%	
Engineering Design Services Total	1,444,554	1,296,043	1,268,797	(27,246)	-2%	
Bike Station Expenditure						
Bike Station Expenditure						
Other Expenses	12.000	8,250	4,658	(3,592)	-44%	
Bike Station Expenditure Total	12,000	8,250	4,658	(3,592)	-44%	
Bike Station Expenditure Total	12,000	8,250	4,658	(3,592)	-44%	

CITY OF VINCENT NOTE 4 - SUMMARY OF INCOME AND EXPENDITURE BY SERVICE AREAS AS AT 31 MAY 2020



	Revised Budget 2019/20 \$	YTD Budget 31/05/2020 \$	YTD Actual 31/05/2020 \$	YTD Variance	Variance %	Variance Commentary
Street Lighting						
Street Lighting Revenue						
Revenue	(24,500)	(24,500)	(24,093)	407	-2%	
Street Lighting Revenue Total	(24,500)	(24,500)	(24,093)	407	-2%	
Street Lighting Expenditure	765.000	695.413	589.169	(400.044)	459/	
Other Expenses				(108,244)		Timing variance on electricity costs.
Street Lighting Expenditure Total	765,000	695,413	589,169	(106,244)	-15%	
Street Lighting Total	740,500	670,913	565,075	(105,838)	-16%	
Bus Shelter						
Bus Shelter Revenue						
Revenue	(109,000)	(59,000)	(65,295)	(6,295)	11%	
Bus Shelter Revenue Total	(109,000)	(59,000)	(65,295)	(6,295)	11%	
Bus Shelter Expenditure						
Other Expenses	97.008	88,922	88.450	(472)	-1%	
Bus Shelter Expenditure Total	97,006	88,922	88,450	(472)	-1%	
Bus Shelter Total	(11,994)	29,922	23,155	(6,767)	-23%	

CITY OF VINCENT NOTE 4 - SUMMARY OF INCOME AND EXPENDITURE BY SERVICE AREAS AS AT 31 MAY 2020



	Revised Budget 2019/20	YTD Budget 31/05/2020	YTD Actual 31/05/2020	YTD Variance	Variance
	\$	\$	\$	\$	%
Parking and Street Name Signs Expenditure					
Parking and Street Name Signs Expenditure					
Other Expenses	86,000	78,837	84,640	5,803	7%
Parking and Street Name Signs Expenditure Total	86,000	78,837	84,640	5,803	7%
arking and Street Name Signs Expenditure Total	86,000	78,837	84,640	5,803	7%
Crossovers					
Crossovers Revenue					
Revenue	0	0	(250)	(250)	100%
Crossovers Revenue Total	0	0	(250)	(250)	100%
Crossovers Expenditure					
Other Expenses	15,000	13,750	15,797	2,047	15%
Crossovers Expenditure Total	15,000	13,750	15,797	2,047	15%
	15.000	13,750	15,547	1,797	13%
Crossovers Total	13,000	13,730	13,347	1,131	1370

CITY OF VINCENT NOTE 4 - SUMMARY OF INCOME AND EXPENDITURE BY SERVICE AREAS AS AT 31 MAY 2020



	Revised Budget 2019/20	YTD Budget 31/05/2020	YTD Actual 31/05/2020	YTD Variance	Variance
	\$	\$	\$	\$	%
Roads Linemarking Expenditure					
Roads Linemarking Expenditure					
Other Expenses	65,000	59,587	59,992	405	1%
Roads Linemarking Expenditure Total	65,000	59,587	59,992	405	1%
Roads Linemarking Expenditure Total	65,000	59,587	59,992	405	1%
Tree Lighting Leederville Expenditure					
Tree Lighting Leederville Expenditure					
Other Expenses	70,000	70,000	66,869	(3,131)	-4%
Tree Lighting Leederville Expenditure Total	70,000	70,000	66,869	(3,131)	-4%
Tree Lighting Leederville Expenditure Total	70,000	70,000	66,869	(3,131)	-4%
Parklets Expenditure					
Parklets Expenditure					
Other Expenses	3,500	3,500	6,757	3,257	93%
Parklets Expenditure Total	3,500	3,500	6,757	3,257	93%
	2 500	2.500	0.757	2 257	694
Parklets Expenditure Total	3,500	3,500	6,757	3,257	93%

CITY OF VINCENT NOTE 4 - SUMMARY OF INCOME AND EXPENDITURE BY SERVICE AREAS AS AT 31 MAY 2020



	Revised Budget	YTD Budget	YTD Actual	YTD Variance	Variance	Variance Commentary
	2019/20	31/05/2020	31/05/2020	TTD Variance	variance	Tallance Commentary
	\$	\$	\$	\$	%	
Environmental Services						
Environmental Services Revenue						
Revenue	(8,000)	(7,337)	(5,901)	1,438	-20%	
Environmental Services Revenue Total	(8,000)	(7,337)	(5,901)	1,436	-20%	
Environmental Services Expenditure						
Employee Costs	90,225	81,496	89,449	7,953	10%	
Other Expenses	216,800	177,965	130,958	(47,007)	-26%	Timing variance in the delivery of works relating to Adopt a Verge Initiative project.
Environmental Services Expenditure Total	307,025	259,461	220,408	(39,053)	-15%	
Environmental Services Indirect Costs						
Allocations	47,387	37,653	39,874	2,221	6%	
Environmental Services Indirect Costs Total	47,387	37,653	39,874	2,221	6%	
Environmental Services Total	346,412	289,777	254,381	(35,396)	-12%	
Property Management Administration						
Property Management Administration Revenue						
Revenue	(11,500)	(11,337)	(11,727)	(390)	3%	
Property Management Administration Revenue Total	(11,500)	(11,337)	(11,727)	(390)	3%	
Property Management Administration Expenditure						
Employee Costs	307,687	277,889	284,584	6,695	2%	
Other Employee Costs	4,770	4,378	4,378	0	0%	
Other Expenses	2,650	2,420	2,795	375	16%	
Property Management Administration Expenditure Total	315,107	284,687	291,757	7,070	2%	
Property Management Administration Indirect Costs						
Allocations	217,288	175,634	147,228	(28,406)	-16%	
Property Management Administration Indirect Costs Total	217,288	175,634	147,228	(28,406)	-16%	
Property Management Administration Total	520,895	448,984	427,258	(21,726)	-5%	

CITY OF VINCENT NOTE 4 - SUMMARY OF INCOME AND EXPENDITURE BY SERVICE AREAS AS AT 31 MAY 2020



	Revised Budget 2019/20	YTD Budget 31/05/2020	YTD Actual 31/05/2020	YTD Variance	Variance	Variance Commentary
	\$	\$	\$	\$	%	
Civic Centre Building						
Civic Centre Building Expenditure						
Building Maintenance	341,400	316,610	333,434	16,824	5%	
Ground Maintenance	61,100	56,414	33,150	(23,264)	-41%	Timing variance of works.
Other Expenses	895,290	821,356	828,194	6,838	1%	
Civic Centre Building Expenditure Total	1,297,790	1,194,380	1,194,777	397	0%	
Civic Centre Building Indirect Costs						
Allocations	(1,297,790)	(1,105,415)	(1,194,777)	(89,382)	8%	
Civic Centre Building Indirect Costs Total	(1,297,790)	(1,105,415)	(1,194,777)	(89,362)	8%	
Civic Centre Building Total	0	88,965	0	(88,965)	-100%	-
0.710 - 0.4 - 1.71 - 0						-
Child Care Centres and Play Groups Child Care Centres and Play Groups Revenue						
Revenue	(14,490)	(12,114)	(10,041)	2.073	-17%	
				2,073	-17%	
Child Care Centres and Play Groups Revenue Total	(14,490)	(12,114)	(10,041)	2,073	-1/%	
Child Care Centres and Play Groups Expenditure						
Building Maintenance	5,400	5,400	7,974	2,574	48%	
Ground Maintenance	500	462	619	157	34%	
Other Expenses	47,679	43,701	44,116	415	1%	
Child Care Centres and Play Groups Expenditure Total	53,579	49,563	52,709	3,146	6%	
Child Care Centres and Play Groups Indirect Costs						
Allocations	2,171	1,991	1,859	(132)	-7%	
Child Care Centres and Play Groups Indirect Costs Total	2,171	1,991	1,859	(132)	-7%	
Child Care Centres and Play Groups Total	41,260	39,440	44,527	5,087	13%	

CITY OF VINCENT NOTE 4 - SUMMARY OF INCOME AND EXPENDITURE BY SERVICE AREAS AS AT 31 MAY 2020



	Revised Budget	YTD Budget	YTD Actual	YTD Variance	Variance
	2019/20 \$	31/05/2020 \$	31/05/2020 \$	\$	%
	•	*	•	•	29
Pre Schools and Kindergartens					
Pre Schools and Kindergartens Revenue					
Revenue	(50,353)	(44,684)	(54,682)	(9,998)	22%
Pre Schools and Kindergartens Revenue Total	(50,353)	(44,684)	(54,682)	(9,998)	22%
Pre Schools and Kindergartens Expenditure					
Building Maintenance	2,775	2,775	2,500	(275)	-10%
Ground Maintenance	4,000	4,000	889	(3,111)	-78%
Other Expenses	48,277	44,253	50,148	5,895	13%
Pre Schools and Kindergartens Expenditure Total	55,052	51,028	53,537	2,509	5%
Pre Schools and Kindergartens Indirect Costs					
Allocations	1,591	1,463	1,331	(132)	-9%
Pre Schools and Kindergartens Indirect Costs Total	1,591	1,463	1,331	(132)	-9%
Pre Schools and Kindergartens Total	6,290	7,807	186	(7,621)	-98%
	•				
Community and Welfare Centres					
Community and Welfare Centres Revenue					
Revenue	(53,499)	(44,424)	(35,983)	8,441	-19%
Community and Welfare Centres Revenue Total	(53,499)	(44,424)	(35,983)	8,441	-19%
Community and Welfare Centres Expenditure					
Building Maintenance	26,450	28,450	26,193	(257)	-1%
Ground Maintenance	3,150	2,893	3,115	222	8%
Other Expenses	223,797	209,369	199,075	(10,295)	-5%
Community and Welfare Centres Expenditure Total	253,397	238,712	228,383	(10,329)	-4%
Community and Welfare Centres Indirect Costs					
Allocations	7,145	6,545	5,863	(682)	-10%
Community and Welfare Centres Indirect Costs Total	7,145	6,545	5,863	(682)	-10%
Community and Welfare Centres Total	207,043	200,833	198,263	(2,570)	-1%

CITY OF VINCENT NOTE 4 - SUMMARY OF INCOME AND EXPENDITURE BY SERVICE AREAS AS AT 31 MAY 2020



	Revised Budget	YTD Budget	YTD Actual	YTD Variance	Variance	Variance Commentary
	2019/20	31/05/2020	31/05/2020	11D variance	variance	variance Commentary
	\$	\$	\$	\$	%	
Department of Sports and Recreation Building						
Dept of Sports and Recreation Building Revenue						
Revenue	(783,481)	(720,003)	(723,748)	(3,745)	1%	
Dept of Sports and Recreation Building Revenue Total	(783,481)	(720,003)	(723,748)	(3,745)	1%	
Dept of Sports and Recreation Building Expenditure						
Building Maintenance	82,000	78,545	98,549	20,004	25%	Additional maintenance work required.
Ground Maintenance	9,800	8,998	5,043	(3,955)	-44%	
Other Expenses	477,895	416,493	423,477	6,984	2%	
Dept of Sports and Recreation Building Expenditure Total	569,695	504,036	527,069	23,033	5%	
Dept of Sports and Recreation Building Indirect Costs						
Allocations	12,469	11,429	9,757	(1,672)	-15%	
Dept of Sports and Recreation Building Indirect Costs Total	12,469	11,429	9,757	(1,672)	-15%	
Department of Sports and Recreation Building Total	(201,317)	(204,538)	(186,923)	17,615	-9%	
nib Stadium						
nib Stadium Revenue						
Revenue	(27,765)	(27,765)	(27,847)	(82)	0%	
nib Stadium Revenue Total	(27,765)	(27,765)	(27,847)	(82)	0%	
nib Stadium Expenditure						
Other Expenses	17,795	16,312	16,300	(12)	0%	
nib Stadium Expenditure Total	17,795	16,312	16,300	(12)	0%	
nib Stadium Total	(9,970)	(11,453)	(11,547)	(94)	1%	

CITY OF VINCENT NOTE 4 - SUMMARY OF INCOME AND EXPENDITURE BY SERVICE AREAS AS AT 31 MAY 2020



	Revised Budget 2019/20 \$	YTD Budget 31/05/2020 \$	YTD Actual 31/05/2020 \$	YTD Variance	Variance %	Variance Commentary
Leederville Oval						
Leederville Oval Revenue						
Revenue	(206,355)	(180,675)	(125,180)	55,495	-31%	Timing variance due to ongoing discussions with the tenants. Should be finalised in June.
Leederville Oval Revenue Total	(206,355)	(180,675)	(125,180)	55,495	-31%	
Leederville Oval Expenditure						
Building Maintenance	21,600	21,935	27,505	5,570	25%	
Ground Maintenance	100,000	91,663	60,541	(31,122)	-34%	
Other Expenses	458,038	414,636	415,303	667	0%	
Leederville Oval Expenditure Total	579,638	528,234	503,349	(24,885)	-5%	
Leederville Oval Indirect Costs						
Allocations	11,872	10,879	10,188	(693)	-6%	
Leederville Oval Indirect Costs Total	11,872	10,879	10,186	(693)	-6%	
Leederville Oval Total	385,155	358,438	388,355	29,917	8%	
Loftus Centre						
Loftus Centre Revenue						
Revenue	(559,914)	(489,285)	(476,993)	12,292	-3%	
Loftus Centre Revenue Total	(559,914)	(489,285)	(476,993)	12,292	-3%	
Loftus Centre Expenditure						
Building Maintenance	127,000	110,053	168,775	58,722	53%	Overspent due to additional works required.
Ground Maintenance	35,850	32,857	23,516	(9,341)	-28%	
Other Expenses	816,691	731,904	721,269	(10,635)	-1%	
Operating Projects	130,000	130,000	133,774	3,774	3%	
Loftus Centre Expenditure Total	1,109,541	1,004,814	1,047,334	42,520	4%	
Loftus Centre Indirect Costs						
Allocations	21,685	19,888	18,612	(1,276)	-6%	
Loftus Centre Indirect Costs Total	21,685	19,888	18,612	(1,276)	-6%	
Loftus Centre Total	571,312	535,417	588,954	53,537	10%	

CITY OF VINCENT NOTE 4 - SUMMARY OF INCOME AND EXPENDITURE BY SERVICE AREAS AS AT 31 MAY 2020



	Revised Budget 2019/20 \$	YTD Budget 31/05/2020 \$	YTD Actual 31/05/2020 \$	YTD Variance	Variance %	
Public Halls						
Public Halls Revenue						
Revenue	(103,587)	(35,975)	(122,487)	(86,512)	240%	Revenue higher than anticipated due to early re-opening of halls.
Public Halls Revenue Total	(103,587)	(35,975)	(122,487)	(86,512)	240%	
Public Halls Expenditure						
Building Maintenance	113.050	101,545	105,210	3,665	4%	
Ground Maintenance	2.000	2,000	0	(2,000)	-100%	
Other Expenses	265.124	243,107	257.178	14,071	6%	
Public Halls Expenditure Total	380,174	346,652	362,388	15,736	5%	
Public Halls Indirect Costs						
Allocations	5,742	5,269	4,908	(363)	-7%	
Public Halls Indirect Costs Total	5,742	5,269	4,906	(363)	-7%	i e
ublic Halls Total	282,329	315,946	244,806	(71,140)	-23%	
Reserves Pavilions and Facilities						
Reserves Pavilions and Facilities Revenue						
Revenue	(63,798)	(33,352)	(65,158)	(31,806)	95%	Timing variance relating to hire fees.
Reserves Pavilions and Facilities Revenue Total	(63,798)	(33,352)	(65,158)	(31,806)	95%	
Reserves Pavilions and Facilities Expenditure						
Building Maintenance	251,555	230,792	250,199	19,407	8%	•
Ground Maintenance	4,000	4,125	262	(3,863)	-94%	•
Other Expenses	305,282	279,643	301,234	21,591	8%	
Operating Projects	60,000	60,000	51,079	(8,921)	-15%	•
Reserves Pavilions and Facilities Expenditure Total	620,837	574,560	602,773	28,213	5%	
Reserves Pavilions and Facilities Indirect Costs						
Allocations	7,392	6,787	5,445	(1,342)	-20%	•
Reserves Pavilions and Facilities Indirect Costs Total	7,392	6,787	5,445	(1,342)	-20%	
eserves Pavilions and Facilities Total	564,431	547,995	543,060	(4,935)	-1%	5

CITY OF VINCENT NOTE 4 - SUMMARY OF INCOME AND EXPENDITURE BY SERVICE AREAS AS AT 31 MAY 2020



	Revised Budget 2019/20 \$	YTD Budget 31/05/2020	YTD Actual 31/05/2020 \$	YTD Variance	Variance	Variance Commentary
	•	\$	\$	\$	%	
Sporting Clubs Buildings						
Sporting Clubs Buildings Revenue						
Revenue	(103,630)	(86,218)	(114,462)	(28,244)	33%	\$13,975 additional revenue from lease income and timing variance of usage
Sporting Clubs Buildings Revenue Total	(103,630)	(86,218)	(114,462)	(28,244)	33%	recoup costs.
Sporting Clubs Buildings Expenditure						
Building Maintenance	80,700	72,232	92,429	20,197	28%	Additional maintenance work required
Ground Maintenance	2,000	2,000	0	(2,000)	-100%	
Other Expenses	728,929	668,181	684,994	16,813	3%	
Operating Projects	(932)	(932)	(932)	0	0%	
Sporting Clubs Buildings Expenditure Total	810,697	741,481	776,491	35,010	5%	
Sporting Clubs Buildings Indirect Costs						
Allocations	27,935	25,597	23,859	(1,738)	-7%	
Sporting Clubs Buildings Indirect Costs Total	27,935	25,597	23,859	(1,738)	-7%	
Sporting Clubs Buildings Total	735,002	680,860	685,888	5,028	1%	
Parks and Reserves Administration						
Parks and Reserves Administration Revenue						
Revenue	(3,450)	(3,187)	(3,312)	(125)	4%	
Parks and Reserves Administration Revenue Total	(3,450)	(3,187)	(3,312)	(125)	4%	
Parks and Reserves Administration Expenditure Employee Costs	980,783	886,633	972.930	86,297	10%	
Other Employee Costs	53.623	49,159	56.883	7.724	16%	
Other Expenses	132.240	121,017	94,739	(28,278)		Due to timing variance of Lake Monger Stormwater Treatment project.
•	1.166.646	1.056.809	1.124.552	67.743	6%	Ede to tilling variance of Lake Monger Stoffmater Treatment project.
Parks and Reserves Administration Expenditure Total	1,166,646	1,056,805	1,124,332	67,743	670	
Parks and Reserves Administration Indirect Costs						
Allocations	1,428,298	1,135,141	1,271,997	138,856	12%	
On Costs Recovery	(1,420,584)	(1,302,180)	(1,194,473)	107,707	-8%	
Parks and Reserves Administration Indirect Costs Total	7,734	(167,039)	77,524	244,563	-146%	
Parks and Reserves Administration Total	1,170,930	886,583	1,198,764	312,181	35%	

CITY OF VINCENT NOTE 4 - SUMMARY OF INCOME AND EXPENDITURE BY SERVICE AREAS AS AT 31 MAY 2020



	Revised Budget	YTD Budget	YTD Actual	YTD Variance	Variance	Variance Commentary
	2019/20 \$	31/05/2020 \$	31/05/2020 \$	\$	%	
	•	*	•	•	,,	
Parks and Reserves						
Parks and Reserves Revenue						
Revenue	(50,950)	(43,371)	(48,623)	(5,252)	12%	
Parks and Reserves Revenue Total	(50,950)	(43,371)	(48,623)	(5,252)	12%	
Parks and Reserves Expenditure						
Ground Maintenance	2,188,950	1,993,568	2,082,749	89,181	4%	
Other Expenses	605,186	554,690	564,363	9,673	2%	
Parks and Reserves Expenditure Total	2,794,136	2,548,258	2,647,111	98,853	4%	
Parks and Reserves Indirect Costs						
Allocations	324	297	275	(22)	-7%	
Parks and Reserves Indirect Costs Total	324	297	275	(22)	-7%	
Parks and Reserves Total	2,743,510	2,505,184	2,598,764	93,580	4%	
Sporting Grounds						
Sporting Grounds Revenue						
Revenue	(57,000)	(41,920)	(31,970)	9,950	-24%	
Sporting Grounds Revenue Total	(57,000)	(41,920)	(31,970)	9,950	-24%	
Sporting Grounds Expenditure						
Ground Maintenance	1,144,700	1,040,650	1,247,142	206,492	20%	Budget reduced in May 2020 in anticipation of COVID-19, however due to early re-opening of facilities, maintenance works did not decrease.
Other Expenses	566,537	519,319	524,328	5,009	1%	
Sporting Grounds Expenditure Total	1,711,237	1,559,969	1,771,470	211,501	14%	
Sporting Grounds Total	1,654,237	1,518,049	1,739,501	221,452	15%	

CITY OF VINCENT NOTE 4 - SUMMARY OF INCOME AND EXPENDITURE BY SERVICE AREAS AS AT 31 MAY 2020



	Revised Budget 2019/20 \$	YTD Budget 31/05/2020 \$	YTD Actual 31/05/2020 \$	YTD Variance	Variance %	
Road Reserves Expenditure						
Road Reserves Expenditure						
Ground Maintenance	361,900	324.127	338.876	14.749	5%	
Other Expenses	15.290	14.025	13,611	(414)	-3%	
Road Reserves Expenditure Total	377,190	338,152	352,487	14,335	4%	
oad Reserves Expenditure Total	377,190	338,152	352,487	14,335	4%	
Parks Other						
Parks Other Revenue						
Revenue	(2,000)	(2,000)	(471)	1,529	-76%	
Parks Other Revenue Total	(2,000)	(2,000)	(471)	1,529	-76%	
Parks Other Expenditure						
Other Expenses	1,681,600	1,523,154	1,587,252	64,098	4%	
Money/Monger Street Trees Surgery	20,000	20,000	20,408	408	2%	
Parks Other Expenditure Total	1,701,600	1,543,154	1,607,660	64,506	4%	
arks Other Total	1,699,600	1,541,154	1,607,189	66,035	4%	

CITY OF VINCENT NOTE 4 - SUMMARY OF INCOME AND EXPENDITURE BY SERVICE AREAS AS AT 31 MAY 2020



	Revised Budget 2019/20	YTD Budget 31/05/2020	YTD Actual 31/05/2020	YTD Variance	Variance	Variance Commentary
	\$	\$	\$	\$	%	i
Processable Waste Collection						
Processable Waste Collection Revenue						
Revenue	(357,999)	(356,642)	(338,677)	17,985	-5%	ı.
Processable Waste Collection Revenue Total	(357,999)	(356,642)	(338,677)	17,965	-5%	
Processable Waste Collection Expenditure						
Employee Costs	1,043,702	945,244	889,480	(55,764)	-6%	ı.
Other Employee Costs	43,198	37,926	33,737	(4,189)	-11%	
Other Expenses	3,824,192	3,281,627	3,301,118	19,491	1%	
Operating Projects	0	0	6,189	6,189	100%	
Processable Waste Collection Expenditure Total	4,911,090	4,264,797	4,230,523	(34,274)	-1%	
Processable Waste Collection Indirect Costs						
Allocations	1,047,392	831,971	893,171	61,200	7%	
On Costs Recovery	(880,657)	(807,268)	(660,415)	146,853	-18%	ı.
Processable Waste Collection Indirect Costs Total	166,735	24,703	232,756	208,053	842%	
rocessable Waste Collection Total	4,719,826	3,932,858	4,124,603	191,745	5%	
Other Waste Services						
Other Waste Services Revenue						
Revenue	(8,250)	(7,557)	(10,025)	(2,468)	33%	
Other Waste Services Revenue Total	(8,250)	(7,557)	(10,025)	(2,468)	33%	
Other Waste Services Expenditure						
Other Expenses	302,417	219,562	195,876	(23,687)	-11%	Timing variance of works.
Other Waste Services Expenditure Total	302,417	219,562	195,876	(23,687)	-11%	
ther Waste Services Total	294,167	212,005	185,851	(26,154)	-12%	
						-
Recycling Expenditure Recycling Expenditure	771,417	708,385	424,443	(283,942)	-40%	Timing variance of recycling collection services.
ecycling Expenditure Total	771,417	708,385	424,443	(283,942)	-40%	-

CITY OF VINCENT NOTE 4 - SUMMARY OF INCOME AND EXPENDITURE BY SERVICE AREAS AS AT 31 MAY 2020



	Revised Budget	YTD Budget	YTD Actual	YTD Variance	Variance	Variance Com
	2019/20	31/05/2020	31/05/2020			
	\$	\$	\$	\$	%	
Public Works Overhead						
Public Works Overhead Revenue						
Revenue	(51,608)	(46,921)	(55,948)	(9,027)	19%	
Public Works Overhead Revenue Total	(51,608)	(46,921)	(55,948)	(9,027)	19%	
Public Works Overhead Expenditure						
Employee Costs	431,957	390,463	389,493	(970)	0%	
Other Employee Costs	42,059	28,767	34,574	5,807	20%	
Other Expenses	68,000	62,337	53,553	(8,784)	-14%	
Public Works Overhead Expenditure Total	542,016	481,567	477,620	(3,947)	-1%	
Public Works Overhead Indirect Costs						
Allocations	647,790	515,124	549,627	34,503	7%	
On Costs Recovery	(289,370)	(282,360)	(420,445)	(138,085)	49%	
Public Works Overhead Indirect Costs Total	358,420	232,764	129,183	(103,581)	-45%	
ublic Works Overhead Total	848,828	667,410	550,855	(116,555)	-17%	
Plant Operating						
Plant Operating Expenditure						
Other Expenses	1,497,321	1,372,370	1,400,742	28,372	2%	
Plant Operating Expenditure Total	1,497,321	1,372,370	1,400,742	28,372	2%	
Plant Operating Indirect Costs						
Allocations	(1,253,542)	(1,125,620)	(1,244,809)	(119,189)	11%	
Plant Operating Indirect Costs Total	(1,253,542)	(1,125,620)	(1,244,809)	(119,189)	11%	
Plant Operating Total	243,779	246,750	155,933	(90,817)	-37%	

CITY OF VINCENT NOTE 4 - SUMMARY OF INCOME AND EXPENDITURE BY SERVICE AREAS AS AT 31 MAY 2020



Recoverable Works Revenue (50,000) 0 (44,545) (44,545) 100% Timing variance of works.	
Recoverable Works Revenue (50,000) 0 (44,545) (100% Timing variance of works. Recoverable Works Revenue Total (50,000) 0 (44,545) (44,545) 100% Recoverable Works Expenditure 0ther Expenses 50,000 25,000 38,911 11,911 48% Recoverable Works Expenditure Total 50,000 25,000 38,911 11,911 48%	
Revenue (50,000) 0 (44,545) (44,545) 100% Timing variance of works. Recoverable Works Revenue Total (50,000) 0 (44,545) (44,545) 100% Recoverable Works Expenditure Other Expenses 50,000 25,000 38,911 11,911 48% Recoverable Works Expenditure Total 50,000 25,000 36,911 11,911 48%	
Recoverable Works Revenue Total (50,000) 0 (44,545) (44,545) 100% Recoverable Works Expenditure Other Expenses 50,000 25,000 36,911 11,911 48% Recoverable Works Expenditure Total 50,000 25,000 36,911 11,911 48%	
Recoverable Works Revenue Total (50,000) 0 (44,545) (44,545) 100% Recoverable Works Expenditure Other Expenses 50,000 25,000 38,911 11,911 48% Recoverable Works Expenditure Total 50,000 25,000 36,911 11,911 48%	
Other Expenses 50,000 25,000 38,911 11,911 48% Recoverable Works Expenditure Total 50,000 25,000 36,911 11,911 48%	
Recoverable Works Expenditure Total 50,000 25,000 36,911 11,911 48%	
Noorth and Fronz Experiment From	
Recoverable Works Total 0 25,000 (7,634) (32,634) -131%	
Drainage Expenditure	
Drainage Expenditure	
Other Expenses 389,047 343,755 338,959 (4,796) -1%	
Drainage Expenditure Total 369.047 343.755 338,959 (4.796) -1%	
Drainage Expenditure Total 369,047 343,755 338,959 (4,796) -1%	
Oraninge Experioritate Foun	
Footpaths/Cycleways Expenditure	
Footpaths/Cycleways Expenditure	
Other Expenses 1,046,472 960,514 998,284 37,770 4%	
Footpaths/Cycleways Expenditure Total 1,046,472 960,514 998,284 37,770 4%	
Footpaths/Cycleways Expenditure Total 1,046,472 960,514 998,284 37,770 4%	

CITY OF VINCENT NOTE 4 - SUMMARY OF INCOME AND EXPENDITURE BY SERVICE AREAS AS AT 31 MAY 2020



	Revised Budget	YTD Budget	YTD Actual	YTD Variance	Variance
	2019/20 \$	31/05/2020 \$	31/05/2020 \$	\$	%
	•	•	•	,	76
Rights of Way Expenditure					
Rights of Way Expenditure					
Other Expenses	283,017	259,449	224,917	(34,532)	-13%
Rights of Way Expenditure Total	283,017	259,449	224,917	(34,532)	-13%
Rights of Way Expenditure Total	283,017	259,449	224,917	(34,532)	-13%
Roads Expenditure					
Roads Expenditure					
Other Expenses	3,077,734	2,821,959	2,831,812	9,853	0%
Roads Expenditure Total	3,077,734	2,821,959	2,831,812	9,853	0%
Street Cleaning Expenditure Total	1,307,320	1,187,989	1,106,220	(81,769)	-7%
Street Cleaning Expenditure Total	1,307,320	1,187,989	1,106,220	(81,769)	-7%
Successional Experimental Form	4	.,,	.,	()	
Traffic Control for Roadworks Expenditure					
Traffic Control for Roadworks Expenditure					
Other Expenses	85,000	77,500	105,249	27,749	36%
Traffic Control for Roadworks Expenditure Total	85,000	77,500	105,249	27,749	36%
	85,000	77,500	105,249	27,749	36%
Traffic Control for Roadworks Expenditure Total	85,000	77,500	105,249	27,749	36%

CITY OF VINCENT NOTE 4 - SUMMARY OF INCOME AND EXPENDITURE BY SERVICE AREAS AS AT 31 MAY 2020



	Revised Budget 2019/20	YTD Budget 31/05/2020	YTD Actual 31/05/2020	YTD Variance	Variance
	\$	\$	\$	\$	%
Roadwork Signs and Barricades Expenditure					
Roadwork Signs and Barricades Expenditure					
Other Expenses	2,000	1,587	0	(1,587)	-100%
Roadwork Signs and Barricades Expenditure Total	2,000	1,587	0	(1,587)	-100%
	2,000	1,587	0	(1,587)	-100%
Roadwork Signs and Barricades Expenditure Total	2,000	1,507		(1,367)	-100%
Sump Expenditure					
Sump Expenditure					
Other Expenses	550	550	1,920	1,370	249%
Sump Expenditure Total	550	550	1,920	1,370	249%
Sump Expenditure Total	550	550	1,920	1,370	249%
, , , , , , , , , , , , , , , , , , , ,					
Works Depot Revenue					
Works Depot Revenue					
Revenue	(1,259)	(1,259)	(1,085)	194	-15%
Works Depot Revenue Total	(1,259)	(1,259)	(1,065)	194	-15%
Works Depot Revenue Total	(1,259)	(1,259)	(1,065)	194	-15%

CITY OF VINCENT NOTE 4 - SUMMARY OF INCOME AND EXPENDITURE BY SERVICE AREAS AS AT 31 MAY 2020



	Revised Budget 2019/20	YTD Budget 31/05/2020	YTD Actual 31/05/2020	YTD Variance	Variance
	\$	\$	\$	\$	%
Works Depot					
Works Depot Expenditure					
Employee Costs	187,734	169,549	178,389	8,840	5%
Other Employee Costs	2,500	2,225	2,047	(178)	-8%
Other Expenses	10,250	9,383	9,005	(378)	-4%
Works Depot Expenditure Total	200,484	181,157	189,441	8,284	5%
Works Depot Indirect Costs					
Allocations	(199,225)	(160,545)	(188,376)	(27,831)	17%
Works Depot Indirect Costs Total	(199,225)	(160,545)	(188,376)	(27,831)	17%
Works Depot Total	1,259	20,612	1,065	(19,547)	-95%
Depot Building					
Depot Occupancy Costs					
Building Maintenance	150,000	142,542	162,939	20,397	14%
Ground Maintenance	0	0	1,248	1,248	100%
Other Expenses	258,702	239,406	236,666	(2,740)	-1%
Depot Occupancy Costs Total	408,702	381,948	400,854	18,906	5%
Depot Indirect Costs					
Allocations	(408,702)	(357,512)	(400,853)	(43,341)	12%
Depot Indirect Costs Total	(408,702)	(357,512)	(400,853)	(43,341)	12%
Depot Building Total	0	24,436	0	(24,436)	-100%
Net Operating	5,634,457	971,338	(1,779,439)	(2,750,777)	-283%
F0					

CITY OF VINCENT NOTE 5 - CAPITAL WORKS SCHEDULE 2019/20 AS AT 31 MAY 2020

Description	Revised Budget 2019/20	YTD Budget 2019/20	YTD Actual 2019/20	YTD Variance	Variance	Commitment (PO) Balance	Variance Commentary
LAND & BUILDING ASSETS							
ADMIN CENTRE							
Solar Photovoltaic Panel System Installation - Administration and Civic Centre	172,848	172,848	171,552	(1,296)	-1%	2,430	Works completed.
Administration & Civic Centre Upgrade/Renewals - Workforce Accommodation Upgrade	409,500	369,500	238,281	(131,219)	-36%	134,405	Works completed. Awaiting final invoices.
BEATTY PARK LEISURE CENTRE							
Beatty Park Leisure Centre - Risk Renewals	325,000	225,000	322,125	97,125	43%		Works completed.
Solar Photovoltaic Panel System Installation - Beatty Park	71,688	71,688	71,688	0	0%	-	Works completed.
Beatty Park - Ceiling renewal passive pool slides	45,000	-	-	0	0%		Works in progress
Beatty Park - Roof sheet and screw renewal Beatty Park - Ground floor switchboards and cabling	37,378 12,510	37,378 12,510	37,378 13,010	(<mark>0)</mark> 500	0% 4%	12,162	Works completed.
	·					-	Remainder of the project deferred to 20/21 due to COVID-19.
Beatty Park - Replacement of gym carpet Beatty Park - Replacement of studio 2 carpet	80,000	80,000	9,410	(70,590) 0		59,889	Works in progress.
beatty Park - Replacement of Studio 2 carpet	28,320	28,320	28,320	U	0%	-	Works completed.
LIBRARY							
Library - Reception Desk Fit-Out Renewal	1,986	1,986	1,986	0	0%	-	Works completed.
Co-location of reception to library	200,891	200,891	204,927	4,036	2%	- 4,036	Works completed.
DEPARTMENT OF SPORTS AND RECREATION							
Carpet Replacement - DSR	28,180	28,180	28,180	0	0%	-	Works completed
Sub water meter installation - DSR	29,682	29,682	29,682	(0)	0%	-	Works completed
MISCELLANEOUS							
Mt Hawthorn main hall Renewal/Upgrade	198,516	198,516	198,516	(0)	0%	-	Works completed.
Mt Hawthorn - Additional Flooring	40,100	40,100	40,100	0	0%	-	Works completed.
Loftus Recreation Centre - Change room upgrade	184,000	184,000	3,000	(181,000)	-98%	201,631	Project carried forward to 20/21.
Charles Veryard - Change Room Renewal/Upgrade	50,249	50,249	50,249	(0)	0%	-	Works completed.
Leederville Oval Stadium - Electrical renewal - 3 boards	12,750	12,750	17,000	4,250	33%	-	Works completed.
Air Conditioning & HVAC Renewal - Depot	75,000	75,000	69,740	(5,260)	-7%	-	Works completed.
Air Conditioning & HVAC Renewal - Belgravia Leisure	96,000	96,000	-	(96,000)	-100%	40,000	Works in progress.
Air Conditioning & HVAC Renewal - Menzies Pavilion	10,000	10,000	-	(10,000)	-100%	11,950	Works are completed. Awaiting invoices.
Air Conditioning & HVAC Renewal - Mt Hawthorn main hall	53,188	53,188	53,188	(0)	0%	-	Works completed.
North Perth bowling club-removal of ACM and reinstatement of soffit	45,000	45,000	-	(45,000)	-100%	-	Works are completed. Awaiting invoices.
Public Toilet - Hyde park east - renewal	95,000	95,000	-	(95,000)	-100%	75,168	Project carried forward to 20/21.
FOR LAND & BUILDING ASSETS	2,302,786	2,117,786	1,588,331	(529,455)	-25%	555,705	-

CITY OF VINCENT NOTE 5 - CAPITAL WORKS SCHEDULE 2019/20 AS AT 31 MAY 2020

Description	Revised Budget 2019/20	YTD Budget 2019/20	YTD Actual 2019/20	YTD Variance	Variance	Commitment (PO) Balance	Variance Commentary
INFRASTRUCTURE ASSETS							
TRAFFIC MANAGEMENT							
Improved pedestrian crossings at signalised intersections							Marks to be presided forward to 00/04
(Walcott St. & William St., Bulwer St. Fitzgerald St.)	25,000	25,000 35,000	3,300	(21,700)		,	Works to be carried forward to 20/21.
40kph area wide speed zone trial	35,000	35,000	27,610	(7,390)	-21%	105,847	Trial in progress.
Intersection Modifications Scarborough Beach Road, Green, Main and Brady Streets	-	-	-	0	0%		
Minor Traffic Management Improvement Program	85,000	65,000	66,393	1,393	2%	1,728	Works in progress
Alma/Claverton Local Area Traffic Management	2,887	2,887	2,502	(385)	-13%	385	Project deferred to 20/21 due to COVID-19.
Britannia Rd Traffic Calming - Seabrook St to Federation St	220	220	220	0	0%	-	Project not going ahead.
Clieveden and Hunter St Intersection	6,040	6,040	6,425	385	6%	-	Works completed. Project balance reallocated.
Harold and Lord St Intersection	570	570	570	0	0%	-	Project deferred to 20/21 due to COVID-19.
LOCAL ROADS PROGRAM							
Norfolk St - North Perth/Mt Lawley - Burt to Monmouth St	107,900	107,900	107,900	0	0%	-	Works completed.
Blake St - North Perth - Knutsford St to Norham St	51,272	51,272	51,272	0	0%	-	Works completed.
East St - Mt Hawthorn - Berryman St to Ashby St	71,841	71,841	71,841	0	0%	-	Works completed.
East St - Mt Hawthorn - Ashby St to Anzac Rd	75,163	75,163	75,163	(0)		-	Works completed.
Larne St - Mt Hawthorn - The Boulevard to Matlock St	26,195	26,195	26,195	(0)	0%	-	Works completed.
Wylie PI - Leederville - Oxford to Cul-de-Sac	41,664	41,664	41,664	0	0%	-	Works completed.
Egina St - Mt Hawthorn - Anzac Rd to Britannia Rd	32,541	32,541	32,541	(0)	0%	-	Works completed.
Buxton - Mt Hawthorn - Anzac Rd to Britannia Rd	28,450	28,450	28,450	(0)	0%	-	Works completed.
BLACK SPOT PROGRAM							
Intersection Lincoln and Wright Streets Roundabout	13,835	13,835	9,676	(4,159)	-30%	4 450	Works Completed.
The Section Emedia and Wright Streets Roundabout	10,000	13,633	3,676	(4, 109)	-30%	4,109	On hold until 20/21 pending public engagement and Council approval. Project to be
Vincent - Fitzgerald St to Chelmsford Rd	75,000	75,000	2,200	(72,800)	-97%	2,900	carried forward to 20/21.

CITY OF VINCENT NOTE 5 - CAPITAL WORKS SCHEDULE 2019/20 AS AT 31 MAY 2020

Description	Revised Budget 2019/20	YTD Budget 2019/20	YTD Actual 2019/20	YTD Variance	Variance	Commitment (PO) Balance	Variance Commentary
STREETSCAPE IMPROVEMENTS							
Greening (Streetscapes)	180,912	180,912	178,722	(2,190)	-1% -	- 300	Works completed.
Streetscape Improvements/Place Making - Miscellaneous Renewals	3,285	3,285	450	(2,835)	-86%	16.097	Works in progress.
Minor streetscape improvements	30,000	22,500	15,250	(7,250)			Works in progress.
				(-,,			
ROADWORKS - REHABILITATION (MRRG PROGRAM)							
William St 2 Way Project	547,336	547,336	522,474	(24,862)	-5%	-	Works Completed.
Newcastle Street, Loftus Street to Charles Street	11,171	11,171	-	(11,171)	-100%	7,495	Works Completed in 18/19. Budget amount can be retained.
Bulwer St - Beaufort St to Williams St	194,400	194,400	126,246	(68,154)	-35%	54,360	Majority works complete except for line marking to be completed by Main Roads.
Newcastle St EB - Fitzgerald St to Money St	192,100	192,100	127,788	(64,312)	-33%	-	Majority works complete except for line marking to be completed by Main Roads.
Vincent St - Loftus St to Morriston St	76,700	76,700	78,745	2,045	3%	-	Works completed.
Loftus St - Bourke St to Scarborough Beach Rd	619,300	619,300	398,508	(220,792)	-36%	14,716	Majority works complete except for line marking to be completed by Main Roads.
RIGHTS OF WAY							
Annual review based upon the most recent condition assessment survey	75,000	56,250	52,045	(4,205)	-7%	600	Works in progress
ROADS TO RECOVERY							
R2R - Ellesmere St - Mt Hawthorn - Scar Bch to matlock St	131,219	131,219	131,219	(0)	0%	-	Works completed.
Summer St- Joel Terrace to Swan River	42,000	20,000	-	(20,000)	-100%	237	Works to commence in June 2020.
Vincent St - Mitchell FW overpass to Leederville P	60,521	60,521	43,630	(16,891)	-28%	2,762	Works in progress.
0.40 500704711000004495							
SLAB FOOTPATH PROGRAMME	46 500	10 500	557	(4E 042)	079/		Works in progress
Footpath upgrade and construction	16,500	16,500	557	(15,943)		-	• •
Footpath - Ellesmere St shared path-stage 4	42,821	42,821	51,419	8,598	20%	-	Works completed.
Tactile Indicators Installation Program	12,000	12,000	9,706	(2,294)	-19%	-	Works completed, surplus funds can be returned to Muni (confirmed by Craig).
Charles Street - Footpath Upgrade & Cons	38,755	38,755	38,755	0	0%	-	Works completed
Oxford St - Footpath Upgrade and Const	5,249	5,249	5,249	0	0%	-	Works completed.
Clieveden St - Footpath Upgrade and Cons	8,743	8,743	8,743	(0)	0%	-	Works completed.
Stirling St - Footpath Upgrade and Const	4,013	4,013	4,013	(0)	0%	-	Works completed.
Vincent St - Footpath Upgrade and Const	56,000	56,000	38,239	(17,761)	-32%	-	Works in progress
Mount Hawthorn Main Hall - Footpath Upgr	6,433	6,433	6,433	(1)	0%	-	Works completed.
Angove St - Footpath Upgrade and Const	25,000	25,000	-	(25,000)	-100%	6,650	Works to be completed in June 2020.
BICYCLE NETWORK	AE 500	CE 500	05.310				Waster consisted
Bike Network Implementation (Loftus Street - Vincent to Richmond St)	65,500	65,500	65,740	240	0%	- 1,881	Works completed.
Bike Parking	-	-	3,268	3,268	100%	-	Project Completed.
-			-,	-,_30			

CITY OF VINCENT NOTE 5 - CAPITAL WORKS SCHEDULE 2019/20 AS AT 31 MAY 2020

Description	Revised Budget 2019/20	YTD Budget 2019/20	YTD Actual 2019/20	YTD Variance	Variance	Commitment (PO) Balance	Variance Commentary
DRAINAGE							
Drainage - Britannia Rd Drain Inspection	9,458	9,458	9,458	(0)	0%	-	Works completed.
Minor drainage improvement program	70,000	55,000	-	(55,000)	-100%	-	Works in progress.
Gully Soak-well program	80,000	80,000	90,124	10,124	13% -	. 55	Works completed.
CAR PARK DEVELOPMENT							
The Avenue carpark, stage 1 upgrade lights to LED	30,000	30,000	23,613	(6,387)	-21%	96	Works completed.
Frame court carpark, stage 1 upgrade lights to LED	7,661	7,661	7,661	0	0%	-	Works completed.
Brisbane St carpark WSUD Project	138,879	138,879	138,879	(0)	0%	-	Works completed.
PARKS AND RESERVES							
Public Open Space Strategy Implementation	99,663	43,363	107,638	64,275	148%	-	Remainder of the project deferred to 21/22.
Banks Reserve Master Plan Implementation - Stage 1	686,610	657,000	173,716	(483,284)	-74%	359,766	Works in progress.
Central Control Irrigation System	58,358	58,358	58,358	0	0%	-	Works completed.
Netball Installation Public Open Space	5,572	5,572	5,572	0	0%	-	Works completed.
Greening Plan - Brisbane St carpark redevelopment (stage 2)	205,997	125,997	205,747	79,750	63%	250	Works completed.
Greening Plan - Redfern St	18,750	12,750	18,750	6,000	47%	-	Works completed.
Greening Plan - Clieveden St	13,271	7,271	13,271	6,000	83%	-	Works completed.
Greening Plan - Sydney St	18,340	8,340	18,880	10,540	126%	-	Works completed.
Greening Plan - Berryman St	9,361	9,361	9,361	0	0%	-	Works completed.
Brenthan st reserve - installation of pathways (greenway link)	110,592	110,592	112,411	1,819	2%	-	Works completed.
Blackford st reserve - replace playground rubber soft fall	25,728	25,728	25,728	0	0%	-	Works completed.
Les Lilleyman Reserve - Fencing	50,752	50,752	50,752	(1)	0%	-	Works completed.
Lynton Street Park Upgrade	25,000	25,000	4,258	(20,743)	-83%	16,870	Works in progress
Leederville Oval - Various assets renewal work	187,740	162,740	187,740	25,000	15%	-	Works completed.
Eco Zoning - Brentham St reserve	4,703	4,703	4,703	(0)	0%	-	Project deferred due to COVID-19.
PARKS FURNITURE							
Gladstone St reserve - replace electric BBQ	11,768	11,768	11,768	(0)	0%	-	Works completed.
Fencing - Beatty park reserve - replacement bollard fencing	41,483	41,483	41,483	0	0%	-	Works completed.
Fencing - Leake/Alma reserve - replacement pine-log fencing	20,294	20,294	20,294	0	0%	-	Works completed.
Fencing - Birdwood square - replacement chain wire fencing	42,310	42,310	42,310	0	0%	-	Works completed.
Hyde park - replacement of existing high pressure sodium park lights with LED (stage 2 of 2) 49,784	49,784	49,784	(0)	0%	-	Works completed.

CITY OF VINCENT NOTE 5 - CAPITAL WORKS SCHEDULE 2019/20 AS AT 31 MAY 2020

Description	Revised Budget 2019/20	YTD Budget 2019/20	YTD Actual 2019/20	YTD Variance	Variance	Commitment (PO) Balance	Variance Commentary
PLAYGROUND EQUIPMENT							
RETICULATION							
Reticulation - Aukland/Hobart st reserve - upgrade irrigation system	1,400	1,400	1,400	0	0%	-	Project deferred due to COVID-19.
Reticulation - Robertson park reserve - replace irrigation cubicle	12,200	12,200	12,200	0	0%	-	Works completed
Reticulation - Brisbane/Wase st reserve - replace irrigation cubicle	9,099	9,099	9,099	0	0%	-	Works completed
STREET FURNITURE							
Bus Shelter Replacement	29,179	24,179	29,179	5,000	21%	-	Works completed.
Upgrade lighting at Oxford st/Anzac Rd roundabout	12,000	12,000	2,880	(9,120)	-76%	12,379	Works completed. Awaiting final invoices.
Street Lighting - Kadina, Albert St and Tay Place, North Perth	50,000	50,000	43,172	(6,829)	-14%	4,767	Works completed. Awaiting final invoices.
MISCELLANEOUS							
Laneway Lighting Program (Right of Way)	86,654	86,654	86,654	0	0%	-	Works completed.
Laneway Lighting Between Fairfield st & Oxford st, leederville. Laneway	2,000	2,000	1,807	(193)	-10%	-	Works completed.
Laneway Lighting Between Pennant st and Coronation st North Perth	13,750	13,750	13,750	0	0%	-	Works completed.
Laneway 4	7,128	7,128	7,128	0	0%	-	Works completed.
FOR INFRASTRUCTURE ASSETS	5,369,020	5,067,860	4,100,645	(967,215)	-19%	638,172	- -
PLANT & EQUIPMENT ASSETS							
LIGHT FLEET VEHICLE REPLACEMENT PROGRAMME Light Fleet - Annual Changeover	630,500	630,500	553,080	(77,420)	-12%	25,280	Fleet replacement programme progressing as planned with identified savings
							implemented in the May Revised Budget.
MAJOR PLANT REPLACEMENT PROGRAMME							
Single Axle Truck (Flocon)	214,557	214,557	214,557	0	0%	-	Truck delivered.
Single Axle Truck (Parks Mowing Operations)	128,602	128,602	128,602	(0)	0%	-	Truck delivered.
Replace Existing Rear Loader (Rubbish Truck)	392,368	392,368	399,929	7,561	2%	-	Truck delivered.
Replace Existing Side Loader (Rubbish Truck)	420,333	420,333	420,333	(0)	0%	-	Truck delivered.
Ride on Mower	33,227	33,227	33,227	0	0%	-	Mower delivered.
Single Axle Tipper Truck	145,000	145,000	-	(145,000)	-100%	138,482	Carry forward to 2020/21
Gang Mower	12,000	12,000	12,000	0	0%	-	Mower delivered.
Road Sweeper	-	-	-	0	0%	-	Carry forward to 2020/21
Single Axle Truck	80,000	80,000	84,533	4,533	6%	-	Truck delivered.

CITY OF VINCENT NOTE 5 - CAPITAL WORKS SCHEDULE 2019/20 AS AT 31 MAY 2020

Medical and Energy Efficiency Infiliatives 115,000 115,000 115,000 109,815 5,185 5,185 3,835 Vorks completed. 126,000 126,000 126,000 126,000 128,00	Description	Revised Budget 2019/20	YTD Budget 2019/20	YTD Actual 2019/20	YTD Variance	Variance	Commitment (PO) Balance	Variance Commentary
Beaution Street CCTV Network Upgrade 305,510 305,510 254,537 23,33 23,34 1,281 6% . Works completed . Wo	MISCELLANEOUS							
Reiocate UMS supply for the CCTV Camera in Oxford street	Water and Energy Efficiency Initiatives	115,000	115,000	109,815	(5,185)	-5%	3,835	Works completed.
Purking Sensors Pike Project 51,410 51,410 39,600 (11,810) -23% Due for completion in July 2020.	Beaufort Street CCTV Network Upgrade	305,510	305,510	254,557	(50,953)	-17%	2,407	Works completed.
TOTAL EXPENDITURE	Relocate UMS supply for the CCTV Camera in Oxford street	22,313	22,313	23,594	1,281	6%	-	Works completed.
PURNITURE & EQUIPMENT ASSETS 2,550,820 2,550,820 2,275,828 (276,992) -11% 170,000	Parking Sensors Pilot Project	51,410	51,410	39,600	(11,810)	-23%	-	Due for completion in July 2020.
PURNITURE & EQUIPMENT ASSETS ADMINISTRATION & CIVIC CENTRE	TOTAL EXPENDITURE							
NPORMATION TECHNOLOGY Property Propert	FOR PLANT & EQUIPMENT ASSETS	2,550,820	2,550,820	2,273,828	(276,992)	-11%	170,003	-
Replacement of CARs system								
Upgrade of IT Firewall	INFORMATION TECHNOLOGY							
Online Lodgement of Applications 16,163 16,163 16,163 - (16,163) - 100% - Works completed Wi-Fi Installation 19,065 19,065 19,065 19,065 0 0% - Works completed ICT Strategy Implementation 58,804 58,804 7,845 (50,960) 8,7% 225,767 Remainder of the project carried forward to 20/21. Disc for Storage System 9,900 9,900 9,900 9,900 0 0% - Works completed MARKETING & COMMUNICATIONS Mount Lawley! Highgate Town Centre Streetscape Upgrades 50,000 50,000 49,922 (78) 0% - Works completed. COV-ID 19 Artwork relief project 525,600 50,000 - (50,000) - (50,000) 1,00% - Carried forward to 20/21. MISCELLANEOUS Purchase of portable water fountain/refill station 6,140 6,140 6,140 0 0% - Works completed. Install colour change LED up-lights for Albert square Ficus tree 9,120 9,120 9,120 0 0% - Works completed. Install additional Christmas tree lights in large spotted gum inter. Carr place and Newcastle st 8,614 8,614 8,614 8,614 0 0% - Works completed. Miscellaneous Assets Renewal 199,106 160,000 124,020 (35,980) -22% - Works completed. Miscellaneous Assets Renewal 199,106 160,000 124,020 (35,980) -22% - Works in progress.	Replacement of CARs system	11,826	11,826	9,698	(2,129)	-18%	-	Works completed.
Wi-Fi Installation 19,065 19,065 19,065 19,065 0 0 % - Works completed	Upgrade of IT Firewall	1,065	1,065	1,065	0	0%	-	Works completed
CT Strategy Implementation 58,804 58,804 7,845 (50,960) -87% 225,767 Remainder of the project carried forward to 20/21.	Online Lodgement of Applications	16,163	16,163	-	(16,163)	-100%	-	Works in progress
Disc for Storage System 9,900 9,900 9,900 9,900 0 0 0 0 0 0 0 0 0 0 0 0 0 0 0 0 0	Wi-Fi Installation	19,065	19,065	19,065	0	0%	-	Works completed
MARKETING & COMMUNICATIONS Mount Lawley/ Highgate Town Centre Streetscape Upgrades 50,000 50,000 49,922 (78) 0% - Works completed. COV-ID19 Artwork relief project 525,600 50,000 - (50,000) -10% - Carried forward to 20/21. MISCELLANEOUS Purchase of portable water fountain/refill station 6,140 6,140 0 0% - Works completed. Install colour change LED up-lights for Albert square Ficus tree 9,120 9,120 9,120 0 0% - Works completed. Install additional Christmas tree lights in large spotted gum inter. Carr place and Newcastle st 8,614 8,614 8,614 0 0% - Works completed. Miscellaneous Assets Renewal 199,106 160,000 124,020 (35,980) -22% - Works in progress. TOTAL EXPENDITURE 915,403 400,697 245,388 (165,309) -39% 225,767	ICT Strategy Implementation	58,804	58,804	7,845	(50,960)	-87%	225,767	Remainder of the project carried forward to 20/21.
Mount Lawley/ Highgate Town Centre Streetscape Upgrades 50,000 50,000 49,922 (78) 0% - Works completed. COV-ID19 Artwork relief project 525,600 50,000 - (50,000) - 10% - Carried forward to 20/21. MISCELLANEOUS Purchase of portable water fountain/refill station 6,140 6,140 0 0% - Works completed. Install colour change LED up-lights for Albert square Ficus tree 9,120 9,120 9,120 0 0% - Works completed. Install additional Christmas tree lights in large spotted gum inter. Carr place and Newcastle st 8,614 8,614 0 0% - Works completed. Miscellaneous Assets Renewal 199,106 160,000 124,020 (35,980) -22% - Works in progress. TOTAL EXPENDITURE FOR FUNNITURE & EQUIPMENT ASSETS 915,403 400,697 245,388 (155,309) -39% 225,767	Disc for Storage System	9,900	9,900	9,900	0	0%	-	Works completed
COV-ID19 Artwork relief project 525,600 50,000 - (50,000) -100% - Carried forward to 20/21. MISCELLANEOUS Purchase of portable water fountain/refill station 6,140 6,140 6,140 0 0% - Works completed. Install colour change LED up-lights for Albert square Ficus tree 9,120 9,120 9,120 0 0% - Works completed. Install additional Christmas tree lights in large spotted gum inter. Carr place and Newcastle st 8,614 8,614 8,614 0 0% - Works completed. Miscellaneous Assets Renewal 199,106 160,000 124,020 (35,980) -22% - Works in progress. TOTAL EXPENDITURE FOR FURNITURE & EQUIPMENT ASSETS 915,403 400,697 245,388 (155,309) -39% 225,767	MARKETING & COMMUNICATIONS							
MISCELLANEOUS Purchase of portable water fountain/refill station 6,140 6,140 6,140 0		50,000	50,000	49,922	(78)	0%	-	Works completed.
Purchase of portable water fountain/refill station 6,140 6,140 6,140 0 0 0% - Works completed. Install colour change LED up-lights for Albert square Ficus tree 9,120 9,120 9,120 0 0% - Works completed. Install additional Christmas tree lights in large spotted gum inter. Carr place and Newcastle st 8,614 8,614 8,614 0 0% - Works completed. Miscellaneous Assets Renewal 199,106 160,000 124,020 (35,980) -22% - Works in progress. TOTAL EXPENDITURE FOR FURNITURE & EQUIPMENT ASSETS 915,403 400,697 245,388 (155,309) -39% 225,767	COV-ID19 Artwork relief project	525,600	50,000	-	(50,000)	-100%	-	Carried forward to 20/21.
Install colour change LED up-lights for Albert square Ficus tree 9,120 9,120 9,120 0 0 0% - Works completed. Install additional Christmas tree lights in large spotted gum inter. Carr place and Newcastle st 8,614 8,614 8,614 0 0% - Works completed. Miscellaneous Assets Renewal 199,106 160,000 124,020 (35,980) -22% - Works in progress. TOTAL EXPENDITURE FOR FURNITURE & EQUIPMENT ASSETS 915,403 400,697 245,388 (155,309) -39% 225,767	MISCELLANEOUS							
Install additional Christmas tree lights in large spotted gum inter. Carr place and Newcastle st 8,614 8,614 0 0% - Works completed. Miscellaneous Assets Renewal 199,106 160,000 124,020 (35,980) -22% - Works in progress. TOTAL EXPENDITURE FOR FURNITURE & EQUIPMENT ASSETS 915,403 400,697 245,388 (155,309) -39% 225,767	Purchase of portable water fountain/refill station	6,140	6,140	6,140	0	0%	-	Works completed.
Miscellaneous Assets Renewal 199,106 160,000 124,020 (35,980) -22% Works in progress. TOTAL EXPENDITURE FOR FURNITURE & EQUIPMENT ASSETS 915,403 400,697 245,388 (155,309) -39% 225,767	Install colour change LED up-lights for Albert square Ficus tree	9,120	9,120	9,120	0	0%	-	Works completed.
TOTAL EXPENDITURE FOR FURNITURE & EQUIPMENT ASSETS 915,403 400,697 245,388 (155,309) -39% 225,767	Install additional Christmas tree lights in large spotted gum inter. Carr place and Newcastle s	t 8,614	8,614	8,614	0	0%	-	Works completed.
FOR FURNITURE & EQUIPMENT ASSETS 915,403 400,697 245,388 (155,309) -39% 225,767	Miscellaneous Assets Renewal	199,106	160,000	124,020	(35,980)	-22%	-	Works in progress.
	TOTAL EXPENDITURE							
TOTAL CAPITAL EXPENDITURE 11,138,029 10,137,163 8,208,192 (1,928,971) -19% 1,589,647	FOR FURNITURE & EQUIPMENT ASSETS	915,403	400,697	245,388	(155,309)	-39%	225,767	
	TOTAL CAPITAL EXPENDITURE	11,138,029	10,137,163	8,208,192	(1,928,971)	-19%	1,589,647	

CITY OF VINCENT NOTE 6 - CASH BACKED RESERVES AS AT 31 MAY 2020

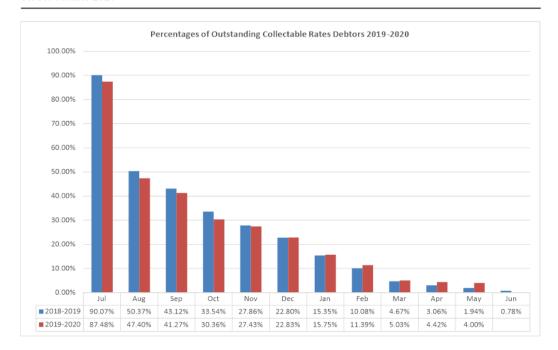


Reserve Particulars	Budget Opening Balance 01/07/2019	Actual Opening Balance 01/07/2019	Budget Transfers to Reserve 30/06/2020	YTD Actual Transfers to Reserve 31/05/2020	Budget Interest Earned 30/06/2020	YTD Actual Interest Earned 31/05/2020	Budget Transfers from Reserve 30/06/2020	YTD Actual Transfers from Reserve 31/05/2020	Budget Closing Balance 30/06/2020	Actual Closing Balance 31/05/2020
	\$	\$	\$	\$	\$	\$	\$	\$	\$	\$
Asset Sustainability Reserve	4,198,844	4,135,364	1,450,000	250,000	66,860	77,369	(374,349)	(374,349)	5,341,355	4,088,384
Beatty Park Leisure Centre Reserve	99,278	99,246	1	0	1,926	1,865	0	0	101,205	101,111
Cash in Lieu Parking Reserve	1,846,678	1,867,959	30,000	20,492	32,968	35,100	0	0	1,909,646	1,923,551
Hyde Park Lake Reserve	156,142	156,166	0	0	3,030	2,934	0	0	159,172	159,100
Land and Building Acquisition Reserve	291,632	291,677	(0)	0	5,658	5,478	0	0	297,290	297,155
Leederville Oval Reserve	163,981	164,016	57,261	0	1,920	2,659	(130,000)	(130,000)	93,162	36,675
Loftus Community Centre Reserve	31,475	31,481	4,748	4,748	611	635	0	0	36,834	36,864
Loftus Recreation Centre Reserve	117,941	118,291	51,864	43,819	2,288	2,471	0	0	172,093	164,581
Office Building Reserve - 246 Vincent Street	445,105	421,187	0	0	7,196	7,723	(28,181)	(28,180)	424,120	400,730
Parking Facility Reserve	103,535	103,550	0	0	2,009	1,945	0	0	105,544	105,495
Percentage For Public Art Reserve	200,000	200,000	320,200	260,240	7,380	8,130	(525,600)	0	1,980	468,370
Plant and Equipment Reserve	188,701	188,734	0	0	3,562	3,545	(170,000)	(170,000)	22,263	22,279
State Gymnastics Centre Reserve	102,652	102,201	5,561	5,093	1,992	1,957	0	0	110,205	109,251
Strategic Waste Management Reserve	21,962	21,965	970,000	970,000	4,202	4,946	0	0	996,164	996,911
Tamala Park Land Sales Reserve	4,258,875	4,259,422	250,000	0	50,218	48,820	(4,217,436)	(4,217,436)	341,657	90,806
Underground Power Reserve	205,930	205,961	(1)	0	3,996	3,867	0	0	209,925	209,828
Waste Management Plant and Equipment Reserve	215,632	215,665	1	0	4,184	4,051	0	0	219,817	219,716
	12,648,362	12,582,885	3,139,635	1,554,392	200,000	213,495	(5,445,566)	(4,919,965)	10,542,431	9,430,807

Item 11.5- Attachment 1

CITY OF VINCENT NOTE 7 - RATING INFORMATION AS AT 31 MAY 2020





CITY OF VINCENT NOTE 7 - RATING INFORMATION FOR THE MONTH ENDED 31 MAY 2020



	Rateable Value	Rate in Dollar	Budget	Actual	Rates Levied to Budget
B B	\$	Cents	\$	\$	%
Rate Revenue					
General Rate	204 222 224	0.0005	10 100 101	10 100 101	400.00/
11,349 Residential	291,826,984	0.0665	19,406,494	19,406,494	100.0%
1620 Other	128,941,186	0.0672	8,662,269	8,651,382	99.9%
41 Vacant Other	2,482,850	0.1282	318,227	318,227	100.0%
Minimum Rate					
5678 Residential @ \$1,211.9	86,934,020	0.0665	6,882,380	6,882,380	100.0%
147 Other @ \$1,197.7	1,763,734	0.0672	176,062	176,062	100.0%
4 Vacant Other @ \$1,516.4	41,700	0.1282	6,066	6,066	100.0%
Interim Rates	0		220,000	376,645	171.2%
Rates Waiver	0		(145,000)	(138,421)	95.5%
Total Amount Made up from Rates	511,990,474		35,526,498	35,678,835	
Non Payment Penalties					
Instalment Interest @ 5.5%			185,000	194,753	105.3%
Penalty Interest @ 11%			145,000	96,513	66.6%
Administration Charge - \$13 per instalment			260,000	255,852	98.4%
Legal Costs Recovered			45,000	17,354	38.6%
Oil - B		-	36,161,498	36,243,306	
Other Revenue					
Exempt Bins - Non Rated Properties			155,021	172,898	111.5%
Commercial / Residential Additional Bins			166,223	152,836	91.9%
Swimming Pools Inspection Fees			18,800	13,602	72.4%
		-	36,501,542	36,582,642	
Opening Balance				648,084	
Total Collectable			36,501,542	37,230,726	102.00%
Less					
Cash Received				34,678,440	
Rebates Allowed				1,093,396	
Rates write off				0	
Rates Balance To Be Collected		-	36,501,542	1,458,891	4.00%
Add					
ESL Debtors				64,191	
Pensioner Rebates Not Yet Claimed				51,425	
ESL Rebates Not Yet Claimed				6,428	
Less					
Deferred Rates Debtors			_	(103,602)	_
Current Rates Debtors Balance			_	1,477,332	=

CITY OF VINCENT NOTE 8 - DEBTOR REPORT FOR THE MONTH ENDED 31 MAY 2020



DESCRIPTION	CURRENT	31-59 DAYS	60-89 DAYS	OVER 90 DAYS	BALANCE
	\$	\$	\$	\$	\$
DEBTOR CONTROL - HEALTH LICENCES	682	1,387	1,669	95,667	99,405
DEBTOR CONTROL - RUBBISH CHARGES	0	0	0	0	0
DEBTOR CONTROL - CASH IN LIEU CAR PARKING *	0	0	0	159,665	159,665
DEBTOR CONTROL - PROPERTY INCOME	27,088	(75,366)	62,005	103,260	116,987
DEBTOR CONTROL - RECOVERABLE WORKS		(7,607)	0	0	(7,607)
DEBTOR CONTROL - BEATTY PARK LEISURE CENTRE	0	0	0	0	0
DEBTOR CONTROL - OTHER	79,650	0	64	76,157	155,871
DEBTOR CONTROL - PLANNING SERVICES FEES	480	100	270	550	1,400
DEBTOR CONTROL - INFRINGEMENT *	46,440	6,665	48,553	1,761,984	1,863,642
PROVISION FOR DOUBTFUL DEBT	0	(186,666)	0	(196,072)	(382,738)
IMPAIRMENT OF RECEIVABLES	0	0	0	(155,806)	(155,808)
TOTAL DEBTORS OUTSTANDING AS AT 31/05/2020	154,340	(261,487)	112,561	1,845,405	1,850,819

 ACCRUED INCOME
 47.552

 ACCRUED INTEREST
 98.428

 PREPAYMENTS
 128.148

 TOTAL TRADE AND OTHER RECEIVABLES
 2,124,547

25/02/2015 S 13/02/2020 B	Tennis Seniors Western Australia Subiaco Football Club Seloravia Health & Leisure Group	5,728.05 16,202.10	Building Insurance 2018/19 & 2019/20 Turf maintenance & top dressing	Payment on hold - olub meeting with Mgr Governance team.
13/02/2020 B		16,202.10	Turf maintenance & ton dressing	
	Relarquia Health & Leisure Group		Tell memeranes a top aressing	In the process of finalising.
25/02/2015 E	regional result of Leistie Oroup	3,000.30	Actual Vos 2018/19 payable	Due to Covid-19 lockdown payment follow up put on hold.
	East Perth Football Club	79,110.17	Turf maintenance & top dressing	On going discusssion to finalise the Centre's position relating to the debt.
21/02/2019 L	oftus Community Centre	5,275.41	Building Ins, Lease, Utility & maintenance	In the process of finalising disputed water percentage.
04/11/2016 C	C Caferelli	28,600.00	Breaches of Planning Development Act	Finance is following up with the tenant.
22/08/2018 C	C D Hunter	14,655.25	Cost for court case	Have been handed over to FER. 28/3/20 FER advised payment \$180 per fortnight from 14.4.20
21/01/2019 M	Matthew Slinger	21,800.30	Cost for court fine	Due process followed - Mail returned, unable to locate. Send to debt collectors.
09/07/2019 R	₹ Cax	1,170.00	Breach of condition of hall hire	Due process followed - Mail returned, unable to locate. Send to debt collectors.
22/08/2019 P	rimed Projects Pty Ltd	6,053.86	Outstanding court costs awarded to COV	Final reminder issued before proceeding with legal action.
22/08/2019 L	iam Howard	1,538.42	Outstanding court costs awarded to COV	On fortnightly payment plan.
28/11/2019 A	à Kindu	2,339.25	Damage/vandalism to hired venue	Due process followed - Mail returned, unable to locate. Send to debt collectors.
BALANCE OF 90 DA	AY DEBTORS OVER \$500.00	185,473.11		_

CITY OF VINCENT NOTE 9 - BEATTY PARK LEISURE CENTRE FINANCIAL POSITION AS AT 31 MAY 2020



	Revised Budget	YTD Budget	YTD Actuals	YTD Actuals	Month Actuals	Month Actuals
	2019/20	May-20	May-20	May-19	May-20	May-19
	\$	\$	\$	\$	\$	\$
<u>ADMINISTRATION</u>						
Revenue	0	81	(2,295)	0	0	0
Expenditure	0	(224,701)	2,295	48,197	(0)	(19)
Surplus/(Deficit)	0	(224,620)	0	48,197	(0)	(19)
SWIMMING POOLS AREA						
Revenue	1,736,855	1,595,840	1,733,047	2,303,930	2,648	183,954
Expenditure	(4,075,482)	(3,331,419)	(3,643,655)	(3,684,525)	(293,539)	(322,665)
Surplus/(Deficit)	(2,338,627)	(1,735,579)	(1,910,608)	(1,380,594)	(290,892)	(138,710)
SWIM SCHOOL						
Revenue	1,186,310	1,048,366	1,196,791	2,078,673	(1)	199,400
Expenditure	(1,045,318)	(899,485)	(951,306)	(1,628,666)	(40,599)	(148,196)
Surplus/(Deficit)	140,992	148,881	245,486	450,007	(40,599)	51,204
<u>CAFÉ</u>						
Revenue	534,703	495,907	534,928	909,925	39	76,668
Expenditure	(678,710)	(598,929)	(648,267)	(1,002,837)	(13,948)	(74,138)
Surplus/(Deficit)	(144,007)	(103,022)	(113,339)	(92,913)	(13,909)	2,530
RETAIL SHOP						
Revenue	425,618	384,551	413,939	511,066	1,546	31,891
Expenditure	(430,966)	(385,627)	(334,789)	(438,852)	(11,735)	(41,326)
Surplus/(Deficit)	(5,348)	(1,076)	79,150	72,214	(10,189)	(9,435)
HEALTH & FITNESS						
Revenue	1,270,829	1,135,413	1,277,651	498,820	(170)	48,294
Expenditure	(1,259,296)	(1,045,340)	(1,115,047)	(1,485,952)	(69,488)	(134,616)
Surplus/(Deficit)	11,533	90,073	162,603	(987,132)	(69,657)	(86,322)
GROUP FITNESS						
Revenue	487,881	433,533	490,307	271,862	(58)	26,328
Expenditure	(541,455)	(462,309)	(500,673)	(638,695)	(23,405)	(57,669)
Surplus/(Deficit)	(53,574)	(28,776)	(10,365)	(366,833)	(23,462)	(31,341)
AQUAROBICS						
Revenue	187,660	167,020	188,661	50,762	(24)	3,608
Expenditure	(157,479)	(126,548)	(135,297)	(214,640)	(9,071)	(18,451)
Surplus/(Deficit)	30,181	40,472	53,364	(163,878)	(9,096)	(14,844)
CRECHE						
Revenue	52,116	46,363	52,311	226,296	(5)	23,885
Expenditure	(298,280)	(251,366)	(270,283)	(463,654)	(15,113)	(39,439)
Surplus/(Deficit)	(246,164)	(205,003)	(217,973)	(237,358)	(15,118)	(15,553)
Net Surplus/(Deficit)	(2,605,014)	(2,018,650)	(1,711,682)	(2,658,288)	(472,922)	(242,491)
Less: Depreciation	(1,367,317)	(1,253,374)	(1,252,589)	(998,850)	(111,327)	(94,669)
Cash Surplus/(Deficit)	(1,237,697)	(765,276)	(459,093)	(1,659,439)	(361,595)	(147,822)

Item 12.2 Page 113

12.2 ADVERTISING OF NEW MEETING PROCEDURES POLICY

Attachments:

- 1. Policy 4.2.3 Council Briefings, Meetings and Forums Format, Procedures and Maximum Duration \mathbb{Z}
- 2. DRAFT Meeting Procedures Policy 1
- 3. Council Briefing Guidelines U

RECOMMENDATION:

That Council:

- 1. APPROVES the repeal of the City's Policy 4.2.3 'Council Briefings, Meetings and Forums Format, Procedure and Maximum Duration' at Attachment 1;
- 2. APPROVES the draft new policy 'Meeting Procedures Policy', at Attachment 2;
- 3. AUTHORISES the Chief Executive Officer to provide local public notice of the repeal of the current policy in Recommendation 1. above, and the draft new policy in Recommendation 2. above, and invite public comments for a period of at least 21 days; and
- 4. NOTES that at the conclusion of the public notice period any submissions received would be presented to Council for consideration.

COUNCIL DECISION ITEM 12.2

Moved: Cr Topelberg, Seconded: Cr Castle

That the recommendation be adopted.

CARRIED UNANIMOUSLY "EN BLOC" (8-0)

(Cr Wallace was on approved leave of absence for the Meeting.)

Item 12.2 Page 114

CITY OF VINCENT POLICY MANUAL CHIEF EXECUTIVE OFFICER - GOVERNANCE POLICY NO: 4.2.3

COUNCIL MEETINGS AND FORUMS - FORMAT, PROCEDURES AND MAXIMUM DURATION

POLICY NO: 4.2.3

COUNCIL BRIEFINGS, MEETINGS &FORUMS – FORMAT, PROCEDURES AND MAXIMUM DURATION

OBJECTIVE

To provide:

- a format and guidelines for Council Briefings, Council Meetings and Forums to ensure efficient and effective discussion, debate and decision making;
- protocols and procedures for the orderly and efficient processing of Council Member pre-Council Meeting enquires and requests; and
- a maximum duration in order that Council Briefings, Council Meetings and Forums do not continue longer than a reasonable time.

POLICY STATEMENT

1. COUNCIL BRIEFINGS AND COUNCIL MEETINGS

Council Briefings will be held for the purpose of and in accordance with the guidelines provided in Attachment 1, as adopted by Council on 20 January 2015 (Item 9.5.2).

Council Meetings shall be conducted in accordance with the requirements of the Local Government Act 1995, its regulations and the City of Vincent Local Law relating to Standing Orders.

This policy is in addition to the legislative requirements.

1.1 Maximum Duration

The Council shall aim to conclude Council Briefings and Council Meetings by 10:00pm or in any case after a maximum duration of four (4) hours.

1.2 Issue of Agendas

- The Council Briefing Agenda will be issued to Council Members on Wednesday of the week before the Council Briefing and published on the City's Website at the same time; and
- The Council Meeting Agenda will be issued to Council Members on the Friday immediately following the Council Briefing and published on the City's website at the same time.

1.3 Pre-Council Meeting Protocols and Procedures

Pre-Council Meeting requests and enquiries shall be in accordance with the Guidelines and Procedures included as Attachment 2.

Page 1 of 5

CITY OF VINCENT POLICY MANUAL CHIEF EXECUTIVE OFFICER - GOVERNANCE POLICY NO: 4.2.3

COUNCIL MEETINGS AND FORUMS - FORMAT, PROCEDURES AND MAXIMUM DURATION

2. FORUMS

There is a need for the Council to meet and discuss matters relating to the operation and affairs of the City outside the formal Council Meeting framework prescribed by the *Local Government Act 1995* which sets out the formal procedures that apply to such meetings. The Council may from time-to-time wish to conduct Forums which are not prescribed under the *Local Government Act 1995*.

This policy sets out the requirements which apply to Forums.

2.1 Maximum Duration

It is aimed to conclude Forums by 9:00pm or in any case after a maximum duration of three hours.

2.2 Forum Guidelines

(a) The conduct of Forums is controlled by the City of Vincent Local Law relating to Standing Orders Clause 12.9 which states:

"The Council may prescribe guidelines and procedures for the management of Forums."

(b) Forums shall be conducted in accordance with the "Forum Guidelines" adopted at the Ordinary Meeting of Council held on 10 August 2004 subsequently amended from time-to-time.

This Policy is to be read in conjunction with the following Guidelines and Procedures.

Date Adopted: 28 October 1996

Date Amended: 23 November 2010; 20 January 2015

Date Reviewed: 22 July 2003, 22 April 2008, 23 November 2010;

20 January 2015

Date of Next Review: November 2017

*AS AMENDED BY CEO UNDER DELEGTED AUTHORITY OF COUNCIL ON 20 JANUARY 2015 (ITEM 9.5.2).

Page 2 of 5

CITY OF VINCENT POLICY MANUAL
CHIEF EXECUTIVE OFFICER - GOVERNANCE
POLICY NO: 4.2.3
COUNCIL MEETINGS AND FORUMS - FORMAT, PROCEDURES AND MAXIMUM DURATION

POLICY NO. 4.2.3 – ATTACHMENT 1

COUNCIL BRIEFING GUIDELINES:

- Unless otherwise determined by Council, Council Briefings will be held in the Council Chamber on the Tuesday of the week prior to the Ordinary Council Meeting, to provide the opportunity for Elected Members and members of the public to ask questions and clarify issues relevant to the specific agenda items due to be presented to Council in the following week.
- 2. The Council Briefing is not a decision-making forum and the Council has no power to make decisions at the Briefing.
- In order to ensure full transparency, Council Briefings will be open to the public to observe the process and to ask Public Questions, similar to the Council Meeting process.
- Where matters are of a confidential nature, they will be deferred to the conclusion of the Briefing and at that point, the Briefing will be closed to the public.
- 5. The reports provided to Council Briefings are the reports that the Administration intends to submit to Council formally in the subsequent week. While it is acknowledged that Elected Members may raise issues that have not been considered in the formulation of the report or its recommendation, and these may be addressed in the subsequent report to Council, Council Briefings cannot be used as a forum for Elected Members to direct Officers to alter their opinions or recommendations. However, having regard to any questions or clarification sought by Elected Members, the Chief Executive Officer and Directors may choose to amend Administration reports, or withdraw and not present certain items listed on the Council Briefing Agenda to the subsequent Council Meeting in the following week.
- 6. Council Briefings will commence at 6.00 pm and will be chaired by the Mayor or in his/her absence the Deputy Mayor. In the absence of both, Councillors will elect a chairperson from amongst those present. In general, Standing Orders will apply, except that Members may speak more than once on any item. There is no moving or seconding items.
- Members of the public present at Council Briefings may observe the process and will have an opportunity to ask Public Questions relating only to the business on the agenda.
- 8. Where an interest is declared in relation to an item on the Council Briefing Agenda, the same procedure which applies to Ordinary Council meetings will apply. All interests must be declared in accordance with the City's Code of Conduct. The Briefing will consider items on the agenda only and will proceed to deal with each item as it appears in the Agenda. The process will be for the Presiding Member to call each item number in sequence and invite questions or requests for clarification from Elected Members. Where there are no questions regarding the item, the Briefing will proceed to the next item.

Page 3 of 5

CITY OF VINCENT POLICY MANUAL
CHIEF EXECUTIVE OFFICER - GOVERNANCE
POLICY NO: 4.2.3
COUNCIL MEETINGS AND FORUMS - FORMAT, PROCEDURES AND MAXIMUM DURATION

- Notwithstanding 8. above, the Council Briefing process does not and is not intended to prevent an Elected Member from raising further questions or seeking further clarification after the Council Briefing and before or at the Council Meeting in the subsequent week.
- 10. While every endeavour is made to ensure that all items to be presented to Council at the Ordinary Council Meeting are included in the Council Briefing papers, there may be occasions when, due to necessity, items will not be ready in time for the Council Briefing and will instead be included on the Council Meeting Agenda to be presented directly to Council for determination.
- 11. There may also be occasions when items are tabled at the Council Briefing rather than the full report being provided in advance. In these instances, Administration will endeavour to include the item on the Council Briefing agenda as a late item, noting that a report will be tabled at the meeting.
- Unless otherwise determined by the Presiding Member, deputations will generally not be heard at Council Briefings and will instead be reserved for the Ordinary Council meeting, consistent with the City's Standing Orders Local Law.
- 13. The record of the Council Briefing session will be limited to notes regarding any agreed action to be taken by Administration or Elected Members. The Council Briefing is not a decision-making forum and does not provide recommendations to Council as a Committee might and, as such, the action notes from Council Briefings will be retained for administrative purposes only and will not be publicly distributed unless authorised by the Chief Executive Officer.
- 14. Questions or statements made at a Council Briefing must relate only to matters listed on the Council Briefing Agenda. Public speaking time will be strictly limited to three (3) minutes per member of the public. Questions or statements made at an Ordinary Council meeting can relate to any matters that affect the City. Questions or statements made at a Special Meeting of the Council must only relate to the purpose for which the meeting has been called.

Page 4 of 5

CITY OF VINCENT POLICY MANUAL
CHIEF EXECUTIVE OFFICER - GOVERNANCE
POLICY NO: 4.2.3
COUNCIL MEETINGS AND FORUMS - FORMAT, PROCEDURES AND MAXIMUM DURATION

POLICY NO. 4.2.3 - ATTACHMENT 2

1. Pre-Council Meeting Protocols and Procedures

Pre-Council Meeting requests and enquiries shall be in accordance with the attached Guidelines.

Objective:

To improve efficiency, reduce duplication, better co-ordination and use of resources and to minimise pressure on Employees and Council Members for pre-Council Meeting enquiries and requests.

(a) Closing Time for Council Member Requests and Enquiries

Council Member requests and enquiries should preferably be submitted to the City's Administration by **midday on the Friday and no later than 9.00am on the Monday** before the Ordinary Council Meeting on Tuesday.

(b) Enquiries received after Closing Time

Any enquiries received after the 9.00am closing time (on Monday prior to the meeting) are to be referred to the Chief Executive Officer for consideration.

(c) Enquiries to be copied to the Chief Executive Officer

Where Council Members send an email direct to a Director, a copy is also to be sent to the Chief Executive Officer. This will ensure that enquiries are not duplicated and the most appropriate officer researches the matter.

(d) Nature of Enquiry

The Local Government Act prescribes that Council Members are only entitled to be provided with sufficient information for them to "make an informed decision and to perform their duties".

To comply with good governance requirements, it is requested that Council Members keep this in mind when submitting a request for information.

(e) Multiple or complex Enquiries about an Item/Matter

Where a Council Member has multiple (or complex) enquiries about an item/matter, it is preferable for them to send an email and to also request a meeting with the appropriate Director (or Chief Executive Officer if applicable). This will ensure that the matter can be more efficiently/better explained and will minimise the impact on resources.

(f) Requests for Amendments

The Administration will provide "alternative recommendations" and amendments of a substantial or complex nature. If the request is received by the Monday morning cutoff time, these will be prepared and emailed on the Monday evening (or prior to the meeting) – this will allow Council Members to check the amendment and to ensure that they are satisfied that it meets their request.

Straightforward and simple amendments should be moved at the Meeting.

Page 5 of 5

MEETING PROCEDURES POLICY



Responsible directorate	Office of the CEO.
Responsible team	Corporate Strategy and Governance.
Responsible officer	Executive Manager, Corporate Strategy and Governance.
Affected teams	Elected Members and Administration
Legislation / local law requirements	Section 5.25 of the Local Government Act 1995 Regulation 14 of the Local Government (Administration) Regulations 1996. Meeting Procedures Local Law 2008
Relevant delegations	Nil
Related policy procedures and supporting documentation	Council Briefing Guidelines D20/91040 <u>Electronic Council Proceedings Guidelines</u> D20/58142

PURPOSE

To guide staff, Elected Members and the community on the format and procedure of the City's Council Proceedings, which includes Ordinary and Special Council Meetings, Council Briefings, Committee Meetings and the Annual General Meeting of Electors, where the *Local Government Act 1995*, the associated Regulations and/or the City of Vincent <u>Meeting Procedures Local Law 2008</u> do not provide direction.

OBJECTIVE

To facilitate transparent and accountable Council decision making.

SCOPE

This policy applies to Elected Members and employees of the City of Vincent.

POLICY

1. <u>Electronic Council Proceedings</u>

All electronic meetings are to be conducted in accordance with the City's Electronic Council Proceedings Guidelines.

2. Publication of Agendas

- 2.1 The Agenda of each Council Proceeding will comprise of:
 - notification of the date, time and place of the meeting;
 - a contents page setting out the order of business;
 - recommendations that clearly define each action that Administration is proposing; and

Page | 1 of 2 CM D20/101520

MEETING PROCEDURES POLICY



- a comprehensive report for each recommendation, that provides sufficient and relevant information to support each recommendation.
- 2.2 Council and Committee Meeting Agendas will be issued to Elected Members on or before the Friday of the week before the meeting and published on the City's Website at the same time.
- 2.3 Council Briefing Agendas will be issued to Elected Members on or before the Wednesday of the week before the Council Briefing and published on the City's Website at the same time;
- 2.4 Agendas for Special Council Meetings will be made available as soon as practicable after the meeting has been called;
- 2.5 Late reports are discouraged but may supplement an Agenda in the following circumstances:
 - the urgency of the business is such that the business cannot await inclusion at a subsequent meeting; or
 - the delay in referring the business to a subsequent meeting could have adverse legal or financial implications for the City; and
- 2.6 Late reports included in the Agenda in accordance with clause 2.5 above are to include justification for inclusion, which considers the impact that late publication may have on community engagement.

3. Council Briefings

- 3.1 Council Briefings will be held for the purpose of and in accordance with the City of Vincent Meeting Procedures Local Law 2008 and Council Briefing Guidelines.
- 3.2 Council Briefings shall be open to the public except for confidential items.

4 Approval of Guidelines

Amendments to the guidelines supporting this Policy are to be approved by Council.

OFFICE USE ONLY	
Initial Council adoption	DATE: <approval date="">, REF# <trim ref=""></trim></approval>
Reviewed / Amended	DATE: <approval date="">, REF#: <trim ref=""></trim></approval>
Next Review Date	DATE: <review date="">,</review>

Page | 2 of 2 CM D20/101520

COUNCIL BRIEFING GUIDELINES



Responsible directorate	Office of the CEO.
Responsible team	Corporate Strategy and Governance.
Responsible officer	Executive Manager, Corporate Strategy and Governance.
Affected teams	Elected Members, Administration and public
Related policy / legislation / local law	Meeting Procedures Policy Meeting Procedures Local Law 2008 Local Government (Administration) Regulations 1996 Council Proceedings – Recording and Web Streaming Policy
Relevant delegations	Nil
Supporting documents / forms	Nil

PURPOSE

To set out the purpose, structure and relevant proceedings of the City's Council Briefings in accordance with clause 12.9 of the City's *Meeting Procedures Local Laws 2008*

OBJECTIVE

To ensure that Council Briefings are conducted in a consistent, efficient and transparent manner.

GUIDELINES

- Council Briefings will be held on the Tuesday of the week prior to the Ordinary Council Meeting, to
 provide the opportunity for Elected Members and members of the public to ask questions and clarify
 issues relevant to the specific agenda items due to be presented to Council in the following week.
- The Council Briefing is not a decision-making forum and the Council has no power to make decisions at the Briefing.
- 3. In order to ensure full transparency, Council Briefings will be open to the public to observe the process and to ask Public Questions, similar to the Council Meeting process.
- 4. Where matters are of a confidential nature, they will be deferred to the conclusion of the Briefing and at that point, the Briefing will be closed to the public.
- 5. The reports provided to Council Briefings are the reports that the Administration intends to submit to Council formally in the subsequent week. While it is acknowledged that Elected Members may raise issues that have not been considered in the formulation of the report or its recommendation, and these may be addressed in the subsequent report to Council, Council Briefings cannot be used as a forum for Elected Members to direct Officers to alter their opinions or recommendations.

Page | 1 of 2

COUNCIL BRIEFING GUIDELINES



However, having regard to any questions or clarification sought by Elected Members, the Chief Executive Officer and Executive Directors may choose to amend Administration reports, or withdraw and not present certain items listed on the Council Briefing Agenda to the subsequent Council Meeting in the following week.

- 6. Council Briefings will commence at 6.00 pm and will be chaired by the Mayor or in his/her absence the Deputy Mayor. In the absence of both, Elected Members will elect a chairperson from amongst those present. In general the provisions of the City's *Meeting Procedures Local Law* will apply, except that Members may speak more than once on any item. There is no moving or seconding items.
- Members of the public present at Council Briefings may observe the process and will have an
 opportunity to ask questions relating only to the business on the agenda.
- Where an interest is declared in relation to an item on the Council Briefing Agenda, the same procedure which applies to Ordinary Council meetings will apply. All interests must be declared in accordance with the City's Code of Conduct. The Briefing will consider items on the agenda only and will proceed to deal with each item as it appears in the Agenda. The process will be for the Presiding Member to call each item number in sequence and invite questions or requests for clarification from Elected Members. Where there are no questions regarding the item, the Briefing will proceed to the next item.
- Notwithstanding 8. above, the Council Briefing process does not and is not intended to prevent an
 Elected Member from raising further questions or seeking further clarification after the Council Briefing
 and before or at the Council Meeting in the subsequent week.
- 10. While every endeavour is made to ensure that all items to be presented to Council at the Ordinary Council Meeting are included in the Council Briefing papers, there may be occasions when, due to necessity, items will not be ready in time for the Council Briefing and will instead be included on the Council Meeting Agenda to be presented directly to Council for determination.
- 11. There may also be occasions when items are tabled at the Council Briefing rather than the full report being provided in advance. In these instances, Administration will endeavour to include the item on the Council Briefing agenda as a late item, noting that a report will be tabled at the meeting.
- 12. Items that are presented in circumstances outlined in clause 10 or 11 above are to include justification of urgency and consideration of the impact that late publication may have on community engagement in accordance with clause 2.5 and 2.6 of the City's Meeting Procedures Policy.
- 13. Unless otherwise determined by the Presiding Member, deputations will generally not be heard at Council Briefings and will instead be reserved for the Ordinary Council meeting, consistent with the City's Meeting Procedures Local Law 2008.
- 14. Council Briefings are recorded and streamed live on the City's website in accordance with the City's Council Proceedings Recording and Web Streaming Policy.

SCOPE

These guidelines apply to Elected Members, all staff and members of the public involved in the Council Briefing.

Page | 2 of 2

COUNCIL BRIEFING GUIDELINES



OFFICE USE ONLY	
Endorsed at EMC	DATE: <approval date="">, REF# <trim ref=""></trim></approval>
Reviewed / Amended	DATE: <approval date="">, REF#: <trim ref=""></trim></approval>
Next Review Date	DATE: <review date="">,</review>
(Concurrent with the review of any policy, local law or legislation to which it supports)	

Page | 3 of 2

12.5 NEW LEASE OF ROBERTSON PARK TENNIS CENTRE TO TENNIS ASSOCIATION OF WESTERN AUSTRALIA

Attachments: Nil

RECOMMENDATION:

That Council:

1. APPROVES a short term lease to the Tennis Association of Western Australia (Tennis West) in respect to the tennis centre located at Robertson Park, 176 Fitzgerald Street, Perth (Tennis Centre), on the following key terms:

1.1 Term: 13 months commencing 1 August 2020 and expiring on 30

September 2021.

1.2 Rent: \$772.00 per month excluding GST.

1.3 Rent review: 1 October annually at CPI.

1.4 Rates and taxes: Tennis West to pay all rates and taxes including rubbish and

recycling bin charges and emergency services levy for the

Tennis Centre.

1.5 Repairs/maintenance: Tennis West to keep the Tennis Centre clean and in good repair

having regard to the current condition of the Tennis Centre. This includes repairing any damage due to fair wear and tear and to keep the Tennis Centre safe and secure. For the avoidance of doubt, Tennis West is not required to rectify damage to the courts that occurred prior to the commencement date.

1.6 Structural repairs: At the discretion of the City, this includes any structural repairs

to the heritage huts. The City does not intend to undertake this

work prior to 1 July 2021.

1.7 Capital works: At the discretion of the City, this includes replacement and/or

resurfacing of the tennis courts, bore and lighting. The City does

not intend to undertake this work prior to 1 July 2021.

1.8 Emergency works: At the discretion of the City, this includes any major/structural

emergency works, such as the failure of the bore. Council approval of the work will be required, and will depend on the cost

and implications for the use of the Tennis Centre.

1.9 Minimum services: Tennis West to reimburse the City for cost of annual statutory

compliance (RCD, smoke alarm, emergency exit and fire hydrant

testing) and pest inspections and treatment.

1.10 Insurance: Tennis West to effect a public liability policy, with cover not less

than \$20 million, and to reimburse the City's annual building

insurance premium for the Tennis Centre.

1.11 Indemnification: Tennis West to indemnify the City against all costs and claims

arising in respect to the Tennis Centre.

1.12 Permitted purpose: Sporting and recreation facility, with associated commercial

sporting and recreation purpose. Permitted hours of use are 6am

to 10.30pm daily.

1.13 Shared use: Tennis West will make the hardcourts available for use by the

City, free of charge, when not required for coaching or pennants,

for community sport.

Item 12.6 Page 125

1.14 Sub-lease/licence: The Lessor acknowledges that the Lessee has/will enter/ed into

an agreement with Tennis Central Australia Pty Ltd ACN 626 307 042 (Tennis Central) in respect to tennis coaching and associated or ancillary services at the Tennis Centre. As part of the provision of ancillary services at the Tennis Centre by Tennis

Central, Tennis Central may enter into agreements with

commercial operators. These agreements will be subject to the City's consent, which will not be withheld provided the purpose

is ancillary to the use of the premises as a tennis centre.

1.15 Development plan: The parties acknowledge the City intends to redevelop the Tennis

Centre within the next 24 – 36 months. The development plan will inform which and how many tennis courts are retained at the premises and/or repurposed for alternative sports/recreational use. It is anticipated that the redevelopment works will not

commence prior to 1 July 2021.

2. Subject to final satisfactory negotiations being carried out by the Chief Executive Officer, AUTHORISES the Mayor and Chief Executive Officer to affix the common seal and execute the lease in recommendation 1. above.

COUNCIL DECISION ITEM 12.5

Moved: Cr Topelberg, Seconded: Cr Castle

That the recommendation be adopted.

CARRIED UNANIMOUSLY "EN BLOC" (8-0)

(Cr Wallace was on approved leave of absence for the Meeting.)

Item 12.6 Page 126

12.6 ENABLING MODEL FOR SERVICE DELIVERY AND BEST PRACTICE REGULATION

Attachments: 1. Enabling Approach and Ideas Program J

RECOMMENDATION:

That Council NOTES this report on transitioning to an enabling model for service delivery and best practice regulation, red tape reduction and streamlining local government approval processes.

COUNCIL DECISION ITEM 12.6

Moved: Cr Topelberg, Seconded: Cr Castle

That the recommendation be adopted.

CARRIED UNANIMOUSLY "EN BLOC" (8-0)

(Cr Wallace was on approved leave of absence for the Meeting.)

Item 12.6 Page 127

ORDINARY COUNCIL MEETING MINUTES 28 JULY 2020

ENABLING APPROACH

PROJECTS AND PROGRAMS

Our actions to achieve Council's vision in the Strategic Community Plan and implement the Corporate Business Plan

INVOLVING EVERYONE

Listening and understanding the needs of our community and customers

INNOVATION

Putting ideas into action

IMPROVEMENT

Business planning, maturity modeling and benchmarking to improve our services and customer experience

П

Creating a Smart City through

Technology – Efficiency – Automation – Mobility

SERVICES AND SYSTEMS

Process and system improvements to deliver better outcomes for our community and customers



VINCENT IDEAS PROGRAM

CLEVER | CREATIVE | COURAGEOUS

Services & Systems

IMPROVEMENT

- IT

VINCENT IDEAS PROGRAM

Involving everyone: community & customers

INNOVATION

Projects & Programs

Involvement | Ideas | Improvement | IT | Innovation

Item 12.7 Page 128

12.7 ADVERTISING OF NEW LOCAL GOVERNMENT PROPERTY LOCAL LAW 2020 AND NEW ELECTION SIGNS POLICY

Attachments:

- 1. Draft City of Vincent Local Government Property Local Law 2020 🗓 🖫
- 2. Table of amendments U
- 3. Draft Election Signs Policy U

RECOMMENDATION:

That Council:

- 1. AUTHORISES the Chief Executive Officer to provide statewide and local public notice in accordance with section 3.12 of the *Local Government Act 1995*, for a period of at least 6 weeks, that:
 - 1.1 it is proposed to repeal the <u>City of Vincent Local Government Property Local Law 2008</u> and replace it with the City of Vincent Local Government Property Local Law 2020 at Attachment 1;
 - 1.2 the purpose of repealing the City of Vincent Local Government Property Local Law 2008 and replacing it with the City of Vincent Local Government Property Local Law 2020 is to:
 - 1.2.1 increase the efficiency in the management of signs located on local government property;
 - 1.2.2 provide the City with a discretion to require a permit for the erection or display of an election sign on local government property;
 - 1.2.3 remove provisions regarding animals;
 - 1.2.4 assist with the management and regulation of security deposits and bank guarantees provided by developers constructing on private land;
 - 1.2.5 increase the deterrent for causing damage to local government property or using local government property for a commercial activity without a permit;
 - 1.2.6 increase the efficiency in the management (beautification) of verges;
 - 1.2.7 deter damage or removal of trees on verges, thoroughfares or local government property;
 - 1.2.8 prohibit and effectively deter the use of recording devices within change rooms;
 - 1.2.9 amend the local laws in accordance with prior advice received from the Department of Local Government. Sport and Cultural Industries: and
 - 1.2.10make administrative modifications so that the local law aligns with common practice and the City's current objectives and processes;
 - 1.3 the effect of the repeal and replacement of the City of Vincent Local Government Property Local Law 2008 with the City of Vincent Local Government Property Local Law 2020 is that:
 - 1.3.1 conditions relating to when a sign permit will be required are now provided;
 - 1.3.2 election signs placed on local government property will now be governed by the proposed City of Vincent Election Signs Policy;
 - 1.3.3 provisions relating to animals will be incorporated into the proposed City of Vincent Animals Local Law 2020:
 - 1.3.4 when and how the City may use security deposits or bank guarantees to rectify

Item 12.7 Page 129

damage to local government property is regulated;

- 1.3.5 increased penalties will apply for causing damage to local government property or using local government property for a commercial activity without a permit;
- 1.3.6 the conditions relating to management (beautification) of verges, prescribed in the City's relevant policy, are incorporated in the local law;
- 1.3.7 increased penalties will apply for damage or removal of trees on verges, thoroughfares or local government property;
- 1.3.8 the use of recording devices within change rooms is prohibited and an appropriate penalty is applicable; and
- 1.3.9 amendments are incorporated in the local law in line with the Department of Local Government, Sport and Cultural Industries recommendations;
- 1.3.10 administrative modifications are made to ensure the local law aligns with common practice and the City's current objectives and processes;
- 1.4 copies of the proposed local law are available for inspection at the City's Administration and Civic Centre, Library and Local History Centre and on the City's website; and
- 1.5 submissions on the proposed local law are invited for a period of not less than six weeks after public notice is given;
- 2. NOTES that in accordance with Section 3.12(3)(b) of the *Local Government Act 1995* a copy of the proposed local laws and public notice will be provided to the Minister for Local Government;
- 3. NOTES that any submissions received as a result of the public notice provided as set out in 1. above will be presented to Council for consideration;
- 4. APPROVES the draft Election Signs Policy, at Attachment 3;
- 5. AUTHORISES the Chief Executive Officer to provide local public notice of the new policy in Recommendation 4. above, and invite public comments for a period of at last 21 days; and
- 6. NOTES that at the conclusion of the public notice period any submissions received in relation to Recommendation 5. above will be presented to Council for consideration.

COUNCIL DECISION ITEM 12.7

Moved: Cr Topelberg, Seconded: Cr Castle

That the recommendation be adopted.

CARRIED UNANIMOUSLY "EN BLOC" (8-0)

(Cr Wallace was on approved leave of absence for the Meeting.)

Item 12.7 Page 130

City of Vincent

Local Government Act 1995

Local Government Property Local Law 2020

Local Government Property Local Laws 2020

TABLE OF CONTENTS

1.1 Citation 1.2 Objective 1.3 Commencement 1.4 Repeal 1.5 Application 1.6 Definitions 1.7 Interpretation. 1.8 Fees and Charges Part 2 - Determinations in respect of Local Government Property. 2.1 Determinations as to use of local government property. 2.2 Procedure for making a determination. 2.3 Discretion to erect sign. 2.4 Determination to be compiled with 2.5 Register of determinations 2.6 Amendment or revocation of a determination. 2.7 Activities which may be pursued on specified local government property. 2.9 Signs taken to be determinations. Part 3 - Permits 3.1 Terms used. 3.2 Application of this Part 3. 3.3 Application of Permit. 3.4 Relevant considerations in determining application for permit. 3.5 Decision on application for permit. 3.6 Grounds on which an application may be refused. 3.7 Conditions which may be imposed on a permit. 3.8 Compliance with permit conditions. 3.9 Amendment of permit conditions. 3.10 Eraction of a building. 3.11 Duration of permit. 3.12 Renewal of permit. 3.13 Transfer of permit. 3.14 Production of permit. 3.15 Cancellation of permit. 3.16 Suspension of permit mit. 3.17 Conditions which may be imposed on a permit. 3.18 Campliance with permit conditions. 3.19 Amendment of permit conditions. 3.10 Eraction of a building. 3.11 Duration of permit. 3.12 Renewal of permit. 3.13 Transfer of permit. 3.14 Production of permit. 3.15 Cancellation of permit. 3.16 Suspension of permit mit. 3.17 Cher approvals. 3.18 Activities on local government property or thoroughfares needing a permit. 3.19 Permit required to camp outside a facility. 3.20 Permit required for possession and consumption of liquor. 3.21 Responsibilities of permit holder. 4.2 Only specified gender to use entry of toilet block or change room. 4.3 Proper and adequate clothing. 4.4 Behaviour detrimental to property. 4.5 Taking or injuring any funan or flora 4.6 Behaviour detrimental to property. 4.7 No prohibited drugs or substances.	Clause			Page
1.1 Citation. 1.2 Objective 1.3 Commencement. 1.4 Repeal 1.5 Application. 1.6 Definitions. 1.7 Interpretation. 1.7 Fees and Charges. Part 2 Determinations in respect of Local Government Property. 2.1 Determinations as to use of local government property. 2.2 Procedure for making a determination. 2.3 Discretion to erect sign. 2.4 Determination to be completed with. 2.5 Register of determination. 2.7 Activities which may be prolibited on specified local government property. 2.8 Activities which may be prolibited on specified local government property. 2.9 Signs taken to be determination. 2.7 Activities which may be prolibited on specified local government property. 2.8 Activities which may be prolibited on specified local government property. 2.9 Signs taken to be determinations. 2.1 Terms used. 3.2 Application of this Part 3. 3.3 Application of Premit. 3.4 Relevant considerations in determining application for permit. 3.5 Decision on application for permit. 3.6 Conditions which an application may be refused. 3.7 Conditions which an application may be refused. 3.8 Compliance with permit conditions. 3.9 Amendment of permit conditions. 3.10 Erection of a building. 3.11 Duration of permit. 3.12 Renewal of permit. 3.13 Transfer of permit. 3.14 Production of permit. 3.15 Cancellation of permit. 3.16 Suspension of permit moditions. 3.17 Other approvals. 3.18 Activities on local government property or thoroughfares needing a permit definition. 3.19 Permit required for possession and consumption of liquor. 3.20 Permit required to rop property. 4.1 Personal behaviour. 4.2 Only specified gender to use entry of toliet block or change room. 4.3 Proper and adequate clothing. 4.4 Behaviour on Local Government Property. 4.5 Taking or injuring any fauna or flora. 4.6 Infoxicated persons not to enter local government property. 4.7 No prohibited drugs or substances. 5.8 Definitions. 5.9 Definitions. 5.1 Definitions. 5.1 Definitions. 5.2 Direction of Manager or authorised person to be deserved. 5.3 Responsibilities of permit prope				
1.2 Objective 1.3 Commencement 1.4 Repeal 1.5 Application 1.6 Definitions 1.7 Interpretation. 1.8 Fees and Charges 1.9 Determinations in respect of Local Government Property	Part 1 -	Prelimi	inary	
1.2 Objective 1.3 Commencement 1.4 Repeal 1.5 Application 1.6 Definitions 1.7 Interpretation. 1.8 Fees and Charges 1.9 Determinations in respect of Local Government Property		11	Citation	
1.3 Commencement 1.4 Repeal 1.5 Application 1.6 Definitions 1.7 Interpretation 1.8 Fees and Charges Part 2 Determinations in respect of Local Government Property. 2.1 Determinations as to use of local government property. 2.2 Procedure for making a determination. 2.3 Discretion to erect sign. 2.4 Determination to be compiled with 2.5 Repister of determinations 2.6 Amendment or revocation of a determination. 2.7 Activities which may be prosecuted to a specified local government property. 2.8 Activities which may be prosecuted local government property. 2.9 Signs taken to be determinations. Part 3 - Permits 3.1 Terms used. 3.2 Application of this Part 3. 3.3 Application for Permit. 3.4 Relevant considerations in determining application for permit. 3.5 Decision on application for permit. 3.6 Grounds on which an application may be refused. 3.7 Conditions which may be imposed on a permit. 3.8 Compliance with permit conditions. 3.9 Amendment of permit conditions. 3.10 Erection of a building. 3.11 Duration of permit. 3.12 Renewal of permit. 3.13 Renewal of permit. 3.14 Production of permit. 3.15 Cancellation of permit. 3.16 Suspension of permit. 3.17 Other approvals. 3.18 Activities on local government property or thoroughfares needing a permit. 3.19 Permit required to camp outside a facility. 3.10 Permit required to camp outside a facility. 3.11 Production of permit. 3.12 Permit required to camp outside a facility. 3.13 Permit required to camp outside a facility. 3.14 Permit required to camp outside a facility. 3.15 Permit required to camp outside a facility. 3.16 Permit required to prosessession and consumption of liquor. 3.17 Permit required to camp outside a facility. 4.1 Personal behaviour. 4.2 Permit required to prosessession and consumption of liquor. 3.21 Responsibilities of permit holder in gibts and privileges. 4.5 Taking or injuring any fauna or flora. 4.6 Intoxicated persons not to enter local government property. 4.7 No prohibited drugs or substances. 5.8 Definitions. 5.8 Definitions. 5.9 Definitions.				
1.4 Repeal 1.5 Application 1.6 Definitions 1.7 Interpretation 1.8 Fees and Charges Part 2 Determinations in respect of Local Government Property 2.1 Determinations as to use of local government property 2.2 Procedure for making a determination. 2.3 Discretion to erect sign 2.4 Determination to be compiled with 2.5 Register of determinations 2.6 Amendment or revocation of a determination. 2.7 Activities which may be pursued on specified local government property 2.9 Signs taken to be determinations. Part 3 Permits 3.1 Terms used. 3.2 Application of this Part 3. 3.3 Application of Permit. 3.4 Relevant considerations in determining application for permit. 3.5 Decision on application for permit. 3.6 Grounds on which an application may be refused. 3.7 Conditions which may be imposed on a permit. 3.8 Compliance with permit conditions. 3.9 Amendment of permit conditions. 3.10 Terection of a building. 3.11 Duration of permit. 3.12 Renewal of permit. 3.13 Transfer of permit. 3.14 Production of permit. 3.15 Cancellation of permit. 3.16 Suspension of permit. 3.17 Candition of permit. 3.18 Compliance with permit conditions. 3.19 Permit required for permit. 3.11 Puration of permit. 3.12 Renewal of permit. 3.13 Production of permit. 3.14 Production of permit. 3.15 Cancellation of permit. 3.16 Cancellation of permit. 3.17 Candition of permit. 3.18 Activities on local government property in thoroughfares needing a permit equired for possession and consumption of liquor. 3.19 Permit required for possession and consumption of liquor. 3.20 Permit required for possession and consumption of liquor. 3.21 Responsibilities of permit holder. 4.2 Only specified gender to use entry of toliet block or change room. 4.3 Proper and adequate clothing. 4.4 Behaviour detrimental to property 4.5 Taking or injuring any fauna or flora 4.6 Intoxicated persons not to enter local government property 4.7 No prohibited drugs or substances 4.8 Signs 5.9 Definitions 5.0 Definitions 5.1 Definitions 5.1 Definitions 5.2 Direction of Manager or authorised				
16 Definitions 17 Interpretation 18 Fees and Charges Part 2 Determinations in respect of Local Government Property. 21 Determinations as to use of local government property. 22 Procedure for making a determination. 23 Discretion to erect sign. 24 Determination to be compiled with. 25 Register of determinations. 26 Amendment or revocation of a determination. 27 Activities which may be pursued on specified local government property. 28 Activities which may be prohibited on specified local government property. 29 Signs taken to be determinations. Permits. 31 Terms used. 32 Application of this Part 3. 33 Application for Permit. 34 Relevant considerations in determining application for permit. 35 Decision on application for permit. 36 Grounds on which an application may be refused. 37 Conditions which may be imposed on a permit. 38 Compliance with permit conditions. 39 Amendment of permit conditions. 310 Erection of a building. 311 Transfer of permit. 312 Renewal of permit. 313 Transfer of permit. 314 Renewal of permit. 315 Cancellation of permit. 316 Suspension of permit. 317 Other approvals. 318 Activities on local government property or thoroughfares needing a permit. 319 Permit required to camp outside a facility. 310 Permit required to camp outside a facility. 311 Permit required to camp outside a facility. 312 Responsibilities of permit holder's rights and privileges. 319 Permit required to camp outside a facility. 310 Permit required to camp outside a facility. 311 Permit required to camp outside a facility. 312 Permit required to prosession and consumption of liquor. 313 Permit required for possession and consumption of liquor. 319 Permit required for possession and consumption of liquor. 320 Permit required for possession and consumption of liquor. 321 Responsibilities of permit holder. 322 Definitions. 333 Permit required to camp outside a facility. 344 Behaviour of Local government property. 355 Permit required for possession and consumption of liquor. 365 Permit required for possession and consumption				
1.7 Interpretation 1.8 Fees and Charges Part 2 Determinations in respect of Local Government Property. 2.1 Determinations as to use of local government property. 2.2 Procedure for making a determination. 2.3 Discretion to erect sign. 2.4 Determination to be compiled with. 2.5 Register of determinations. 2.6 Amendment or revocation of a determination. 2.7 Activities which may be pursued on specified local government property. 2.8 Activities which may be pursued on specified local government property. 2.9 Signs taken to be determinations. Part 3 - Permits 3.1 Terms used. 3.2 Application of this Part 3. 3.3 Application of Permit. 3.4 Relevant considerations in determining application for permit. 3.5 Decision on application for permit. 3.6 Gorounds on which an application may be refused. 3.7 Conditions which may be imposed on a permit. 3.8 Compiliance with permit conditions 3.9 Amendment of permit conditions 3.10 Erection of a building. 3.11 Duration of permit. 3.12 Renewal of permit. 3.13 Transfer of permit. 3.14 Production of permit in a permit		1.5	- · · · · · · · · · · · · · · · · · · ·	
Part 2 - Determinations in respect of Local Government Property 2 Determinations as to use of local government property 2 Procedure for making a determination. 2 Discretion to erect sign. 2 Discretion to erect sign. 2 Determination to be compiled with. 2 Register of determinations. 2 Amendment or revocation of a determination. 2 Activities which may be pursued on specified local government property. 2 Activities which may be profibited on specified local government property. 3 Activities which may be profibited on specified local government property. 3 Activities which may be profibited on specified local government property. 3 Activities which may be profibited on specified local government property. 3 Activities which may be profibited on specified local government property. 3 Application for this Part 3 3 Application of this Part 3 3 Application for permit 3 Application for permit Activities which may be imposed on a permit 3 Activities		1.6	Definitions	
Part 2 Determinations in respect of Local Government Property 2.1 Determinations as to use of local government property 2.2 Procedure for making a determination 2.3 Discretion to erect significant of the process o		1.7	Interpretation	
2.1 Determinations as to use of local government property. 2.2 Procedure for making a determination. 2.3 Discretion to erect sign. 2.4 Determination to be compiled with 2.5 Register of determinations. 2.6 Amendment or revocation of a determination. 2.7 Activities which may be pursued on specified local government property. 2.8 Activities which may be prohibited on specified local government property. 2.9 Signs taken to be determinations. Permits		1.8		
2 Procedure for making a determination 2 A Determination to be complied with 2 5 Register of determinations 2 6 Amendment or revocation of a determination 2 7 Activities which may be pursued on specified local government property 2 8 Activities which may be profibited on specified local government property 2 9 Signs taken to be determinations 2 9 Permits 3 1 Terms used 3 2 Application of this Part 3 3 3 Application of this Part 3 3 3 Application of the Permit 3 4 Relevant considerations in determining application for permit 3 5 Decision on application for permit 3 6 Grounds on which an application may be refused 3 7 Conditions which may be imposed on a permit 3 8 Compliance with permit conditions 3 9 Amendment of permit conditions 3 10 Erection of a building 3 11 Duration of permit 3 12 Renewal of permit 3 13 Transfer of permit 3 14 Production of permit 3 15 Cancellation of permit 3 16 Suspension of permit 3 17 Other approvals 3 18 Activities on local government property or thoroughfares needing a permit 3 19 Permit required to camp outside a facility 3 20 Permit required for possession and consumption of liquor 4 Proportion of permit holder 4 Personal behaviour 4 Personal behaviour 4 Personal behaviour 4 Personal behaviour 5 Part 5 - Matters relating to particular local government property 4 Definitions 5 Definitions 5 Definitions 5 Definitions 5 Definitions 5 Definition	Part 2 -	Determ	ninations in respect of Local Government Property	
2.3 Discretion to erect sign. 2.4 Determination to be complied with. 2.5 Register of determinations. 2.6 Amendment or revocation of a determination. 2.7 Activities which may be pursued on specified local government property. 2.8 Activities which may be prohibited on specified local government property. 2.9 Signs taken to be determinations. Part 3 - Permits		2.1	Determinations as to use of local government property	
2.3 Discretion to erect sign. 2.4 Determination to be complied with. 2.5 Register of determinations. 2.6 Amendment or revocation of a determination. 2.7 Activities which may be pursued on specified local government property. 2.8 Activities which may be prohibited on specified local government property. 2.9 Signs taken to be determinations. Part 3 - Permits		2.2	Procedure for making a determination	
2.5 Register of determinations 2.6 Amendment or revocation of a determination. 2.7 Activities which may be pursued on specified local government property. 2.8 Activities which may be pursued on specified local government property. 2.9 Signs taken to be determinations. Part 3 - Permits 3.1 Terms used. 3.2 Application of this Part 3. 3.3 Application of this Part 3. 3.3 Application for Permit. 3.4 Relevant considerations in determining application for permit. 3.5 Decision on application for permit. 3.6 Grounds on which an application may be refused. 3.7 Conditions which may be imposed on a permit. 3.8 Compliance with permit conditions. 3.9 Amendment of permit conditions. 3.10 Erection of a building. 3.11 Duration of permit. 3.12 Renewal of permit. 3.13 Transfer of permit. 3.14 Production of permit. 3.15 Cancellation of permit. 3.16 Suspension of permit holder's rights and privileges. 3.17 Other approvals. 3.18 Activities on local government property or thoroughfares needing a permit and consumption of liquor. 3.19 Permit required to prossession and consumption of liquor. 3.21 Responsibilities of permit holder. 4.1 Personal behaviour. 4.2 Only specified gender to use entry of toilet block or change room. 4.3 Proper and adequate clothing. 4.4 Behaviour on Local Government Property. 4.5 Taking or injuring any fauna or flora. 4.6 Intoxicated persons not to enter local government property. 4.7 No prohibited drugs or substances. 4.8 Signs. Part 5 - Matters relating to particular local government property. 5.1 Definition. 5.2 Direction of Manager or authorised person to be observed. 5.3 Responsibilities of users of a community facility. 5.5 Boal launching. 5.6 Fishing. 5.7 No entry to fenced or closed local government property. 5.8 Definition.		2.3	Discretion to erect sign	
2.6 Amendment or revocation of a determination 2.7 Activities which may be pursued on specified local government property 2.8 Activities which may be prohibited on specified local government property. 2.9 Signs taken to be determinations. Part 3 - Permits 3.1 Terms used 3.2 Application of this Part 3. 3.3 Application for Permit. 3.4 Relevant considerations in determining application for permit. 3.5 Decision on application for permit. 3.6 Grounds on which an application may be refused 3.7 Conditions which may be imposed on a permit. 3.8 Compliance with permit conditions 3.9 Amendment of permit conditions 3.10 Erection of a building 3.11 Duration of permit 3.12 Renewal of permit 3.13 Transfer of permit 3.14 Production of permit 3.15 Cancellation of permit 3.16 Suspension of permit holder's rights and privileges. 3.17 Other approvals 3.18 Activities on local government property or thoroughfares needing a permit required for possession and consumption of liquor 3.21 Responsibilities of permit holder 3.21 Responsibilities of permit holder 4.1 Personal behaviour 4.2 Only specified gender to use entry of toilet block or change room. 4.3 Proper and adequate clothing 4.4 Behaviour on Local Government Property 4.5 Taking or injuring any fauna or flora 4.6 Intoxicated persons not to enter local government property 4.7 No prohibited drugs or substances 5.2 Direction of Manager or authorised person to be observed 5.3 Responsibilities of users of a community facility 5.5 Definition 5.6 Fishing 5.7 No entry to fenced or closed local government property. 5.8 Definition		2.4		
2.7 Activities which may be prolitied on specified local government property 2.8 Activities which may be prohibited on specified local government property. 2.9 Signs taken to be determinations. Part 3 - Permits 3.1 Terms used 3.2 Application of this Part 3 3.3 Application for Permit. 3.4 Relevant considerations in determining application for permit. 3.5 Decision on application for permit. 3.6 Grounds on which an application may be refused 3.7 Conditions which may be imposed on a permit. 3.8 Compliance with permit conditions 3.9 Amendment of permit conditions 3.10 Erection of a building 3.11 Duration of permit 3.12 Renewal of permit 3.13 Transfer of permit 3.14 Production of permit 3.15 Cancellation of permit 3.16 Suspension of permit holder's rights and privileges 3.17 Other approvals 3.18 Activities on local government property or thoroughfares needing a permit 3.19 Permit required to camp outside a facility 3.20 Permit required for possession and consumption of liquor 3.21 Responsibilities of permit holder 4.1 Personal behaviour 4.2 Only specified gender to use entry of toilet block or change room 4.3 Proper and adequate clothing 4.4 Behaviour on Local Government Property 4.5 Taking or injuring any fauna or flora 4.6 Intoxicated persons not to enter local government property 4.7 No prohibited drugs or substances 4.8 Signs Part 5 - Matters relating to particular local government property 5.1 Definition 5.5 Boat launching 5.5 No entry to fenced or closed local government property 5.6 Boat launching 5.7 No entry to fenced or closed local government property		2.5	Register of determinations	
2.8 Activities which may be prohibited on specified local government property. 2.9 Signs taken to be determinations. Part 3 - Permits 3.1 Terms used. 3.2 Application of this Part 3. 3.3 Application for Permit. 3.4 Relevant considerations in determining application for permit. 3.5 Decision on application for permit. 3.6 Grounds on which an application may be refused. 3.7 Conditions which may be imposed on a permit. 3.8 Compliance with permit conditions. 3.9 Amendment of permit conditions. 3.10 Erection of a building. 3.11 Duration of permit. 3.12 Renewal of permit. 3.14 Production of permit. 3.15 Cancellation of permit. 3.16 Suspension of permit. 3.17 Other approvals. 3.18 Activities on local government property or thoroughfares needing a permit. 3.19 Permit required to camp outside a facility. 3.20 Permit required for possession and consumption of liquor. 3.21 Responsibilities of permit floreder. 4.1 Personal behaviour. 4.2 Only specified gender to use entry of toilet block or change room. 4.3 Proper and adequate clothing. 4.4 Behaviour on Local Government Property. 4.5 Taking or injuring any fauna or flora. 4.6 Intoxicated persons not to enter local government property. 4.7 No prohibited drugs or substances. 4.8 Signs. Part 5 - Matters relating to particular local government property. 5.1 Definition. 5.5 Boat launching. 5.7 No entry to fenced or closed local government property. 5.8 Definition.		2.6		
29 Signs taken to be determinations. Part 3 - Permits 3.1 Terms used. 3.2 Application of this Part 3. 3.3 Application for Permit. 3.4 Relevant considerations in determining application for permit. 3.5 Decision on application for permit. 3.6 Grounds on which an application may be imposed on a permit. 3.8 Compliance with permit conditions 3.9 Amendment of permit conditions 3.10 Erection of a building. 3.11 Duration of permit. 3.12 Renewal of permit. 3.13 Transfer of permit. 3.14 Production of permit. 3.15 Cancellation of permit. 3.16 Suspension of permit holder's rights and privileges. 3.17 Other approvals. 3.18 Activities on local government property or thoroughfares needing a permit. 3.19 Permit required to camp outside a facility. 3.20 Permit required for possession and consumption of liquor. 3.21 Responsibilities of permit holder. 4.1 Personal behaviour. 4.2 Only specified gender to use entry of toilet block or change room. 4.3 Proper and adequate clothing. 4.4 Behaviour on Local Government property. 4.5 Taking or injuring any fauna or flora 4.6 Intoxicated persons not to enter local government property. 4.7 No prohibited drugs or substances. 4.8 Signs. Part 5 - Matters relating to particular local government property. 5.1 Definition. 5.2 Direction of Manager or authorised person to be observed. 5.3 Responsibilities of users of a community facility. 5.4 Definition. 5.5 Boat launching. 5.7 No entry to fenced or closed local government property. 5.8 Definition.		2.7		
Part 3 - Permits 3.1 Terms used			Activities which may be prohibited on specified local government property	
3.1 Terms used 3.2 Application of this Part 3 3.3 Application for Permit 3.4 Relevant considerations in determining application for permit. 3.5 Decision on application for permit. 3.6 Grounds on which an application may be refused. 3.7 Conditions which may be imposed on a permit. 3.8 Compliance with permit conditions 3.9 Amendment of permit conditions 3.10 Erection of a building 3.11 Duration of permit 3.12 Renewal of permit. 3.13 Transfer of permit. 3.14 Production of permit. 3.15 Cancellation of permit. 3.16 Suspension of permit holder's rights and privileges. 3.17 Other approvals. 3.18 Activities on local government property or thoroughfares needing a permit. 3.19 Permit required to camp outside a facility. 3.20 Permit required for possession and consumption of liquor 3.21 Responsibilities of permit holder. 4.1 Personal behaviour. 4.2 Only specified gender to use entry of toilet block or change room. 4.3 Proper and adequate clothing. 4.4 Behaviour observable defining and property. 4.5 Taking or injuring any fauna or flora 4.6 Intoxicated persons not to enter local government property. 4.7 No prohibited drugs or substances. 4.8 Signs. Part 5 - Matters relating to particular local government property. 5.1 Definitions. 5.2 Direction of Manager or authorised person to be observed. 5.3 Responsibilities of users of a community facility. 5.4 Definition. 5.5 Boat launching. 5.6 Fishing. 5.7 No entry to fenced or closed local government property. 5.8 Definition.		2.9	Signs taken to be determinations	1
3.2 Application of this Part 3. 3.3 Application for Permit. 3.4 Relevant considerations in determining application for permit. 3.5 Decision on application for permit. 3.6 Grounds on which an application may be refused. 3.7 Conditions which may be imposed on a permit. 3.8 Compliance with permit conditions. 3.9 Amendment of permit conditions. 3.10 Erection of a building. 3.11 Duration of permit. 3.12 Renewal of permit. 3.13 Transfer of permit. 3.14 Production of permit. 3.15 Cancellation of permit. 3.16 Suspension of permit holder's rights and privileges. 3.17 Other approvals. 3.18 Activities on local government property or thoroughfares needing a permit. 3.19 Permit required to camp outside a facility. 3.20 Permit required to camp outside a facility. 3.21 Responsibilities of permit holder. Part 4 - Behaviour on Local Government Property. 4.1 Personal behaviour. 4.2 Only specified gender to use entry of toilet block or change room. 4.3 Proper and adequate clothing. 4.4 Behaviour detrimental to property. 4.5 Taking or injuring any fauna or flora 4.6 Intoxicated persons not to enter local government property. 4.7 No prohibited drugs or substances. 4.8 Signs. Part 5 - Matters relating to particular local government property. 5.1 Definitions. 5.2 Direction of Manager or authorised person to be observed. 5.3 Responsibilities of users of a community facility. 5.5 Boat launching. 5.6 Fishing. 5.7 No entry to fenced or closed local government property. 5.8 Definition.	Part 3 -	Permits	s	1
3.2 Application of this Part 3. 3.3 Application for Permit. 3.4 Relevant considerations in determining application for permit. 3.5 Decision on application for permit. 3.6 Grounds on which an application may be refused. 3.7 Conditions which may be imposed on a permit. 3.8 Compliance with permit conditions. 3.9 Amendment of permit conditions. 3.10 Erection of a building. 3.11 Duration of permit. 3.12 Renewal of permit. 3.13 Transfer of permit. 3.14 Production of permit. 3.15 Cancellation of permit. 3.16 Suspension of permit holder's rights and privileges. 3.17 Other approvals. 3.18 Activities on local government property or thoroughfares needing a permit. 3.19 Permit required to camp outside a facility. 3.20 Permit required to camp outside a facility. 3.21 Responsibilities of permit holder. Part 4 - Behaviour on Local Government Property. 4.1 Personal behaviour. 4.2 Only specified gender to use entry of toilet block or change room. 4.3 Proper and adequate clothing. 4.4 Behaviour detrimental to property. 4.5 Taking or injuring any fauna or flora 4.6 Intoxicated persons not to enter local government property. 4.7 No prohibited drugs or substances. 4.8 Signs. Part 5 - Matters relating to particular local government property. 5.1 Definitions. 5.2 Direction of Manager or authorised person to be observed. 5.3 Responsibilities of users of a community facility. 5.5 Boat launching. 5.6 Fishing. 5.7 No entry to fenced or closed local government property. 5.8 Definition.		3.1	Terms used	1
3.3 Application for Permit 3.4 Relevant considerations in determining application for permit. 3.5 Decision on application for permit. 3.6 Grounds on which an application may be refused. 3.7 Conditions which may be imposed on a permit. 3.8 Compliance with permit conditions. 3.9 Amendment of permit conditions. 3.10 Erection of a building. 3.11 Duration of permit. 3.12 Renewal of permit. 3.13 Transfer of permit. 3.14 Production of permit. 3.15 Cancellation of permit. 3.16 Suspension of permit holder's rights and privileges. 3.17 Other approvals. 3.18 Activities on local government property or thoroughfares needing a permit. 3.19 Permit required to camp outside a facility. 3.20 Permit required for possession and consumption of liquor. 3.21 Responsibilities of permit holder. Part 4 - Behaviour on Local Government Property. 4.1 Personal behaviour. 4.2 Only specified gender to use entry of toilet block or change room. 4.3 Proper and adequate clothing. 4.4 Behaviour on Local Government property. 4.5 Taking or injuring any fauna or flora 4.6 Intoxicated persons not to enter local government property. 4.7 No prohibited drugs or substances 4.8 Signs. Part 5 - Matters relating to particular local government property. 5.1 Definitions. 5.2 Direction of Manager or authorised person to be observed 5.3 Responsibilities of users of a community facility. 5.5 Boat launching. 5.6 Fishing. 5.7 No entry to fenced or closed local government property. 5.8 Definition.		3.2	Application of this Part 3	1
3.5 Decision on application for permit. 3.6 Grounds on which an application may be refused. 3.7 Conditions which may be imposed on a permit. 3.8 Compliance with permit conditions. 3.9 Amendment of permit conditions. 3.10 Erection of a building. 3.11 Duration of permit. 3.12 Renewal of permit. 3.13 Transfer of permit. 3.14 Production of permit. 3.15 Cancellation of permit. 3.16 Suspension of permit holder's rights and privileges. 3.17 Other approvals. 3.18 Activities on local government property or thoroughfares needing a permit. 3.19 Permit required to camp outside a facility. 3.20 Permit required for possession and consumption of liquor. 3.21 Responsibilities of permit holder. Part 4 - Behaviour on Local Government Property. 4.1 Personal behaviour. 4.2 Only specified gender to use entry of toilet block or change room. 4.3 Proper and adequate clothing. 4.4 Behaviour detrimental to property. 4.5 Taking or injuring any fauna or flora 4.6 Intoxicated persons not to enter local government property. 4.7 No prohibited drugs or substances 4.8 Signs. Part 5 - Matters relating to particular local government property. 5.1 Definition. 5.2 Direction of Manager or authorised person to be observed. 5.3 Responsibilities of users of a community facility. 5.4 Definition. 5.5 Boat launching. 5.6 Fishing. 5.7 No entry to fenced or closed local government property. 5.8 Definition.		3.3		
3.5 Decision on application for permit. 3.6 Grounds on which an application may be refused. 3.7 Conditions which may be imposed on a permit. 3.8 Compliance with permit conditions. 3.9 Amendment of permit conditions. 3.10 Erection of a building. 3.11 Duration of permit. 3.12 Renewal of permit. 3.13 Transfer of permit. 3.14 Production of permit. 3.15 Cancellation of permit. 3.16 Suspension of permit holder's rights and privileges. 3.17 Other approvals. 3.18 Activities on local government property or thoroughfares needing a permit. 3.19 Permit required to camp outside a facility. 3.20 Permit required for possession and consumption of liquor. 3.21 Responsibilities of permit holder. Part 4 - Behaviour on Local Government Property. 4.1 Personal behaviour. 4.2 Only specified gender to use entry of toilet block or change room. 4.3 Proper and adequate clothing. 4.4 Behaviour detrimental to property. 4.5 Taking or injuring any fauna or flora 4.6 Intoxicated persons not to enter local government property. 4.7 No prohibited drugs or substances 4.8 Signs. Part 5 - Matters relating to particular local government property. 5.1 Definition. 5.2 Direction of Manager or authorised person to be observed. 5.3 Responsibilities of users of a community facility. 5.4 Definition. 5.5 Boat launching. 5.6 Fishing. 5.7 No entry to fenced or closed local government property. 5.8 Definition.		3.4	Relevant considerations in determining application for permit	
3.7 Conditions which may be imposed on a permit. 3.8 Compliance with permit conditions 3.9 Amendment of permit conditions 3.10 Erection of a building 3.11 Duration of permit 3.12 Renewal of permit. 3.13 Transfer of permit. 3.14 Production of permit. 3.15 Cancellation of permit. 3.16 Suspension of permit holder's rights and privileges. 3.17 Other approvals. 3.18 Activities on local government property or thoroughfares needing a permit along permit required to camp outside a facility. 3.20 Permit required for possession and consumption of liquor 3.21 Responsibilities of permit holder. Part 4 - Behaviour on Local Government Property. 4.1 Personal behaviour. 4.2 Only specified gender to use entry of toilet block or change room. 4.3 Proper and adequate clothing. 4.4 Behaviour detrimental to property. 4.5 Taking or injuring any fauna or flora 4.6 Intoxicated persons not to enter local government property. 4.7 No prohibited drugs or substances 4.8 Signs. Part 5 - Matters relating to particular local government property. 5.1 Definitions 5.2 Direction of Manager or authorised person to be observed 5.3 Responsibilities of users of a community facility. 5.5 Boat launching 5.6 Fishing 5.7 No entry to fenced or closed local government property. 5.8 Definition		3.5	Decision on application for permit	
3.8 Compliance with permit conditions 3.9 Amendment of permit conditions 3.10 Erection of a building 3.11 Duration of permit 3.12 Renewal of permit 3.13 Transfer of permit 3.14 Production of permit 3.15 Cancellation of permit 3.16 Suspension of permit holder's rights and privileges 3.17 Other approvals 3.18 Activities on local government property or thoroughfares needing a permit 3.19 Permit required to camp outside a facility. 3.20 Permit required for possession and consumption of liquor 3.21 Responsibilities of permit holder Part 4 - Behaviour on Local Government Property. 4.1 Personal behaviour 4.2 Only specified gender to use entry of toilet block or change room. 4.3 Proper and adequate clothing. 4.4 Behaviour detrimental to property. 4.5 Taking or injuring any fauna or flora 4.6 Intoxicated persons not to enter local government property 4.7 No prohibited drugs or substances 4.8 Signs. Part 5 - Matters relating to particular local government property 5.1 Definitions 5.2 Direction of Manager or authorised person to be observed 5.3 Responsibilities of users of a community facility 5.5 Boat launching 5.6 Fishing 5.7 No entry to fenced or closed local government property. 5.8 Definition		3.6	Grounds on which an application may be refused	
3.8 Compliance with permit conditions 3.9 Amendment of permit conditions 3.10 Erection of a building 3.11 Duration of permit 3.12 Renewal of permit 3.13 Transfer of permit 3.14 Production of permit 3.15 Cancellation of permit 3.16 Suspension of permit holder's rights and privileges 3.17 Other approvals 3.18 Activities on local government property or thoroughfares needing a permit 3.19 Permit required to camp outside a facility. 3.20 Permit required for possession and consumption of liquor 3.21 Responsibilities of permit holder Part 4 - Behaviour on Local Government Property. 4.1 Personal behaviour 4.2 Only specified gender to use entry of toilet block or change room. 4.3 Proper and adequate clothing. 4.4 Behaviour detrimental to property. 4.5 Taking or injuring any fauna or flora 4.6 Intoxicated persons not to enter local government property 4.7 No prohibited drugs or substances 4.8 Signs. Part 5 - Matters relating to particular local government property 5.1 Definitions 5.2 Direction of Manager or authorised person to be observed 5.3 Responsibilities of users of a community facility 5.5 Boat launching 5.6 Fishing 5.7 No entry to fenced or closed local government property. 5.8 Definition		3.7		
3.10 Erection of a building 3.11 Duration of permit 3.12 Renewal of permit 3.13 Transfer of permit 3.14 Production of permit 3.15 Cancellation of permit 3.16 Suspension of permit holder's rights and privileges 3.17 Other approvals 3.18 Activities on local government property or thoroughfares needing a permit 3.19 Permit required to camp outside a facility 3.20 Permit required for possession and consumption of liquor 3.21 Responsibilities of permit holder Part 4 - Behaviour on Local Government Property 4.1 Personal behaviour 4.2 Only specified gender to use entry of toilet block or change room 4.3 Proper and adequate clothing 4.4 Behaviour detrimental to property 4.5 Taking or injuring any fauna or flora 4.6 Intoxicated persons not to enter local government property 4.7 No prohibited drugs or substances 4.8 Signs. Part 5 - Matters relating to particular local government property 5.1 Definitions 5.2 Direction of Manager or authorised person to be observed 5.3 Responsibilities of users of a community facility 5.5 Boat launching 5.6 Fishing 5.7 No entry to fenced or closed local government property 5.8 Definition.		3.8	Compliance with permit conditions	1
3.11 Duration of permit 3.12 Renewal of permit 3.13 Transfer of permit 3.14 Production of permit 3.15 Cancellation of permit 3.16 Suspension of permit holder's rights and privileges 3.17 Other approvals 3.18 Activities on local government property or thoroughfares needing a permit 3.19 Permit required to camp outside a facility 3.20 Permit required for possession and consumption of liquor 3.21 Responsibilities of permit holder. Part 4 - Behaviour on Local Government Property 4.1 Personal behaviour 4.2 Only specified gender to use entry of toilet block or change room 4.3 Proper and adequate clothing 4.4 Behaviour detrimental to property. 4.5 Taking or injuring any fauna or flora 4.6 Intoxicated persons not to enter local government property 4.7 No prohibited drugs or substances 4.8 Signs. Part 5 - Matters relating to particular local government property 5.1 Definitions 5.2 Direction of Manager or authorised person to be observed 5.3 Responsibilities of users of a community facility 5.4 Definition 5.5 Boat launching 5.6 Fishing 5.7 No entry to fenced or closed local government property 5.8 Definition.		3.9	Amendment of permit conditions	
3.12 Renewal of permit 3.13 Transfer of permit 3.14 Production of permit 3.15 Cancellation of permit 3.16 Suspension of permit holder's rights and privileges 3.17 Other approvals 3.18 Activities on local government property or thoroughfares needing a permit 3.19 Permit required to camp outside a facility 3.20 Permit required for possession and consumption of liquor 3.21 Responsibilities of permit holder. Part 4 - Behaviour on Local Government Property 4.1 Personal behaviour 4.2 Only specified gender to use entry of toilet block or change room. 4.3 Proper and adequate clothing. 4.4 Behaviour detrimental to property. 4.5 Taking or injuring any fauna or flora 4.6 Intoxicated persons not to enter local government property 4.7 No prohibited drugs or substances 4.8 Signs. Part 5 - Matters relating to particular local government property 5.1 Definitions 5.2 Direction of Manager or authorised person to be observed 5.3 Responsibilities of users of a community facility 5.5 Boat launching 5.6 Fishing 5.7 No entry to fenced or closed local government property 5.8 Definition.		3.10	Erection of a building	1
3.13 Transfer of permit 3.14 Production of permit 3.15 Cancellation of permit 3.16 Suspension of permit holder's rights and privileges 3.17 Other approvals 3.18 Activities on local government property or thoroughfares needing a permit 3.19 Permit required to camp outside a facility. 3.20 Permit required for possession and consumption of liquor 3.21 Responsibilities of permit holder. Part 4 - Behaviour on Local Government Property. 4.1 Personal behaviour 4.2 Only specified gender to use entry of toilet block or change room. 4.3 Proper and adequate clothing. 4.4 Behaviour detrimental to property. 4.5 Taking or injuring any fauna or flora 4.6 Intoxicated persons not to enter local government property 4.7 No prohibited drugs or substances 4.8 Signs. Part 5 - Matters relating to particular local government property 5.1 Definitions 5.2 Direction of Manager or authorised person to be observed 5.3 Responsibilities of users of a community facility 5.5 Boat launching 5.6 Fishing 5.7 No entry to fenced or closed local government property 5.8 Definition.		3.11		
3.14 Production of permit 3.15 Cancellation of permit 3.16 Suspension of permit holder's rights and privileges 3.17 Other approvals 3.18 Activities on local government property or thoroughfares needing a permit 3.19 Permit required to camp outside a facility 3.20 Permit required for possession and consumption of liquor 3.21 Responsibilities of permit holder Part 4 - Behaviour on Local Government Property 4.1 Personal behaviour 4.2 Only specified gender to use entry of toilet block or change room 4.3 Proper and adequate clothing 4.4 Behaviour detrimental to property 4.5 Taking or injuring any fauna or flora 4.6 Intoxicated persons not to enter local government property 4.7 No prohibited drugs or substances 4.8 Signs Part 5 - Matters relating to particular local government property 5.1 Definitions 5.2 Direction of Manager or authorised person to be observed 5.3 Responsibilities of users of a community facility 5.4 Definition 5.5 Boat launching 5.6 Fishing 5.7 No entry to fenced or closed local government property.		3.12	Renewal of permit	1
3.15 Cancellation of permit 3.16 Suspension of permit holder's rights and privileges. 3.17 Other approvals. 3.18 Activities on local government property or thoroughfares needing a permit 3.19 Permit required to camp outside a facility. 3.20 Permit required for possession and consumption of liquor. 3.21 Responsibilities of permit holder. Part 4 - Behaviour on Local Government Property. 4.1 Personal behaviour. 4.2 Only specified gender to use entry of toilet block or change room. 4.3 Proper and adequate clothing. 4.4 Behaviour detrimental to property. 4.5 Taking or injuring any fauna or flora 4.6 Intoxicated persons not to enter local government property. 4.7 No prohibited drugs or substances 4.8 Signs. Part 5 - Matters relating to particular local government property. 5.1 Definitions 5.2 Direction of Manager or authorised person to be observed 5.3 Responsibilities of users of a community facility. 5.5 Boat launching. 5.6 Fishing. 5.7 No entry to fenced or closed local government property. 5.8 Definition.		3.13	Transfer of permit	1
3.16 Suspension of permit holder's rights and privileges 3.17 Other approvals 3.18 Activities on local government property or thoroughfares needing a permit 3.19 Permit required to camp outside a facility 3.20 Permit required for possession and consumption of liquor 3.21 Responsibilities of permit holder. Part 4 - Behaviour on Local Government Property. 4.1 Personal behaviour 4.2 Only specified gender to use entry of toilet block or change room. 4.3 Proper and adequate clothing. 4.4 Behaviour detrimental to property. 4.5 Taking or injuring any fauna or flora 4.6 Intoxicated persons not to enter local government property 4.7 No prohibited drugs or substances 4.8 Signs. Part 5 - Matters relating to particular local government property 5.1 Definitions 5.2 Direction of Manager or authorised person to be observed 5.3 Responsibilities of users of a community facility 5.4 Definition. 5.5 Boat launching 5.6 Fishing 5.7 No entry to fenced or closed local government property. 5.8 Definition.			Production of permit	1
3.17 Other approvals 3.18 Activities on local government property or thoroughfares needing a permit 3.19 Permit required to camp outside a facility 3.20 Permit required for possession and consumption of liquor 3.21 Responsibilities of permit holder. Part 4 - Behaviour on Local Government Property			Cancellation of permit	
3.18 Activities on local government property or thoroughfares needing a permit 3.19 Permit required to camp outside a facility 3.20 Permit required for possession and consumption of liquor 3.21 Responsibilities of permit holder. Part 4 - Behaviour on Local Government Property			Suspension of permit holder's rights and privileges	1
3.19 Permit required to camp outside a facility 3.20 Permit required for possession and consumption of liquor 3.21 Responsibilities of permit holder			Other approvals	
3.20 Permit required for possession and consumption of liquor 3.21 Responsibilities of permit holder. Part 4 - Behaviour on Local Government Property				
3.21 Responsibilities of permit holder. Part 4 - Behaviour on Local Government Property			Permit required to camp outside a facility	
Part 4 - Behaviour on Local Government Property				
4.1 Personal behaviour 4.2 Only specified gender to use entry of toilet block or change room. 4.3 Proper and adequate clothing 4.4 Behaviour detrimental to property. 4.5 Taking or injuring any fauna or flora 4.6 Intoxicated persons not to enter local government property 4.7 No prohibited drugs or substances 4.8 Signs. Part 5 - Matters relating to particular local government property 5.1 Definitions 5.2 Direction of Manager or authorised person to be observed 5.3 Responsibilities of users of a community facility 5.4 Definition 5.5 Boat launching 5.6 Fishing 5.7 No entry to fenced or closed local government property. 5.8 Definition.			·	
4.2 Only specified gender to use entry of toilet block or change room. 4.3 Proper and adequate clothing 4.4 Behaviour detrimental to property. 4.5 Taking or injuring any fauna or flora 4.6 Intoxicated persons not to enter local government property 4.7 No prohibited drugs or substances 4.8 Signs. Part 5 - Matters relating to particular local government property 5.1 Definitions 5.2 Direction of Manager or authorised person to be observed 5.3 Responsibilities of users of a community facility 5.4 Definition 5.5 Boat launching 5.6 Fishing 5.7 No entry to fenced or closed local government property. 5.8 Definition	Part 4 -	Behavi	* *	
4.3 Proper and adequate clothing. 4.4 Behaviour detrimental to property. 4.5 Taking or injuring any fauna or flora. 4.6 Intoxicated persons not to enter local government property. 4.7 No prohibited drugs or substances. 4.8 Signs		4.1	Personal behaviour	1
4.4 Behaviour detrimental to property. 4.5 Taking or injuring any fauna or flora 4.6 Intoxicated persons not to enter local government property 4.7 No prohibited drugs or substances 4.8 Signs. Part 5 - Matters relating to particular local government property. 5.1 Definitions. 5.2 Direction of Manager or authorised person to be observed 5.3 Responsibilities of users of a community facility. 5.4 Definition. 5.5 Boat launching. 5.6 Fishing. 5.7 No entry to fenced or closed local government property. 5.8 Definition.		4.2		
4.5 Taking or injuring any fauna or flora 4.6 Intoxicated persons not to enter local government property 4.7 No prohibited drugs or substances 4.8 Signs. Part 5 - Matters relating to particular local government property 5.1 Definitions 5.2 Direction of Manager or authorised person to be observed 5.3 Responsibilities of users of a community facility 5.4 Definition. 5.5 Boat launching 5.6 Fishing 5.7 No entry to fenced or closed local government property. 5.8 Definition.		4.3		
4.6 Intoxicated persons not to enter local government property 4.7 No prohibited drugs or substances 4.8 Signs Part 5 - Matters relating to particular local government property 5.1 Definitions 5.2 Direction of Manager or authorised person to be observed 5.3 Responsibilities of users of a community facility 5.4 Definition 5.5 Boat launching 5.6 Fishing 5.7 No entry to fenced or closed local government property 5.8 Definition				
4.7 No prohibited drugs or substances 4.8 Signs. Part 5 - Matters relating to particular local government property. 5.1 Definitions. 5.2 Direction of Manager or authorised person to be observed. 5.3 Responsibilities of users of a community facility. 5.4 Definition. 5.5 Boat launching. 5.6 Fishing. 5.7 No entry to fenced or closed local government property. 5.8 Definition.		4.5	Taking or injuring any fauna or flora	2
4.8 Signs		4.6	Intoxicated persons not to enter local government property	2
Part 5 - Matters relating to particular local government property 5.1 Definitions 5.2 Direction of Manager or authorised person to be observed 5.3 Responsibilities of users of a community facility 5.4 Definition 5.5 Boat launching 5.6 Fishing 5.7 No entry to fenced or closed local government property 5.8 Definition		4.7	No prohibited drugs or substances	
5.1 Definitions 5.2 Direction of Manager or authorised person to be observed 5.3 Responsibilities of users of a community facility 5.4 Definition 5.5 Boat launching 5.6 Fishing 5.7 No entry to fenced or closed local government property. 5.8 Definition		4.8	Signs	
5.2 Direction of Manager or authorised person to be observed 5.3 Responsibilities of users of a community facility 5.4 Definition 5.5 Boat launching 5.6 Fishing 5.7 No entry to fenced or closed local government property 5.8 Definition	Part 5 -	Matters		
5.2 Direction of Manager or authorised person to be observed 5.3 Responsibilities of users of a community facility 5.4 Definition 5.5 Boat launching 5.6 Fishing 5.7 No entry to fenced or closed local government property 5.8 Definition			Definitions	2
5.3 Responsibilities of users of a community facility		5.2	Direction of Manager or authorised person to be observed	2
5.4 Definition				
5.6 Fishing		5.4		
5.7 No entry to fenced or closed local government property		5.5	Boat launching	2
5.8 Definition			Fishing	2
5.8 Definition				
5.9 Siting and design of air conditioning units			Definition	2
		5.9	Siting and design of air conditioning units	

1

TABLE OF CONTENTS

Clause		Page
	5.10 Definitions	9
	5.11 Approval to erect or maintain an awning, balcony or verandah	2
	5.12 Dimensions of awnings, balconies and verandahs	2
	5.13 Design of awnings, balconies and verandahs	
	5.14 Maintenance and public safety	
	5.15 Permanent structures within a thoroughfare or road reserve	
Don't C		
Part 6 -	Signs	
	6.1 Definitions	
	6.2 Advertising signs	
	6.3 Portable direction signs	2
	6.4 Location, maintenance and design of an advertising sign or portable direction sign	
	6.5 Matters to be considered in determining application for a sign permit	2
	6.6 Conditions on sign permits	
	6.7 Obligations of permit holder	
	6.8 Election signs.	
	6.9 Safety of persons	
	6.10 Removal of sign for works.	
	6.11 Removal of sign which does not comply	
	6.12 Unlawful placement of signs	
Part 7 -	Obstructing Shopping Trolleys	
	7.1 Definitions	
	7.2 Name of owner of shopping trolley	
	7.3 Shopping trolleys in public places	2
Part 8 -	Bank Guarantee or Security Deposit	3
	8.1 Definitions	3
	8.2 Security for restoration and reinstatement	
	8.3 Restoration or reinstatement of local government property	3
	8.4 Obligation to provide bank guarantee or security deposit	
Part 9 -	Works on or affecting a thoroughfare	3
	9.1 No damage to thoroughfare	
	9.2 Footpath, verge and street tree protection	
	9.3 Liability for damage to thoroughfare	
	9.4 Definitions	
	9.5 Verge treatment	
	9.6 Maintenance of verge treatments	3
	9.7 Permitted landscaping features	
	9.8 Damage to local government property	
	9.9 Removal of verge treatments	
	9.10 Enforcement	3
	9.11 Public works on verges	3
	9.12 Contribution towards construction of standard vehicle crossings	
	9.13 Temporary vehicle crossings	3
	9.14 Removal of redundant vehicles crossings	3
Part 10 -	Activities on thoroughfares and local government property	3
	10.1 General prohibitions	
	10.2 Activities allowed with a permit	
Part 11 -	Notices of breach	3
	11.1 Offence to fail to comply with Notice	3
	11.2 Local government may undertake requirements of Notice	
	11.3 Notice to remove, redirect or repair sprinkler	
	11.4 Hazardous plants	
	11.5 Notice to repair damage to thoroughfare	
	11.6 Notice to remove thin unlawfully placed on thoroughfare	
Part 12 -	Objections and review	
12		
	,	
Part 13 -	Miscellaneous	4

ii

TABLE OF CONTENTS

Clause			Page
	13.1	Authorised person to be obeyed	40
	13.2	Persons may be refused admission or directed to leave local government property or a community facility	40
	13.3	Liability for damage to local government property	
	13.4	Public liability insurance policy	
	13.5	Payment of application fees	
	13.6	No unauthorised entry to function	41
Part 14 -	Offence	s	42
	14.1	Offences and general penalties	42
	14.2	Prescribed offences	42
	14.3	Infringement notices and infringement withdrawal notices	
	14.4	Evidence of a determination	

iii

LOCAL GOVERNMENT ACT 1995

CITY OF VINCENT

LOCAL GOVERNMENT PROPERTY LOCAL LAW 2020

Under the powers conferred by the Local Government Act 1995 and under all other powers enabling it, the Council of the City of Vincent resolved on (date) to make the following local law.

Part 1 - Preliminary

1.1 Citation

This local law may be cited as the City of Vincent Local Government Property Local Law 2020.

1.2 Objective

- (1) The objective of this local law is to provide for the regulation, control and management of activities and facilities on local government property, thoroughfares and public places within the district
- (2) The effect of this local law is to establish the requirements with which any person using or being on local government property, thoroughfares and public places within the district must comply.

1.3 Commencement

This local law comes into operation 14 days after the date of its publication in the Government Gazette.

1.4 Repeal

The following local laws adopted by the City of Vincent:

- Local Government Property Local Law 2008, published in the Government Gazette on 15 April 2008;
- (b) Local Government Property Amendment Local Law 2008, published in the Government Gazette on 7 October 2008;
- (c) Local Government Property Amendment Local Law 2009, published in the Government Gazette on 27 February 2009; and
- (d) Local Government Property Local Law No.1, 2013, published in the Government Gazette on 21 May 2013,

are repealed on the day this local law comes into operation.

1.5 Application

- This local law applies throughout the district.
- (2) Unless otherwise provided for in this local law, the local government may -
 - (a) hire local government property to any person; or
 - (b) enter into an agreement with any person regarding the use and/or occupation of any local government property.

1

1.6 Definitions

In this local law unless the context requires otherwise -

- (1) Act means the Local Government Act 1995;
- (2) applicant means a person who applies to the local government to use local government property, in accordance with this local law;
- (3) authorised person means a person authorised by the local government under section 9.10 of the Act to perform any of the functions of an authorised person under this local law;
- (4) boat means any ship, structure or vessel, capable of being used in navigation by water, however propelled or moved, and includes a jet ski or dinghy;
- (5) carriageway means the bitumen or paved portion of a thoroughfare used or intended for use by vehicles;
- (6) CEO means the Chief Executive Officer of the local government;
- (7) change room means the room or area designated as a change room, bathroom or toilet in a public place such as a pool premises;
- (8) commencement day means the day on which this local law comes into operation;
- (9) community facility means a facility being local government property operated for the benefit of the public, and includes a hall, public swimming pool, library, leisure centre, recreation centre, child care centre, child health clinic, aged persons centre and the like;
- (10) Council means the Council, from time to time, of the local government;
- (11) decency means wearing of proper and adequate clothing for the occasion, so as to prevent indecent exposure;
- (12) determination means a determination made under clause 2.1;
- (13) district means the district of the local government;
- (14) drone means a powered aerial vehicle that does not carry a human operator and is piloted remotely;
- (15) face of kerb means the side of the kerb adjacent to the carriageway;
- (16) fence means any artificially created barrier whether temporary or permanent including post and rails, chain, metal, wire or pipe;
- (17) firework means a device such as a Catherine wheel, a roman candle, a rocket or the like, in which combustible materials are ignited and produce coloured smoke, flames and (sometimes) an explosion or loud noise and fireworks display means a show of a number of fireworks set off over a pre-arranged period;
- (18) **fishing** means to use any line, lure, rod, pot or other method for the purpose of catching marine life:
- (19) footpath means a path set aside for use by pedestrians and cyclists that is on or runs through a road reserve, park, reserve or thoroughfare, and includes all that part of a thoroughfare lying between the edge of the carriageway and the property boundary nearest to that edge on the same side of the thoroughfare;
- (20) function means an event or activity characterised by all or any of the following -
 - (a) formal organisation and preparation;
 - (b) its occurrence is generally advertised or notified in writing to particular persons;
 - (c) organised by or on behalf of a club;

2

- (d) payment of a fee to attend it; and
- (e) systematic recurrence in relation to the day, time and place,
- (21) indecent exposure means the revealing to view of those parts of the body, especially the genitals, which by law and convention should be covered by clothing under the given circumstances;
- (22) **garden** means a verge or other area within a local government property that is planted, developed or treated, otherwise than as a lawn, with one or more plants;
- (23) kerb means the edge of a carriageway;
- (24) landscaping feature means any:
 - (a) raised garden beds;
 - (b) rocks, stones or logs;
 - (c) compacted crushed gravel pathways;
 - (d) paved pathways or bin stand areas;
 - (e) seating or benches; and/or
 - (f) decorations and lighting installed within a garden or verge;
- (25) lawn means a verge or other area within a local government property which is planted only with grass, or with a similar plant, but will include any other plant provided that it has been planted by the local government such as a tree;
- (26) *liquor* has the same meaning as is given to it in section 3 of the *Liquor Control Act 1988* from time to time:

liquor means —

- (a) a substance intended for human consumption which at 20° Celsius contains more than 1.15% ethanol by volume, or such other proportion as is prescribed; and
- (b) any other substance prescribed as being liquor for the purposes of this Act; and
- (c) any thing that, for the purposes of sale, is held out to be such a substance;

Liquor Control Act 1988 - section 3.

- (27) local government means the City of Vincent;
- (28) local government property means anything except a thoroughfare
 - (a) which is owned or leased by the local government;
 - (b) of which the local government is the management body under the Land Administration Act 1997; or
 - (c) which is an "otherwise unvested facility" within the district as defined in section 3.53 of
- (29) local public notice has the same meaning as is given to it in section 1.7(1) of the Act from time to time:
 - (1) Where under this Act local public notice of a matter is required to be given, a notice of the matter $\,$ is to be -
 - (a) published in a newspaper circulating generally throughout the district; and
 - (b) exhibited to the public on a notice board at the local government's offices; and

3

(c) exhibited to the public on a notice board at every local government library in the district.

Local Government Act 1995 - section 1.7(1)

(30) lot means a defined portion of land in accordance with the meaning given to it in section 4(1) of the Planning and Development Act 2005 from time to time;

lot means a defined portion of land -

- depicted on a plan or diagram available from, or deposited with, the Authority and for which a separate Crown grant or certificate of title has been or can be issued; or
- depicted on a diagram or plan of survey of a subdivision approved by the Commission; or
- (c) which is the whole of the land the subject of
 - (i) a Crown grant issued under the Land Act 1933 2; or
 - (ii) a certificate of title registered under the Transfer of Land Act 1893; or
 - (iii) a survey into a location or lot under section 27(2) of the Land Administration Act 1997 or a certificate of Crown land title the subject of such a survey; or
 - (iv) a part-lot shown on a diagram or plan of survey of a subdivision deposited with the Authority; or
 - (v) a conveyance registered under the Registration of Deeds Act 1856,

but does not include a lot in relation to a strata scheme, a lot in relation to a survey-strata scheme, or a lot shown as common property on a survey-strata plan, as those terms are defined in the Strata Titles Act 1985.

Planning and Development Act 2005 - section 4(1)

- (31) Manager means the person for the time being employed by the local government to control and manage a community facility or other facility which is local government property and includes the person's assistant or deputy;
- (32) Notice means a written notice (in any form, including electronic) issued by the local government or an authorised person under these local laws;
- (33) nuisance means any activity, thing, condition, circumstance or state of affairs caused or contributed to by a person which:
 - (a) is injurious or dangerous to the health of another person of normal susceptibility; or
 - (b) which has a disturbing effect on the state of the physical, mental or social well-being of another person of normal susceptibility;
- (34) permit means written confirmation from the local government of an applicant's right to use local government property in accordance with this local law and may include electronic confirmation and/or a reference number;
- (35) permit holder means a person who holds a valid permit;
- (36) person means a natural person, body corporate (as defined in the Corporations Act 2001 (Cth)) or other legal entity such as an incorporated association, government or government agency but does not include the local government;
- (37) premises means a building, stadium or structure which is located on local government property, but excludes an open public space such as a park or a playing field;

4

- (38) private property means any real property, parcel of land or lot that has a separate certificate of title, which is in private ownership or the subject of a lease or agreement with a person enabling its use for private purposes and includes any building or structure thereon;
- (39) publication date means, where local public notice is required to be given of a matter under this local law, the date on which notice of the matter is published in a newspaper circulating generally throughout the district;
- (40) public place means any thoroughfare or place which the public are allowed to use, whether the thoroughfare or place is or is not on private property and includes parklands, squares, reserves, beaches and other lands set apart for the use and enjoyment of the public, including local government property, but does not include a building or structure on private property from which trading is lawfully conducted;
- (41) Regulations means the Local Government (Functions and General) Regulations 1996;
- (42) Relevant Authority:
 - (a) any government or government authority in any jurisdiction, whether federal, state, territorial or local (including the Western Australian Planning Commission);
 - (b) any provider of public utility services, whether statutory or not; and
 - any other person, authority, instrumentality or body having jurisdiction, rights, powers, duties or responsibilities over the affected land or any part of them;
- (43) *sign* includes a notice, flag, mark, structure or device on which may be shown words, numbers, expressions or symbols;
- (44) street tree means a tree in a thoroughfare;
- (45) thoroughfare has the same meaning as defined in section 1.4 of the Act, from time to time, and includes a footpath that is local government property;

thoroughfare means a road or other thoroughfare and includes structures or other things appurtenant to the thoroughfare that are within its limits, and nothing is prevented from being a thoroughfare only because it is not open at each end.

Local Government Act 1995 - section 1.4

- (46) trading means selling or hiring, or offering for sale or hire, goods or services, and includes displaying goods for the purpose of:
 - (a) offering them for sale or hire;
 - (b) inviting offers for their sale or hire;
 - (c) soliciting orders for them; or
 - (d) carrying out any other transaction in relation to them;
 - (e)
- (47) valid in relation to a permit issued under this local law means current, with all relevant conditions met and for which all the associated fees have been paid in full;
- (48) vehicle includes -
 - (a) every conveyance and object capable of being propelled or drawn on wheels, tracks or by any means;
 - (b) an animal being ridden or driven; and
 - (c) a vehicle described or prescribed by the Road Traffic (Vehicles) Act 2014;

5

but excludes a -

- (d) wheel-chair or any device designed for use by physically impaired persons on a footpath;
- (e) pram, stroller or similar device;
- (f) wheeled recreational device, wheeled toy or a scooter used by a person aged under 12 years; and
- (g) train, boat or aircraft;
- (49) verge means that part of a thoroughfare between the carriageway and the land which abuts the thoroughfare, but does not include any footpath or kerb; and
- (50) wheeled recreational device means a wheeled device built to transport a person (whether propelled by human power, electricity, motor or gravity) including:
 - (a) a bicycle or unicycle;
 - (b) in-line skates, roller-stakes, a skateboard or similar device; and
 - (c) a scooter being used by a person aged 12 years or older.

1.7 Interpretation

In this local law unless the context requires otherwise a reference to local government property includes a reference to any part of that local government property.

1.8 Fees and Charges

All fees and charges applicable under this local law shall be determined by the local government from time to time in accordance with sections 6.16 to 6.19 of the Act and will be specified in the local government's Schedule of Fees & Charges as amended from time to time.

Part 2 - Determinations in respect of Local Government Property

Division 1 - Determinations

2.1 Determinations as to use of local government property

- (1) The local government may make a determination in accordance with clause 2.2-
 - (a) setting aside specified local government property for the pursuit of all or any of the activities referred to in clause 2.7;
 - (b) prohibiting a person from pursuing all or any of the activities referred to in clause 2.8 on specified local government property;
 - (c) as to the matters in clauses 2.7(2) and 2.8(2); and
 - (d) as to any matter ancillary or necessary to give effect to a determination.
- (2) The determinations in Schedule 2
 - (a) are to be taken to have been made in accordance with clause 2.2;
 - (b) may be amended or revoked in accordance with clause 2.6; and
 - (c) have effect on the commencement day.

2.2 Procedure for making a determination

- (1) The local government is to give local public notice of its intention to make a determination.
- (2) The local public notice referred to in subclause (1) is to state that -
 - (a) the local government intends to make a determination, the purpose and effect of which is summarised in the notice;
 - a copy of the proposed determination may be inspected and obtained from the offices of the local government; and
 - (c) submissions in writing about the proposed determination may be lodged with the local government within 21 days after the publication date.
- (3) If no submissions are received in accordance with subclause (2)(c), the Council is to decide to -
 - give local public notice that the proposed determination has effect as a determination on and from the publication date;
 - (b) amend the proposed determination, in which case subclause (5) will apply; or
 - (c) not continue with the proposed determination.
- (4) If submissions are received in accordance with subclause (2)(c), the Council is to -
 - (a) consider those submissions; and
 - (b) decide -
 - (i) whether or not to amend the proposed determination; or
 - (ii) not to continue with the proposed determination.
- (5) If the Council decides to amend the proposed determination, it is to give local public notice –

7

- (a) of the effect of the amendments; and
- (b) that the proposed determination has effect as a determination on and from the publication date.
- (6) If the Council decides not to amend the proposed determination, it is to give local public notice that the proposed determination has effect as a determination on and from the publication date.
- (7) A proposed determination is to have effect as a determination on and from the publication date of the local public notice referred to in subclauses (3), (5) and (6).
- (8) A decision under subclause (3) or (4) is not to be delegated by the Council.

2.3 Discretion to erect sign

The local government may erect a sign on any local government property to give notice of the effect of a determination which applies to that property.

2.4 Determination to be complied with

A person must comply with a determination.

2.5 Register of determinations

- (1) The local government is to keep a register of determinations made under clause 2.1, and of any amendments to or revocations of determinations made under clause 2.6.
- (2) Sections 5.94 and 5.95 of the Act are to apply to the register referred to in subclause (1) and for that purpose the register is to be taken to be information within section 5.94(u)(i) of the Act.

2.6 Amendment or revocation of a determination

- (1) The Council may amend or revoke a determination.
- (2) The provisions of clause 2.2 are to apply to an amendment of a determination as if the amendment were a proposed determination.
- (3) If the Council revokes a determination, it is to give local public notice of the revocation and the determination is to cease to have effect on the publication date.

Division 2 – Activities which may be pursued or prohibited under a determination

2.7 Activities which may be pursued on specified local government property

- A determination may provide that specified local government property is set aside as an area on which a person may –
 - (a) bring, ride or drive an animal;
 - (b) take, ride or drive a vehicle, or a particular class of vehicle;
 - (c) fly or use a motorised model aeroplane, drone or other similar remotely piloted device;
 - (d) use a children's playground provided that the person is under an age specified in the determination, but the determination is not to apply to a person having the charge of a person under the specified age;
 - (e) launch, beach or leave a boat;
 - (f) take or use a boat, or a particular class of boat;

8

- (g) deposit refuse, rubbish or liquid waste, whether or not of particular classes, and whether or not in specified areas of that local government property;
- (h) play or practice
 - (i) golf or archery;
 - (ii) pistol or rifle shooting, but subject to the compliance of that person with the Firearms Act 1973; or
 - (iii) a similar activity, specified in the determination, involving the use of a projectile which, in the opinion of the local government may cause injury or damage to a person or property;
- use a wheeled recreational device; and
- (j) wear no clothing
- (2) A determination may specify the extent to which and the manner in which an activity referred to in subclause (1) may be pursued and in particular –
 - (a) the days and times during which the activity may be pursued;
 - (b) that an activity may be pursued on a class of local government property, specified local government property or all local government property;
 - that an activity is to be taken to be prohibited on all local government property other than that specified in the determination;
 - (d) may limit the activity to a class of vehicles, boats, equipment or things, or may extend it to all vehicles, boats, equipment or things;
 - (e) may specify that the activity can be pursued by a class of persons or all persons; and
 - (f) may distinguish between different classes of the activity.

2.8 Activities which may be prohibited on specified local government property

- (1) A determination may provide that a person is prohibited from pursuing all or any of the following activities on specified local government property:
 - (a) smoking;
 - (b) using a wheeled recreational device;
 - (c) taking, riding or driving a vehicle or a particular class of vehicle;
 - (d) riding or driving a vehicle of a particular class or any vehicle above a specified speed;
 - (e) taking or using a boat, or a particular class of boat;
 - (f) the playing or practice of:
 - (i) golf, archery, pistol shooting or rifle shooting; or
 - a similar activity, specified in the determination, involving the use of a projectile which, in the opinion of the local government may cause injury or damage to a person or property;
 - (g) the playing or practice of any ball game which may cause detriment to the property or any fauna on the property;
 - (h) the traversing of sand dunes or land which in the opinion of the local government has environmental value warranting such protection, either absolutely or except by paths provided for that purpose; and

9

- (i) the use of a motorised model aeroplane, drone or other similar remotely piloted device.
- (2) A determination may specify the extent to which and the manner in which a person is prohibited from pursuing an activity referred to in subclause (1) and, in particular –
 - (a) the days and times during which the activity is prohibited;
 - that an activity is prohibited on a class of local government property, specified local government property or all local government property;
 - that an activity is prohibited in respect of a class of vehicles, boats, equipment or things, or all vehicles, boats, equipment or things;
 - (d) that an activity is prohibited in respect of a class of persons or all persons; and
 - (e) may distinguish between different classes of the activity.

Division 3 – Transitional considerations

2.9 Signs taken to be determinations

- (1) Where a sign erected on local government property has been erected under a local law that is repealed by this local law, then it is to be taken to be and have effect as a determination on and from the commencement day, except to the extent that the sign is inconsistent with any provision of this local law or any determination made under clause 2.1.
- (2) Clause 2.5 does not apply to a sign referred to in subclause (1).

Part 3 - Permits

Division 1 – Application of this Part

3.1 Terms used

In this Part:

- (1) Property means a local government property or a thoroughfare or a portion thereof; and
- (2) facility means a caravan park or camping ground in accordance with section 5(1) of the Caravan Parks and Camping Grounds Act 1995.

camping ground means an area of land on which camps, but not caravans, are situated for habitation but does not include any land prescribed for the purposes of this definition; caravan means a vehicle that is fitted or designed for habitation, and unless the contrary intention appears, includes an annexe;

caravan park means an area of land on which caravans, or caravans and camps, are situated for habitation:

Caravan Parks and Camping Grounds Act 1995 - section 5(1)

3.2 Application of this Part 3

- (1) This Part does not apply to a person who uses or occupies local government property under a written agreement with the local government, including (but not limited to) a lease, licence, management agreement or shared use agreement.
- (2) This Part applies to any application for a permit to use a Property.

Division 2 - Applying for a Permit

3.3 Application for Permit

- A person required to obtain a permit under this local law, must apply for the permit in accordance with subclause (2).
- (2) An application for a permit under this local law must
 - (a) be in the form determined by the local government;
 - (b) provide the information and any further documentation required by the form, including (but not limited to) plans, specifications and/or photographs; and
 - (c) be forwarded to the local government together with any fee specified in the form or as specified in the local government's Schedule of Fees and Charges.
- (3) The local government may require an applicant to provide additional information reasonably related to an application before determining an application for a permit.
- (4) The local government may, prior to granting a permit, give local public notice of the application for a permit by an applicant to.
- (5) The local government may refuse to consider an application for a permit
 - (a) which does not comply with the requirements in subclause (2);
 - (b) which is not properly completed; or

11

(c) where any required documentation, plan, specification or photograph does not in the opinion of the CEO or an authorised person, contain sufficient information or is not sufficiently clear to enable the local government to properly consider the application.

3.4 Relevant considerations in determining application for permit

Where a clause of this local law refers to matters which the local government is to have regard to in determining an application for a permit, the local government shall have regard to those matters prior to making a decision on an application for a permit under clause 3.5 and, in addition, may have regard to the following matters:

- (a) the desirability of the proposed activity;
- (b) the location of the proposed activity; and
- (c) such other matters as the local government may consider to be relevant in the circumstances of the case.

3.5 Decision on application for permit

- (1) The local government may -
 - approve an application for a permit unconditionally or subject to any conditions, including but not limited to those conditions in clause 3.7; or
 - (b) refuse to approve an application for a permit on any of the grounds specified in clause 3.6, or for any other reason determined at the sole discretion of the local government.
- (2) If the local government approves an application for a permit, it will provide the applicant with Notice accordingly.
- (3) If the local government refuses to approve an application for a permit, it is to give Notice of that refusal to the applicant.
- (4) It is not necessary for the local government to provide reasons for the refusal.

3.6 Grounds on which an application may be refused

The local government may refuse an application for a permit under this Division on any one or more of the following grounds:

- (a) that within the preceding 5 years the applicant has committed a breach of any provision of this local law, or any other written law or condition of a lease or licence or hire arrangement between the applicant and the local government relevant to the activity in respect of which the permit is sought;
- that the applicant in the opinion of the local government is not a fit and proper person to hold a permit;
- (c) that -
 - (i) the applicant is an undischarged bankrupt or is in liquidation; or
 - (ii) the applicant has entered into any composition or arrangement with Creditors;
 - (iii)
- (d) the local government deems the permit application to be for an activity which is not appropriate for the local government property or thoroughfare for which the permit is sought; or
- (e) such other grounds as the local government may consider to be relevant in the circumstances of the case.

12

Division 3 - Conditions

3.7 Conditions which may be imposed on a permit

Without limiting the generality of clause 3.5(1)(a), the local government may approve an application for a permit subject to conditions relating to –

- (a) the payment of fees, charges and bonds, as determined by the local government in accordance with sections 6.16 and 6.19 of the Act and specified in the local government's Schedule of Fees and Charges, as amended from time to time;
- (b) compliance with a standard or policy of the local government adopted by the local government;
- (c) the duration and commencement of the permit;
- (d) the commencement of the permit being contingent on the happening of an event;
- the rectification, remedying or restoration of a situation or circumstance reasonably related to the application;
- the approval of another application for a permit which may be required by the local government under any written law;
- (g) the area of the district to which the permit applies;
- (h) where a permit is issued for an activity which will or may cause damage to local government property, the payment of a deposit, bond or secure sum against such damage; and
- the obtaining of public liability insurance in an amount and on terms reasonably required by the local government as set out in clause 13.4.

3.8 Compliance with permit conditions

Where an application for a permit has been approved for an activity defined in clause 3.18(1) subject to conditions, the permit holder shall comply with each of those conditions.

3.9 Amendment of permit conditions

- A permit holder may apply in writing to the local government to vary or amend any of the terms or conditions of the permit.
- (2) The local government may, in respect of an application under sub-clause (1)
 - (a) amend the permit, either in accordance with the application or otherwise as it sees fit; or
 - (b) refuse to amend the permit.
- (3) The local government may, at any time, amend any of the terms or conditions of a permit, subject to providing the permit holder with Notice of the reasons for the amendment.
- (4) If the local government amends a permit under this clause, it is to notify the permit holder in writing of the amendment as soon as practicable and the amended condition(s) shall apply from the date of notification, unless otherwise specified in the amendment.

13

Division 4 – General

3.10 Erection of a building

- (1) Where a person applies for a permit to erect a building on local government property, the local government may enter into an agreement with the permit holder in respect of the ownership of the materials in the building.
- (2) The person is required to obtain all other necessary approvals to govern the erection of a building, including but not limited to development approval, if applicable, and a permit for use of the local government property.

3.11 Duration of permit

A permit is valid for one year from the date on which it is issued, unless:

- (a) it is otherwise stated in this local law or the permit; or
- (b) cancelled in accordance with clause 3.15...

3.12 Renewal of permit

- A permit holder may apply to the local government in writing prior to the expiry of a permit for the renewal of the permit.
- (2) The provisions of this Part shall apply to an application for the renewal of a permit with all necessary modifications.

3.13 Transfer of permit

- (1) An application for the transfer of a valid permit is to -
 - (a) be made in writing;
 - (b) be signed by the permit holder and the proposed transferee of the permit;
 - (c) provide such information as the local government may require to enable the application to be determined; and
 - (d) be forwarded to the CEO together with any fee imposed and determined by the local government under and in accordance with sections 6.16 to 6.19 of the Act.
- (2) The local government may approve an application for the transfer of a permit, refuse to approve it or approve it subject to any conditions.
- (3) Where the local government approves an application for the transfer of a permit, it will provide written confirmation to the former permit holder and the transferee.

3.14 Production of permit

A permit holder is to produce evidence of a permit to an authorised person immediately upon being required to do so by that authorised person. Evidence may include the written confirmation (electronic version acceptable) provided by the local government or the permit number (if applicable).

3.15 Cancellation of permit

- (1) Subject to clause 12.1, a permit may be cancelled by the local government on any one or more of the following grounds:
 - (a) the permit holder has not complied with -

14

- (i) condition of the permit; or
- (ii) provision of this local law or any other written law relating to the activity regulated by the permit.
- (b) the permit holder is convicted of an offence against this local law;
- (c) the permit holder fails to maintain any required public liability insurance or ceases to indemnify the local government against damages in connection with loss or damage in connection with an activity conducted by the permit holder under the permit;
- (d) the permit holder has become bankrupt or gone into liquidation;
- (e) the permit holder has entered into any composition or arrangement with creditors;a
- if the permit holder's application is subsequently found to be incomplete, insufficient or not containing a required document;
- if the permit holder's application is subsequently found to contain incorrect or falsified information and/or documents;
- (h) if the local government reasonably considers that the activity permitted by the permit
 may create a public health, safety or amenity issue;
- if valid development approval is required and not held for the abutting premises at which
 the business relating to the activity authorised by the permit is conducted; or
- (j) another permit for an outdoor eating area, goods display or portable advertising sign (as the case may be) has been granted, and remains in effect, in relation to the building or business premises related to the permit.
- (2) On the cancellation of a permit, the local government will provide the permit holder with Notice that the permit has been cancelled.
- (3) On receiving Notice that the permit has been cancelled in accordance with subclause (2):
 - (a) the permit holder must immediately cease using the local government property or the thoroughfare unless the Notice provides otherwise; and
 - (b) any fees paid by the permit holder in respect of the permit are forfeited and will not be refunded by the local government.

3.16 Suspension of permit holder's rights and privileges

- (1) The rights and privileges granted to a permit holder on the issue of a permit, shall be automatically suspended, where the public liability insurance required as a condition of a permit, lapses, is cancelled or is no longer current.
- (2) The rights and privileges granted to a permit holder on the issue of a permit, may be suspended by the local government by Notice to the permit holder for the purpose of and during the carrying out of any works by or on behalf of the State, or an agency or instrumentality of the Crown, or the local government, in or adjacent to the area the subject of the permit.
- (3) The rights and privileges granted to a permit holder on the issue of a permit may be suspended by the local government where
 - the permit holder's application is subsequently found to be incomplete, insufficient or not containing a required document;
 - (b) the permit holder's application is subsequently found to contain incorrect or falsified information and/or documents; or
 - (c) the local government considers the activity permitted by the permit may create a public health, safety or amenity issue,

15

until the defect in the permit holder's application is rectified to the satisfaction of the local government and/or the local government considers that the activity may be conducted in a manner which does not create a public health, safety or amenity issue.

3.17 Other approvals

The requirement for a permit under this local law is additional to the requirement, if any, for any other approvals, including but not limited to development approval.

Division 5 - When a permit is required

3.18 Activities on local government property or thoroughfares needing a permit

- (1) A person shall not without a permit -
 - (a) subject to subclause (3), use a Property for any purpose which amounts to exclusive use
 of the whole or a portion of the Property for any period of time;
 - advertise anything by any means on a Property, except where the person holds a permit issued under another local law of the local government authorising such advertising in that location;
 - (c) erect a structure for public amusement or for any performance, whether for gain or otherwise, on a Property;
 - (d) plant any plant, sow any seeds or install any other landscaping feature on local government property, unless in accordance with clause 9.4 of this local law;
 - (e) carry on any trading on local government property unless the trading is conducted in accordance with a permit issued under the City's Trading in Public Places Local Law [insert date] (as amended from time to time);
 - (f) unless an employee of the local government in the course of their duties or on an area set aside for that purpose –
 - drive or ride or take any vehicle onto local government property; or
 - (ii) park or stop any vehicle on local government property;
 - (g) conduct a function or public gathering on local government property;
 - (h) charge any person for entry to local government property, unless the charge is for entry to area or a building hired or leased from the local government, and that hire or lease arrangement provides that a fee for entry may be charged;
 - light a fire on a Property except in a facility provided by the local government for that purpose:
 - (j) parachute, hang glide, abseil or base jump from or onto a Property;
 - (k) erect a building or a refuelling site on local government property;
 - (l) make any excavation on or erect or remove any fence on local government property;
 - (m) erect or install any structure above or below ground, which is local government property, for the purpose of supplying any water, power, sewer, communication, television or similar service to a person;
 - (n) depasture any horse, sheep, cattle, goat, camel, ass or mule on local government property;
 - light or set off any fireworks or conduct a fireworks display on local government property;

16

- operate any broadcasting or public address system or sound amplification equipment or apparatus on local government property;
- (q) erect, display, post, stick, stamp, stencil, paint or otherwise affix or cause to be erected, displayed, posted, stuck, stamped, stencilled or otherwise affixed any sign, banner, placard, handbill, notice, advertisement, writing or picture whatsoever upon any tree, plant, building, structure, fitting or soil being local government property or on any other local government property, except where the person holds a permit issued under another local law of the local government authorising such an activity in that location;
- (r) carry out filming, shooting or take a recording on local government property or within a thoroughfare where exclusive use of portion of the local government property or thoroughfare is required; or
- construct anything or place any infrastructure on a Property, including but not limited to paving, planter boxes and outdoor seating.
- (2) A person shall not without a permit carry out works in a thoroughfare or on local government property, including but not limited to –
 - (a) verge treatments, unless the verge treatment is in accordance with clause 9.4 of this local law:
 - (b) vehicle crossovers;
 - (c) crossing a footpath with a vehicle which is likely to cause or causes damage to the footpath;
 - (d) locating construction materials on a verge or thoroughfare; or
 - (e) undertaking construction activities adjacent to a verge or thoroughfare which results in the use of the verge or thoroughfare.
- (3) A person shall not without a permit use local government property or a community facility for a profit purpose, including but not limited to:
 - (a) group fitness classes;
 - (b) life coaching or counselling;
 - (c) meetings or seminars; or
 - (d) guided walks or tours.
- (4) The local government may, at its sole discretion, exempt a person from compliance with subclauses (1), (2) or (3) on the application of that person by providing Notice to that person.
- (5) The local government may exempt specified local government property or a class of local government property from the application of subclause (1)(a).

3.19 Permit required to camp outside a facility

- (1) A person shall not without a permit -
 - camp on, lodge at or occupy any structure at night for the purpose of sleeping on local government property;
 - (b) erect any tent, camp, hut, or similar structure on local government property other than a beach shade or windbreak erected for use during the hours of daylight and which is dismantled during those hours on the same day; or
 - (c) camp on or occupy any vehicle at night for the purpose of sleeping in a public place.

17

18

City of Vincent Local Government Property Local Law 2020

- (2) The maximum period for which the local government may approve an application for a permit in respect of subclause (1)(a) or (1)(b) is that provided in regulation 11(2)(a) of the Caravan Parks and Camping Grounds Regulations 1997.
- (3) This clause does not apply to a facility operated by the local government.

3.20 Permit required for possession and consumption of liquor

A person on local government property, shall not consume any liquor or have in their possession or under their control any liquor, unless –

- (a) permitted under the Liquor Control Act 1988;
- (b) a permit has been obtained for that purpose; or
- (c) consumption is in accordance with the relevant local government policy, as amended from time to time, and does not, in the reasonable opinion of the local government, result in any anti-social behaviour.

Division 6 – Responsibilities of permit holder

3.21 Responsibilities of permit holder

A holder of a permit shall, in respect of local government property to which the permit relates -

- ensure that an authorised person has unobstructed access to the local government property for the purpose of inspecting the property or enforcing any provision of this local law;
- (b) leave the local government property in a clean and tidy condition after its use;
- ensure that the local government property is fully locked or secured after its use where it can be so locked or secured;
- report any damage or defacement of the local government property to the local government; and
- (e) prevent the consumption of any liquor on the local government property unless the permit allows it and a licence has been obtained under the Liquor Control Act 1988 for that purpose.

Part 4 - Behaviour on Local Government Property

Division 1 – Behaviour on and interference with local government property

4.1 Personal behaviour

A person shall not, in or on any local government property, behave in a manner which -

- causes or is likely to cause injury to, or to interrupt, disturb or interfere with the enjoyment of, a person who might use the property; or
- (b) may be considered disorderly or offensive by a person on the local government property.

4.2 Only specified gender to use entry of toilet block or change room

- (1) Subject to clause 4.2(2), where a sign on a toilet block or change room specifies that a particular toilet block or change room is to be used by —
 - females, then a person of the male gender over the age of 6 years shall not use that toilet block or change room;
 - (b) males, then a person of the female gender over the age of 6 years shall not use the toilet block or change room; or
 - (c) families, then, where the toilet block or change room is being used by a family, only an immediate member of that family may use that toilet block or change room.
- (2) Subclause (1) does not apply to a toilet block or change room where a sign designates that particular toilet block or change room as unisex.
- (3) A person over the age of 6 years shall not, on any local government property or public place -
 - loiter outside or act in an unacceptable manner, in any portion of a toilet block or change room, or
 - (b) enter, or attempt to enter, a cubicle or compartment of a toilet block or change room which is already occupied or in use.

4.3 Proper and adequate clothing

- A person over the age of 6 years shall not on any local government property or public place appear in public unless decently clothed.
- (2) Where an authorised person considers that a person on any local government property or public place appearing in public is not decently clothed, the authorised person may direct that person to put on clothing so as to be decently clothed and that person shall comply with the direction immediately.
- (3) In this clause, decently clothed means the wearing of proper and adequate clothing for the occasion, so as to prevent indecent exposure.

4.4 Behaviour detrimental to property

- (1) In this clause 4.4, detrimental to the property includes -
 - removing any thing from local government property such as a sign, rock, plant or seat provided for the use of any person;
 - (b) destroying, defacing or damaging any thing on the local government property, such as a sign, plant, tree or a seat provided for the use of any person; and

19

- (c) climbing on or over local government property
- (2) A person shall not behave in or any local government property in a way which is or might be detrimental to the property.

4.5 Taking or injuring any fauna or flora

- (1) In this clause -
 - (a) fauna means any animal indigenous to or which periodically migrates to any State or Territory of the Commonwealth or the territorial waters of the Commonwealth and includes in relation to any such animal –
 - (i) any class of animal or individual member;
 - (ii) the eggs or larvae; or
 - (iii) the carcass, skin, plumage or fur; and
 - (b) flora means all vascular plants other than plants recognised as weeds.
- (2) A person shall not, on or above any local government property, unless that person is authorised under a written law to do so –
 - (a) take, injure, kill or attempt to take, injure or kill any fauna; or
 - take on to, set or use, or attempt to take on to, set or use any animal trap, bird trap, fish trap, net or similar device; or
 - (c) remove, prune or damage any flora

4.6 Intoxicated persons not to enter local government property

A person shall not enter or remain on any local government property while under the influence of liquor (unless pursuant to a permit issued under clause 3.20) or a prohibited drug or substance.

4.7 No prohibited drugs or substances

A person shall not take a prohibited drug or substance, consume or use a prohibited drug or substance, on any local government property.

Division 2 - Signs

4.8 Signs

- A local government may erect a sign on local government property specifying any conditions of use which apply to that property.
- (2) A person shall comply with a sign erected under subclause (1).
- (3) A condition of use specified on a sign erected under subclause (1) is -
 - (a) not to be inconsistent with any provision of this local law or any determination; and
 - (b) to be for the purpose of giving notice of the effect of a provision of this local law.

20

Part 5 - Matters relating to particular local government property

Division 1 - Community facilities

5.1 Definitions

In this Division -

- (a) administration centre means the local government's administration centre which is currently located on Crown Land Lot 502, being Reserve 50345 and having an address of 244 Vincent Street, Leederville; and
- (b) pool premises means the place or premises provided by the local government for the purpose of swimming or bathing, and includes Beatty Park Leisure Centre which is located on portion of Crown Land Lot 1618, being Reserve 884 and having an address of 220 Vincent Street, North Perth, and includes all buildings, fences, gardens, car parks, structures, fittings, fixtures, machinery, chattels, furniture and equipment forming part of the place or premises or used in connection with it.

5.2 Direction of Manager or authorised person to be observed

- (1) The Manager or an authorised person may refuse admission to, may direct to leave, or may remove or cause to be removed from the administration centre or a community facility, a person who –
 - (a) in her or his opinion is
 - under the age of 12 years and who is unaccompanied in the water by a responsible person 16 years or older;
 - (ii) under the age of 5 years and who is unaccompanied in the water by a responsible person 16 years or older;
 - (iii) suffering from any contagious, infectious or cutaneous disease or complaint;
 - (iv) in an unclean condition; or
 - (v) under the influence of liquor or a prohibited mind altering drug or substance;
 - (b) is to be refused admission under and in accordance with a decision of the local government for breaching any clause of this local law.
- (2) Subject to subclause (1), a person shall, on being requested by the Manager or an authorised person to do so, leave the administration centre or community facility immediately, quietly and peaceably.
- (3) A person who fails to comply with a request under subclause (2) may be removed from the administration centre or community facility by the Manager, an authorised person or a Police Officer.

5.3 Responsibilities of users of a community facility

A person while in the administration centre or a community facility, shall not -

- smoke, consume foodstuffs or drinks in any specific area in which smoking or food consumption is prohibited;
- (b) climb up or upon any roof, fence, wall, partition or other structure not intended for climbing:

21

- enter the premises if suffering from a contagious, infectious or cutaneous disease or whilst in an unclean condition;
- (d) use soap or shampoo in any part of the premises other than in a change-room;
- (e) use any detergent, substance or oil in any pool or spa;
- (f) foul or pollute the water in any shower, pool or spa;
- (g) bring into any part of the pool premises or place thereon any chemical substance, liquid or powder;
- (h) bring into any part of the pool premises any glass containers;
- (i) smoke tobacco or any other substance in or about a community facility;
- deliberately waster or wastefully use fresh or potable water in a community facility;
- (k) spit or expectorate in any part of a community facility, other than in a water closet;
- (1) enter a pool or spa on the pool premises in a dirty or unclean condition; and
- use a mobile phone, camera or other similar recording device in a change room at a community facility.

Division 2 - Fishing and boat launching

5.4 Definition

In this Division, river means the Swan River as referred to in the Swan and Canning Rivers Management Act 2006.

5.5 Boat launching

- (1) A person shall not launch a boat into the river other than at a boat launching ramp designed, constructed and approved for that purpose, or from the river where this activity is permitted and designated by signs.
- (2) A person shall not launch a personal water craft into the river other than at a boat launching ramp designed, constructed and approved for that purpose.

5.6 Fishing

- (1) A person shall not fish on or from any local government property where fishing is prohibited or restricted and the prohibition or restriction is designated by signs.
- (2) A person shall not on any local government property whether fishing is permitted or not -
 - (a) clean fish or cut bait such that it may cause a nuisance to river users; or
 - (b) leave or deposit fish offal or bait on land or in the river.

Division 3 - Fenced or closed property

5.7 No entry to fenced or closed local government property

A person shall not enter local government property which has been fenced off or closed to the public by a sign or otherwise, unless that person is authorised to do so by the local government.

22

Division 4 – Air conditioning units over thoroughfares

5.8 Definition

In this Division, *air conditioning unit* means any machine, device, equipment, plant or part thereof which constitutes or is part of any mechanical system of ventilation or air conditioning.

5.9 Siting and design of air conditioning units

- (1) A person shall not install an air conditioning unit on or over a thoroughfare without the approval of the local government, which may be granted or withheld by the local government at its absolute discretion.
- (2) If the local government provides approval in accordance with subclause (1), the air conditioning unit shall not:
 - (a) project over any part of a thoroughfare unless provision is made, to the satisfaction of the CEO or an authorised person, for the collection of water discharged from such unit and for its disposal into the stormwater drainage system provided that where such unit is installed above a verandah, balcony or awning no such provision shall be necessary;
 - (b) project over any part of a thoroughfare unless the bottom of such unit is not less than 2,750 millimetres above such thoroughfare;
 - (c) project more than 300 millimetres over any part of a thoroughfare not more than 10 metres in width;
 - (d) project more than 450 millimetres over any part of a thoroughfare more than 10 metres in width
- (3) No air conditioning unit which exhausts foul or vitiated air over or into a thoroughfare shall be installed under a verandah, balcony or awning which projects over any part of a thoroughfare.

Division 5 – Awnings, balconies and verandahs over thoroughfares

5.10 Definitions

In this Division -

- (a) awning means a roof-like covering to shelter persons or protect parts of a building from the effects of sun or rain, which extends or can be made to extend over any part of a thoroughfare:
- (b) balcony means an open or covered platform attached to an upper part of a building, projecting from or recessed into the face of a wall and protected by a railing or balustrade and accessible from an adjacent room;
- (c) permanent structure means a structure which is affixed to the ground and is considered
 to form part of the ground, including verandah posts and canopy structures;
- (d) road means Crown land dedicated at common law or reserved, declared or otherwise dedicated under an act as an alley, bridge, court, lane, road, street, thoroughfare or yard for the passage of pedestrians or vehicles or both and which the local government has care, control and management of, pursuant to section 55(2) of the Land Administration Act 1997:
- road reserve means that area of a road which is reserved but not used as a carriageway and includes the verge, kerb and footpath; and
- (f) verandah means a roofed structure attached to a building with the outer edge supported on posts and covered either by the main roof or a separate, lower roof, of which any part extends over any part of a thoroughfare.

23

24

City of Vincent Local Government Property Local Law 2020

5.11 Approval to erect or maintain an awning, balcony or verandah

The local government may approve an awning, balcony or verandah over a thoroughfare provided it complies with the dimensions and design requirements as set out in clauses 5.12 and 5.13.

5.12 Dimensions of awnings, balconies and verandahs

An awning, balcony or verandah erected over a thoroughfare must have:

- (a) a minimum clearance of 2,750 millimetres above the thoroughfare;
- (b) a maximum fascia depth of 300 millimetres; and
- (c) a minimum distance if 600 millimetres from the face of kerb.

5.13 Design of awnings, balconies and verandahs

The following design requirements apply for an awning, balcony or verandah erected over a thoroughfare are:

- the design, colour and materials shall be compatible with the aesthetics and character of the thoroughfare, in the opinion of the local government;
- (b) the height and width shall be uniform with other verandahs and awnings over the thoroughfare;
- (c) the form shall be cantilevered or suspended, unless otherwise approved by the local government; and
- (d) the design shall not allow water to be retained on the structure or allow water to fall onto the thoroughfare.

5.14 Maintenance and public safety

The owner and occupier for the time being of any building to which any awning, balcony or verandah is attached shall keep the awning, balcony or verandah clean, painted, watertight, in a sound and safe structural condition and in good and substantial repair.

5.15 Permanent structures within a thoroughfare or road reserve

Subject to obtaining any other approvals required, including development approval and any approvals required by a Relevant Authority, a person shall not erect or maintain a permanent structure within a road reserve or thoroughfare without the prior written approval of the local government.

Part 6 - Signs

Division 1 – Preliminary

6.1 Definitions

In this Part, unless the context otherwise requires -

- advertising sign means a sign, which may or may not be permanently attached to a structure or fixed on or to the ground, that is –
 - used or intended to be used for the purpose of advertising any premises, services, property, business, function, event, product or thing; and
 - (ii) not a portable advertising sign under the local government's Trading in Public Places Local Law [insert date];
- direction sign means a sign which indicates the direction of another place, activity or event, but does not include any such sign erected or affixed by the local government or the Commissioner of Main Roads;
- (c) election sign means a sign which advertises any aspect of a forthcoming Federal, State or Local Government election;
- frame sign means a folding sign which is hinged at the top to provide a stable structure when open;
- (e) minor nature development means a sign that is characterised as:
 - small in scale and composition and which will not unduly adversely affect the local government property;
 - of a temporary nature occurring on one-off occasions (although may occur on a number of days) but not of any permanent nature or reoccurrence; and
 - uses which will not adversely affect the amenity, streetscape or day-today
 activities of the local government property or any other use which, in the opinion
 of the local government, constitutes a minor use;
- (f) permit holder means the person to whom a sign permit has been issued;
- (g) portable direction sign means a portable free standing direction sign;
- sign includes a notice, poster, flag, mark, word, letter, model, placard, structure, device or representation and includes advertising signs, portable direction signs and election signs; and
- (i) sign permit means a permit to display a sign.

Division 2 – Advertising signs and portable direction signs

6.2 Advertising signs

- (1) Subject to subclause (2), a person shall not display an advertising sign on local government property unless that person is the holder of a valid sign permit.
- (2) Notwithstanding subclause (1), a sign permit is not required to display an advertising sign on local government property if the advertising sign is:
 - (a) a minor nature development;
 - (b) does not exceed 500mm in height nor 0.5m² in area, on any side; and

25

(c) is not illuminated and does not incorporate reflective or fluorescent materials;

provided that:

- (d) no more than one (1) advertising sign shall be erected in relation to the one building or business without a sign permit; and
- (e) a person requiring more than one (1) advertising sign per building or business must obtain a sign permit for each additional advertising sign.
- (3) The local government may grant approval for the erection or display of an advertising sign for the duration of the period specified in the sign permit.
- (4) No clause of this local law will be taken to permit the permanent display of an advertising sign on local government property.

6.3 Portable direction signs

- Subject to subclause (2), a person shall not, without a sign permit erect or place portable direction sign on local government property.
- (2) Notwithstanding subclause (1), a permit is not required in respect of a portable direction sign which is:
 - (a) a minor nature development;
 - (b) does not exceed 750mm in height nor 0.5sqm in area, on any side; and
 - placed or erected on a thoroughfare or local government property on an infrequent or
 occasional basis and only to direct attention to a place, activity or event during the hours
 of that activity or event;

provided that:

- (d) no more than one (1) portable direction sign shall be erected in relation to the one building or business without a sign permit; and
- (e) a person requiring more than one (1) portable direction sign per building or business must obtain a sign permit for each additional portable direction sign.

6.4 Location, maintenance and design of an advertising sign or portable direction sign

- Notwithstanding any provision of this local law, a person shall not erect or place an advertising sign or portable direction sign –
 - (a) over any footpath where the resulting vertical clearance between the sign and footpath is less than 2,700 millimetres;
 - (b) on or within 600 millimetres from the face of kerb;
 - (c) in any other location where, in the opinion of the local government or an authorised person, the sign is likely to obstruct lines of sight along a thoroughfare or cause danger to any person using the thoroughfare; or
 - (d) on any natural feature, including a rock or tree, on a thoroughfare, or on any bridge or the structural approaches to a bridge.
- (2) A person erecting or placing an advertising sign or portable direction sign on local government property must:
 - (a) maintain the sign in a safe and serviceable condition at all times and remove the sign upon it ceasing to be serviceable;

26

- (b) ensure that the sign is of a stable design and is not readily moved by the wind, and does
 not by the nature of its design or anything else cause any hazard or danger to any person
 using local government property;
- (c) ensure the free passage at all times of persons using the local government property; and
- (d) if it relates to a business or event, be removed each day at the close of the business or event to which it relates and not be erected again until the business or event next opens for trading.

Division 3 – Applications and Conditions on sign permits

6.5 Matters to be considered in determining application for a sign permit

In determining an application for a permit for an advertising sign or a portable direction sign, the local government is to have regard to -

- (a) any other written law regulating the erection or placement of signs within the district;
- (b) the dimensions of the sign;
- other signs already approved or erected in the vicinity of the proposed location of the signs;
- (d) whether or not the signs will create a hazard to persons using a thoroughfare;
- (e) the amount of the public liability insurance cover, if any, to be obtained by the applicant;
- (f) whether the sign would
 - obstruct the visibility or clear sight lines of any person at an intersection of thoroughfares; or
 - (ii) impede pedestrian access; and
- (g) whether the sign may obstruct or impede the use of the footpath for the purpose for which it is used.

6.6 Conditions on sign permits

- (1) If the local government approves an application for a sign permit for an advertising sign or portable direction sign, the application is to be taken to be approved subject to the following conditions –
 - (a) the sign shall
 - not exceed 1,000 millimetres in height;
 - (ii) not exceed an area of 0.8 square metres on any side;
 - if a portable direction sign, relate only to directions to the place described on the permit;
 - (iv) not be placed closer than 600 millimetres to the face of kerb or further than 1200 millimetres from the kerb so as to ensure the free passage of persons using the footpath;
 - if it relates to a business or event, be removed each day at the close of the business or event to which it relates and not be erected again until the business or event next opens for trading;
 - (vi) be secured in position in accordance with any requirements of the local

27

- (vii) be placed so as not to obstruct or impede the reasonable use of a thoroughfare or access to a place by any person or the sight line of any vehicle drivers; and
- (viii) be maintained in good condition; and
- (b) no more than one advertising sign or portable direction sign shall be erected in relation to the one building or business, unless otherwise approved by the local government.
- (2) The permit holder of a permit for an advertising sign or portable direction sign shall comply with each of the conditions in subclause (1) in addition to any other conditions imposed on the sign permit by the local government.

6.7 Obligations of permit holder

The permit holder shall -

- maintain the sign in a safe and serviceable condition at all times;
- (b) display the permit number provided by the local government in a conspicuous place on the sign and whenever requested by an authorised person to do so, produce the sign permit to that person;
- ensure that the sign is of a stable design and is not readily moved by the wind, and does
 not by the nature of its design or anything else cause any hazard or danger to any person
 using local government property;
- (d) where a sign is to be displayed on a footpath, display that sign in the location approved by the local government and as specified in the permit; and
- (e) ensure the free passage at all times of persons using the local government property.

6.8 Election signs

The local government may issue a permit for the erection or display of an election sign on local government property.

Division 4 - sign requirements

6.9 Safety of persons

A person shall not cause or permit a sign to be erected or displayed in such condition, which in the opinion of an authorised person, causes or is likely to cause injury or danger to any person or damage to the clothing or possessions of any person.

6.10 Removal of sign for works

When directed to do so by an authorised person, a person who has displayed a sign on local government property will ensure that the sign is removed to permit the local government property to be swept or to permit any other authorised work to be carried out.

6.11 Removal of sign which does not comply

A person shall remove any sign which does not comply with the requirements of this local law, from any local government property when directed to do so by an authorised person.

6.12 Unlawful placement of signs

A person who places, causes or permits to be placed on any local government property any sign which does not comply with the requirements of this local law, commits an offence.

28

29

City of Vincent Local Government Property Local Law 2020

Part 7 - Obstructing Shopping Trolleys

Division 1 – Shopping trolleys

7.1 Definitions

In this Part, unless the context otherwise requires -

- retailer means a proprietor of a shop which provides shopping trolleys for the use of customers of the shop; and
- (b) shopping trolley means a container or receptacle on wheels provided by a retailer for the transport of goods.

7.2 Name of owner of shopping trolley

A retailer shall clearly mark its name or trading name on any shopping trolley made available for the use of customers and which may be left on a public place by the customer.

7.3 Shopping trolleys in public places

- (1) A person shall not leave a shopping trolley in a public place or on local government property, other than in an area set aside for the storage of shopping trolleys.
- (2) A shopping trolley left in a public place or on local government property is not obstructing unless it is left for a period exceeding three (3) hours.

Part 8 - Bank Guarantee or Security Deposit

8.1 Definitions

In this Part, unless the context otherwise requires -

- (a) approval means approval of a development application granted by the local government to a developer in accordance with the Planning Act;
- (b) bank guarantee means an unconditional, irrevocable bank guarantee provided by an Australian trading bank carrying on business in Western Australia, in favour of the local government;
- (c) building permit means a building permit granted (subject to conditions or otherwise) by the local government to a developer, in accordance with the Building Act 2011 as amended from time to time, to build a development;
- (d) developer means the developer, builder or land owner or occupier proposing to undertake the development;
- development has the same meaning as defined in section 4 of the Planning Act, as amended from time to time, but includes proposals to subdivide or amalgamate land;

development means the development or use of any land, including -

- (a) any demolition, erection, construction, alteration of or addition to any building or structure on the land;
- (b) the carrying out on the land of any excavation or other works;
- (c) in the case of a place to which a protection order made under the Heritage Act 2018 Part 4 Division 1 applies, any act or thing that —
 - (i) is likely to change the character of that place or the external appearance of any building; or
 - (ii) would constitute an irreversible alteration of the fabric of any building.

Planning and Development Act 2005 - Section 4

(f) development application has the same meaning as defined in section 4 of the Planning Act, from time to time;

development application means an application under a planning scheme, or under an interim development order, for approval of development.

Planning and Development Act 2005 - Section 4

- (g) land means privately owned land the subject of a development application; and
- (h) Planning Act means the Planning and Development Act 2005, as amended from time to

8.2 Security for restoration and reinstatement

- (1) Where a developer proposes to undertake a development, the local government may require the developer to pay a security deposit or provide a bank guarantee of a kind and to a value determined by the local government as a condition of an approval or a building permit and payable before the issue of the approval or building permit, for the purpose of ensuring that
 - (a) hired local government property, including fixtures and fittings can be cleaned, replaced or repaired;

30

- (b) a footpath or local government property damaged, removed or destroyed during the development on adjacent land, can be repaired or reinstated; and/or
- (c) conditions of an approval or building permit insofar as they relate to local government property or a thoroughfare, are complied with.
- (2) A security deposit required under subclause (1) is to be held in an account established by the local government for the purpose of this clause prior to any work on the development commencing, unless otherwise agreed by the local government.

8.3 Restoration or reinstatement of local government property

- (1) If a developer fails to carry out or complete reinstatement works on affected local government property as required by the building permit or approval conditions, or by a Notice served by the local government, either –
 - (a) within the time specified in that clause, those conditions or the Notice (as the case may be);
 - (b) where no such time has been specified, a reasonable time from the expiration of the building permit or approval to complete the restoration or reinstatement works; or
 - (c) within 14 days or such time as specified in the Notice,

then, the local government may carry out or cause to be carried out, the required restoration and reinstatement works or as much work as remains undone (restoration works). All costs incurred by the local government relating to the restoration works are a debt owing by the developer to the local government.

- (2) Where a bank guarantee or security deposit has been provided by the developer and the costs of the restoration works exceed the bank guarantee or security deposit amount, the balance of the costs will be a debt owing by the developer to the local government.
- (3) The developer shall pay to the local government on demand all administrative, legal, contractor and other costs including, but not limited to loss of income, estimated or incurred by the local government to restore and reinstate the site or which the local government may be required to pay under this clause.
- (4) The local government may apply the proceeds of any bank guarantee or security deposit obtained under clause 8.2 to meet any costs incurred by it under this clause.
- (5) The liability of the developer to pay the local government's costs under this clause is not limited to the amount, if any, secured under clause 8.2.

8.4 Obligation to provide bank guarantee or security deposit

When required under this local law, a developer must provide the local government with a bank guarantee or pay a security deposit in the amount determined by the local government.

31

Part 9 - Works on or affecting a thoroughfare

Division 1 – Works affecting a thoroughfare

9.1 No damage to thoroughfare

A person shall not damage, without lawful authority, a thoroughfare or anything belonging to or under the care, control or management of the local government that is on a thoroughfare, including but not limited to a footpath, verge or street tree.

9.2 Footpath, verge and street tree protection

- (1) The owner, occupier, licensee or contractor who undertakes works on a private property adjacent to a footpath, verge or street tree, shall –
 - take all necessary precautions to ensure that the footpath, verge or street tree is not damaged during the course of the works;
 - (b) take all necessary action to ensure that the footpath remains in a safe functional state suitable for use by the public; and
 - (c) notify the local government of any existing damage to the footpath, verge or street tree prior to the commencement of the works.
- (2) A person who carries out any building or other operations or works on private property necessitating the crossing of a footpath with vehicles that may cause damage to the footpath, verge or a street tree, shall ensure that –
 - (a) all reasonable precautions are taken to prevent damage to the footpath, verge or street tree during the course of the works; and
 - (b) heavy vehicles that access the private property, are to cross the footpath at the designated area for the proposed vehicle crossing for that private property.
- (3) If a person fails to comply with subclause (1) or (2) and a footpath, verge or street tree is thereby damaged, the local government may by Notice to that person require that person within the time stated in the Notice to pay the costs of reinstating or repairing the footpath, verge or street tree.
- (4) On a failure to comply with a Notice issued under subclause (3), the local government may recover the costs referred to in the Notice as a debt due to it in a court of competent jurisdiction.

9.3 Liability for damage to thoroughfare

- (1) Where a person unlawfully damages a thoroughfare or any thing belonging to or under the care, control or management of the local government that is on a thoroughfare, the local government may by Notice to that person require that person within the time stated in the Notice to, at the option of the local government, pay the costs of
 - reinstating the thoroughfare or thing to the state it was in prior to the occurrence of the damage; or
 - (b) replacing that thing
- (2) On a failure to comply with a Notice issued under subclause (1), the local government may recover the costs referred to in the Notice as a debt due to in a court of competent jurisdiction.

32

Division 2 - Verge treatments

9.4 Definitions

In this Part, unless the context otherwise requires -

- (a) garden means a verge that is planted, developed or treated, otherwise than as a lawn, with one or more plants that:
 - (i) where possible, are waterwise or native;
 - (ii) are not prickly and do not have spines;
 - (iii) are not known to be poisonous or cause allergic reactions;
- (b) lawn means a verge which is planted only with grass, or with a similar plant but does not include synthetic turf or lawn;
- (c) owner means an owner or occupier of land adjacent to a verge; and
- (d) verge treatment means a:
 - (i) garden;
 - (ii) lawn; and/or
 - (iii) landscaping feature,

installed in a verge and includes reticulation pipes and sprinklers but excludes paving or other treatments for the purpose of parking vehicles.

9.5 Verge treatment

An owner may install a verge treatment, in accordance with the requirements of this Part 9 Division 2, to beautify the verge.

9.6 Maintenance of verge treatments

An owner who installs or maintains a verge treatment must ensure:

- (a) the verge treatment is maintained:
 - in good condition, including removing litter and build-up of leaves and grass clippings; and
 - to ensure clear lines of sight for pedestrians, cyclists and motorists are provided at all times;
- (b) if the treatment includes lawn, the lawn is regularly mowed;
- (c) the verge treatment is setback from and provides clear access to any infrastructure such as power poles and underground services within, under or over the verge; and
- (d) any footpath running alongside the verge is kept clear of plants and landscaping features.

9.7 Permitted landscaping features

Unless otherwise approved by the local government, the following restrictions apply to landscaping features installed in a verge:

(1) raised garden beds, seating or benches, decorations and lighting must:

33

- be constructed of durable material, securely installed with no sharp edges, corners or fixtures;
- (b) be built to a height not exceeding 0.5 metres;
- (c) provide a minimum 0.5 metre setback from any street tree;
- (d) provide a minimum 0.5 metre setback from the face of the kerb;
- (e) maintain clear access for parked cars at all times; and
- (f) only solar lighting is permitted within a verge;
- (2) rocks, stones or logs must:
 - (a) maintain clear access for parked vehicles at all times; and
 - (b) be of a size and installed securely so as to not be easily moved;
- (3) compacted gravel pathways must provide a minimum 0.5 metre setback from any street trees;
- (4) paved pathways and bin stands (for non-parking purposes) must
 - (a) be finished level to be flush with the adjacent footpath, driveway, kerb and verge soil level; and
 - (b) provide a minimum 0.5 metre setback from any street trees;

9.8 Damage to local government property

Any damage to the footpath, kerb, thoroughfare or carriageway caused by a person installing a verge treatment must be repaired or made good, to the satisfaction of the local government, by that person at his or her cost.

9.9 Removal of verge treatments

The local government may remove any verge treatment at any time if it considers the verge treatment is contrary to these local laws or poses a hazard to or interference with persons or property.

9.10 Enforcement

The local government may give a Notice to an owner who has installed or maintained a verge treatment in front of their land, requiring that owner, within the time specified in the Notice, to make good any breach of this Division, or to remove all or any part of a verge treatment that does not comply with this Division.

Division 3 – Public works

9.11 Public works on verges

- (1) For the purpose of carrying out any works the local government or any authority empowered by law to dig up a thoroughfare or carry out any other works on a thoroughfare, may without notice and without being liable to compensate any person, dig up all or part of a thoroughfare and disturb any verge treatment placed there by an owner or occupier of adjacent land.
- (2) Where the local government digs up or carries out any works in a verge which has a verge treatment which complies with Division 2, then the local government shall use its best endeavours to –
 - (a) replace and restore any reticulation pipes and sprinklers; and

34

(b) back fill with sand any garden or lawn, but otherwise shall not be liable to replace or restore any verge treatment and in particular any plant, or other vegetation or any surface or in any event, shall not be liable to any person for any damage or disturbance caused.

9.12 Contribution towards construction of standard vehicle crossings

For the purpose of determining the local government's contribution towards the construction of a standard vehicle crossing as stipulated in regulation 15 of the Local Government (Uniform Local Provisions) Regulations 1996, a standard crossing is a standard vehicle crossing for a residential area.

9.13 Temporary vehicle crossings

- (1) Where it is likely that works on a lot will involve vehicles leaving on a thoroughfare and entering the lot, the person responsible for the works shall obtain a permit for the construction of a temporary crossing to protect the existing carriageway, kerb, drains and footpath, where
 - (a) a crossing does not exist; or
 - (b) a crossing does exist, but the nature of the vehicles and their loads is such that they are likely to cause damage to the crossing.
- (2) The *person responsible for the works* in subclause (1) is to be taken to be
 - (a) the builder named on the building licence issued under the Local Government (Miscellaneous Provisions) Act 1960, if one has been issued in relation to the works; or
 - (b) the registered proprietor of the lot, if no building licence has been issued under the Local Government (Miscellaneous Provisions) Act 1960 in relation to the works.
- (3) If the local government approves an application for a permit for the purpose of subclause (1), the permit is taken to be issued on the condition that until such time as the temporary crossing is removed, the permit holder shall keep the temporary crossing in good repair and in such a condition so as not to create any danger or obstruction to persons using the thoroughfare.

9.14 Removal of redundant vehicles crossings

- (1) Where works on a lot will result in a crossing no longer giving access to an internal driveway or constructed parking amenity on the lot, the crossing is to be removed and the kerb, drain, footpath, verge and any other part of the thoroughfare affected by the removal are to be reinstated to the satisfaction of the local government.
- (2) The local government may give Notice to the owner or occupier of a lot requiring her or him to
 - (a) remove any part or all of a crossing which does not give access to the lot; and
 - (b) reinstate the kerb, drain, footpath, verge and any other part of the thoroughfare, which may be affected by the removal, within the period of time stated in the Notice, and the owner or occupier of the lot shall comply with that Notice.

35

Part 10 - Activities on thoroughfares and local government property

10.1 General prohibitions

A person shall not -

- (a) plant any tree or plant which exceeds or may exceed 500 millimetres in height on a thoroughfare so that the plant is within 10 metres from the truncation of an intersection;
- (b) damage a lawn or a garden or remove a plant or part of a plant from local government property unless –
 - (i) the person is the owner or the occupier of the land abutting that portion of the thoroughfare and the lawn or the garden or the particular plant has not been installed or planted by the local government; or
 - (ii) the person is acting under the authority of a written law;
- (c) place on any footpath any fruit, fruit skins or other substance or fluid (whether vegetable
 or otherwise, but not water) which may create a hazard for any person using the footpath;
- (d) unless at the direction of the local government, damage, remove or interfere with any signpost, direction plate, guidepost, notice, shelter, shed, fence or any structure erected on a thoroughfare by the local government or a person acting under the authority of a written law;
- (e) within a mall, arcade or verandah of a shopping centre, ride any wheeled recreational device or similar device; or
- (f) prune, injure, poison, remove or kill by felling, poisoning or other means, any tree on a thoroughfare or any local government property, unless the person is:
 - (i) acting under the authority of the local government; or
 - (ii) acting under authority of a written law.

10.2 Activities allowed with a permit

- (1) The local government may grant a permit to allow a person to:
 - (a) dig or otherwise create a trench through or under a kerb, carriageway or footpath;
 - (b) subject to Part 9 of this local law, throw, place or deposit any thing on a verge except for removal by the local government under a bulk rubbish collection, and then only during the period of time advertised in connection with that collection by the local government;
 - (c) cause any obstruction to a vehicle or a person using a thoroughfare as a thoroughfare;
 - (d) cause any obstruction to a water channel or a water course in a thoroughfare;
 - (e) throw, place or drain offensive, noxious or dangerous fluid onto a thoroughfare;
 - (f) damage a thoroughfare;
 - (g) light any fire or burn any thing on a thoroughfare;
 - (h) fell any tree onto a thoroughfare;
 - if installing a verge treatment in accordance with any requirements specified in this local law, to --
 - (i) lay pipes under or provide taps on any verge; or

36

- place or install any thing on any part of a thoroughfare, and without limiting the generality of the foregoing, any gravel, stone, flagstone, cement, concrete slabs, blocks, bricks, pebbles, plastic sheeting, kerbing, wood chips, bark or sawdust;
- provide, erect, install or use in or on any building, structure or land abutting on a thoroughfare any hoist or other thing for use over the thoroughfare;
- (k) on a public place use anything or do anything so as to create a nuisance;
- (l) place or cause to be placed on a thoroughfare a bulk rubbish container;
- interfere with the soil of, or anything in a thoroughfare or take anything from a thoroughfare; or
- (n) place or cause to be placed on a footpath or thoroughfare, a planter box or pots.
- (2) The local government may grant a permit in accordance with subclause (1) subject to conditions.

Part 11 - Notices of breach

11.1 Offence to fail to comply with Notice

Whenever the local government serves a Notice under this local law requiring a person to do any thing, if a person fails to comply with the Notice, that person commits an offence.

11.2 Local government may undertake requirements of Notice

Where a person fails to comply with a Notice referred to in clause 11.1, the local government may by its employees, agents or contractors carry out the works and do all things specified in the Notice and may recover from that person, as a debt, the costs incurred in so doing.

11.3 Notice to remove, redirect or repair sprinkler

Where a lawn or a garden is being watered with a sprinkler which is on the lawn or the garden, in a manner which causes or may cause an inconvenience or obstruction to any person using a thoroughfare, the local government or an authorised person may give a Notice to the owner or the occupier of the land abutting on the lawn or the garden, requiring the owner or the occupier or both to either remove, move or alter the direction of the sprinkler or other watering equipment.

11.4 Hazardous plants

Where a plant or tree in a garden creates or may create a hazard for any person using a thoroughfare, the local government or an authorised person may give a Notice to the owner or the occupier of the land abutting on the garden to remove, cut, move or otherwise deal with that plant so as to remove the hazard.

11.5 Notice to repair damage to thoroughfare

Where any portion of a thoroughfare, verge or footpath has been damaged, or is in the opinion of an authorised person, dangerous to the public, the local government or an authorised person may by Notice to the person who caused the damage or dangerous condition, order the person to repair or replace that portion of the thoroughfare, verge or footpath to the satisfaction of the local government, and within the timeframe stipulated in the Notice. If the person does not comply with the Notice to the satisfaction of the local government, the person commits an offence.

11.6 Notice to remove thin unlawfully placed on thoroughfare

Where any thing is placed on a thoroughfare in contravention of this local law, the local government may by Notice to the owner or the occupier of the land abutting on that portion of the thoroughfare where the thing has been placed, or such other person who may be responsible for the thing being so placed, requiring that person or the owner or occupier, as the case may be, to remove the thing within the time specified in the above Notice.

38

39

City of Vincent Local Government Property Local Law 2020

Part 12 - Objections and review

12.1 Application of Division 1, Part 9 of the Act

When the local government makes a decision as to whether it will -

- (a) grant a person a permit, approval or consent under this local law; or
- (b) renew, vary or cancel a permit, approval or consent that a person has under this local law, the provisions of Division 1 of Part 9 of the Act and regulation 33 of the Regulations apply to that decision.

Part 13 - Miscellaneous

13.1 Authorised person to be obeyed

A person on local government property shall obey any lawful direction of a Manager or an authorised person.

13.2 Persons may be refused admission or directed to leave local government property or a community facility

- (1) An authorised person or Manager may refuse admission or direct a person to leave local government property where:
 - (a) the authorised person or Manager reasonably suspects that the person has -
 - (i) contravened a provision of this local;
 - (ii) behaved in a disorderly manner;
 - (iii) used indecent, offensive, profane or insulting language;
 - (iv) created or taken part in any disturbance whereby a crowd has gathered;
 - (v) committed an act of indecency; or
 - (b) the person has been deemed undesirable by the local government or the authorised person by reason of his or her past conduct.
- (2) A person shall, on being requested by the authorised person to do leave the local government property, do so immediately, quietly and peaceably.
- (3) A person who fails to comply with a request under subclause (2) may be removed from the local government property by an authorised person or a Police Officer.

13.3 Liability for damage to local government property

Where a person unlawfully damages or causes damage to or detrimentally affects the appearance or nature of any local government property, the local government may by Notice to that person require that person within the time specified in the Notice to, at the option of the local government, pay the costs of –

- (a) reinstating the property to the state it was in prior to the occurrence of the damage; or
- (b) replacing that property.

13.4 Public liability insurance policy

- (1) Where, as a condition of a permit, the permit holder is required to obtain and maintain a public liability insurance policy, the permit holder shall –
 - (a) effect and maintain a policy of insurance in the name of the permit holder in respect to any injury to any person or any damage to any property which may occur in connection with the use of the local government property by the permit holder;
 - (b) ensure that any policy of insurance referred to in subclause (1)(a) indemnifies the local government in respect of any injury to any person or any damage to any property which may occur in connection with the use of the local government property by the permit holder;
 - effect and maintain the policy of insurance referred to in subclause (1)(a) for the duration of the permit;

40

- immediately notify the local government if the policy of insurance cover lapses, in which
 case the permit may be cancelled by the local government in accordance with clause 3.15;
- (e) at any time requested by the local government, provide the local government with a certificate of currency confirming that public liability insurance cover is in place;
- (f) ensure that, as a minimum, the permit holder's public liability insurance policy provides coverage of \$20 million (twenty million dollars), or such other amount as the local government considers appropriate to the risk and liability involved in the activity authorised by the permit;
- (g) upon the request. of the local government (in its absolute discretion), increase the minimum value of coverage at the public liability insurance policy renewal date; and
- (h) ensure that the public liability insurer of the permit holder is a reputable insurer licensed to conduct insurance business in Australia in accordance with the guidelines issued by the Australian Prudential Regulatory Authority.
- (2) A permit holder who refuses to or cannot provide a current certificate of insurance at least 14 days prior to the commencement of any activity, action or thing performed or erected in accordance with the permit, as required in accordance with subclause (1) commits an offence.
- (3) A permit holder must provide the local government with a copy of their certificate of insurance currency at any time requested by the local government, including at the permit application stage.

13.5 Payment of application fees

Where a fee or charge applies to the entry to, use of or participation in an activity on or in any local government property, a person shall not enter that property without first paying the applicable fee or charge, unless that person has been exempted by the local government from paying that fee or charge.

13.6 No unauthorised entry to function

- (1) A person shall not enter local government property on such days or during such times as the property may be set aside for a function for which a charge for admission is authorised, except –
 - (a) through the proper entrance for that purpose; and
 - (b) on payment of the fee chargeable for admission at the time.
- (2) The local government may exempt a person from compliance with subclause (1)(b).

41

Part 14 - Offences

Division 1 - Offences and penalties

14.1 Offences and general penalties

- (1) Any person who fails to do anything required or directed to be done under this local law, or who does anything which under this local law is prohibited from doing, commits an offence.
- (2) Any person who commits an offence under this local law is liable, upon conviction, to a penalty not less than \$300 and not exceeding \$5,000 and if the offence is of a continuing nature, to an additional penalty not exceeding \$500 for each day or part of a day during which the offence has continued.

14.2 Prescribed offences

- An offence against a clause specified in Schedule 1 is a prescribed offence for the purpose of section 9.16(1) of the Act.
- (2) The amount of the modified penalty for a prescribed offence is that specified adjacent to the clause in Schedule 1.
- (3) For the purpose of guidance only, before giving an infringement notice to a person in respect of the commission of a prescribed offence, an authorised person should be satisfied that –
 - (a) commission of the prescribed offence is a relatively minor matter; and
 - (b) only straightforward issues of law and fact are involved in determining whether the prescribed offence was committed, and the facts in issue are readily ascertainable.

14.3 Infringement notices and infringement withdrawal notices

- (1) For the purpose of this local -
 - (a) where a vehicle is involved in the commission of an offence, the form of the infringement notice referred to in section 9.13 of the Act is that of Form 1 in Schedule 1 of the Regulations;
 - (b) the form of the infringement notice referred to in section 9.16 and 9.17 of the Act is that of Form 2 in Schedule 1 of the Regulations; and
 - (c) the form of the withdrawal notice referred to in section 9.20 of the Act is that of Form 3 in Schedule 1 of the Regulations.
- (2) Where an infringement notice is given under section 9.16 of the Act in respect of an alleged offence against clause 2.4, the notice is to contain a description of the alleged offence.

14.4 Evidence of a determination

- (1) In any legal proceedings, evidence of a determination may be given by tendering the register referred to in clause 2.5 or a copy of an extract from the register certified as a true copy by the CEO.
- (2) It is to be presumed, unless the contrary is proved, that the determination was properly made and that every requirement for it to be made and have effect has been satisfied.
- (3) Subclause (2) does not make valid a determination that has not been properly made.

42

Schedule 1

Prescribed offences

Clause	Description	Modified Penalty \$
1.8	Failure to pay the fees and charges fixed by the local government from time to time	100
2.4	Failure to comply with determination	100
3.8	Failure to comply with conditions of a permit	100
3.14	Failure to produce permit when required by an authorised person	100
3.18(1)	Failure to obtain a permit	250
3.18(2)	Failure to obtain a permit to carry out works on local government property	500
3.18(3)	Failure to obtain a permit to use local government property or a community facility for a for profit purpose	500
3.19(1)	Failure to obtain a permit to camp outside a facility or erect structure	100
3.20	Consumption or possession of liquor without a permit	100
3.21	Failure of permit holder to comply with responsibilities	100
4.2(1)	Failure to use correct toilet block or change room	100
4.2(3)(a)	Loiter outside or act in an unacceptable manner in any toilet block	100
4.2(3)(b)	Enter or attempt to enter an occupied cubicle or compartment	100
4.3(1)	Failure to wear adequate clothing to secure decency	100
4.3(2)	Failure to comply with direction of authorised person, to wear adequate clothing	250
4.4(2)	Behaviour detrimental to property	100
4.5(2)(a)	Take, injure or kill, or attempt to take, injure or kill any fauna	250
4.5(2)(b)	Take onto, set or use any animal, bird or fish trap while on any local government property	250
4.5(2)(c)	Remove, prune or damage any flora	250
4.6	Under influence of liquor or prohibited drug or substance	100
4.7	Take, consume or use a prohibited drug or substance on local	250

City of Vincent Local Government Property Local Law 2020

	government property	
4.8(2)	Failure to comply with sign on local government property	100
5.3(a)	Smoke or consume food or drink in a prohibited area	100
5.3(b)	Climbing up or upon a community facility	100
5.3(c)	Enter or use, or attempt to enter or use a community facility whilst unclean or suffering from a contagious, infectious or cutaneous disease	100
5.3(d)	Using soap or shampoo in any part of the pool area other than in the change rooms	100
5.3(e)	Using any detergent, substance or oil in any pool or spa	100
5.3(f)	Fouling or polluting the water in any shower, pool or spa	100
5.3(g)	Bringing into any part of the pool area or place thereon any chemical substance, liquid or powder	100
5.3(h)	Bringing into any part of the pool area any glass containers	100
5.3(i)	Smoking tobacco or any other substance in or about the community facility	100
5.3(j)	Deliberately waste or wastefully use fresh or potable water in the pool area	100
5.3(k)	Spitting or expectorating in any part of the community facility, other than in a water closet	100
5.3(1)	Entering a pool or spa in a dirty or unclean condition	100
5.3(m)	Using a mobile phone, camera or other recording device in a change room at a community facility	500
5.5(1)	Launch a boat into river other than from an approved boat launching ramp or area permitted by signs	100
5.5(2)	Launch personal water craft into river other than from a boat launching ramp	100
5.6(1)	Fishing in an area where fishing is prohibited or restricted by signs	100
5.6(2)(a)	Clean fish or cut bait that causes a nuisance to river users	100
5.6(2)(b)	Leave or deposit fish offal or bait on land or in the river	100
5.7	Unauthorised entry to an area fenced off or closed to the public	250
5.9(1)	Installing an air conditioning unit without approval	250
5.11	Erecting or maintaining an awning, balcony or verandah without a permit or approval	250

City of Vincent Local Government Property Local Law 2020

5.12	Erecting an awning, balcony or verandah that does not comply with dimensions	250
5.13	Erecting an awning, balcony or verandah that does not comply with design	250
5.15	Erecting a permanent structure within a thoroughfare or road reserve without approval	250
6.2(1)	Displaying an advertising sign that requires a sign permit on local government property without a sign permit	250
6.3(1)	Erecting or placing a portable direction sign that requires a sign permit on local government property without a sign permit	250
6.4(1)	Placing or erecting an advertising sign or portable direction sign in a prohibited area	250
6.4(2)(a)	Failing to maintain a sign in safe and serviceable condition at all times	100
6.4(2)(b)	Failing to ensure that a sign is of a safe and stable design	100
6.4(2)(c)	Failing to ensure the free passage of persons using footpath at all times	100
6.4(2)(d)	Failing to remove sign at close of business each day or end of event	100
6.6(2)	Failing to display a sign in accordance with conditions of sign permit	100
6.7(a)	Failing to maintain sign in safe and serviceable condition at all times	100
6.7(b)	Refusing to conspicuously display the sign permit number on a sign	50
6.7(c)	Failing to ensure that a sign is of a safe and stable design	100
6.7(d)	Failing to display sign in the approved location	100
6.7(e)	Failing to ensure the free passage of persons using the footpath	100
6.8	Erecting or displaying an election sign without a permit when a permit is required by the local government	500
6.9	Permitting a sign to be displayed in an unsafe or dangerous manner	250
6.10	Refusing or failing to remove a sign to allow sweeping, cleaning or other authorised works	100
6.11	Refusing or failing to remove a sign when requested to do so	250
6.12	Placing or permitting a sign contrary to the requirements of the	250

City of Vincent Local Government Property Local Law 2020

	local law	
7.3(1)	Leaving a shopping trolley in public place other than trolley bay	100
7.3(2)	Leaving a shopping trolley for a period in excess of 3 hours	100
8.3(1)	Failure to carry out or complete reinstatement works on affected local government property	500
8.4	Failure to provide a bank guarantee or pay a security deposit when required by local government	500
9.1	Damaging a thoroughfare or anything belonging to or under the care control and management of the local government that is on a thoroughfare	500
9.2(1)(a)	Failing to take necessary precautions to ensure footpaths, verges or trees are not damaged during works	500
9.2(1)(b)	Failing to ensure footpath remains in a safe and functioning state suitable for use by the public	500
9.2(1)(c)	Failing to notify local government of existing footpath damage prior to commencement of works	100
9.2(2)(a)	Failing to take reasonable precautions to prevent damage to footpath, verge or street tree	500
9.4	Failure to install or maintain a verge in accordance with the local laws	250
9.7	Installing or placing a prohibited landscaping feature on a verge	250
9.8	Failing to rectify damage caused to footpath, kerb, thoroughfare or carriageway when installing a verge	250
9.13(1)	Failing to obtain permit for temporary crossing	200
9.14(2)	Filing to comply with notice to remove crossing and reinstate kerb	250
10.1(a)	Planting of tree or plant which exceeds 500mm in height on local government property within 10metres from the truncation of an intersection	100
10.1(b)	Damaging lawn or garden, or remove any plant without authority	100
10.1(c)	Placing any fruit, substance or fluid on footpath which may create a hazard	100
10.1(d)	Damaging or interfering with signpost or structure on thoroughfare	200
10.1(e)	Riding any wheeled recreational device in a mall, arcade or verandah of a shopping centre	100
10.1(f)	Damaging pruning, injuring, poisoning, removing or killing a	500

City of Vincent Local Government Property Local Law 2020

10.2(1)(a) Digging a trench through a kerb or footpath without a permit 200 10.2(1)(b) Throwing or placing anything on a verge without a permit 200 10.2(1)(c) Causing obstruction to vehicle or person on thoroughfare without a permit 200 10.2(1)(d) Causing obstruction to water channel on thoroughfare without a permit 200 10.2(1)(e) Placing or draining offensive fluid on thoroughfare without a permit 200 10.2(1)(f) Damaging a thoroughfare 200 10.2(1)(g) Lighting a fire on a thoroughfare without a permit 200 10.2(1)(h) Felling tree onto thoroughfare without a permit 200 10.2(1)(i) Installing pipes or stone on thoroughfare without a permit 200 10.2(1)(j) Installing a hoist or other thing on a structure or land for use over a thoroughfare without a permit 200 10.2(1)(k) Creating a nuisance on a public place without a permit 200 10.2(1)(l) Placing a bulk rubbish container on a thoroughfare without a permit 200 10.2(1)(m) Interfering with anything on a thoroughfare without a permit 200 10.2(1)(m) Placing a planter box or pot on a footpath or thoroughfare 100 11.1 Failing to comply with notice given under local law where not specified in Schedule 1 13.4(2) Failure to hold or provide a current certificate of currency to an authorised person when requested 13.5 Failing to pay the applicable fee to enter, use or participate in an activity on local government property 13.6(1) Entering local government property or building other than through the proper entrance or without payment of the admission fee		tree, which includes a tree on a verge, thoroughfare or local government property without the approval of the local government	
10.2(1)(c) Causing obstruction to vehicle or person on thoroughfare without a permit 10.2(1)(d) Causing obstruction to water channel on thoroughfare without a permit 10.2(1)(e) Placing or draining offensive fluid on thoroughfare without a permit 10.2(1)(f) Damaging a thoroughfare 200 10.2(1)(g) Lighting a fire on a thoroughfare without a permit 200 10.2(1)(h) Felling tree onto thoroughfare without a permit 200 10.2(1)(i) Installing pipes or stone on thoroughfare without a permit 200 10.2(1)(j) Installing a hoist or other thing on a structure or land for use over a thoroughfare without a permit 200 10.2(1)(k) Creating a nuisance on a public place without a permit 200 10.2(1)(l) Placing a bulk rubbish container on a thoroughfare without a permit 10.2(1)(m) Interfering with anything on a thoroughfare without a permit 10.2(1)(m) Placing a planter box or pot on a footpath or thoroughfare 11.1 Failing to comply with notice given under local law where not specified in Schedule 1 13.4(2) Failure to hold or provide a current certificate of currency to an authorised person when requested 13.5 Failing to pay the applicable fee to enter, use or participate in an activity on local government property or building other than through the proper entrance or without payment of the admission fee	10.2(1)(a)	Digging a trench through a kerb or footpath without a permit	200
a permit 10.2(1)(d) Causing obstruction to water channel on thoroughfare without a permit 10.2(1)(e) Placing or draining offensive fluid on thoroughfare without a permit 10.2(1)(f) Damaging a thoroughfare 10.2(1)(g) Lighting a fire on a thoroughfare without a permit 200 10.2(1)(h) Felling tree onto thoroughfare without a permit 200 10.2(1)(i) Installing pipes or stone on thoroughfare without a permit 200 10.2(1)(j) Installing a hoist or other thing on a structure or land for use over a thoroughfare without a permit 200 10.2(1)(k) Creating a muisance on a public place without a permit 200 10.2(1)(l) Placing a bulk rubbish container on a thoroughfare without a permit 10.2(1)(m) Interfering with anything on a thoroughfare without a permit 200 10.2(1)(n) Placing a planter box or pot on a footpath or thoroughfare 100 11.1 Failing to comply with notice given under local law where not specified in Schedule 1 13.4(2) Failure to hold or provide a current certificate of currency to an authorised person when requested 13.5 Failing to pay the applicable fee to enter, use or participate in an activity on local government property 13.6(1) Entering local government property or building other than through the proper entrance or without payment of the admission fee	10.2(1)(b)	Throwing or placing anything on a verge without a permit	200
permit 10.2(1)(e) Placing or draining offensive fluid on thoroughfare without a permit 10.2(1)(f) Damaging a thoroughfare 10.2(1)(g) Lighting a fire on a thoroughfare without a permit 200 10.2(1)(h) Felling tree onto thoroughfare without a permit 200 10.2(1)(i) Installing pipes or stone on thoroughfare without a permit 200 10.2(1)(j) Installing a hoist or other thing on a structure or land for use over a thoroughfare without a permit 10.2(1)(k) Creating a nuisance on a public place without a permit 200 10.2(1)(l) Placing a bulk rubbish container on a thoroughfare without a permit 10.2(1)(m) Interfering with anything on a thoroughfare without a permit 200 10.2(1)(n) Placing a planter box or pot on a footpath or thoroughfare 100 11.1 Failing to comply with notice given under local law where not specified in Schedule 1 13.4(2) Failure to hold or provide a current certificate of currency to an authorised person when requested 13.5 Failing to pay the applicable fee to enter, use or participate in an activity on local government property 13.6(1) Entering local government property or building other than through the proper entrance or without payment of the admission fee	10.2(1)(c)		200
permit 10.2(1)(f) Damaging a thoroughfare 200 10.2(1)(g) Lighting a fire on a thoroughfare without a permit 200 10.2(1)(h) Felling tree onto thoroughfare without a permit 200 10.2(1)(i) Installing pipes or stone on thoroughfare without a permit 200 10.2(1)(j) Installing a hoist or other thing on a structure or land for use over a thoroughfare without a permit 200 10.2(1)(k) Creating a nuisance on a public place without a permit 200 10.2(1)(l) Placing a bulk rubbish container on a thoroughfare without a permit 10.2(1)(m) Interfering with anything on a thoroughfare without a permit 200 10.2(1)(n) Placing a planter box or pot on a footpath or thoroughfare 100 11.1 Failing to comply with notice given under local law where not specified in Schedule 1 13.4(2) Failure to hold or provide a current certificate of currency to an authorised person when requested 13.5 Failing to pay the applicable fee to enter, use or participate in an activity on local government property 13.6(1) Entering local government property or building other than through the proper entrance or without payment of the admission fee	10.2(1)(d)		200
10.2(1)(g) Lighting a fire on a thoroughfare without a permit 200 10.2(1)(h) Felling tree onto thoroughfare without a permit 200 10.2(1)(i) Installing pipes or stone on thoroughfare without a permit 200 10.2(1)(j) Installing a hoist or other thing on a structure or land for use over a thoroughfare without a permit 200 10.2(1)(k) Creating a nuisance on a public place without a permit 200 10.2(1)(l) Placing a bulk rubbish container on a thoroughfare without a permit 200 10.2(1)(m) Interfering with anything on a thoroughfare without a permit 200 10.2(1)(n) Placing a planter box or pot on a footpath or thoroughfare 100 11.1 Failing to comply with notice given under local law where not specified in Schedule 1 13.4(2) Failure to hold or provide a current certificate of currency to an authorised person when requested 13.5 Failing to pay the applicable fee to enter, use or participate in an activity on local government property 13.6(1) Entering local government property or building other than through the proper entrance or without payment of the admission fee	10.2(1)(e)		200
10.2(1)(h) Felling tree onto thoroughfare without a permit 200 10.2(1)(i) Installing pipes or stone on thoroughfare without a permit 200 10.2(1)(j) Installing a hoist or other thing on a structure or land for use over a thoroughfare without a permit 200 10.2(1)(k) Creating a nuisance on a public place without a permit 200 10.2(1)(l) Placing a bulk rubbish container on a thoroughfare without a permit 200 10.2(1)(m) Interfering with anything on a thoroughfare without a permit 200 10.2(1)(n) Placing a planter box or pot on a footpath or thoroughfare 100 11.1 Failing to comply with notice given under local law where not specified in Schedule 1 13.4(2) Failure to hold or provide a current certificate of currency to an authorised person when requested 13.5 Failing to pay the applicable fee to enter, use or participate in an activity on local government property 13.6(1) Entering local government property or building other than through the proper entrance or without payment of the admission fee	10.2(1)(f)	Damaging a thoroughfare	200
10.2(1)(i) Installing pipes or stone on thoroughfare without a permit 200 10.2(1)(j) Installing a hoist or other thing on a structure or land for use over a thoroughfare without a permit 200 10.2(1)(k) Creating a nuisance on a public place without a permit 200 10.2(1)(l) Placing a bulk rubbish container on a thoroughfare without a permit 200 10.2(1)(m) Interfering with anything on a thoroughfare without a permit 200 10.2(1)(n) Placing a planter box or pot on a footpath or thoroughfare 100 11.1 Failing to comply with notice given under local law where not specified in Schedule 1 13.4(2) Failure to hold or provide a current certificate of currency to an authorised person when requested 13.5 Failing to pay the applicable fee to enter, use or participate in an activity on local government property 13.6(1) Entering local government property or building other than through the proper entrance or without payment of the admission fee	10.2(1)(g)	Lighting a fire on a thoroughfare without a permit	200
Installing a hoist or other thing on a structure or land for use over a thoroughfare without a permit 10.2(1)(k) Creating a nuisance on a public place without a permit 200 10.2(1)(l) Placing a bulk rubbish container on a thoroughfare without a permit 10.2(1)(m) Interfering with anything on a thoroughfare without a permit 200 10.2(1)(m) Placing a planter box or pot on a footpath or thoroughfare 100 11.1 Failing to comply with notice given under local law where not specified in Schedule 1 13.4(2) Failure to hold or provide a current certificate of currency to an authorised person when requested 13.5 Failing to pay the applicable fee to enter, use or participate in an activity on local government property 13.6(1) Entering local government property or building other than through the proper entrance or without payment of the admission fee	10.2(1)(h)	Felling tree onto thoroughfare without a permit	200
a thoroughfare without a permit 10.2(1)(k) Creating a nuisance on a public place without a permit 200 10.2(1)(l) Placing a bulk rubbish container on a thoroughfare without a permit 10.2(1)(m) Interfering with anything on a thoroughfare without a permit 200 10.2(1)(n) Placing a planter box or pot on a footpath or thoroughfare 100 11.1 Failing to comply with notice given under local law where not specified in Schedule 1 13.4(2) Failure to hold or provide a current certificate of currency to an authorised person when requested 13.5 Failing to pay the applicable fee to enter, use or participate in an activity on local government property 13.6(1) Entering local government property or building other than through the proper entrance or without payment of the admission fee	10.2(1)(i)	Installing pipes or stone on thoroughfare without a permit	200
10.2(1)(1) Placing a bulk rubbish container on a thoroughfare without a permit 10.2(1)(m) Interfering with anything on a thoroughfare without a permit 200 10.2(1)(n) Placing a planter box or pot on a footpath or thoroughfare 100 11.1 Failing to comply with notice given under local law where not specified in Schedule 1 13.4(2) Failure to hold or provide a current certificate of currency to an authorised person when requested 13.5 Failing to pay the applicable fee to enter, use or participate in an activity on local government property 13.6(1) Entering local government property or building other than through the proper entrance or without payment of the admission fee	10.2(1)(j)		200
permit 10.2(1)(m) Interfering with anything on a thoroughfare without a permit 200 10.2(1)(n) Placing a planter box or pot on a footpath or thoroughfare 100 11.1 Failing to comply with notice given under local law where not specified in Schedule 1 13.4(2) Failure to hold or provide a current certificate of currency to an authorised person when requested 13.5 Failing to pay the applicable fee to enter, use or participate in an activity on local government property 13.6(1) Entering local government property or building other than through the proper entrance or without payment of the admission fee	10.2(1)(k)	Creating a nuisance on a public place without a permit	200
10.2(1)(n) Placing a planter box or pot on a footpath or thoroughfare 11.1 Failing to comply with notice given under local law where not specified in Schedule 1 13.4(2) Failure to hold or provide a current certificate of currency to an authorised person when requested 13.5 Failing to pay the applicable fee to enter, use or participate in an activity on local government property 13.6(1) Entering local government property or building other than through the proper entrance or without payment of the admission fee	10.2(1)(1)		100
Failing to comply with notice given under local law where not specified in Schedule 1 13.4(2) Failure to hold or provide a current certificate of currency to an authorised person when requested 13.5 Failing to pay the applicable fee to enter, use or participate in an activity on local government property 13.6(1) Entering local government property or building other than through the proper entrance or without payment of the admission fee	10.2(1)(m)	Interfering with anything on a thoroughfare without a permit	200
specified in Schedule 1 13.4(2) Failure to hold or provide a current certificate of currency to an authorised person when requested 13.5 Failing to pay the applicable fee to enter, use or participate in an activity on local government property 13.6(1) Entering local government property or building other than through the proper entrance or without payment of the admission fee	10.2(1)(n)	Placing a planter box or pot on a footpath or thoroughfare	100
authorised person when requested 13.5 Failing to pay the applicable fee to enter, use or participate in an activity on local government property 13.6(1) Entering local government property or building other than through the proper entrance or without payment of the admission fee	11.1		500
activity on local government property Entering local government property or building other than through the proper entrance or without payment of the admission fee	13.4(2)		250
through the proper entrance or without payment of the admission fee	13.5		100
14.1(1) Other offences not specified 100	13.6(1)	through the proper entrance or without payment of the admission	100
	14.1(1)	Other offences not specified	100

City of Vincent Local Government Property Local Law 2020

Schedule 2

Determinations

The following determinations are to be taken to have been made by the local government under clause 2.1.

PART 1 – PRELIMINARY

1.1 Definitions

In these determinations unless the context requires otherwise -

local law means the City of Vincent Local Government Property Local Law 2019.

1.2 Interpretation

Unless the context requires otherwise, where a term is used but not defined in a determination and that term is defined in the local law then the term shall have the meaning given to it in the local law.

1.3 Determinations

As at the date of gazettal of this local law, the local government has not made any determinations.

Date of Council Resolution	Date of Gazettal	Details of Amendment
08.07.2008	01.10.2008	Title and Schedule 2, Clause 1.1 – delete 2007 and replace it with 2008 Clause 5.2 – subclause (1) delete "or a community facility" also delete subclauses (1)(c), (1)(d), (4) and (5).
		Clause 13.4 – amended to be brought in line with the current standard wording for public liability insurance policies.
10.02.2009	27.02.2009	To amend the process for applications and permits, specify obligations of permit holders and conditions for signs.

This local law was made by the City of Vincent at an Ordinary Meeting held on (date).

The Common Seal of the City of Vincent was affixed by authority of a resolution of the Council in the presence of -

EMMA COLE,

MAYOR

DAVID MACLENNAN,

CHIEF EXECUTIVE OFFICER

Table of Am	endments	
Clause	Amendment	Reason
1.6	Definitions amended and/or deleted	Redundant definitions removed, definitions amended in accordance with current terminology/practice. Where a definition refers to another Act, that definition has been inserted below for ease of reference.
2.7(1)(c) and 2.8(1)(i)	Inclusion of 'drones' in regard to activities/prohibited activities such as flying/using a motorised aeroplane on certain properties	Suggestion based on increasing use of drones in public areas. Amendments reflect similar provisions in the Stirling Property Local Laws.
4.2	Additional clause inserted to deal with family change rooms etc. Specifies unisex change rooms/toilet blocks, cubicles may be used by any gender.	Reflects the change from designated male/female change rooms/toilets to unisex.
4.5	Removed definition of 'animal' and included a definition of 'flora' and a provision regarding damage/removal of flora.	Definition of animal is likely unnecessary as fauna is sufficiently descriptive. Inclusion of flora to prohibit damage/removal of flora from City property unless by an authorised person.
5.15	Re-ordering of how this clause is expressed and the inclusion of approvals that may be required by another relevant authority (e.g. WAPC, DPLH etc.).	Clarifies that the applicant may be required to obtain approval(s) from parties other than the City.
Part 6 (incl.	Definition of 'minor nature development' (taken from	DLGSC has advised that local laws should not refer to policy terms that are required
6.1(e))	Minor Nature Development Policy) and amendments to reflect relevant provisions of Signs and Advertising Policy.	to be complied with under the local law. Instead, relevant policy terms should be reflected in the provisions of the local laws. This is particularly relevant where it is proposed to enforce compliance with a clause of the local laws.
6.2	Amendments to remove requirement for permit for advertising signs in certain situations.	A permit for an advertising sign is not required if the sign is a minor nature development, does not exceed 500m in height or 0.5m² in area and is not illuminated/incorporate reflective materials. Advertising sign may not be permanently displayed on City property. Only one advertising sign per building or business may be displayed without a sign permit, all additional advertising signs (for building/business) must have a sign permit.
6.3	Amendments to conditions around portable direction signs that do not require a sign permit.	Increase to height restriction (from 500mm to 750mm) on signs. Only one portable direction sign per building or business may be displayed without a sign permit, all additional signs (for building/business) must have a sign permit.

6.4(2)	New sub-clause specifies requirements for person	Provides for the maintenance, stable design and removal of the sign by the person
	placing an advertising sign or portable direction sign on	displaying it.
	City property.	
6.8	Has been deleted and a simple discretion for the City to require a permit to display an election sign has been inserted.	Legal advice received by the City confirms that the requirement for a permit to display an election sign on City property may be considered unconstitutional as it interferes with the freedom of political communication. Case law also suggests that a prohibition on placing/displaying an election sign on City land may also be unconstitutional unless it can be shown that the prohibition is for a legitimate purpose – e.g. retaining amenity of the area or protecting against health and safety hazards. As a result, this clause has been deleted and replaced with a simple provision allowing the City to (in its discretion) require a permit to display an election sign. In conjunction with this, Administration has drafted an Election Sign Policy to regulate the display of election signs on City land. The Policy specifies that a permit under the local law will not be required if the candidate complies with the requirements of the Policy in regard to the placement of his/her election signs.
		The benefit of using the Policy to regulate election sign placement, is that the process of amending a policy is much simpler and faster than amending local laws. Therefore, if further case law develops on the subject of election signs, the Policy can be amended to reflect accordingly.
Part 7, Division 1	Division 1, clause 7.1 and 7.2 deleted.	These clauses are being moved to the Animals local laws.
Part 8	Significant amendments are required to fix the inconsistencies between this Part and the local law as a whole. The proposed amendments are set out below.	All permits granted under these local laws relate to the right to use local government property, they do not deal with approvals/permits granted under the P&D Act and related legislation.
8.1	New definitions section inserted.	New definitions provide clarity as to how this Part operates – i.e. the City requires security around building/development works where those works could damage local government property or infrastructure. As the local laws (as currently drafted) only provide for permits/approvals granted under the local laws themselves (not development approvals or building permits granted pursuant to the P&D Act or the Building Act), these definitions are required in order for the Part to function properly.

ORDINARY COUNCIL MEETING MINUTES

8.2	Inclusion of a bank guarantee as an alternative option	In order to perfect an interest in a security deposit or bond, the City would need to
	to a bond or security deposit.	register the deposit/bond on the Personal Property Securities Register. There is an
		argument that registration would not apply to bank guarantees. As PPSR registration
		is time consuming and causes significant administrative burden, a bank guarantee is
		suggested as an alternative option to a security deposit, at the City's discretion.
8.4	New clause requiring a 'developer' to provide a bank	Allows for the inclusion of a penalty for failure to provide the bank
	guarantee or security deposit to the City where	guarantee/security deposit. Engineering has requested this inclusion to deal with
	required to do so under the local laws.	continued issues with developers/builders refusing to pay.
Part 9 (Div	Amendments to Part 9 to incorporate relevant terms of	DLGSC has advised that local laws should not refer to policy terms that are required
2)	Policy No. 2.2.4 - Verge Treatments, Plantings and	to be complied with under the local law. Instead, relevant policy terms should be
	Beautification.	reflected in the provisions of the local laws. This is particularly relevant where it is
		proposed to enforce compliance with a clause of the local laws.
13.4(1)(f)	Minimum public liability insurance amount increased	This reflects the current requirements, including under the City's property
	from \$10million to \$20million.	management framework and leases.
Throughout	References to 'City' have been removed and replaced	Local government is defined (as the City of Vincent), 'City' is not a defined term.
	with 'local government'.	Ensures consistency throughout.
Schedule	Updated clause references to refer to correct/amended	Reflects above amendments.
	clause numbers and inserted new clauses where	
	penalties are to apply.	



Responsible directorate	Office of the Chief Executive Officer		
Responsible team	Corporate Strategy and Governance		
Responsible officer	Executive Manager Corporate Strategy and Governance		
Affected teams	Corporate Strategy and Governance, Rangers, Policy & Place		
Legislation / local law	Local Government Act 1995 (WA)		
requirements	Land Administration Act 1997 (WA)		
	Commonwealth of Australia Constitution Act		
	Electoral Act 1907 (WA)		
Relevant delegations	Nil.		
Related policy procedures and	City of Vincent Local Government Property Local Laws 2020		
supporting documentation	Clause 3 (vi) of City of Vincent Local Planning Policy No. 7.5.2 Signs and Advertising		
	Local Planning Scheme No. 2		

PURPOSE

This Election Signs Policy (**Policy**) governs how election signs may be displayed within the boundaries of the City of Vincent (**City**) during Federal, State or local elections. The Policy establishes a clear framework regulating how, where and for what period of time an election sign may be displayed.

OBJECTIVE

This Policy recognises the need for election signs to be displayed within the City during election periods while working to minimise health and safety hazards and ensuring the amenity of City Land is retained at all times.

SCOPE

This Policy applies to political parties and candidates promoting a party or individual participating in a State, Federal or local government election. The Policy does not apply to individuals, companies and businesses promoting or advertising a commercial business, trade, service or goods (see Local Planning Policy No. 7.5.2 Signs and Advertising).

POLICY

1. Election signs on private land

Page | 1 of 2 CM D20/84083



Signs on private land are subject to the objectives and requirements of the Local Planning Scheme and Local Planning Policy No. 7.5.2 Signs and Advertising Policy. The City **may** require the removal of a sign on private property if it poses a health or safety hazard.

2. Election signs on City Land

- (a) The City's Local Government Property Local Law 2020 (Local Law) generally requires a permit for signs on or within City Land.
- (b) Subject to the terms of this Policy, a permit for an election sign to be displayed on City Land will not be required under the Local Law where the sign is:
 - only displayed during the election period and removed within 48 hours after the election day:
 - (ii) free standing and not affixed to any existing tree, sign, post, power or light pole, or similar structure;
 - (iii) at least 3 metres from the edge of the carriageway and 0.5 metres from the footpath;
 - (iv) erected at least 50 metres from any intersection of thoroughfares
 - (v) not closer than 120 metres to a signalised intersection or 70 metres before any speed indicator sign;
 - (vi) not placed on a median strip, roundabout or other traffic control device;
 - (vii) not placed within an intersection;
 - (viii) not located in, or within 150 metres of, a 40kph school zone;
 - (ix) not placed so as to obstruct or impede:
 - (A) a footpath, thoroughfare or carriageway;
 - (B) the reasonable and/or safe use of City Land; or
 - (C) access to a place by any person;
 - placed so as not to obstruct or impede the vision of a driver of a vehicle entering or leaving a thoroughfare or crossing; and
 - (xi) not placed within 100 metres of any works on the City Land;
 - (xii) maintained in good condition;
 - (xiii) securely installed;
 - (xiv) not displaying only part of a message which is to be read with other separate signs in order to obtain the whole message; and
 - (xv) not located in a position which would suggest that the sign has the endorsement of the City, including on premises leased from the City by third parties.

3. Dimensions, materials and content of election signs

All election signs must not:

Page | 2 of 2 CM D20/84083



- be more than 1.5 square metres in area and no higher than 1.2 metres from the top of the sign to the natural ground level;
- (b) be illuminated (externally or internally), move, flash, be reflective, be fluorescent, rotate or otherwise cause a distraction to road users;
- (c) be self-adhesive;
- (d) advertise any organisation or person other than a political party or a registered candidate; or
- (e) use the City's logo or crest.

4. No election signs on City parks, reserves or City facilities

- (a) To ensure the amenity and safe use of City parks and reserves election signs are not permitted to be displayed on or within any City parks and/or reserves.
- (b) To reduce the risk that a sign on City facilities or City Land is interpreted as having the endorsement of the City, election signs are not permitted on or adjacent to municipal buildings, including Beatty Park Leisure Centre, Loftus Recreation Centre, Library, Civic Centre and Administration Building.
- (c) Paragraph 4(b) does not apply to any City Land or facility that is used as a polling place on an election day and signs may be displayed on City Land or City facilities that are used as a polling place on the election day.

5. Enforcement

- (a) Where a sign breaches this Policy, the Local Law or any other relevant law, or poses a health and safety hazard, the City will exercise its powers to ensure compliance and/or remove any health and safety hazard as appropriate.
- (b) In exercising its power under clause 5(a), the City will adopt the following approach:
 - (i) where an election sign is:
 - (A) displayed in a City park, reserve or on or adjacent to City municipal buildings;
 - displayed on City Land and is not free standing (i.e. it is affixed to an existing tree, sign, post, power or light pole, or similar structure on City Land); or
 - (C) poses a health or safety hazard in the opinion of a City officer,
 - the City may immediately remove and impound the election sign or issue an infringement notice for failure to obtain an election sign permit in accordance with the Local Law;
 - (ii) notwithstanding paragraph 5(b)(i), the City may remove and impound an election sign that is not in compliance with this Policy in response to a legitimate complaint (as determined by the City in its absolute discretion) being made to the City, subject to advising the candidate that the sign has been removed and impounded;
 - (iii) the following process will apply to the removal and impounding of signs:
 - (A) before removing the sign, the City will take a photograph of the sign in situ at the location where it has been displayed and mark the sign as non-complying;
 - (B) the sign will be held by the City for 48 hours during which time it will be available for collection by the candidate;
 - (C) if the sign is not collected within the 48 hours, the sign may be destroyed by the City;
 - (D) if an impounded sign is collected by the candidate and re-displayed in a location or manner that does not conform with this Policy, the sign will be removed and destroyed by the City without further warning; and
 - (E) signs that are not removed within two (2) days after the election day will be removed and destroyed without warning,

Page | 3 of 2 CM D20/84083



- (c) Signs must comply with the requirements of the Local Government Act 1995 (WA) and Electoral Act 1907 (WA) in regard to electoral material and ensure that the name and address of the person authorising the sign, and where relevant the name of the printer, appear at the foot or end of the sign. Similar provisions apply in relation to State and Federal elections. The City will refer any breaches of this requirement to the relevant Returning Officer.
- (d) Some thoroughfares within the district of the City are controlled by Main Roads Western Australia (MRWA) under the Main Roads (Control of Advertising) Regulations 1996 (WA). MRWA should be contacted before erecting a sign on a main road.

6. Election promotion

- (a) The Australian Electoral Commission and/or the Western Australian Electoral Commission may promote an election by displaying a sign on the City Land without a permit.
- (b) This Policy does not apply to the City promoting an election by displaying a sign on City Land.

DEFINITIONS

Carriageway means the bitumen or paved portion of a thoroughfare used or intended for use by vehicles.

City Land means all land held in fee simple or under the care, control or management of the City and includes road reserves.

Election day means the date of voting or polling for a Federal, State or local government election (as the case may be).

Election period means the period of sixty (60) days prior to a State or Federal election, or from the close of candidate nominations for a local government election (which occurs 37 days prior to the local government election day), and two (2) days after that election day.

Election sign means any sign which advertises any aspect of a forthcoming Federal, State or local government election and may include promoting a registered candidate or political party.

Footpath means a path set aside for use by pedestrians and cyclists that is on or runs through a road reserve, park, reserve or thoroughfare, and includes all that part of a thoroughfare lying between the edge of the carriageway and the property boundary nearest to that edge on the same side of the thoroughfare.

Private land means land within the boundaries of the City that is not City Land.

Sign includes a notice, flag, mark, structure or device on which may be shown words, numbers, expressions or symbols.

Thoroughfare means a road or other thoroughfare and includes structures or other things appurtenant to the thoroughfare that are within its limits such as a footpath.

OFFICE USE ONLY		
Initial Council adoption	DATE: <approval date="">, REF# <trim ref=""></trim></approval>	
Reviewed / Amended	DATE: <approval date="">, REF#: <trim ref=""></trim></approval>	
Next Review Date	DATE: <review date="">,</review>	

Page | 4 of 2 CM D20/84083

12.10 ELECTED MEMBERS PROFESSIONAL DEVELOPMENT - 2019/2020

Attachments: 1. Elected Members Professional Development Register <u>J.</u> Recommendation:

That Council:

1.

- 1. NOTES the professional development completed for the 2019/2020 financial year as recorded in the Elected Member Professional Development Register at Attachment 1; and
- 2. APPROVES publication of this register on the City's website in accordance with Section 5.127 of the Local Government Act 1995 and the <u>Elected Member Continuing Professional Development Policy</u>.

COUNCIL DECISION ITEM 12.10

Moved: Cr Topelberg, Seconded: Cr Castle

That the recommendation be adopted.

CARRIED UNANIMOUSLY "EN BLOC" (8-0)

(Cr Wallace was on approved leave of absence for the Meeting.)

Elected Member Professional Development Register



2019/2020 Financial Year

Elected Member	Course Title	Mandatory Training*	Progress
Mayor Emma Cole	WALGA - Serving on Council	Y	In progress
Mayor Emma Cole	WALGA - Meeting Procedures	Y	In progress
Mayor Emma Cole	WALGA - Understanding Local Government	Y	In progress
Mayor Emma Cole	WALGA - Conflicts of Interest	Y	In progress
Mayor Emma Cole	WALGA - Understanding Financial Reports and Budgets	Y	Course completed - assessment required
Cr Joanne Fotakis	WALGA - Planning Practices - The Essentials	N	Completed 18/09/2019
Cr Joanne Fotakis	WALGA - Integrated Strategic Planning - The Essentials	N	Completed 22/10/2019
Cr Joanne Fotakis	WALGA - Local Government and Mental Health Forum	N	Completed 25/10/2019
Cr Joanne Fotakis	Stakeholder Engagement Masterclass	N	Completed 09/08/2018
Cr Susan Gontaszewski	WALGA - Serving on Council	Y	In progress
Cr Susan Gontaszewski	WALGA - Meeting Procedures	Y	In progress
Cr Susan Gontaszewski	WALGA - Understanding Local Government	Y	In progress
Cr Susan Gontaszewski	WALGA - Conflicts of Interest	Y	In progress
Cr Susan Gontaszewski	WALGA - Understanding Financial Reports and Budgets	Y	Course completed - assessment required
Cr Dan Loden	WALGA - Serving on Council	Y	In progress
Cr Dan Loden	WALGA - Meeting Procedures	Y	Completed 23/01/2020
Cr Dan Loden	WALGA - Understanding Local Government	Y	Completed 17/01/2020
Cr Dan Loden	WALGA - Conflicts of Interest	Y	Completed 17/01/2020
Cr Dan Loden	WALGA - Understanding Financial Reports and Budgets	Y	In progress

Elected Member Professional Development Register



Elected Member	Course Title	Mandatory Training*	Progress
Cr Sally Smith	WALGA - Serving on Council	Y	Course completed 04/11/2019 & 05/11/2019
Cr Sally Smith	WALGA - Meeting Procedures	Y	Course completed - 07/11/2019
Cr Sally Smith	WALGA - Understanding Local Government	Y	In progress
Cr Sally Smith	WALGA - Conflicts of Interest	Y	In progress
Cr Sally Smith	WALGA - Understanding Financial Reports and Budgets	Y	Course completed 09/12/2019
Cr Ashley Wallace	WALGA - Serving on Council	Y	Course completed 04/11/2019 & 05/11/2019
Cr Ashley Wallace	WALGA - Meeting Procedures	Y	Course completed 10/12/2019
Cr Ashley Wallace	WALGA - Understanding Local Government	Y	In progress
Cr Ashley Wallace	WALGA - Conflicts of Interest	Y	In progress
Cr Ashley Wallace	WALGA - Understanding Financial Reports and Budgets	Y	Course completed 09/12/2019
Elected Members	Planning presentation by McLeods Solicitors	N	29/10/2019

^{*} The mandatory Elected Member Essentials Training comprises of five courses and all courses must be completed by Elected Members elected from October 2019 onwards within one year of election.

Elected Member Professional Development Register



2016 to 2019

Elected Member	Course Title	Progress
Mayor Emma Cole	WALGA - Professionally Speaking	Completed 20/06/2016
Mayor Emma Cole	WALGA - Understanding Financial Reports and Budgets	Completed 16/02/2016
Mayor Emma Cole	WALGA - Meeting Procedures & Debating	Completed 24/04/2014
Cr Alex Castle	WALGA - Understanding Financial Reports and Budgets	Completed 14/03/2018
Cr Alex Castle	WALGA - Planning Practices - Advanced	Completed 06/02/2018
Cr Alex Castle	WALGA - Meeting Procedures & Debating	Completed 02/02/2018
Cr Alex Castle	WALGA - Planning Practices - The Essentials	Completed 28/11/2017
Cr Alex Castle	WALGA - Introduction to Planning (eLearning)	Completed Online
Cr Alex Castle	WALGA - Conflicts of Interest (CLOSED)	Completed Online
Cr Joanne Fotakis	WALGA - Serving on Council	Completed 20/06/2018
Cr Joanne Fotakis	WALGA - Understanding Financial Reports and Budgets	Completed 14/03/2018
Cr Joanne Fotakis	WALGA - Meeting Procedures & Debating	Completed 02/02/2018
Cr Joanne Fotakis	WALGA - Conflicts of Interest (CLOSED)	Completed Online
Cr Joanne Fotakis	WALGA - Understanding Local Government for Elected Members (CLOSED)	Completed Online
Cr Susan Gontaszewski	WALGA - Understanding Financial Reports and Budgets	Completed 16/02/2016
Cr Jonathan Hallett	WALGA - Planning Practices - Advanced	06/02/2018
Cr Jonathan Hallett	WALGA - Planning Practices - The Essentials	05/02/2018
Cr Jonathan Hallett	WALGA - Serving on Council	01/02/2018
Cr Jonathan Hallett	WALGA - Meeting Procedures & Debating	11/12/2017
Cr Jonathan Hallett	WALGA - Understanding Financial Reports and Budgets	24/11/2017
Cr Jonathan Hallett	WALGA - Conflicts of Interest (CLOSED)	Completed Online
Cr Jonathan Hallett	WALGA - Understanding Local Government for Elected Members (CLOSED)	Completed Online

12.11 INFORMATION BULLETIN

Attachments:

- 1. Minutes Reconciliation Action Plan Working Group (RAPWG) 25 May 2020
- 2. COVID-19 Relief and Recovery Committee Meeting Minutes 2 June 2020 U
- 3. COVID-19 Relief and Recovery Committee Minutes 9 June 2020 U
- 4. COVID-19 Relief and Recovery Committee Minutes 16 June 2020 🗓 🖺
- 5. COVID-19 Relief and Recovery Committee Minutes 23 June 2020 🗓 🖺
- 6. COVID-19 Relief and Recovery Committee Minutes 30 June 2020 🖟 🖺
- 7. Statistics for Development Services Applications as at end of June 2020 U
- 8. Register of Legal Action and Prosecutions Monthly Confidential
- 9. Register of State Administrative Tribunal (SAT) Appeals Progress report as at 8 July 2020 I
- 10. Register of Applications Referred to the MetroWest Development Assessment Panel Current U
- 11. Register of Applications Referred to the Design Review Panel Current 🌡 🖺
- 12. Register of Petitions Progress Report July 2020 🗓 🖺
- 13. Register of Notices of Motion Progress Report July 2020 U
- 14. Register of Reports to be Actioned Progress Report July 2020 I

RECOMMENDATION:

That Council RECEIVES the Information Bulletin dated July 2020.

COUNCIL DECISION ITEM 12.11

Moved: Cr Topelberg, Seconded: Cr Castle

That the recommendation be adopted.

CARRIED UNANIMOUSLY "EN BLOC" (8-0)

(Cr Wallace was on approved leave of absence for the Meeting.)





RECONCILITATION ACTION PLAN WORKING GROUP

RECONCILIATION ACTION PLAN WORKING GROUP (RAPWG)
Monday, 25 May 2020 at 5:30
Venue: via Zoom Link

Attendees:

City of Vincent Councillors
Cr Dan Loden (Chair)
Cr Joshua Topelberg
Cr Jonathan Hallett

Community Representatives

Marilyn Lyford (ML)
Mikayla King (MK)
Jodey Brockhurst (JB)
Gordon Cole (GC)
Maxine Brahim (MB)

City of Vincent Officers

Virginia Miltrup – Executive Director Community & Business Services (VM)
Rosslind Ellis – Manager Marketing & Communications (RE)
Karen Balm – Senior Community Partner (KB)
Greg Hire – Community Partner (GH)

1. Welcome/Declaration of Opening

The meeting was opened at 5.36pm with Gordon Cole Welcoming the Group to Country.

2. Apologies

Community Representatives Ian Hale Roslyn Harley

3. Confirmation of the Minutes - 1 July 2019

The Minutes from the previous meeting held on 1 July 2019 were confirmed as a true and correct record.

4. Items for Discussion

4.1 The Role of a Working Group - Terms of Reference

The RAPWG introductions were made with members providing a brief overview.

VM advised that the primary role of the RAPWG is to ensure the deliverables contained within the Innovate Reconciliation Action Plan are actioned and completed appropriately. VM stated that the RAPWG were engaged to provide advice and support to the City and requires 6 community members present at each meeting to ensure a quorum.

The RAPWG will meet every two (2) months with the meetings scheduled for the last Monday of every second month.

ACTION: GH to organise for a calendar invite for upcoming meetings to be sent to RAPWG

Cr Loden commented on NAIDOC Week & Reconciliation Week and stated that the previous RAPWG's played a key role in providing comments and input into projects being developed by the City such as Banks Reserve Master Plan.

GC spoke of Whadjuk Northside's continued interest obtaining a community facility stating that they had recently submitted an Expression of Interest for the use of the Woodville Reserve facility. Whadjuk Northside have a facility in Balga, however, ideally, they would also like to be located within the City of Vincent.

Cr Topelberg commented on a great example of an idea that was generated by GC regarding Woodville Reserve and what the RAPWG can achieve stating that the RAPWG is a melting pot of ideas, which assists Council and adds community value.

VM spoke about the responsibilities of the RAPWG and stated that members of this group are the custodians of the Innovate Reconciliation Action Plan. The City is excited to receive the group's input and to have their assistance in bringing it to life.

JB enquired about the process for the next Reconciliation Action Plan (RAP). VM advised that Officers will commence developing the next RAP (Stretch) in early January for review by the RAPWG prior to being endorsed by Council and Reconciliation Australia.

Cr Loden asked how much time was needed for the next RAP which VM said would need to be finalised by July 2021. Cr Loden suggested that as with the Reflect RAP, the City should target Reconciliation Week or NAIDOC Week for the launch. JB enquired about the review process and allowing adequate time for this to occur and VM advised that Officers will review how the launch can be aligned to a milestone date.

Cr Loden remarked that Council needs to approve the RAP so Officers need to allow adequate time for the endorsement process.

4.2 <u>City of Vincent 'Innovate' Reconciliation Action Plan</u>

GC asked how the current RAP was progressing. KB provided a general update of the 'Innovate' RAP and advised that the City of Vincent were on schedule to meet the timeframes outlined for the deliverables. Like others, the City has been hindered due to COVID-19 but have adapted with online events being developed.

Cr Loden requested that the RAP Tracker be circulated to the RAPWG.

ACTION: 1) GH to arrange distribution of the RAP Tracker to the RAPWG with the minutes. 2) GH to place a review of the RAP Tracker on the Agenda for next meeting.

Expanding on GC's question, JB enquired as to how the community felt about the RAP and the feedback that has been received in terms of 'What's the feeling of the 'Innovate' RAP'.

KB commented that the community feedback received during events had been good. Externally the general feel was that the City was making progress and they were happy with the delivery to date. The community has been very receptive.

Cr Topelberg stated that City Staff and Council had engaged in Cultural Awareness training which proved invaluable to all.

4.3 Reconciliation Week Activities

GH provided an update on what was planned for National Reconciliation Week including

- Online video of Welcome to Country from Uncle Noel with Acknowledgement of Country from Mayor Emma Cole. The video also highlights the City's 9 registered Aboriginal sites;
- Online cooking classes with Marissa Verma from Bindi Bindi Dreaming with recipes;
- Online musical performance by Aboriginal Artist, Dan Riches.
- Internal Q & A with Carol Innes from Reconciliation WA; and
- Beaufort Street Sign and North Perth Common lights lit up in Reconciliation Week colours and traditional Aboriginal and Torres Strait Islander Colours

Cr Loden requested information and potential ideas be circulated to the RAPWG for NAIDOC Week.

ACTION: 1) GH to circulate information and ideas to RAPWG with minutes

Page 2 of 4

5. General Business

VM advised that there are grants available due to COVID-19 for Community Groups to apply for through the Leederville Gardens Trust. Groups and organisations who are Public Benevolent Institutions can apply, and out of cycle applications will be considered. The grant applications should target vulnerable people that are in distress or experiencing hardships.

VM also advised the group of the Arts Relief Funding that is currently available through the City which is for the production of artwork including paintings, sculptures and performance art. The City is encouraging Aboriginal artists to apply.

JB had asked whether this was advertised on Instagram. RE advised that as will all our grants, these are advertised on the City's social media platforms as well as the website.

KB informed the group that there was an Administrative error in regards to Terms of Reference for the RAPWG in the Council Report relating to membership tenure. Membership is for up to 2 years and as such the date will be amended at the June Ordinary Meeting of Council to reflect membership ending in October 2021, not October 2020.

GC requested that provision of finding a home for Whadjuk Northside Community Centre in the City of Vincent be placed as a re-occurring Agenda item. GC would also like to explore a City of Vincent local Aboriginal and Torres Strait Islander database to assist with engaging better with the local community and to enable them to get more involved. GC questioned how many students that attend Aranmore Catholic College actually reside in the City.

KB advised the group that the City had an Aboriginal Business Directory that is used by staff. It was agreed that a database of City of Vincent local Aboriginal and Torres Strait Islanders would assist the City in developing better relationships with the local community and would appreciate GC's assistance with this.

JB raised concerns around privacy. VM stated that the City would create a privacy statement that would detail how it was accessed, used and how we would protect the resident's information. KB stated that the information obtained would be internal only and would not be distributed. Participation in a database would be voluntary.

VM requested the removal of the Banner Project from Action Items as this has been completed.

ACTION: 1) GH to add Whadjuk Northside Community Centre as a standing item on the Agenda.
2) GH to work with GC to develop an Aboriginal and Torres Strait Islander database.

6. Close/Next Meeting

The Chairperson closed the meeting at 6:34pm. The next meeting is scheduled to be held on 27 July 2020.

Signed			
	Councillor	(Chairperson)	
Dated this		day of	20

Page 3 of 4

Attachment to RAPWG Minutes - 25 May 2020

Summary of Actions	Date	Status
GH to organise for a calendar invite for upcoming meetings to be sent to	30 June 2020	In progress
RAPWG		
GH to arrange distribution of the RAP Tracker to the RAPWG with the	30 June 2020	In progress
minutes		
GH to place RAP Tracker on Agenda for next meeting.	30 June 2020	In progress
GH to continue to work with GC to connect and consult with the local	30 July 2020	Not started
Whadjuk residents and develop a voluntary Aboriginal and Torres Strait		
Islander database, accompanied by a private statement.		
GH to provide information and ideas on NAIDOC Week events to RAPWG	30 June 2020	In progress
with minutes		
Human Resources to review the CATonline free demo	30 July 2020	Ongoing
GH to work with GC in obtaining a facility for Whadjuk Northside in City of	30 July 2020	In progress
Vincent	,	,

Page 4 of 4



MINUTES

COVID-19 Relief and Recovery Committee

2 June 2020

Table of Contents

1	Decla	ration of Opening / Acknowledgement of Country	3
2		gies / Members on Leave of Absence	
3	•	blic Question Time and Receiving of Public Statements	
		sponse to Previous Public Questions Taken On Notice	
4		rations of Interest	
5	Appli	cations for Leave of Absence	3
6	Confi	mation of Minutes	4
7	Busin	ess Arising	5
	7.1	COVID-19 Weekly Update AND WA Roadmap Phase 3 Update	5
	7.2	COVID-19 Budget Update	17
	7.3	Financial Assistance Recommendations for City Tenants - East Perth Football Club Inc.	21
8	Anno	uncements by Presiding Member (Without Discussion	24
9	Gene	al Business	24
10	Confi	dential Items/Matters For Which the Meeting May be Closed	24
11	Next I	Meeting	24
12	Closu	re	24

MINUTES OF CITY OF VINCENT COVID-19 RELIEF AND RECOVERY COMMITTEE E-MEETING, ACCESS AVAILABLE ON THE CITY'S WEBSITE HTTP://WEBCAST.VINCENT.WA.GOV.AU/ ON TUESDAY, 2 JUNE 2020 AT 5.00PM

PRESENT: Mayor Emma Cole Presiding Member

Cr Susan Gontaszewski South Ward Cr Alex Castle North Ward

IN ATTENDANCE: David MacLennan Chief Executive Officer

Andrew Murphy Executive Director Infrastructure &

Environment

Virginia Miltrup Executive Director Community &

Business Services

Meluka Bancroft Executive Manager Corporate Strategy &

Governance

Mark Fallows Manager Built Environment & Wellbeing

Wendy Barnard Council Liaison Officer

Media: Nil

Public: One member of the public.

1 DECLARATION OF OPENING / ACKNOWLEDGEMENT OF COUNTRY

The Presiding Member, Mayor Emma Cole declared the meeting open at 5.01pm and read the following Acknowledgement of Country statement:

"The City of Vincent would like to acknowledge the Traditional Owners of the land, the Whadjuk people of the Noongar nation and pay our respects to Elders past, present and emerging".

2 APOLOGIES / MEMBERS ON LEAVE OF ABSENCE

Nil

3 (A) PUBLIC QUESTION TIME AND RECEIVING OF PUBLIC STATEMENTS

No questions or statements were submitted prior to the Meeting. Public Question Time closed at approximately 5.01pm.

(B) RESPONSE TO PREVIOUS PUBLIC QUESTIONS TAKEN ON NOTICE

Nil

4 DECLARATIONS OF INTEREST

Nil

5 APPLICATIONS FOR LEAVE OF ABSENCE

Nil

6 CONFIRMATION OF MINUTES

COMMITTEE DECISION

Moved: Cr Castle, Seconded: Cr Gontaszewski

That the minutes of the COVID-19 Relief and Recovery Committee held on 26 May 2020 be confirmed.

CARRIED UNANIMOUSLY (3-0)

For: Mayor Cole, Cr Gontaszewski and Cr Castle

Against: Nil

7 BUSINESS ARISING

7.1 COVID-19 WEEKLY UPDATE AND WA ROADMAP PHASE 3 UPDATE

Attachments: 1. COVID-19 Relief & Recovery Implementation Plan 🗓 🖺

2. Communication Plan Update 🗓 🛣

RECOMMENDATION

That the COVID-19 Relief and Recovery Committee NOTES the update on the City's actions relating to the COVID-19 pandemic and the WA Roadmap for easing COVID-19 restrictions.

COMMITTEE DECISION ITEM 7.1

Moved: Cr Castle, Seconded: Cr Gontaszewski

That the recommendation be adopted.

CARRIED UNANIMOUSLY (3-0)

For: Mayor Cole, Cr Gontaszewski and Cr Castle

Against: Nil

COVID-19 RELIEF AND RECOVERY COMMITTEE MINUTES 2 JUNE 2020

COVID-19 Relief and Recovery Implementation Plan

Part 2 – Implementation Plan

2.1. Key Actions

			Responsible	Support		Timing				
	Key	Action	Team	Team	Short	Medium	Long	Completed	Status at 21 May 2020	Weekly update at 27 May 2020
Our Health and Wellbeing	1.2	Communications Plan developed including community messaging through website, social media and display at the City's facilities.	Marketing	Built Environment & Wellbeing	•				Focus this week has been on the communicating the reopening of facilities.	Updated via separate attachment to Weekly Update Report.
	1.5	Draft Public Health Plan, community education campaign and stakeholder engagement.	Built Environment & Wellbeing	Marketing		•	•		To be presented to Council Workshop.	Presented to Council Workshop with COVID-19 actions incorporated. Draft PHP presented to the July OMC.
	1.8	Ensure there is a strong presence to manage public health issues, as advocated by the Department of Health.	Built Environment & Wellbeing		•	•	•		FAQ's updated to most recent information. Most recent health department videos will be shared 21/05.	Sharing latest Health Department videos that align to Aboriginal Health outcomes.
	1.9	Continue to promote our role to maintain social distancing, hand hygiene, respiratory hygiene, stay home when sick and download the COVIDSafe app; and develop signage and tools to ensure consistent messaging across the City's facilities and parks. (Phase 2 Action).	Built Environment & Wellbeing Marketing		•			√	Shared and used the WA Health Departments flu season messaging across all City channels. Photo and media statement relating to Mayors flu jab Signage plan developed for all City facilities – Beatty Park and Customer Service installed.	Ongoing – a suite of documents, signs and tools have been developed and have been applied across the City's facilities, public spaces, and to businesses.
2. Our Community	2.3	Consideration of impacts of COVID-19 on City rate debtors.	Finance		•				City's Rates Hardship policy is currently being prepared and will be presented to Council for approval.	
	2.5	Budget and financial strategy for 2020/21 to consider a 0 yield increase and 0 fees and charges increase.	Finance			•			To form part of budget to OMC.	To form part of budget to OMC.
	2.7	Deliver programs funded through the Leederville Gardens trust fund and provide regular updates on progress of fundees.			•	•			Update to be provided as programs commence.	Update to be provided as programs commence.
	2.14	Consider arts industry relief using developer contribution cash-in-lieu funds from Percent for Art fund.	Marketing	Policy & Place Development & Design	•				EOI open.	EOI closed with 51 applications. Review to be completed by 9 June
	2.19	Consider events and initiatives to assist with economic rebound.	Policy & Place Marketing			•	•		Currently providing ongoing support to local businesses and meeting fortnightly with local town teams to discuss economic rebound opportunities.	Currently providing ongoing support to local businesses and meeting fortnightly with local town teams to discuss economic rebound opportunities. Leederville Connect arranged some entertainment to complement dine in at Leederville Village Square.
	2.20	Support local businesses and buy local. Maintain contact with local businesses to understand the support they need and share reputable information.	Policy & Place Marketing		•	•	•		Phase 2 of Open for Business now in development. Focus on business reopening stories and directory.	Phase 2 of Open for Business now in development. Focus on business reopening stories and directory.
		-							Business Newsletter sent on 15 May 2020 to local businesses and town teams.	Business Newsletter sent on 15 May 2020 to local businesses and town teams.
									The City is continuing to provide an advisory service to support local businesses in responding to the new restrictions.	The City is continuing to provide an advisory service to support local businesses in responding to the new restrictions.
									Leederville Village Square closed from 18 May 2020 for four weeks.	Leederville Village Square closed from 18 May 2020 for four weeks.
	2.22	Consider the use of cash in lieu for parking funds.	Policy & Place		•	•			Report to this COVID-19 meeting.	Update provided to COVID-19 Committee meeting on 26 May 2020.

Page 1 of 8

Item 7.1- Attachment 1

COVID-19 RELIEF AND RECOVERY COMMITTEE MINUTES 2 JUNE 2020

COVID-19 Relief and Recovery Implementation Plan

Kov Astion	Responsible Support Timing			Completed	Status at 24 May 2020	Weekly update at 27 May 2020		
Key Action	Team	Team	Short	Medium	Long	Completed	Status at 21 May 2020	Weekly update at 27 May 2020
Consider preparing a coincentive based policy p WA.		Development & Design	•	•	•	✓	The State Government announced amendments to the <i>Planning and Development Act 2005</i> that propose to allow developer contributions for the purpose of community benefit items. This will be considered as part of this action.	
 Consider measures to consider measures to community. 	ontinue support for Ranger Service	es Community Partnerships	•	•	•		Continuing to actively engage with stakeholders and WA Police.	
2.29 Gathering limit increase public spaces. (Phase 2		es	•			✓	Ongoing monitoring.	Monitoring systems have been put in place.
2.30 Bookings permitted for a parks and community had to 30 in parks. (Phase 2)	lls, and weddings of up Partnerships	Ranger Services	•	•		✓	Relaunch of Space to Co. Community Centre staff speaking with user groups re the restrictions & working to facilitate bookings again with an email acknowledgement/agreement from groups to abide by numbers (after hours bookings)	Community Facilities will re-open on 2 June. 34% of regular hirers are recommencing their activities from this date with 62% awaiting further easing of restrictions before recommencing and 4% cancelling all bookings this year.
								All sporting clubs on parks have recommenced training, however, only certain grades have commenced. Phase 3 may see the return of more teams.
2.32 Reopen the Community Seniors programs are re infection risk. (Phase 2	viewed to minimise Library Service	Built Environment & Wellbeing	•			✓	Community Centre due to reopen Monday 25 May 2020 – staff rearranging timetable of seniors programs to ensure maximum number is adhered to and to minimise cross over of participants. Updated the portal with new opening information.	
2.33 Reopen the Beatty Park limit of 20 patrons per p		•	•			√	COVID Safe Plans completed. Opening 21 May 2020 Mon to Friday 8:00am to 4:00pm. Members only for first 10 days to test systems. Indoor 25m pool and outdoor 50m pool only (max 20 people) and need to be booked through online app. All current memberships remain on suspension – additional trial membership created for all current members.	
Recommence Beatty Pathis area being segrega facility, with strictly no in pools. (Phase 2 Action).	ed into a separate Leisure Centre		•			✓	COVID Safe Plans completed. Opening 21 May 2020 Mon to Friday 8:00am to 4:00pm. Members only for first 10 days to test systems. Fitness studio 1 only (max 20 people) and need to be booked through online app. All current memberships remain on suspension – additional trial membership created for all current members.	Additional fitness classes have been added as these are well attended.
2.35 Provide advice to sporti training. (Phase 2 Action		Built Environment & Wellbeing	•			√	Ongoing communication with sporting clubs to inform requirements and provide checklists to address COVID safe requirements. Sporting clubs have recommenced non-contact training.	

Page 2 of 8

Item 7.1- Attachment 1

COVID-19 RELIEF AND RECOVERY COMMITTEE MINUTES 2 JUNE 2020

COVID-19 Relief and Recovery Implementation Plan

	Kov A	Responsible Support Timing		Completed	Status at 21 May 2020	Weekly update at 27 May 2020				
	Ney A	action	Team	Team	Short	Medium	Long	Completed	Status at 21 May 2020	Weekly update at 27 May 2020
		Commence recommissioning of drinking fountains and provide signage on healthy hygiene in proximity to the fountains. (Phase 2 Action).	Parks		•			✓	Remainder of drinking fountains to be considered for Phase 3.	
		Provide an advisory service to assist businesses and community facilities to develop COVID Safety Plans and complete COVID training. (Phase 2 Action).	Built Environment & Wellbeing	Policy & Place Marketing & Partnerships	•				Open for Business newsletter went out Thursday will information. Portal updated.	Continuing to provide an advisory service to local business to respond to Phase 2 restrictions.
		Support the resumption of dine-in at restaurants, cafes, bars and pubs; including providing assistance to measure floor areas to determine maximum permitted numbers based on the 4 square metre density rule. (Phase 2 Action).	Built Environment & Wellbeing Policy & Place	Development & Design	•			√	This service is being provided by the Strategy and Development Directorate across the City's businesses and community.	
		Engage with food businesses and other stakeholders to consider feasibility of outdoor eating areas in public spaces in town centres, noting Phase 2 and anticipating Phase 3 restrictions. (Phase 2 Action).	Policy & Place	Built Environment & Wellbeing Engineering	•				Process ongoing. Leederville Village Square closed from 18 May 2020 for four weeks to allow additional space to meet social distancing requirements.	Process ongoing. Leederville Village Square closed from 18 May 2020 for four weeks to allow additional space to meet social distancing requirements. Planning underway for potential Phase 3 requirements.
		Encourage people to return to their usual places of work and learning and encourage patrons to return to using public transport to support their local economy within public health requirements and guidelines. (Phase 2 Action).	Marketing		•				Messaging will be incorporated into COVID-19 related marketing where appropriate.	Will be part of the story telling component for Phase 2 of Open For Business
3. Our Organisation	3.3	Realign and reprioritise services, projects, staff and resources towards relief and recovery.	Office of the CEO		•	•	•	✓	Full service review underway to inform CBP and financial review.	
		Review planned asset maintenance programs to reschedule works to support recovery.	Engineering Parks	Finance	•	•	•		Full service review underway to inform CBP and financial review.	
		Review of 2019/20 budget and cash flow for fourth quarter 2019/21 and forecast impacts. Report to Council on these impacts and identify a budget strategy to address these impacts, including redirection of funding to response initiatives.	Finance		•			√		
	3.7	Workforce optimisation strategies.	Human Resources		•	•	•			Ongoing.
	3.8	Consider project readiness for potential State and Federal grant funding and further stimulus packages.	Engineering Policy & Place			•	•		To be presented to OMC.	To be presented to OMC.
	3.9	Investigation of rate smoothing payments.	Finance		•	•			To be presented to OMC.	To be presented to OMC.
		Health, Safety and wellness of organisation.	Human Resources		•	•	•			Ongoing.
	3.11	Gross Rental Value re-evaluation.	Finance		•	•			To be presented to OMC.	
	3.12	Develop best practice for returning to office where appropriate. (Phase 2 Action).	Human Resources	Built Environment & Wellbeing	•			✓		Finalised and circulated to staff 29 May 2020.
	3.13	Develop a technology roadmap to facilitate ongoing working from home and the office	ICT		•				Plan being developed.	Plan being developed.

Page 3 of 8

Item 7.1- Attachment 1

COVID-19 RELIEF AND RECOVERY COMMITTEE MINUTES 2 JUNE 2020

COVID-19 Relief and Recovery Implementation Plan

2.2. Completed actions

	Key Action	Responsible	Support		Timing		Completed
	Rey Action	Team	Team	Short	Medium	Long	Completed
1. Our Health & Wellbeing	1.1 Facility Plan developed for Beatty Park, Loftus Community Centre and Library and Local History Centre to implement public health directives.	Built Environment & Wellbeing	Beatty Park Library & Local History Centre	•			√
	1.3 Maintain customer service support and consider a range of measures to support ongoing community engagement using online and innovative practices.	Customer Service	Beatty Park Library & Local History Centre	•			✓
	1.4 Consider developing a local campaign for flu season vaccinations.	Built Environment & Wellbeing	Marketing		•		✓
	1.6 Engage with local businesses which support the City's public health (e.g. gyms, yoga), to encourage uptake of physical activity and wellbeing programs by the community.	Built Environment & Wellbeing	Marketing and Partnerships	•	•		✓
	1.7 Explore new opportunities for delivering fitness programs.	Beatty Park Leisure Centre		•	•		✓
	1.10 Provide hand hygiene stations at all City buildings. (Phase 2 Action).	Beatty Park Customer & Library Services	Built Environment & Wellbeing	•			✓
	1.11 Support the WA Government to develop COVID Safety Plans and Guidelines. (Phase 2 Action).	Built Environment & Wellbeing	CEO's Office	•			✓
2. Our Community	2.1 Waive interest on all outstanding rates and a suspension of new debt collection activities.	Finance		•			✓
•	2.2 Refund all cancelled bookings at City-owned properties or facilities.	Community Partnerships	Finance	•			✓
	2.4 Move to fortnightly payment of creditors.	Finance		•			✓
	2.6 Consider Expression of Interest for disbursement of significant Leederville Gardens trust funds to assist vulnerable residents impacted by COVID-19.	CEO Office	Finance	•			✓
	2.8 Expand Vincent Library e-book loans and Books on Wheels service.	Library & Local History Centre		•			✓
	2.9 Promote Meals on Wheels Service.	Customer and Library Services (Community Centre)	Marketing Community Partnerships	•			✓
	2.10 Explore opportunities to expand online library services.	Library & Local History Centre		•			✓
	2.11 Discuss with local businesses to implement changes to car parking to support take away and home delivery services.	Engineering	Policy & Place	•			✓
	2.12 Launched online planning applications for lodgement and tracking.	Development & Design	ICT	•			✓
	2.13 Expand Beaufort Street amnesty for change of use planning applications across Vincent.	Policy & Place	Development & Design	•			✓
	2.15 Consider all waste services with a focus on essential service provision for bin collection. Also green waste, junk verge waste. Liaise with WALGA regarding contingency planning across local government.	Waste		•			✓
	2.16 Consider timing of rollout of FOGO.	Waste		•			✓
	2.17 Maintain contact with clubs, community groups and stakeholders who use community facilities and sportsgrounds to assist in reviewing the financial and social impact of closures and cancellations.	Community Partnerships			•		✓
	2.18 Consider sponsorship, grants and relief packages for community groups, sporting clubs and local businesses.	Policy & Place Community Partnerships	Finance		•		√
	2.21 Advocate for rent relief for businesses affected by restrictions.	Policy & Place		•			✓
	2.25 Monitor public open space to educate community on social distancing measures.	Ranger Services Parks & Urban Green	Built Environment & Wellbeing	•	•	•	✓
	2.27 Maintain online information on health, building and planning requirements for Businesses.	Built Environment & Wellbeing Development & Design		•			✓

Page 4 of 8

Item 7.1- Attachment 1

COVID-19 RELIEF AND RECOVERY COMMITTEE MINUTES 2 JUNE 2020

COVID-19 Relief and Recovery Implementation Plan

	Van Astian	Responsible	Support			Commissed	
	Key Action	Team	Team	Short	Medium	Long	Completed
	2.28 Monitor and respond to easing of COVID-19 restrictions on food and other businesses.	Built Environment & Wellbeing	Marketing Policy and Place	•	•		√
	2.26 Vincent Community Support Network.	Community and Business Services		•	•	•	✓
	2.31 Reopen the Library and Local History Centre commencing with book borrowing services only, considering the 20 patron limit. (Phase 2 Action).	Customer & Library Services		•			✓
	2.41 Facilitate enhancements to Loftus Centre including WIFI.	ICT		•			✓
3. Our Organisation	3.1 Maintain ability for Council Members, Executive staff and community members to participate in Council Meetings.	Governance		•			✓
	3.2 Establish a Committee of Council to assisting responding effectively to COVID-19.	Governance		•			✓
	3.6 Seek deferral of OAG performance audit of Information Technology.	Governance	ICT	•			✓

2.3. Directives

The State Government issues directives to the City and across the State under the Emergency Management Act 2005 to respond to the emergency.

Date	Direction	Response
15 March 2020	Declaration of State of Emergency in respect of the pandemic caused by virus COVID-19:	Communication through emergency management networks.
	https://www.wa.gov.au/sites/default/files/2020-03/Declaration%20of%20State%20of%20Emergency.pdf	
16 March 2020	Declaration of Public Health State of Emergency: https://www.wa.gov.au/sites/default/files/2020-	City implemented all directives.
	03/Western%20Australia%20Declaration%20of%20Public%20Health%20State%20of%20Emergency.pdf	City monitoring the situation in the community and liaising with WA Police who hold emergency powers.
20 March 2020	Direction regarding deliveries and waste collection: https://www.dlgsc.wa.gov.au/docs/default-source/news/public-	Consider as part of Item 2.16.
	authorities-(delivery-of-goods-and-collection-of-rubbish-and-refuse)-directions.pdf.	

2.4. Announcements

The State and Federal Government, and other agencies and organisations make announcements in relation to COVID-19.

Date	Announcement	Response
12 March 2020 &	The Federal Government has announced a series of stimulus packages to support the Australian economy as it deals	Noted.
22 March 2020	with this challenge: https://treasury.gov.au/coronavirus.	
13 March 2020	Advice against holding non-essential public gatherings of more than 500 people from 16 March 2020:	 Outdoor events >500 people cancelled and advertising ceased.
	https://www.pm.gov.au/media/advice-coronavirus.	 Event stakeholders engaged on this announcement.
16 March 2020	Self-isolation required for all people entering Australia for a period of 14 days:	Directive implemented by the City.
	https://www.pm.gov.au/media/coronavirus-measures-endorsed-national-cabinet.	
16 March 2020	The State Government announced economic response and relief packages to support the Western Australian	Noted.
	economy as it deals with the impacts of COVID-19:	
	https://www.mediastatements.wa.gov.au/Pages/McGowan/2020/03/COVID-19-economic-response-Relief-for-	
	businesses-and-households.aspx.	
18 March 2020	Non-essential indoor gathering limited to 100 people, social distancing of 1.5metres and hygiene measures required:	 Documented management systems implemented at Beatty Park, Library and other facilities.
	https://www.pm.gov.au/media/update-coronavirus-measures.	Local businesses advised of this announcement.
20 March 2020	Four square metre density applied to indoor gatherings:	 Local businesses advised of this announcement.
	https://www.pm.gov.au/media/update-coronavirus-measures-0.	
22 March 2020	The following facilities were restricted from opening from midday local time 23 March 2020:	Beatty Park, Library and other community facilities closed.
	Pubs, registered and licenced clubs (excluding bottle shops attached to these venues), hotels (excluding	 Local businesses advised of this announcement.
	accommodation).	 Monitoring of local businesses implemented by the City.
	Gyms and indoor sporting venues.	
	Cinemas, entertainment venues, casinos, and night clubs.	
	Restaurants and cafes will be restricted to takeaway and/or home delivery.	
	Religious gatherings, places of worship or funerals (in enclosed spaces and other than very small groups and	
	where the 1 person per 4 square metre rule applies).	
	https://www.pm.gov.au/media/update-coronavirus-measures-220320.	
24 March 2020	Additional prohibited activities and venues to apply from 11.59pm (local time) 25 March 2020, including beauty	Local businesses advised of this announcement.
	therapists, health clubs, swimming pools, galleries, and restrictions on weddings, funerals and outdoor bootcamps:	
	https://www.pm.gov.au/media/update-coronavirus-measures-24-March-2020.	

Page 5 of 8

Item 7.1- Attachment 1

COVID-19 RELIEF AND RECOVERY COMMITTEE MINUTES 2 JUNE 2020

COVID-19 Relief and Recovery Implementation Plan

Date	Announcement	Response
29 March 2020	Public gatherings limited to two people, with some exceptions. Playgrounds, skate parks and outdoor gyms to close:	Playgrounds, skate parks and outdoor gym equipment closed.
	https://www.pm.gov.au/media/national-cabinet-statement.	Public spaces monitored.
30 March 2020	\$130 billion JobKeeper wage subsidy program announced: https://www.pm.gov.au/media/130-billion-jobkeeper-payment-keep-australians-job.	Information reviewed by the City.
31 March 2020	Minister Stephen Dawson (Environment) announced container deposit scheme June 2 launch has been deferred	Information reviewed by the City.
	https://www.mediastatements.wa.gov.au/Pages/McGowan/2020/03/Start-of-Containers-for-Change-deferred-due-to-COVID-19.aspx.	
3 April 2020	National Cabinet agreed that states and territories were best placed to address issues related to the impacts of	Noted. Awaiting State response.
5 April 2020	COVID19 and local governments. https://www.pm.gov.au/media/update-coronavirus-measures-030420 . Minister Rita Saffioti (Planning) announced Planning legislation changes to support COVID-19 response and recovery:	 Noted: Awaiting State response. Information reviewed by City. Awaiting further announcement of state wide measures to be implemented. City advocating on support for local governments.
	https://www.mediastatements.wa.gov.au/Pages/McGowan/2020/04/Planning-changes-support-COVID-19-response-	
7 April 2020	and-recovery.aspx. National Cabinet prepared a mandatory Code of Conduct in relation to Commercial Tenancies that is to be	Currently being reviewed to consider implications for Vincent hydrocos
7 April 2020	implemented by all States and Territories:	Currently being reviewed to consider implications for Vincent businesses.
	https://www.pm.gov.au/sites/default/files/files/national-cabinet-mandatory-code-ofconduct-sme-commercial-leasing-principles.pdf.	
9 April 2020	National Cabinet agreed to a nationally consistent approach to hardship support across the essential services (energy, water and rate) for households and small businesses. The Commonwealth is already taking action across the energy and telecommunications sectors to scale-up hardship support provided by those industries. State and territory governments agreed to adopt similar principles for the essential services within their remit, including water utilities and local governments:	Council at its Special Council Meeting 30 March 2020 agreed to freeze rates for 20/21 Budget year; defer debt recovery.
11 April 2020	https://www.pm.gov.au/media/update-coronavirus-measures-3. Minister Rita Saffioti (Planning) issued exemption notice for local planning approvals to support COVID-19 response:	Report has been prepared for COVID-19 Committee to consider Minister's exemptions and those planning
11 April 2020	https://www.mediastatements.wa.gov.au/Pages/McGowan/2020/04/Minister-issues-exemption-notice-for-local-planning-approvals aspx.	exemptions approved by Council 30 March 2020.
14 April 2020	Hon. Mark McGowan MLA announced introduction of urgent legislation to address commercial and residential tenancies impacted by rental distress due to COVID-19: https://www.mediastatements.wa.gov.au/Pages/McGowan/2020/04/New-laws-to-provide-support-for-commercial-and-residential-tenants-and-landlords.aspx.	The Commercial Tenancies (COVID-19 Response) Bill 2020 will introduce a moratorium on evictions for small commercial tenancies and provide a range of other measures to offer support for tenants in response to COVID-19, including the introduction of a code of conduct for landlords and tenants. Petential relief for Puripose tenants agrees the City. Petential relief for Puripose tenants agrees the City. The Commercial Tenancies (COVID-19 Response) and tenants in response to COVID-19, including the introduction of a code of conduct for landlords and tenants.
15 April 2020	Hon, David Templeman (Local Government) announced the Local Government Amendment (COVID-19 Response)	Potential relief for Business tenants across the City. Under this change, local governments would have the power to remove restrictions and reduce red tape in
10 7 (511) 2020	Bill 2020 amends the <i>Local Government Act</i> 1995 (the Act) in two key areas: • modifications or suspension of legislative provisions; and	order to support businesses and households during the current pandemic and consequent recovery. • Awaiting release of information.
	local government local laws. https://www.mediastatements.wa.gov.au/Pages/McGowan/2020/04/Local-Government-Act-changes-to-support-COVID-19-response.aspx .	
19 April 2020	WA Government announced the milestone of achieving 0 new COVID-19 cases. This also occurred on 21 April 2020.	Noted.
21 April 2020	Hon. Mark McGowan MLA and Hon John Quigley MLA announced moratorium and code of conduct to protect WA businesses.	

Page 6 of 8

Item 7.1- Attachment 1

COVID-19 RELIEF AND RECOVERY COMMITTEE MINUTES 2 JUNE 2020

COVID-19 Relief and Recovery Implementation Plan

 8 May 2020 National Cabinet announces three-step plan to gradually remove baseline restrictions and make Australia COVID-safe. Step 1 will focus on carefully reopening the economy, and giving Australians opportunities to return to work and social activities, including gatherings of up to 10 people, up to 5 visitors in the family home and some local and regional travel; Step 2 builds on this with gatherings of up to 20, and more businesses reopening, including gyms, beauty services and entertainment venues like galleries and cinemas; 	
 Step 1 will focus on carefully reopening the economy, and giving Australians opportunities to return to work and social activities, including gatherings of up to 10 people, up to 5 visitors in the family home and some local and regional travel; Step 2 builds on this with gatherings of up to 20, and more businesses reopening, including gyms, beauty 	
social activities, including gatherings of up to 10 people, up to 5 visitors in the family home and some local and regional travel; Step 2 builds on this with gatherings of up to 20, and more businesses reopening, including gyms, beauty	
regional travel; Step 2 builds on this with gatherings of up to 20, and more businesses reopening, including gyms, beauty	
Step 2 builds on this with gatherings of up to 20, and more businesses reopening, including gyms, beauty	
Step 3 will see a transition to COVID safe ways of living and working, with gatherings of up to 100 people	
permitted. Arrangements under step 3 will be the 'new normal' while the virus remains a threat. International	
travel and mass gatherings over 100 people will remain restricted;	
https://www.pm.gov.au/media/update-coronavirus-measures-08may20.	
10 May 2020 WA Government announces roadmap for easing COVID-19 restrictions with phase 2 coming into effect 18 May 2020 • Noted. CoV roadmap presented to 12 May 2020 Committee meeting.	
encouraging Western Australians to return to work, so the WA economy can further rebuild in a safe and measured	
way.	
https://www.mediastatements.wa.gov.au/Pages/McGowan/2020/05/The-WA-roadmap-for-easing-COVID-19-restrictions.aspx.	
11 May 2020 Hon. Roger Cook and Hon. Paul Papalia announce COVID safety plans key to reopening WA businesses with • Awaiting template release to distribute to applicable businesses.	
template being developed in consultation with key stakeholders, to be released later this week. • Need to consider how to assist non English speakers with completing.	
https://www.mediastatements.wa.gov.au/Pages/McGowan/2020/05/COVID-Safety-Plans-key-to-reopening-WA-	
businessesaspx.	
12 May 2020 Hon. David Templeman announces Local Government sector urged to take leadership role during phase 2 easing of Noted. CoV roadmap presented to 12 May 2020 Committee meeting.	
restrictions. • Actions underway to support.	
Mr Templeman urged the sector to focus on a number of initiatives over the coming week, including: Re-opening libraries and other local government facilities that comply with the new requirements;	
 Re-opening libraries and other local government facilities that comply with the new requirements, Helping the restaurant and hospitality sector by being as flexible as possible in letting businesses open up again, 	
particularly regarding alfresco operations;	
Moving back to conducting council and shire chamber meetings in person - while observing social distancing at	
all times - and with the public attending where possible;	
Promoting the new regional travel guidelines;	
Re-opening sport and recreation facilities where practicable;	
https://www.mediastatements.wa.gov.au/Pages/McGowan/2020/05/Local-Government-sector-urged-to-take-	
leadership-role_aspx.	
15 May 2020 WA Government announces COVID Safety Plan to be completed for WA Businesses to reopen particularly food businesses and sport and recreation venues. Health team and community partnerships have been working with local food community groups to provide guidance and checklists for completing COV.	
businesses and sport and recreation venues. https://www.mediastatements.wa.gov.au/Pages/McGowan/2020/05/Supporting-WA-businesses-re-opening-through-	ID Sale plans.
COVID-19, aspx.	
20 May 2020 WA government announces major planning reforms to drive economic recovery including: Noted. Reforms largely align with Council's exemptions approved 30 Marc	h 2020.
New approval process for significant developments.	
Small business exemptions.	
Minor residential development exemptions.	
https://www.mediastatements.wa.gov.au/Pages/McGowan/2020/05/Major-planning-reforms-to-drive-economic-	
recovery aspx.	
21 May 2020 WA Government fast tracks community sports grants to assist with COVID-19 recovery" For consideration.	
\$12 million in Community Sporting and Recreation Facilities Fund (CSRFF) grants brought forward to allow projects to commence sooner.	
Funding available for local governments, not-for-profit sport, recreation or community groups to improve local	
sporting facilities.	
Applications for grants of up to \$2 million will now open on 25 May 2020.	
https://www.mediastatements.wa.gov.au/Pages/McGowan/2020/05/McGowan-Government-fast-tracks-community-	
sport-grants-to-assist-with-COVID-19-recovery.aspx.	
22 May 2020 Australian Government announced a new \$500 million Local Roads and Community Infrastructure Program for local \$270,557 being granted to the City of Vincent.	
governments. 25 May 2020 The McGowan Government has approved a \$1.5 million support package for Western Australian artists during the Potential opportunity for Vincent residents.	
25 May 2020 The McGowan Government has approved a \$1.5 million support package for Western Australian artists during the COVID-19 emergency:	
The initiative was developed by the Art Gallery of WA Board and the Art Gallery of WA Foundation. The initiative was developed by the Art Gallery of WA Board and the Art Gallery of WA Foundation.	
 Aboriginal art centres and independent artists will share in up to \$525,000 towards a targeted acquisition 	
program to purchase existing works for the State Art Collection.	
 In addition, more than 350 WA artists will receive \$2,000 towards creating a State Art Collection archive. 	
https://www.mediastatements.wa.gov.au/Pages/McGowan/2020/05/Support-for-WA-artists-through-1-5-million-	
COVID-support-program.aspx,	

Page 7 of 8

Item 7.1- Attachment 1

COVID-19 RELIEF AND RECOVERY COMMITTEE MINUTES 2 JUNE 2020

COVID-19 Relief and Recovery Implementation Plan

Date	Announcement	Response
27 May 2020	The McGowan Government has announced a State Recovery Advisory Group has been appointed to guide WA's	
	COVID-19 recovery:	
	Group includes representatives from business, industry, not-for-profit organisations, UnionsWA, the public sector,	
	local government and the community.	
	State Government Ministers to lead industry stakeholder roundtable discussions to support development of State	
	Recovery Plan and Impact Statement.	
	https://www.mediastatements.wa.gov.au/Pages/McGowan/2020/05/State-Recovery-Advisory-Group-to-guide-WAs-	
	COVID-19-recovery.aspx.	

2.5. Requests

The State Government makes requests to Western Australian Local Governments to support recovery from COVID-19.

Date	Request	Response		
17 March 2020	Hon. Mark McGowan MLA requested that the local government sector freeze all local government household rates,	Consider as part of Action 2.5.		
	fees and charges in 2020/21 to ease the financial pressure on households and businesses.			
25 March 2020	Hon. Rita Saffioti MLA requested that the local government sector to use discretionary powers and planning	Consider as part of Action 2.15.		
	processes to both promote development and support businesses and adopt flexible approached to enforcement and			
	compliance actions for servicing supply of supermarkets during this period.			

2.6. Suggestions

During this time there are many suggestions and ideas put forward. Below is a summary of new ideas for the COVID-19 Committee to determine if they belong in the implementation table above.

Date	Suggestion	Response
1 April 2020	Suggestions from meeting with Town Teams and Town Team Movement 1 April 2020:	Response:
	 Create a business data base to share a business e-newsletter. Provide information from reputable sources. Continue to check in with local businesses and conduct health checks to understand support required. Advocate for rent relief for businesses affected by restrictions. Consider the use of percent for art funds for activations once restrictions are lifted. Consider the use of cash in lieu for parking funds. Consider preparing a community benefit incentive based policy position under Design WA. 	 Include a new action in the Implementation Table above. Include a new action in the Implementation Table above. Consider as part of Action 2.15. Include a new action in the Implementation Table above. Include a new action in the Implementation Table above. Completed.

2.7. Development Update

The COVID-19 Committee has a number of decision making abilities delegated from Council. The following table provides an update on development matters relevant to the COVID-19 Committee.

Date	Matter	Response
N/A	N/A	• N/A

2.8. Good News Stories

A place for innovative solutions to be shared.

Date	Story			
1 April 2020	Ilka have pivoted their business now designing and making scrubs for medical workers. Link: https://www.facebook.com/watch/?v=687702681996307.			
14 April 2020	RSLWA is encouraging all Aussies to get creative in a show of mateship this ANZAC Day – by standing in quiet contemplation at the end of their driveways, or on their balconies, at 6:00am on 25 April.			
15 April 2020	Rangers and Parks staff have been monitoring City reserves and public spaces to ensure social distancing is being maintained. Very few instances of non-compliance.			
15 April 2020	Big response to Beatty Park online Home Fitness Program over 2,500 daily views since launched. Increase of 300 followers.			
23 April 2020	Information postcards are being delivered to the Community by end of week. Casual staff from Beatty Park were employed for this task reducing distribution costs and providing employment opportunities.			
29 April 2020	Staff from Beatty Park have commenced scanning of hardcopy records to continue CBP item to digitise hardcopy property, planning and building files. This project usually requires contract staff and hire of a scanner, with staff			
	working from home this allows use of unused existing office scanners.			
6 May 2020	Working with the City's Health team Blake Street Merchant in North Perth have effectively adapted their café into a small corner store selling food essentials in response to the COVID-19 restrictions and reduced supplies.			
11 May 2020	First drive through COVID clinic in WA opened at No.391 Oxford Street, Mount Hawthorn.			

Page 8 of 8

Item 7.1- Attachment 1

COVID-19 RELIEF AND RECOVERY COMMITTEE MINUTES 2 JUNE 2020

COVID-19 Relief and Recovery Communication Status Report

Monday 18 May 2020 – Monday 1 June 2020

Communication Action	No. Action Alignment COVID-19 Relief & Recovery Strategy	Release Dates	Target Market	Communication Tools	Outcome
Reopening of Beatty Park, Library and Local History Centre members	1.1 1.2 1.3 1.7	Library – 15 May Beatty Park – 15 May	Residents Library Members Beatty Park Members Parents Seniors Home educators	Corporate Website – COVID-19 Portal City of Vincent Library and Local History Website Beatty Park Website City of Vincent Facebook City of Vincent Instagram City of Vincent Library Facebook City of Vincent Library Instagram E-newsletters x3	Library Website Updated 28 May to remove any reference to closure. Beatty Park Update website 19 May with trial timetables. Beatty Park Members week 1 survey 27 May was sent to all attendees to collect data relating to how the reopening was managed and seek any concerns. Healthy at Home content still supporting the physical classes and operation.
Signage plan to ensure consistent messaging across the City's facilities and parks	1.11 1.9 2.24	First set of installation 18 May Facility installation 28 May	Facility Users Community Groups Residents Business Owners	Printed material Digital Screens Handwashing stations Cleaning information	Customer Service Signage – Complete. Facility Signage – 28 May. Beatty Park Signage – Complete. Library Signage – Complete.
City involvement in Porch Place making international campaign with the Town Team Movement	1.3 1.5 2.27	28 May	Residents Ratepayers Business Owners Local and State Media	Media Release Corporate Website City of Vincent Facebook City of Vincent Instagram	Media pick up – TBC. 1043 reach on Facebook. 912 Website.
Inform community during preparation of City's annual budget in COVID-19 environment	2.5 2.19 2.21 3.3 3.5 3.8 3.9 3.11	21 May	Residents Ratepayers Business Owners Local and State Media	Media Release	21 May – Budget Review Media Release.
Promote the WA Health Department's messaging across all City channels	1.4	15 May Flu 16 May Flu 24 May Mental Health 24 May COVID Safe App 28 May Aboriginal Health	Residents	Corporate Website City of Vincent Facebook	Focus this week was on mental health, COVID Safe App, and Aboriginal Health. 4000 reached on social media.
Reopening of City Facilities for Community and Commercial users	1.1 1.2 1.6 2.3 2.16 2.17	20 May direct update 27 May website update 28 May Media	Facility User – Commercial Facility User – Community	Media Release Corporate Website	Direct communication with regular users starting 20 May. Space to Co to relaunch 2 June. Media Release 29 May.
Sports Clubs communications to return to facilities	2.11 2.21	11 May direct 18 May broader 28 May broader	Facility Users Community Groups Media	Media Release Corporate Website City of Vincent Facebook	28 May First week of training update and album.
Promote the closure of Leederville Village Square	2.22	11 May Media 20 May Socials	Residents Visitors Business Owners Local and State Media	Media Release Corporate Website City of Vincent Facebook Leederville Connect	873 Positive Response to Event.

Page 1 of 2

Item 7.1- Attachment 2 Page 15

COVID-19 RELIEF AND RECOVERY COMMITTEE MINUTES 2 JUNE 2020

COVID-19 Relief and Recovery Communication Status Report

Upcoming Communications Projects					
Communication Action	No. Action Alignment COVID-19 Relief & Recovery Strategy	Release Dates	Target Market	Communication Tools	Outcome
Promotion of online council meetings and provide easy simple instructions for access	1.3	12 May Meeting Module Launched 1 June	Residents Ratepayers Business Owners Local and State Media	Corporate Website City of Vincent Facebook City of Vincent Instagram E-newsletters City of Vincent You Tube	Future communications – week 1 June (TBC)
Development of specific support areas of the website for clubs, community groups and stakeholders who use community facilities and sportsgrounds	2.19 2.21	Est 12 June	Community Groups Sporting Groups Peak Bodies	Corporate Website City of Vincent Facebook	Facility, sportsground, club and community group information included on main COVID-19 webpage.
Open for Business Phase Two	2.19 2.20 2.37 2.38 2.39	Est 12 June	Residents Ratepayers Business Owners Local and State Media Town Teams	Corporate Website City of Vincent Facebook	Working with Place and Health teams to develop phase two and update directory.
Promotion of sponsorship, grants and relief packages for community groups, sporting clubs and local businesses	2.21 2.22 2.12 2.11	ТВС	Community Groups Sporting Groups Peak Bodies Business Owners Town Teams	Corporate Website City of Vincent Facebook	Notification of funding support available through Lotterywest and other agencies promoted to local businesses via E-news directly.
Development of broad community engagement and communication plan for Art Project	2.16	TBC	Creative Community NGO's Residents Ratepayers Business Owners Local and State Media	Corporate Website City of Vincent Facebook City of Vincent Instagram E-newsletters Postcards	Future Communications – pending.

Page 2 of 2

Item 7.1- Attachment 2

2 JUNE 2020

7.2 **COVID-19 BUDGET UPDATE**

Executive Summary - Budget Setting Process for 2020/21 - COVID-19 & Attachments: 1.

RECOMMENDATION

That the COVID-19 Relief and Recovery Committee NOTES the Budget setting process for 2020/21, given the impact of COVID-19 on the City's finances.

COMMITTEE DECISION ITEM 7.2

Moved: Cr Gontaszewski, Seconded: Cr Castle

That the recommendation be adopted.

CARRIED UNANIMOUSLY (3-0)

For: Mayor Cole, Cr Gontaszewski and Cr Castle

Against: Nil

Item 7.2 Page 17


Item 12.11- Attachment 2 Page 217

2 JUNE 2020

Budget Focus Areas - 2020/20201

- · Hardship provisions for ratepayers, tenants and community groups
- Ongoing support for vulnerable people
- Continuation of capital works ~ maintain assets
- Focus on core, quality service delivery
- · Maintain employment of permanent staff
- Economic rebound support for businesses and the local economy

COVID-19 BUDGET UPDATE - 2 JUNE 2020



Item 7.2- Attachment 1 Page 18

Item 12.11- Attachment 2 Page 218

COVID-19 RELIEF AND RECOVERY COMMITTEE MINUTES

2 JUNE 2020

Budget Approach

Our approach:

- Conservative and pessimistic outlook to estimates
- Use special purpose cash reserves to fund Community Grants
- Reduction in Discretionary Expenditure
- · Maintain permanent employment of staff
- · Quarterly budget reviews through the year


Revenue Forecast = reduction of \$9.8M

Key impacts to Revenue Forecast:

- No increase to fees & charges
- · No increase to rates yield
- Ministerial order dictating interest rate changes
- Mandatory Code of Conduct on Commercial Leases
 waive and defer lease payments
- Beatty Park Revenue 50% reduction
- Parking Revenue 50% reduction

Budget is currently under development and these details are subject to change

COVID-19 BUDGET UPDATE - 2 JUNE 2020



Item 7.2- Attachment 1 Page 19

Item 12.11- Attachment 2 Page 219

28 JULY 2020

CITY OF VINCENT

2 JUNE 2020

Capital Works Prioritisation

Our approach:

ORDINARY COUNCIL MEETING MINUTES

- · Projects remain on-hold for the year, unless:
 - The project can be resourced in-house, using existing employees ie keeps workforce gainfully employed
 - Business case presents an attractive cost benefit analysis, for example:
 - The project is cheaper to deliver now than later eg while facilities are closed
 - The project will deliver current or future savings eg solar panel installation
 - The project is urgent and necessary in the COVID-19 environment, ie community benefit
 - But in all cases, the City's capacity to pay ultimately determines project feasibility

COVID-19 BUDGET UPDATE - 2 JUNE 2020

Capital Works = reduction of \$1.5M

Capital Program Highlights:

- ✓ SOLAR PVC CONTINUES
- ✓ GREENING PROGRAM CONTINUES
- ✓ PARKS & OPEN SPACE MAINTAINED
- ✓ BEATTY PARK MAINTAINED
- ✓ COMMUNITY HUB ~ LOFTUS COMMUNITY CENTRE UPGRADE
- ✓ CITY IMPROVES ITS ASSET SUSTAINABILITY RATIO

Budget is currently under development and these details are subject to change

Item 7.2- Attachment 1 Page 20

2 JUNE 2020

7.3 FINANCIAL ASSISTANCE RECOMMENDATIONS FOR CITY TENANTS - EAST PERTH FOOTBALL CLUB INC.

Attachments:

- Summary of East Perth Football Club Inc.'s Financial Assistance Application Confidential
- 2. Proposed Financial Assistance to East Perth Football Club Inc 🗓 🛣

RECOMMENDATION

That the COVID-19 Relief and Recovery Committee (Committee):

- NOTES the amounts currently due and payable by East Perth Football Club Inc.'s (EPFC) to the City as follows:
 - 1.1 \$54,221.40 (including GST) for variable outgoings instalments 1 July 2019 to 30 March 2020; and
 - 1.2 \$19,398.04 (including GST) for turf maintenance charges incurred by the City between 25 May 2015 and 31 March 2017;
- 2. In accordance with section 6.12 of the *Local Government Act 1995*, APPROVES the following financial assistance to EPFC which is proportionate to EPFC's reduction in turnover calculated by the Chief Executive Officer as 70%:
 - 2.1 waiver of EPFC's obligation to pay 35% of rent and variable outgoings contributions becoming due and payable between 1 April 2020 and 30 June 2020, totalling \$7,057.77; and
 - 2.2 deferral of the EPFC's obligation to pay 35% of rent and variable outgoings contributions becoming due and payable between 1 April 2020 and 30 June 2020, totalling \$7,057.77;
- 3. APPROVES the Chief Executive Officer entering into a payment arrangement with EPFC for the payment of the deferred portion of EPFC's lease obligations (at Recommendation 2.2. above) along with the outstanding amounts (at Recommendation 1.1 above), totalling \$80,677.21, whereby the:
 - 3.1 repayment period will be 36 months taking into account EPFC's remaining lease term;
 - 3.2 repayment period will not commence prior to 1 October 2020 or such later date as agreed by the Chief Executive Officer; and
 - 3.3 repayment instalments will be made by equal monthly instalments of the deferred amount over the duration of the repayment period; and
- NOTES that the Chief Executive Officer will review EPFC's financial position in July 2020 and present a recommendation to the Committee in respect to any further financial assistance (if required).

Item 7.3 Page 21

Item 12.11- Attachment 2 Page 221

2 JUNE 2020

COMMITTEE DECISION ITEM 7.3

Moved: Cr Gontaszewski, Seconded: Cr Castle

That the recommendation be adopted.

CARRIED UNANIMOUSLY (3-0)

For: Mayor Cole, Cr Gontaszewski and Cr Castle

Against: Nil

Item 7.3 Page 22

Item 12.11- Attachment 2 Page 222

2 JUNE 2020

Proposed Financial Assistance					
East Perth Football Club – Rent \$697.09 per	month (including GST) VOs \$6,024.60 p	per month (including GST)			
35% Rent waiver	= \$243.98 p/m x 3 =	\$731.94			
35% VOs waiver	= \$2,108.61 p/m x 3 =	\$6,325.83			
	Total waived \$:	\$7,057.77			
35% Rent deferral	= \$243.98 p/m x 3 =	\$731.94			
35% VOs deferral	= \$2,108.61 p/m x 3 =	\$6,325.83			
	Total deferred \$:	\$7,057.77			
30% balance of Rent payable by tenant	= \$209.13 p/m x 3 =	\$627.38			
30% balance of VOs payable by tenant	\$5,422.14				

Repayment plan					
Deferred Rent and VOs	\$731.94 + \$6,325.83=	\$7,057.77			
VOs 2019/2020	1 July 2019 – 31 March 2020	\$54,221.40			
Turf maintenance charges	25/5/2015 – 31/3/2017	\$19,398.04			
	Total owing \$:	\$80,677.21			
Repayment plan	\$2,241.03 p/m x 36* months =	\$80,677.21			

Item 7.3- Attachment 2 Page 23

2 JUNE 2020

8 ANNOUNCEMENTS BY PRESIDING MEMBER (WITHOUT DISCUSSION)

The Presiding Member acknowledged the work that the Administration is doing, particulatly that reactions to the changing environment have been prompt and informative.

9 GENERAL BUSINESS

Nil

10 CONFIDENTIAL ITEMS/MATTERS FOR WHICH THE MEETING MAY BE CLOSED

Nil

11 NEXT MEETING

9 June 2020

- COVID-19 Weekly Update
- Community Benefit Incentives Policy

16 June 2020

- COVID-19 Weekly Update
- Financial Assistance Recommendations for City Tenants Belgravia Leisure

12 CLOSURE

There being no further business, the Presiding Member, Mayor Emma Cole, declared the meeting closed at 5.46pm with the following persons present:

PRESENT: Mayor Emma Cole Presiding Member
Cr Susan Gontaszewski South Ward

Cr Alex Castle North Ward

IN ATTENDANCE: David MacLennan Chief Executive Officer

John Corbellini Executive Director Strategy &

Development

Andrew Murphy Executive Director Infrastructure &

Environment

Virginia Miltrup Executive Director Community &

Business Services

Meluka Bancroft Executive Manager Corporate Strategy &

Governance k Fallows Manager Rui

Mark Fallows Manager Built Environment & Wellbeing

Wendy Barnard Council Liaison Officer

Public: One member of the public.

These Minutes were confirmed by the Committee as a true and accurate record of the Meeting of the COVID-19 Relief and Recovery Committee held on 2 June 2020.

Signed: Mayor Emma Cole

Dated

Page 24

Item 12.11- Attachment 2 Page 224



MINUTES

COVID-19 Relief and Recovery Committee

9 June 2020

Item 12.11- Attachment 3 Page 225

9 JUNE 2020

Table of Contents

1	Decla	ration of Opening / Acknowledgement of Country	3
2	Apolo	gies / Members on Leave of Absence	3
3	(A) Pı	blic Question Time and Receiving of Public Statements	3
		sponse to Previous Public Questions Taken On Notice	
4	Decla	rations of Interest	4
5	Appli	cations for Leave of Absence	4
6	Confi	mation of Minutes	4
7	Busin	ess Arising	5
	7.1	COVID-19 Weekly Update	5
	7.2	Financial Assistance Recommendations for City Tenants - Subiaco Football Club	18
	7.3	Leederville Garden Inc. Trust - COVID-19 Relief Fund Recommendations - Foodbank, and additional allocation of funds	20
8	Anno	uncements by Presiding Member (Without Discussion)	23
9	Gene	al Business	23
10	Confi	dential Items/Matters For Which the Meeting May be Closed	23
11	Next I	Meeting	23
12	Closu	re	23

9 JUNE 2020

MINUTES OF CITY OF VINCENT
COVID-19 RELIEF AND RECOVERY COMMITTEE
E-MEETING, ACCESS AVAILABLE ON THE CITY'S WEBSITE

HTTP://WEBCAST.VINCENT.WA.GOV.AU/
AND ADMINISTRATION AND CIVIC CENTRE

244 VINCENT STREET, LEEDERVILLE ON TUESDAY, 9 JUNE 2020 AT 5.00PM

PRESENT: Mayor Emma Cole Presiding Member

Cr Susan Gontaszewski South Ward
Cr Alex Castle North Ward

IN ATTENDANCE: David MacLennan Chief Executive Officer

Andrew Murphy Executive Director Infrastructure &

Environment

Virginia Miltrup Executive Director Community &

Business Services

Meluka Bancroft Executive Manager Corporate Strategy &

Governance

Mark Fallows Manager Built Environment & Wellbeing

Wendy Barnard Council Liaison Officer

Public: No members of the public.

1 DECLARATION OF OPENING / ACKNOWLEDGEMENT OF COUNTRY

The Presiding Member, Mayor Emma Cole declared the meeting open at 5.11pm and read the following Acknowledgement of Country statement:

"The City of Vincent would like to acknowledge the Traditional Owners of the land, the Whadjuk people of the Noongar nation and pay our respects to Elders past, present and emerging".

2 APOLOGIES / MEMBERS ON LEAVE OF ABSENCE

Nil

3 (A) PUBLIC QUESTION TIME AND RECEIVING OF PUBLIC STATEMENTS

The following questions and statements were submitted prior to the Meeting and were read out by the Executive Manager Corporate Strategy and Governance. Administrations' responses will be provided in the Agenda for the 16 June 2020 COVID-19 Relief and Recovery Committee Meeting.

3.1 Dudley Maier

Item 7.3 Leederville Gardens Trust

At the 30 March meeting of Council I asked if funds from the Leederville Gardens Trust fund will be limited to projects within the City. The response stated that "the EOI specifies that the funds are being made available for the provision of relief and support of residents (including homeless residents) within the municipality of Vincent".

Further, clause 1 of Item 7.3 refers to "the provisions of urgent relief to people in the City of Vincent". I take these to mean that the funds can only be spent on residents within Vincent, including homeless residents.

- 1. Given the response to my previous question, what steps have the Administration put in place to ensure that the funds given to Foodbank will only be spent on Vincent residents?
- 2. What steps have the Administration put in place to ensure that the funds shown in Attachment 1 will only be spent on residents of the City of Vincent?

9 JUNE 2020

- 3. Will the community have access to the acquittal reports of all funds identified in Attachment 1? If not, why not?
- 4. On 28 April the Committee approved \$20,000 to be distributed to "eligible seniors, people in hardship and the vulnerable" without clearly identifying what the criteria are for this group or groups. Given that the distribution of these funds has been delegated to a third party, People Who Care, what criteria will be applied and how will the City determine that the recipients meet those criteria?

Arts Relief Grants

- 5. Given that a requirement to obtain an Arts Relief Grant is an ABN, which in turn qualifies the artist to apply for JobKeeper payments if they demonstrate a loss of income due to Covid restrictions, will the City only be providing grants to artists who are not already receiving JobKeeper payments, or will people receiving JobKeeper payments also be eligible?
- 6. Will the City only consider artists who had an ABN prior to 25 May?
- 7. If the answer to that is 'no', does the City consider that people requesting a grant but who previously did not have an ABN to be genuine artists who relied on their art to provide an income?

There being no further speakers, Public Question Time closed at approximately 5.14pm.

(B) RESPONSE TO PREVIOUS PUBLIC QUESTIONS TAKEN ON NOTICE

Nil

4 DECLARATIONS OF INTEREST

Nil

5 APPLICATIONS FOR LEAVE OF ABSENCE

Nil

6 CONFIRMATION OF MINUTES

COMMITTEE DECISION

Moved: Cr Gontaszewski, Seconded: Cr Castle

That the minutes of the COVID-19 Relief and Recovery Committee held on 2 June 2020 be confirmed.

CARRIED UNANIMOUSLY (3-0)

For: Mayor Cole, Cr Gontaszewski and Cr Castle

Against: Nil

Page 4

Item 12.11- Attachment 3 Page 228

9 JUNE 2020

7 BUSINESS ARISING

7.1 COVID-19 WEEKLY UPDATE

Attachments: 1. COVID-19 Relief & Recovery Implementation Plan &

2. Communication Plan Update 🗓 🛣

RECOMMENDATION

That the COVID-19 Relief and Recovery Committee NOTES the update on the City's actions relating to the COVID-19 pandemic.

COMMITTEE DECISION ITEM 7.1

Moved: Cr Castle, Seconded: Cr Gontaszewski

That the recommendation be adopted.

CARRIED UNANIMOUSLY (3-0)

For: Mayor Cole, Cr Gontaszewski and Cr Castle

Against: Nil

Item 12.11- Attachment 3 Page 230

COVID-19 RELIEF AND RECOVERY COMMITTEE MINUTES 9 JUNE 2020

COVID-19 Relief and Recovery Implementation Plan

Part 2 – Implementation Plan

2.1. Key Actions

	Key Action	Responsible	Support		Timing		Completed	Status at 28 May 2020	Weekly update as at 4 June 2020
	Key Action	Team	Team	Short	Medium	Long	Completed	Status at 28 May 2020	Weekly update as at 4 June 2020
Our Health and Wellbeing	1.2 Communications Plan developed including community messaging through website, social media and display at the City's facilities.	Marketing	Built Environment & Wellbeing	•				Updated via separate attachment to Weekly Update Report.	Updated via separate attachment to Weekly Update Report.
	Draft Public Health Plan, community education campaign and stakeholder engagement.	Built Environment & Wellbeing	Marketing		•	•		Presented to Council Workshop with COVID-19 actions incorporated. Draft PHP to be presented to the July OMC.	
	1.8 Ensure there is a strong presence to manage public health issues, as advocated by the Department of Health.	Built Environment & Wellbeing		•	•	•		Sharing latest Health Department videos that align to Aboriginal Health outcomes.	
	1.12 Revise all of the City's COVID Safety plans to accommodate Phase 3 requirements	Built Environment & Wellbeing	Various Teams		•				COVID Safety Plans are being updated prior to implementing Phase 3.
2. Our Community	2.3 Consideration of impacts of COVID-19 on City rate debtors.	Finance		•					Will be covered as part of the City's hardship guidelines. Planned to go to OMC on the 16 June 2020
	2.5 Budget and financial strategy for 2020/21 to consider a 0 yield increase and 0 fees and charges increase.	Finance			•			To form part of budget to OMC.	This has been incorporated into the 2020/21 budget and will be considered by council at the 28 July 2020 OMC
	2.7 Deliver programs funded through the Leederville Gardens trust fund and provide regular updates on progress of fundees.	Governance		•	•			Update to be provided as programs commence.	Funds allocated to five PBIs- People Who Care Inc, St Vincent de Paul, Ruah, UnitingCare West and YMCA. Grant agreements are being finalised by these PBI'S. All grants will be subject to an acquittal process.
									Local food service providers have been invited to submit a proposal for the allocation of funds. The proposals will be presented to the 9 June 2020 Committee Meeting.
	Consider arts industry relief using developer contribution cash-in-lieu funds from Percent for Art fund.	Marketing	Policy & Place Development & Design	•				EOI closed with 51 applications. Review to be completed by 9 June	Review to be completed by 9 June 2020.
	Consider events and initiatives to assist with economic rebound.	Policy & Place Marketing			•	•		Currently providing ongoing support to local businesses and meeting fortnightly with local town teams to discuss economic rebound opportunities.	
								Leederville Connect arranged some entertainment to complement dine in at Leederville Village Square.	
	2.20 Support local businesses and buy local. Maintain contact with local businesses to understand the support they need and share	Policy & Place Marketing		•	•	•		Phase 2 of Open for Business now in development. Focus on business reopening stories and directory.	Business Newsletter to be sent the week of 2 June 2020 with relevant updates for Phase 3.
	reputable information.							Business Newsletter sent on 15 May 2020 to local businesses and town teams.	The City is continuing to provide an advisory service to support local businesses in responding to the new restrictions in Phase 3.
								The City is continuing to provide an advisory service to support local businesses in responding to the new restrictions.	Leederville Village Square closed from 18 May 2020 for four weeks. The City has received feedback that a closure for a part of the week may be more suitable than full closure 24 hours a day, seven days per week. The City is
								Leederville Village Square closed from 18 May 2020 for four weeks.	currently investigating this matter to determine if it is able to adjust the closure in response to this feedback.

Page 1 of 9

Item 7.1- Attachment 1

COVID-19 RELIEF AND RECOVERY COMMITTEE MINUTES 9 JUNE 2020

COVID-19 Relief and Recovery Implementation Plan

Key Action	Responsible	Support		Timing		Completed	Status at 28 May 2020	Weekly update as at 4 June 2020
Ney Action	Team	Team	Short	Medium	Long	Completed	Status at 26 may 2020	Weekly update as at 4 June 2020
2.22 Consider the use of cash in lieu for parking funds.	Policy & Place		•	•			Update provided to COVID-19 Committee meeting on 26 May 2020.	The City is currently developing a cash in lieu expenditure plan and procedure in consultation with the Town Teams to support projects in the City's Town Centre's.
2.24 Consider measures to continue support for homeless community.	Ranger Services	Community Partnerships	•	•	•			Ongoing engagement with outreach providers and WAPOL. Participation in six-weekly Outreach Collaboration Meetings to keep informed about developments across the sector. Participation in weekly meetings with City of Perth, WALGA and other LGAs to discuss rough sleeper observations, responses and opportunities for collaboration in this space. Some accredited service providers within the City of Perth who would usually operate from the dedicated Moore Street homeless services precinct have been providing approved roving services within the City of Perth during COVID-19. Expanded service delivery from the Moore Street site is expected to re-commence from 6 June with the easing of physical distancing restrictions
2.37 Provide an advisory service to assist businesses and community facilities to develop COVID Safety Plans and complete COVID training. (Phase 2 Action).	Built Environment & Wellbeing	Policy & Place Marketing & Partnerships	•				Continuing to provide an advisory service to local business to respond to Phase 2 restrictions.	Continuing into Phase 3.
Engage with food businesses and other stakeholders to consider feasibility of outdoor eating areas in public spaces in town centres, noting Phase 2 and anticipating Phase 3 restrictions. (Phase 2 Action).	Policy & Place	Built Environment & Wellbeing Engineering	•				Process ongoing. Leederville Village Square closed from 18 May 2020 for four weeks to allow additional space to meet social distancing requirements. Planning underway for potential Phase 3 requirements.	Leederville Village Square closed from 18 May 2020 for four weeks. The City has received feedback that a closure for a part of the week may be more suitable than full closure 24 hours a day, seven days per week. The City is currently investigating this matter to determine if it is able to adjust the closure in response to this feedback. The City is continuing to relax requirements to enable businesses to use parklets and alfresco dining options to comply with restrictions during Phase 3.
2.40 Encourage people to return to their usual places of work and learning and encourage patrons to return to using public transport to support their local economy within public health requirements and guidelines. (Phase 2-Action).	Marketing		•				Will be part of the story telling component for Phase 2 of Open For Business	Thuse o.
2.42 Broaden scope of services at the Library and Local History Centre, Community Centre, Beatty Park Leisure Centre and community halls in line with Phase 3.	Library and Customer Services Beatty Park Community Partnerships	Built Environment and Wellbeing		•				This will be implemented. Refer to weekly update report.
2.43 Re-open playgrounds, skate parks and outdoor gym equipment	Parks			•				Planned for 6 June 2020.

Page 2 of 9

Item 7.1- Attachment 1

COVID-19 RELIEF AND RECOVERY COMMITTEE MINUTES 9 JUNE 2020

COVID-19 Relief and Recovery Implementation Plan

		Kov	Action	Responsible	Support		Timing		Completed	Status at 28 May 2020	Weekly update as at 4 June 2020
		Rey	Action	Team	Team	Short	Medium	Long	Completed	Status at 20 may 2020	Weekly update as at 4 Julie 2020
3	. Our Organisation	3.4	Review planned asset maintenance programs to reschedule works to support recovery.	Engineering Parks	Finance	•	•	•			Wholly dependent upon budget allocations. At this time we have assumed a nil increase in operating budgets for 2020/21 and as a result there are limited opportunities to increase asset maintenance over that already planned. At best we can bring some maintenance forward but it will likely impact upon the second half of the year.
		3.7	Workforce optimisation strategies.	Human Resources		•	•	•			
		3.8	Consider project readiness for potential State and Federal grant funding and further stimulus packages.	Engineering Policy & Place			•	•		Ongoing.	
		3.9	Investigation of rate smoothing payments.	Finance		•	•			To be presented to OMC.	
		3.10	Health, Safety and wellness of organisation.	Human Resources		•	•	•		To be presented to OMC.	
		3.11	Gross Rental Value re-evaluation.	Finance		•	•			Ongoing.	Rates smoothing will be implemented for 2020/21 rate year.
		3.13	Develop a technology roadmap to facilitate ongoing working from home and the office	ICT		•				Plan being developed.	The revaluation has been incorporated into the 2020/21 budget.

2.2. Completed actions

	Key Action	Responsible	Support		Timing		Completed
	Rey Action	Team	Team	Short	Medium	Long	Completed
1. Our Health & Wellbeing	1.1 Facility Plan developed for Beatty Park, Loftus Community Centre and Library and Local History Centre to implement public health directives.	Built Environment & Wellbeing	Beatty Park Library & Local History Centre	•			✓
	1.3 Maintain customer service support and consider a range of measures to support ongoing community engagement using online and innovative practices.	Customer Service	Beatty Park Library & Local History Centre	•			✓
	1.4 Consider developing a local campaign for flu season vaccinations.	Built Environment & Wellbeing	Marketing		•		✓
	1.6 Engage with local businesses which support the City's public health (e.g. gyms, yoga), to encourage uptake of physical activity and wellbeing programs by the community.	Built Environment & Wellbeing	Marketing and Partnerships	•	•		✓
	1.7 Explore new opportunities for delivering fitness programs.	Beatty Park Leisure Centre		•	•		✓
	1.9 Continue to promote our role to maintain social distancing, hand hygiene, respiratory hygiene, stay home when sick and download the COVIDSafe app; and develop signage and tools to ensure consistent messaging across the City's facilities and parks. (Phase 2 Action).	Built Environment & Wellbeing Marketing		•			✓
	1.10 Provide hand hygiene stations at all City buildings. (Phase 2 Action).	Beatty Park Customer & Library Services	Built Environment & Wellbeing	•			✓
	1.11 Support the WA Government to develop COVID Safety Plans and Guidelines. (Phase 2 Action).	Built Environment & Wellbeing	CEO's Office	•			✓
2. Our Community	2.1 Waive interest on all outstanding rates and a suspension of new debt collection activities.	Finance		•			✓
,	2.2 Refund all cancelled bookings at City-owned properties or facilities.	Community Partnerships	Finance	•			✓
	2.4 Move to fortnightly payment of creditors.	Finance		•			✓
	2.6 Consider Expression of Interest for disbursement of significant Leederville Gardens trust funds to assist vulnerable residents impacted by COVID-19.	CEO Office	Finance	•			✓
	2.8 Expand Vincent Library e-book loans and Books on Wheels service.	Library & Local History Centre		•			✓

Page 3 of 9

Item 7.1- Attachment 1

COVID-19 RELIEF AND RECOVERY COMMITTEE MINUTES 9 JUNE 2020

COVID-19 Relief and Recovery Implementation Plan

Key	Key Action		Support		Completed		
Rey	ACTION	Team	Team	Short	Medium	Long	Complete
2.9	Promote Meals on Wheels Service.	Customer and Library Services (Community Centre)	Marketing Community Partnerships	•			~
2.10	Explore opportunities to expand online library services.	Library & Local History Centre		•			✓
2.11	Discuss with local businesses to implement changes to car parking to support take away and home delivery services.	Engineering	Policy & Place	•			✓
2.12	Launched online planning applications for lodgement and tracking.	Development & Design	ICT	•			✓
2.13	Expand Beaufort Street amnesty for change of use planning applications across Vincent.	Policy & Place	Development & Design	•			✓
2.15	Consider all waste services with a focus on essential service provision for bin collection. Also green waste, junk verge waste. Liaise with WALGA regarding contingency planning across local government.	Waste		•			✓
2.16	Consider timing of rollout of FOGO.	Waste		•			✓
2.17	Maintain contact with clubs, community groups and stakeholders who use community facilities and sportsgrounds to assist in reviewing the financial and social impact of closures and cancellations.	Community Partnerships			•		✓
2.18	Consider sponsorship, grants and relief packages for community groups, sporting clubs and local businesses.	Policy & Place Community Partnerships	Finance		•		✓
2.21	Advocate for rent relief for businesses affected by restrictions.	Policy & Place		•			✓
2.23	Consider preparing a community benefit incentive based policy position under Design WA.	Policy & Place	Development & Design	•	•	•	✓
2.25	Monitor public open space to educate community on social distancing measures.	Ranger Services Parks & Urban Green	Built Environment & Wellbeing	•	•	•	✓
2.27	Maintain online information on health, building and planning requirements for Businesses.	Built Environment & Wellbeing Development & Design		•			✓
2.28	Monitor and respond to easing of COVID-19 restrictions on food and other businesses.	Built Environment & Wellbeing	Marketing Policy and Place	•	•		√
2.26	Vincent Community Support Network.	Community and Business Services		•	•	•	✓
2.29	Gathering limit increase to 20 monitored in public spaces. (Phase 2 Action).	Ranger Services Parks		•			✓
2.30	Bookings permitted for groups of up to 20 in parks and community halls, and weddings of up to 30 in parks. (Phase 2 Action).	Marketing and Partnerships	Ranger Services	•	•		✓
2.31	Reopen the Library and Local History Centre commencing with book borrowing services only, considering the 20 patron limit. (Phase 2 Action).	Customer & Library Services		•			✓
2.32	Reopen the Community Centre, and ensure Seniors programs are reviewed to minimise infection risk. (Phase 2 Action).	Customer & Library Services	Built Environment & Wellbeing	•			✓
2.33	Reopen the Beatty Park swimming pools with a limit of 20 patrons per pool. (Phase 2 Action).	Beatty Park Leisure Centre		•			✓
2.34	Recommence Beatty Park fitness classes, with this area being segregated into a separate facility, with strictly no internal access to the pools. (Phase 2 Action).	Beatty Park Leisure Centre		•			✓
2.35	Provide advice to sporting clubs on non-contact training. (Phase 2 Action).	Marketing & Partnerships	Built Environment & Wellbeing	•			✓
2.36	Commence recommissioning of drinking fountains and provide signage on healthy hygiene in proximity to the fountains. (Phase 2 Action).	Parks		•			✓
2.38	Support the resumption of dine-in at restaurants, cafes, bars and pubs; including providing assistance to measure floor areas to determine maximum permitted numbers based on the 4 square metre density rule. (Phase 2 Action).	Built Environment & Wellbeing Policy & Place	Development & Design	•			✓

Page 4 of 9

Item 7.1- Attachment 1

COVID-19 RELIEF AND RECOVERY COMMITTEE MINUTES 9 JUNE 2020

COVID-19 Relief and Recovery Implementation Plan

	Kov	Action	Responsible	Support		Timing		Completed
	Key /	ACUOII	Team	Team	Short	Medium	Long	Completed
	2.41	Facilitate enhancements to Loftus Centre including WIFI.	ICT		•			✓
3. Our Organisation	3.1	Maintain ability for Council Members, Executive staff and community members to participate in Council Meetings.	Governance		•			✓
	3.2	Establish a Committee of Council to assisting responding effectively to COVID-19.	Governance		•			✓
	3.3	Realign and reprioritise services, projects, staff and resources towards relief and recovery.	Office of the CEO		•	•	•	✓
	3.5	Review of 2019/20 budget and cash flow for fourth quarter 2019/21 and forecast impacts. Report to Council on these impacts and identify a budget strategy to address these impacts, including redirection of funding to response initiatives.	Finance		•			✓
	3.6	Seek deferral of OAG performance audit of Information Technology.	Governance	ICT	•			✓
	3.12	Develop best practice for returning to office where appropriate. (Phase 2 Action).	Human Resources	Built Environment & Wellbeing	•			√

2.3. Directives

The State Government issues directives to the City and across the State under the Emergency Management Act 2005 to respond to the emergency.

Date	Direction	Response
15 March 2020	Declaration of State of Emergency in respect of the pandemic caused by virus COVID-19:	Communication through emergency management networks.
	https://www.wa.gov.au/sites/default/files/2020-03/Declaration%20of%20State%20of%20Emergency.pdf	
16 March 2020	Declaration of Public Health State of Emergency: https://www.wa.gov.au/sites/default/files/2020-	City implemented all directives.
	03/Western%20Australia%20Declaration%20of%20Public%20Health%20State%20of%20Emergency.pdf	City monitoring the situation in the community and liaising with WA Police who hold emergency powers.
20 March 2020	Direction regarding deliveries and waste collection: https://www.dlgsc.wa.gov.au/docs/default-source/news/public-	Consider as part of Item 2.16.
	authorities-(delivery-of-goods-and-collection-of-rubbish-and-refuse)-directions.pdf.	

2.4. Announcements

The State and Federal Government, and other agencies and organisations make announcements in relation to COVID-19.

Date	Announcement	Response
12 March 2020 &	The Federal Government has announced a series of stimulus packages to support the Australian economy as it deals	Noted.
22 March 2020	with this challenge: https://treasury.gov.au/coronavirus.	
13 March 2020	Advice against holding non-essential public gatherings of more than 500 people from 16 March 2020:	Outdoor events >500 people cancelled and advertising ceased.
	https://www.pm.gov.au/media/advice-coronavirus.	Event stakeholders engaged on this announcement.
16 March 2020	Self-isolation required for all people entering Australia for a period of 14 days:	Directive implemented by the City.
	https://www.pm.gov.au/media/coronavirus-measures-endorsed-national-cabinet.	
16 March 2020	The State Government announced economic response and relief packages to support the Western Australian	Noted.
	economy as it deals with the impacts of COVID-19:	
	https://www.mediastatements.wa.gov.au/Pages/McGowan/2020/03/COVID-19-economic-response-Relief-for-	
	businesses-and-households.aspx.	
18 March 2020	Non-essential indoor gathering limited to 100 people, social distancing of 1.5metres and hygiene measures required:	Documented management systems implemented at Beatty Park, Library and other facilities.
	https://www.pm.gov.au/media/update-coronavirus-measures.	Local businesses advised of this announcement.
20 March 2020	Four square metre density applied to indoor gatherings:	Local businesses advised of this announcement.
	https://www.pm.gov.au/media/update-coronavirus-measures-0.	
22 March 2020	The following facilities were restricted from opening from midday local time 23 March 2020:	Beatty Park, Library and other community facilities closed.
	Pubs, registered and licenced clubs (excluding bottle shops attached to these venues), hotels (excluding	Local businesses advised of this announcement.
	accommodation).	Monitoring of local businesses implemented by the City.
	Gyms and indoor sporting venues.	
	Cinemas, entertainment venues, casinos, and night clubs.	
	Restaurants and cafes will be restricted to takeaway and/or home delivery.	
	Religious gatherings, places of worship or funerals (in enclosed spaces and other than very small groups and	
	where the 1 person per 4 square metre rule applies).	
	https://www.pm.gov.au/media/update-coronavirus-measures-220320.	

Page 5 of 9

Item 7.1- Attachment 1

COVID-19 RELIEF AND RECOVERY COMMITTEE MINUTES 9 JUNE 2020

COVID-19 Relief and Recovery Implementation Plan

Date	Announcement	Response
24 March 2020	Additional prohibited activities and venues to apply from 11.59pm (local time) 25 March 2020, including beauty therapists, health clubs, swimming pools, galleries, and restrictions on weddings, funerals and outdoor bootcamps: https://www.pm.gov.au/media/update-coronavirus-measures-24-March-2020 .	Local businesses advised of this announcement.
29 March 2020	Public gatherings limited to two people, with some exceptions. Playgrounds, skate parks and outdoor gyms to close: https://www.pm.gov.au/media/national-cabinet-statement .	 Playgrounds, skate parks and outdoor gym equipment closed. Public spaces monitored.
30 March 2020	\$130 billion JobKeeper wage subsidy program announced: https://www.pm.gov.au/media/130-billion-jobkeeper-payment-keep-australians-job.	Information reviewed by the City.
31 March 2020	Minister Stephen Dawson (Environment) announced container deposit scheme June 2 launch has been deferred https://www.mediastatements.wa.gov.au/Pages/McGowan/2020/03/Start-of-Containers-for-Change-deferred-due-to-COVID-19.aspx .	Information reviewed by the City.
3 April 2020	National Cabinet agreed that states and territories were best placed to address issues related to the impacts of COVID19 and local governments. https://www.pm.gov.au/media/update-coronavirus-measures-030420 . Minister Rita Saffioti (Planning) announced Planning legislation changes to support COVID-19 response and recovery: https://www.mediastatements.wa.gov.au/Pages/McGowan/2020/04/Planning-changes-support-COVID-19-response-and-recovery.aspx .	 Noted. Awaiting State response. Information reviewed by City. Awaiting further announcement of state wide measures to be implemented. City advocating on support for local governments.
7 April 2020	National Cabinet prepared a mandatory Code of Conduct in relation to Commercial Tenancies that is to be implemented by all States and Territories: https://www.pm.gov.au/sites/default/files/files/national-cabinet-mandatory-code-ofconduct-sme-commercial-leasing-principles.pdf .	Currently being reviewed to consider implications for Vincent businesses.
9 April 2020	National Cabinet agreed to a nationally consistent approach to hardship support across the essential services (energy, water and rate) for households and small businesses. The Commonwealth is already taking action across the energy and telecommunications sectors to scale-up hardship support provided by those industries. State and territory governments agreed to adopt similar principles for the essential services within their remit, including water utilities and local governments: https://www.pm.gov.au/media/update-coronavirus-measures-3.	Council at its Special Council Meeting 30 March 2020 agreed to freeze rates for 20/21 Budget year; defer debt recovery.
11 April 2020	Minister Rita Saffioti (Planning) issued exemption notice for local planning approvals to support COVID-19 response: https://www.mediastatements.wa.gov.au/Pages/McGowan/2020/04/Minister-issues-exemption-notice-for-local-planning-approvals.aspx .	Report has been prepared for COVID-19 Committee to consider Minister's exemptions and those planning exemptions approved by Council 30 March 2020.
14 April 2020	Hon. Mark McGowan MLA announced introduction of urgent legislation to address commercial and residential tenancies impacted by rental distress due to COVID-19: https://www.mediastatements.wa.gov.au/Pages/McGowan/2020/04/New-laws-to-provide-support-for-commercial-and-residential-tenants-and-landlords.aspx.	 The Commercial Tenancies (COVID-19 Response) Bill 2020 will introduce a moratorium on evictions for small commercial tenancies and provide a range of other measures to offer support for tenants in response to COVID-19, including the introduction of a code of conduct for landlords and tenants. Potential relief for Business tenants across the City.
15 April 2020	Hon. David Templeman (Local Government) announced the Local Government Amendment (COVID-19 Response) Bill 2020 amends the Local Government Act 1995 (the Act) in two key areas: • modifications or suspension of legislative provisions; and • local government local laws. https://www.mediastatements.wa.gov.au/Pages/McGowan/2020/04/Local-Government-Act-changes-to-support-COVID-19-response.aspx.	 Under this change, local governments would have the power to remove restrictions and reduce red tape in order to support businesses and households during the current pandemic and consequent recovery. Awaiting release of information.
19 April 2020	WA Government announced the milestone of achieving 0 new COVID-19 cases. This also occurred on 21 April 2020.	Noted.
21 April 2020	Hon. Mark McGowan MLA and Hon John Quigley MLA announced moratorium and code of conduct to protect WA businesses. https://www.mediastatements.wa.gov.au/Pages/McGowan/2020/04/Eviction-moratorium-and-code-of-conduct-to-protect-WA-businesses.aspx .	Advocacy successful. Measures to be communicated to businesses on the City's Business support page.
23 April 2020	Hon. Mark McGowan MLA announced new State Government relief funds for tenants and landlords, including grants of up to \$2,000 for residential tenants and land tax reduction for landlords who provide rent relief for commercial tenants.	This information is being assessed.
27 April 2020	WA Government announced indoor and outdoor non-work gatherings of up to 10 people are now permitted, which includes: Weddings (increased from 5) and funerals; Outdoor personal training (no shared equipment); and Home opens and display village inspections.	 This will likely result in an increase in the number of groups training within the City's public reserves; Continued monitoring to be undertaken by Ranger services to ensure social distancing requirements are being maintained; and Recommence issuing permits for personal training groups.
29 April 2020	Hon. Mark McGowan MLA announced COVID-19 mandatory hygiene training for all WA hospitality venues covering the following key elements: • Understanding COVID-19 and venue restrictions; • Reporting personal health issues; • Maintaining personal and work environment hygiene practices, specific to COVID-19; • Reducing cross contamination through procedures, specific to COVID-19; and • Effective cleaning and sanitising practices, specific to COVID-19.	Confirmation required as to who will be responsible for monitoring accreditation and compliance, potentially additional responsibility for Environmental Health Officers.

Page 6 of 9

Item 7.1- Attachment 1

COVID-19 RELIEF AND RECOVERY COMMITTEE MINUTES 9 JUNE 2020

COVID-19 Relief and Recovery Implementation Plan

Date	Announcement	Response
7 May 2020	WA Government announces \$100m short term lending facility to support local governments and universities through	Information being considered.
,	COVID-19. This takes advantage of record low interest rates to provide low cost access to liquidity for these essential	
	sectors with no loan guarantee fee charged on borrowings.	
8 May 2020	National Cabinet announces three-step plan to gradually remove baseline restrictions and make Australia COVID-	Noted.
	safe.	
	Step 1 will focus on carefully reopening the economy, and giving Australians opportunities to return to work and	
	social activities, including gatherings of up to 10 people, up to 5 visitors in the family home and some local and	
	regional travel;	
	Step 2 builds on this with gatherings of up to 20, and more businesses reopening, including gyms, beauty	
	services and entertainment venues like galleries and cinemas;	
	Step 3 will see a transition to COVID safe ways of living and working, with gatherings of up to 100 people see a transition to COVID safe ways of living and working, with gatherings of up to 100 people see a transition to COVID safe ways of living and working, with gatherings of up to 100 people see a transition to COVID safe ways of living and working, with gatherings of up to 100 people see a transition to COVID safe ways of living and working, with gatherings of up to 100 people see a transition to COVID safe ways of living and working, with gatherings of up to 100 people see a transition to COVID safe ways of living and working, with gatherings of up to 100 people	
	permitted. Arrangements under step 3 will be the 'new normal' while the virus remains a threat. International travel and mass gatherings over 100 people will remain restricted;	
	https://www.pm.gov.au/media/update-coronavirus-measures-08may20.	
10 May 2020	WA Government announces roadmap for easing COVID-19 restrictions with phase 2 coming into effect 18 May 2020	Noted. CoV roadmap presented to 12 May 2020 Committee meeting.
10 May 2020	encouraging Western Australians to return to work, so the WA economy can further rebuild in a safe and measured	Noted. Gov Todamap presented to 12 may 2020 Committee meeting.
	way.	
	https://www.mediastatements.wa.gov.au/Pages/McGowan/2020/05/The-WA-roadmap-for-easing-COVID-19-	
	restrictions.aspx.	
11 May 2020	Hon. Roger Cook and Hon. Paul Papalia announce COVID safety plans key to reopening WA businesses with	Awaiting template release to distribute to applicable businesses.
	template being developed in consultation with key stakeholders, to be released later this week.	Need to consider how to assist non English speakers with completing.
	https://www.mediastatements.wa.gov.au/Pages/McGowan/2020/05/COVID-Safety-Plans-key-to-reopening-WA-	
	businesses-aspx.	
12 May 2020	Hon. David Templeman announces Local Government sector urged to take leadership role during phase 2 easing of	Noted. CoV roadmap presented to 12 May 2020 Committee meeting.
	restrictions.	Actions underway to support.
	Mr Templeman urged the sector to focus on a number of initiatives over the coming week, including: • Re-opening libraries and other local government facilities that comply with the new requirements;	
	Helping the restaurant and hospitality sector by being as flexible as possible in letting businesses open up again,	
	particularly regarding alfresco operations;	
	Moving back to conducting council and shire chamber meetings in person - while observing social distancing at	
	all times - and with the public attending where possible;	
	Promoting the new regional travel guidelines;	
	Re-opening sport and recreation facilities where practicable;	
	https://www.mediastatements.wa.gov.au/Pages/McGowan/2020/05/Local-Government-sector-urged-to-take-	
	leadership-role.aspx.	
15 May 2020	WA Government announces COVID Safety Plan to be completed for WA Businesses to reopen particularly food	Health team and community partnerships have been working with local food businesses and sporting clubs and
	businesses and sport and recreation venues.	community groups to provide guidance and checklists for completing COVID Safe plans.
	https://www.mediastatements.wa.gov.au/Pages/McGowan/2020/05/Supporting-WA-businesses-re-opening-through-COVID-19aspx.	
20 May 2020	WA government announces major planning reforms to drive economic recovery including:	Noted. Reforms largely align with Council's exemptions approved 30 March 2020.
20 May 2020	New approval process for significant developments.	Noted. Netoffils largely align with Council's exemptions approved 50 March 2020.
	Small business exemptions.	
	Minor residential development exemptions.	
	https://www.mediastatements.wa.gov.au/Pages/McGowan/2020/05/Major-planning-reforms-to-drive-economic-	
	recovery.aspx.	
21 May 2020	WA Government fast tracks community sports grants to assist with COVID-19 recovery"	For consideration.
	\$12 million in Community Sporting and Recreation Facilities Fund (CSRFF) grants brought forward to allow	
	projects to commence sooner.	
	Funding available for local governments, not-for-profit sport, recreation or community groups to improve local	
	sporting facilities.	
	Applications for grants of up to \$2 million will now open on 25 May 2020. Head (Applications of the Applications of the County of th	
	https://www.mediastatements.wa.gov.au/Pages/McGowan/2020/05/McGowan-Government-fast-tracks-community-sport-grants-to-assist-with-COVID-19-recovery.aspx.	
22 May 2020	Australian Government announced a new \$500 million Local Roads and Community Infrastructure Program for local	\$270,557 being granted to the City of Vincent.
22 Way 2020	qovernments.	\$210,007 being granted to the Oity Of Vincent.
	gerenment.	

Page 7 of 9

Item 7.1- Attachment 1

COVID-19 RELIEF AND RECOVERY COMMITTEE MINUTES 9 JUNE 2020

COVID-19 Relief and Recovery Implementation Plan

Date	Announcement	Response
25 May 2020	The McGowan Government has approved a \$1.5 million support package for Western Australian artists during the	Potential opportunity for Vincent residents.
	COVID-19 emergency:	
	The initiative was developed by the Art Gallery of WA Board and the Art Gallery of WA Foundation.	
	Aboriginal art centres and independent artists will share in up to \$525,000 towards a targeted acquisition	
	program to purchase existing works for the State Art Collection.	
	In addition, more than 350 WA artists will receive \$2,000 towards creating a State Art Collection archive.	
	https://www.mediastatements.wa.gov.au/Pages/McGowan/2020/05/Support-for-WA-artists-through-1-5-million-	
	COVID-support-program.aspx.	
27 May 2020	The McGowan Government has announced a State Recovery Advisory Group has been appointed to guide WA's	
	COVID-19 recovery:	
	Group includes representatives from business, industry, not-for-profit organisations, UnionsWA, the public sector,	
	local government and the community.	
	State Government Ministers to lead industry stakeholder roundtable discussions to support development of State	
	Recovery Plan and Impact Statement.	
	https://www.mediastatements.wa.gov.au/Pages/McGowan/2020/05/State-Recovery-Advisory-Group-to-guide-WAs-	
	COVID-19-recovery.aspx.	
29 May 2020	Phase 3 of the WA COVID Roadmap was released. See: https://www.wa.gov.au/organisation/department-of-the-	This was reported to the COVID Committee as a supplementary agenda report on 2 June 2020.
	premier-and-cabinet/covid-19-coronavirus-wa-roadmap#phase3.	

2.5. Requests

The State Government makes requests to Western Australian Local Governments to support recovery from COVID-19.

Date	Request	Response
17 March 2020	Hon. Mark McGowan MLA requested that the local government sector freeze all local government household rates,	Consider as part of Action 2.5.
	fees and charges in 2020/21 to ease the financial pressure on households and businesses.	
25 March 2020	Hon. Rita Saffioti MLA requested that the local government sector to use discretionary powers and planning	Consider as part of Action 2.15.
	processes to both promote development and support businesses and adopt flexible approached to enforcement and	
	compliance actions for servicing supply of supermarkets during this period.	

2.6. Suggestions

During this time there are many suggestions and ideas put forward. Below is a summary of new ideas for the COVID-19 Committee to determine if they belong in the implementation table above.

Date	Suggestion	Response
1 April 2020	Suggestions from meeting with Town Teams and Town Team Movement 1 April 2020:	Response:
	 Create a business data base to share a business e-newsletter. Provide information from reputable sources. Continue to check in with local businesses and conduct health checks to understand support required. Advocate for rent relief for businesses affected by restrictions. Consider the use of percent for art funds for activations once restrictions are lifted. Consider the use of cash in lieu for parking funds. Consider preparing a community benefit incentive based policy position under Design WA. 	 Include a new action in the Implementation Table above. Include a new action in the Implementation Table above. Consider as part of Action 2.15. Include a new action in the Implementation Table above. Include a new action in the Implementation Table above. Completed.

2.7. Development Update

The COVID-19 Committee has a number of decision making abilities delegated from Council. The following table provides an update on development matters relevant to the COVID-19 Committee.

Date	Matter	Response
N/A	N/A	• N/A

Page 8 of 9

Item 7.1- Attachment 1

COVID-19 RELIEF AND RECOVERY COMMITTEE MINUTES 9 JUNE 2020

COVID-19 Relief and Recovery Implementation Plan

2.8. Good News Stories

Item 7.1- Attachment 1

A place for innovative solutions to be shared.

Date	Story
1 April 2020	Ilka have pivoted their business now designing and making scrubs for medical workers. Link: https://www.facebook.com/watch/?v=687702681996307.
14 April 2020	RSLWA is encouraging all Aussies to get creative in a show of mateship this ANZAC Day – by standing in quiet contemplation at the end of their driveways, or on their balconies, at 6:00am on 25 April.
15 April 2020	Rangers and Parks staff have been monitoring City reserves and public spaces to ensure social distancing is being maintained. Very few instances of non-compliance.
15 April 2020	Big response to Beatty Park online Home Fitness Program over 2,500 daily views since launched. Increase of 300 followers.
23 April 2020	Information postcards are being delivered to the Community by end of week. Casual staff from Beatty Park were employed for this task reducing distribution costs and providing employment opportunities.
29 April 2020	Staff from Beatty Park have commenced scanning of hardcopy records to continue CBP item to digitise hardcopy property, planning and building files. This project usually requires contract staff and hire of a scanner, with staff
	working from home this allows use of unused existing office scanners.
6 May 2020	Working with the City's Health team Blake Street Merchant in North Perth have effectively adapted their café into a small corner store selling food essentials in response to the COVID-19 restrictions and reduced supplies.
11 May 2020	First drive through COVID clinic in WA opened at No.391 Oxford Street, Mount Hawthorn.
30 May 2020	Beaufort Street Network held their second online interactive quiz night with over 100 participants, keeping connected while remaining safe.

Item 12.11- Attachment 3

Page 9 of 9

COVID-19 RELIEF AND RECOVERY COMMITTEE MINUTES 9 JUNE 2020

COVID-19 Relief and Recovery Communication Status Report

Monday 1 June 2020 – 9 June 2020

Communication Action	No. Action Alignment COVID-19 Relief & Recovery Strategy	Release Dates	Target Market	Communication Tools	Outcome
Reopening of Beatty Park, Library and Local History Centre members	1.1 1.2 1.3 1.7	Library – 15 May Beatty Park – 29 May	Residents Library Members Beatty Park Members Parents Seniors Home educators	Corporate Website – COVID-19 Portal City of Vincent Library and Local History Website Beatty Park Website E-newsletters- Beatty Park database 3500	Beatty Park Holding statement Phase 3 – 29 May, 2 June. Phase 3 Opening times and timetables update 5 June. Healthy at Home content still supporting the physical classes and operation.
Signage plan to ensure consistent messaging across the City's facilities and parks	1.11 1.9 2.24	First set of installation 18 May Facility installation 28 May	Facility Users Community Groups Residents Business Owners	Printed material Digital Screens Handwashing stations Cleaning information Wayfinding	Customer Service Signage – Complete. Facility Signage – Complete. Beatty Park Signage – Complete. Library Signage – Complete.
Reopening of City Facilities for Community and Commercial users	1.1 1.2 1.6 2.3 2.16 2.17	2 June	Facility User – Commercial Facility User – Community	Media Release Corporate Website – Homepage rotator COVID Portal City of Vincent Facebook City of Vincent Instagram City of Vincent Linked In Space to Co.	Direct communication with regular users starting 20 May. Space to Co relaunch 2 June. Media Release 29 May. Signage installation 28 May. Website Header 2 June.
Open for Business Phase Two	2.19 2.20 2.37 2.38 2.39	4 June	Residents Ratepayers Business Owners Local and State Media Town Teams	E-newsletter	E-newsletter sent to 920 businesses for Phase 3 Working with Place and Health teams to develop phase two and update directory.
Development of specific support areas of the website for clubs, community groups and stakeholders who use community facilities and sportsgrounds	2.19 2.21	2 June	Community Groups Sporting Groups Peak Bodies	Corporate Website – Homepage rotator COVID Portal	Facility, sportsground, club and community group information included on facility's section of the COVID-19 portal 2 June.
Sports Clubs communications to return to facilities	2.11 2.21	11 May direct 18 May broader 28 May broader 7 June direct	Facility Users Community Groups Media	Corporate Website E-newsletters	28 May First week of training update and album. 7 June update on contact sport requirements.
Promotion of online council meetings and provide easy simple instructions for access	1.3 3.1	9 June	Residents Ratepayers Business Owners Local and State Media	Media Release Corporate Website City of Vincent Facebook	TBC.
Promotion of sponsorship, grants and relief packages for community groups, sporting clubs and local businesses	2.21 2.22 2.12 2.11	9 June	Community Groups Sporting Groups	Media Release Corporate Website – Homepage rotator COVID Portal City of Vincent Facebook	Notification of funding support available through Lotterywest for sporting groups.

Page 1 of 2

Item 7.1- Attachment 2 Page 16

COVID-19 RELIEF AND RECOVERY COMMITTEE MINUTES 9 JUNE 2020

COVID-19 Relief and Recovery Communication Status Report

Upcoming Communications Proje	ects				
Communication Action	No. Action Alignment COVID-19 Relief & Recovery Strategy	Release Dates	Target Market	Communication Tools	Outcome
Development of broad community engagement and communication plan for Art Project	2.16	ТВС	Creative Community NGO's Residents Ratepayers Business Owners Local and State Media	Corporate Website City of Vincent Facebook City of Vincent Instagram E-newsletters Postcards	Future Communications – pending.
Inform community during preparation of City's annual budget in COVID-19 environment	2.5 2.19 2.21 3.3 3.5 3.8 3.9 3.11	21 May	Residents Ratepayers Business Owners Local and State Media	Media Release Community Newspaper Public Notice	21 May – Budget Review Media Release TBC – Differential rates adoption advertisement
Promote the WA Health Department's messaging across all City channels	1.4	15 May Flu 16 May Flu 24 May Mental Health 24 May COVID Safe App 28 May Aboriginal Health TBC	Residents	Corporate Website City of Vincent Facebook	Update when next batch of videos are released.

Page 2 of 2

Item 7.1- Attachment 2

9 JUNE 2020

7.2 FINANCIAL ASSISTANCE RECOMMENDATIONS FOR CITY TENANTS - SUBIACO FOOTBALL CLUB

Attachments: 1. Summary of Tenant Application - Confidential

2. Proposed Financial Assistance 🖟 🏗

RECOMMENDATION

That the COVID-19 Relief and Recovery Committee:

- in accordance with section 6.12 of the Local Government Act 1995, APPROVES the following financial assistance to Subiaco Football Inc. (SFC) which is proportionate to SFC's reduction in turnover calculated by the Chief Executive Officer as 70% as follows:
 - 1.1 waiver of SFC's obligation to pay 35% of rent and variable outgoings becoming due and payable between 1 April 2020 and 30 June 2020;
 - 1.2 deferral of SFC's obligation to pay 35% of rent and variable outgoings becoming due and payable between 1 April 2020 and 30 June 2020.
- APPROVES the Chief Executive Officer entering into a payment arrangement with SFC for the payment of the deferred portion of SFC's lease obligations as specified in Recommendation 1.2 above, whereby:
 - 2.1 repayment period will be a minimum of 24 months or an alternative period as agreed by the Chief Executive Officer and SFC;
 - 2.2 repayment period will not commence prior to 1 October 2020 or such later date as agreed by the Chief Executive Officer and SFC; and
 - 2.3 repayment instalments will be made by equal monthly instalments of the deferred amount over the duration of the repayment period.
- NOTES that the Chief Executive Officer will review SFC's financial poisition in July 2020 and present a recommendation to the COVID-19 Relief and Recovery Committee in respect to any further financial assistance, if required.

COMMITTEE DECISION ITEM 7.2

Moved: Cr Gontaszewski, Seconded: Cr Castle

That the recommendation be adopted.

CARRIED UNANIMOUSLY (3-0)

For: Mayor Cole, Cr Gontaszewski and Cr Castle

Against: Nil

Item 7.2 Page 18

Item 12.11- Attachment 3 Page 243

9 JUNE 2020

	Proposed Financial Assistance	
SUBIACO FOOTBALL CLUB - Rent \$654.55 per	month (including GST) VOs \$6,005.26 per month (includi	ng GST)
35% Rent waiver	= \$229.09 p/m x 3 =	\$687.27
35% VOs waiver	= \$2,101.84 p/m x 3 =	\$6,305.52
	Total waived =	\$6,992.80
35% Rent deferral	= \$229.09 p/m x 3 =	\$687.27
35% VOs deferral	= \$2,101.84 p/m x 3 =	\$6,305.52
Repayment plan for deferred rent	\$116.55 p/m x 60 months =	\$6,992.80
30% balance of Rent payable by tenant	= \$196.37 p/m x 3 =	\$589.10
30% balance of VOs payable by tenant	= \$1,801.58 p/m x 3 =	\$5,404.73

Item 7.2- Attachment 2 Page 19

9 JUNE 2020

LEEDERVILLE GARDEN INC. TRUST - COVID-19 RELIEF FUND RECOMMENDATIONS -7.3 FOODBANK, AND ADDITIONAL ALLOCATION OF FUNDS

- Foodbank of Western Australia Inc. Submission Confidential
- 2. Evaluation summary of Foodbank's proposal - Confidential
- Summary of allocation to date of Leederville Garden's Trust Funds 🗓 🎏 3



RECOMMENDATION

That the COVID-19 Relief and Recovery Committee:

- RECEIVES the submission from Foodbank of Western Australia Inc. (Foodbank), at Confidential Attachment 1, in response to the Leederville Gardens Inc. trust funds Expression of Interest for the provision of urgent relief to people in the City of Vincent in need as a direct or indirect consequence of the conditions imposed by COVID-19;
- As trustee of the Leederville Gardens Inc. trust funds APPROVES the allocation of \$178,476 from the Leederville Gardens Inc. trust to Foodbank;
- NOTES that the Chief Executive Officer will enter into a funding agreement with Foodbank in respect to the acquittal of these funds, which includes negotiating the time frames, deliverables and reporting requirements, and will provide an update to the COVID-19 Relief and Recovery Committee on the service uptake and expenditure of funds three months after the service commencement:
- NOTES that:
 - \$221,724 of the \$1 million approved by Council (which includes the allocation of funding in Recommendation 2. above) for urgent relief for people in need as a direct or indirect consequence of the conditions imposed by COVID-19, is yet to be allocated, as set out at Attachment 3;
 - the Chief Executive Officer will present any further expressions of interest received in respect to the allocation of the funds in 4.1 above to the COVID-19 Relief and Recovery
- REQUESTS the Chief Executive Officer to present a report to the Council or the COVID-19 Relief and Recovery Committee in respect to the potential allocation of further funds from the Leederville Gardens Inc. trust to assist people in a need during the recovery phase of COVID-19.

COMMITTEE DECISION ITEM 7.3

Moved: Cr Gontaszewski, Seconded: Cr Castle

That the recommendation be adopted.

CARRIED UNANIMOUSLY (3-0)

For: Mayor Cole, Cr Gontaszewski and Cr Castle

Against: Nil

Item 7.3 Page 20

Item 12.11- Attachment 3 Page 245

9 JUNE 2020

Leederville Gardens Inc. Trust Funds: Funding Allocation Summary

Total Funds Alloc	ated to 5 June 20	020	
Funds Required	Service Type	Service Details	Administration's Justification
YMCA	<u>'</u>		
\$100,000.00 + \$20,000.00 + \$18,000.00 = \$138,000.00	Youth/ Mental Health	Immediate and post- pandemic recovery services, including training sessions to upskill residents, case management support and tailored program.	Re-prioritisation of proposal focus to mental health, case worker resourcing and flexible programming creates a strong support network for the City's youth. Proposal does not specify the relationship to existing funding provided by the City.
People Who Care	Inc.		,
\$85,000.00 + \$20,000.00 = \$105,000.00	Financial assistance	Supporting and extending the program 'Power a Pensioner' that provides financial relief to seniors struggling with medical and utility costs. People Who Care Inc. have confirmed they are willing and able to distribute \$20,000.00 of emergency relief financial aid as requested by the City.	Submission well detailed and outlined. Questions around whether the proposal is a new program and whether there are other funding alternatives. Request for funding to replace donation loss.
Ruah Community	Services	1	1
\$27,800.00	Domestic crisis support/ Financial assistance/ Technology distribution	Supporting women experiencing family or domestic violence in entering stable housing, transportation, digital connectivity and dependent children's education.	Merit to proposal. Proposal represents a support package that is expected to provide a range of support options to clients based on the needs of each case.
St Vincent de Pau	Il Society WA Inc		
\$200,000.00	Homelessness and at risk - Youth Support centre	Support continued service of Passages Youth Engagement Hub to Vincent's youth experiencing or at risk of homelessness.	High impact service which is critical at this time. Proven capacity to deliver the service. Funds are required to replace donations which are no longer available due to COVID-19.

Item 7.3- Attachment 3 Page 21

Item 12.11- Attachment 3 Page 246

9 JUNE 2020

\$129,000.00			Identified need for this service,
UnitingCare Wes	Homelessness	Introduction of	Harrie dans de la contraction
			Funding for staff wages can be supported via Federal Government. Administration will negotiate on scope of service and funding required.

Total Funds Allocated Including Foodbank Submission				
Funds Required	Service Type	Service Details	Administration's Justification	
Foodbank	1	J		
\$178,476	Food distribution	Funding of food emergency relief hampers to those experiencing unemployment and financial distress.	Assembly of emergency food hampers to a range of organisations including the City, Anglicare, Cahoots and Aranmore Catholic College for a low cost per meal.	
Total Funds = \$7	78,276.00			
Funds Remaining	from \$1 Million	= \$221,724.00		

Item 7.3- Attachment 3 Page 22

9 JUNE 2020

8 ANNOUNCEMENTS BY PRESIDING MEMBER (WITHOUT DISCUSSION)

Nil

9 GENERAL BUSINESS

Nil

10 CONFIDENTIAL ITEMS/MATTERS FOR WHICH THE MEETING MAY BE CLOSED

Nil

11 NEXT MEETING

16 June 2020

COVID-19 Weekly Update

23 June 2020

- COVID-19 Weekly Update
- Financial Assistance Recommendations for City Tenants Belgravia Leisure

12 CLOSURE

There being no further business, the Presiding Member, Mayor Emma Cole, declared the meeting closed at 5.34pm with the following persons present:

PRESENT: Mayor Emma Cole Presiding Member Cr Susan Gontaszewski South Ward

Cr Susan Gontaszewski South Ward
Cr Alex Castle North Ward

IN ATTENDANCE: David MacLennan Chief Executive Officer

Andrew Murphy Executive Director Infrastructure &

Environment

Virginia Miltrup Executive Director Community &

Business Services

Meluka Bancroft Executive Manager Corporate Strategy &

Governance

Mark Fallows Manager Built Environment & Wellbeing

Wendy Barnard Council Liaison Officer

Public: No members of the public.

These Minutes were confirmed by the Committee as a true and accurate record of the Meeting of the COVID-19 Relief and Recovery Committee held on 9 June 2020.

Signed: Mayor Emma Cole

Dated



MINUTES

COVID-19 Relief and Recovery Committee

16 June 2020

Item 12.11- Attachment 4 Page 249

16 JUNE 2020

Table of Contents

1	Declaration of Opening / Acknowledgement of Country				
2	Apologies / Members on Leave of Absence				
3	(A) Public Question Time and Receiving of Public Statements				
	(B) Response to Previous Public Questions Taken On Notice	4			
4	Declarations of Interest				
5	Applications for Leave of Absence	5			
6	Confirmation of Minutes				
7	Business Arising				
	7.1 COVID-19 Weekly Update	6			
8	Announcements by Presiding Member (Without Discussion)	18			
9	General Business	18			
10	Confidential Items/Matters For Which the Meeting May be Closed	18			
	10.1 Arts Relief Grants Funding Recommendations	18			
11	Next Meeting	20			
12	Clasura	20			

16 JUNE 2020

MINUTES OF CITY OF VINCENT
COVID-19 RELIEF AND RECOVERY COMMITTEE
E-MEETING, STREAMED LIVE VIA THE CITY'S WEBSITE
HTTP://WEBCAST.VINCENT.WA.GOV.AU/
AND ADMINISTRATION AND CIVIC CENTRE
244 VINCENT STREET, LEEDERVILLE
ON TUESDAY, 16 JUNE 2020 AT 5.00PM

PRESENT: Mayor Emma Cole Presiding Member

Cr Susan Gontaszewski South Ward
Cr Alex Castle North Ward

IN ATTENDANCE: David MacLennan Chief Executive Officer

Andrew Murphy Executive Director Infrastructure &

Environment

Virginia Miltrup Executive Director Community &

Business Services

Meluka Bancroft Executive Manager Corporate Strategy &

Governance

Mark Fallows Manager Built Environment & Wellbeing

Wendy Barnard Council Liaison Officer

Public: 1 member of the public.

1 DECLARATION OF OPENING / ACKNOWLEDGEMENT OF COUNTRY

The Presiding Member, Mayor Emma Cole declared the meeting open at 5.03pm and read the following Acknowledgement of Country statement:

"The City of Vincent would like to acknowledge the Traditional Owners of the land, the Whadjuk people of the Noongar nation and pay our respects to Elders past, present and emerging".

2 APOLOGIES / MEMBERS ON LEAVE OF ABSENCE

Nil

3 (A) PUBLIC QUESTION TIME AND RECEIVING OF PUBLIC STATEMENTS

The following questions and statements were submitted prior to the Meeting and were read out by the Executive Manager Corporate Strategy & Governance. Administrations' responses will be provided in the Agenda for the 23 June 2020 COVID-19 Relief and Recovery Committee.

Dudley Maier of Highgate - Item 10.1 - Arts Relief Grants Funding

At the 30 March Special Meeting of Council the full council approved spending up to \$500,000 of the Percent for Art money on projects to provide relief for local artists.

At the same meeting, Council approved spending up to \$1 million from the Leederville Gardens Trust on 'relief funding', established the COVID Committee, and delegated some powers to them.

One of the powers was to accept tenders over \$250,000. I assume that this included accepting tenders of less than \$250,000 but this was not explicitly stated.

I have serious concerns about the 'relief funding', and the possibility that it will be used for activities that are not as a consequence of COVID-19, in accordance with the council's decision.

I am particularly concerned about the expenditure on 'arts relief' and that it may go to people who did not genuinely depend on income from their art. In addition, I am concerned that there will be a flood of money so the City will be funding projects that may not have normally been considered worthy.

16 JUNE 2020

The Commonwealth government has made it clear that artists who have an ABN (i.e. are 'registered' as artists) and who can demonstrate a loss of income are eligible for JobKeeper payments. My concern is that the City will be funding people who previously did not have an ABN prior to this project, and are just people who dabble in the arts rather than practitioners who rely on it for income.

The delegation that was approved on 30 March explicitly referred to 'tenders', and made reference to section 3.57 of the Local Government Act 1995 and regulation 18 of the Local Government (Functions and General) Regulations 1996. There was no other explicit financial delegation other than for tenders.

- 1. Given that the full Council is meeting an hour after the COVID Committee, why wasn't the art item taken to full council for consideration and approval, with all council members given the opportunity to comment and decide?
- 2. Given that there was no explicit financial delegation to the COVID Committee other than the one concerning tenders, have all approvals for the disbursement of the Leederville Gardens Trust money been done by way of a tender?
- Is the money proposed to be disbursed from the Percent for Arts Reserve being done by way of a tender?
- 4. Given that the Terms of Reference for the Committee, and the Council approval of 30 March, did not explicitly delegate powers to act as trustees for the Leederville Gardens Trust, did the committee have the authority to act as the trustee for the fund when approving the use of funds from the Trust?
- 5. Has the City complied will all requirements for tenders as specified in the Local Government Act and associated Regulations for both the disbursement of the Leederville Gardens Trust money and the Percent for Art money?
- 6. Why doesn't the City's Tender Register contain details of the funds that have been disbursed from the Trust so far?

There being no further speakers, Public Question Time closed at approximately 5.10pm.

(B) RESPONSE TO PREVIOUS PUBLIC QUESTIONS TAKEN ON NOTICE

The following questions were asked at the COVID-19 Relief and Recovery Committee meeting on 9 June 2020.

Dudley Maier of Highgate - Item 7.3 Leederville Gardens Trust

At the 30 March meeting of Council I asked if funds from the Leederville Gardens Trust fund will be limited to projects within the City. The response stated that "the EOI specifies that the funds are being made available for the provision of relief and support of residents (including homeless residents) within the municipality of Vincent".

Further, clause 1 of Item 7.3 refers to "the provisions of urgent relief to people in the City of Vincent". I take these to mean that the funds can only be spent on residents within Vincent, including homeless residents.

- 1. Given the response to my previous question, what steps have the Administration put in place to ensure that the funds given to Foodbank will only be spent on Vincent residents?
 - This will be a term of the grant agreement between the City and Foodbank.
- What steps have the Administration put in place to ensure that the funds shown in Attachment 1 will only be spent on residents of the City of Vincent?
 - It is a term of the grant agreement between the City and the PBI allocated the funds. The grant agreement includes acquittal and reporting requirements, so the City can verify how the funds are spent.
- 3. Will the community have access to the acquittal reports of all funds identified in Attachment

Page 4

Item 12.11- Attachment 4 Page 252

16 JUNE 2020

1? If not, why not?

A summary report will be made available to the community on a quarterly basis, following the grant reporting process.

4. On 28 April the Committee approved \$20,000 to be distributed to "eligible seniors, people in hardship and the vulnerable" without clearly identifying what the criteria are for this group or groups. Given that the distribution of these funds has been delegated to a third party, People Who Care, what criteria will be applied and how will the City determine that the recipients meet those criteria?

The requirements are included in the grant agreement between the City and People Who Care. The grant agreement includes acquittal and reporting requirements, so the City can verify how the funds are spent.

Arts Relief Grants

5. Given that a requirement to obtain an Arts Relief Grant is an ABN, which in turn qualifies the artist to apply for JobKeeper payments if they demonstrate a loss of income due to Covid restrictions, will the City only be providing grants to artists who are not already receiving JobKeeper payments, or will people receiving JobKeeper payments also be eligible?

There is no requirement in the EOI for an artist to declare if they are receiving Job Keeper payments.

6. Will the City only consider artists who had an ABN prior to 25 May?

The artists can get an ABN at any stage, and we can't award them a grant without an ABN.

7. If the answer to that is 'no', does the City consider that people requesting a grant but who previously did not have an ABN to be genuine artists who relied on their art to provide an income?

Proof of delivery is part of the grant selection process.

4 DECLARATIONS OF INTEREST

Nil

5 APPLICATIONS FOR LEAVE OF ABSENCE

Nil

6 CONFIRMATION OF MINUTES

COMMITTEE DECISION

Moved: Cr Castle, Seconded: Cr Gontaszewski

That the minutes of the COVID-19 Relief and Recovery Committee held on 9 June 2020 be confirmed.

CARRIED UNANIMOUSLY (3-0)

For: Mayor Cole, Cr Gontaszewski and Cr Castle

Against: Nil

Page 5

Item 12.11- Attachment 4 Page 253

16 JUNE 2020

7 BUSINESS ARISING

7.1 COVID-19 WEEKLY UPDATE

Attachments: 1. COVID-19 Relief & Recovery Implementation Plan &

2. Communication Plan Update 🗓 🛣

RECOMMENDATION

That the COVID-19 Relief and Recovery Committee NOTES the update on the City's actions relating to the COVID-19 pandemic.

COMMITTEE DECISION ITEM 7.1

Moved: Cr Castle, Seconded: Cr Gontaszewski

That the recommendation be adopted.

CARRIED UNANIMOUSLY (3-0)

For: Mayor Cole, Cr Gontaszewski and Cr Castle

Against: Ni

Page 6

Item 12.11- Attachment 4 Page 254

COVID-19 RELIEF AND RECOVERY COMMITTEE MINUTES 16 JUNE 2020

COVID-19 Relief and Recovery Implementation Plan

Part 2 – Implementation Plan

2.1. Key Actions

	Key Action	Responsible	Support		Timing		Completed	Status at 4 June 2020	Weekly update as at 11 June 2020
	Key Action	Team	Team	Short	Medium	Long	Completed	Status at 4 June 2020	vveekiy update as at 11 June 2020
Our Health and Wellbeing	Communications Plan developed including community messaging through website, social media and display at the City's facilities.	Marketing	Built Environment & Wellbeing	•				Updated via separate attachment to Weekly Update Report.	
	1.5 Draft Public Health Plan, community education campaign and stakeholder engagement.	Built Environment & Wellbeing	Marketing		•	•			PHP going to July Council Meeting
	Ensure there is a strong presence to manage public health issues, as advocated by the Department of Health.	Built Environment & Wellbeing		•	•	•			Ongoing
	1.12 Revise all of the City's COVID Safety plans to accommodate Phase 3 requirements	Built Environment & Wellbeing	Various Teams		•		✓	COVID Safety Plans are being updated prior to implementing Phase 3.	
2. Our Community	Consideration of impacts of COVID-19 on City rate debtors.	Finance		•				Will be covered as part of the City's hardship guidelines. Planned to go to OMC on the 16 June 2020.	
	Budget and financial strategy for 2020/21 to consider a 0 yield increase and 0 fees and charges increase.	Finance			•			This has been incorporated into the 2020/21 budget and will be considered by council at the 28 July 2020 OMC.	
	Deliver programs funded through the Leederville Gardens trust fund and provide regular updates on progress of fundees.	Governance		•	•			Funds allocated to five PBIs- People Who Care Inc, St Vincent de Paul, Ruah, UnitingCare West and YMCA. Grant agreements are being finalised by these PBI'S. All grants will be subject to an acquittal process.	Funds allocated to six PBIs- People Who Care Inc, St Vincent de Paul, Ruah, UnitingCare West, YMCA and Foodbank. Grant agreements are being finalised by these PBI'S. All grants will be subject to an acquittal process. Administration is reviewing a further submission
								Local food service providers have been invited to submit a proposal for the allocation of funds. The proposals will be presented to the 9 June 2020 Committee Meeting.	and will present a recommendation to the Committee within the next two weeks
	Consider arts industry relief using developer contribution cash-in-lieu funds from Percent for Art fund.	Marketing	Policy & Place Development & Design	•				Review to be completed by 9 June 2020.	Assessments completed by administration and working group. Report will come to COVID Committee 16/6.
	Consider events and initiatives to assist with economic rebound.	Policy & Place Marketing			•	•			The City is currently preparing its approach to assist with economic rebound.
	Support local businesses and buy local. Maintain contact with local businesses to understand the support they need and share reputable information.	Policy & Place Marketing		•	•	•		Business Newsletter to be sent the week of 2 June 2020 with relevant updates for Phase 3. The City is continuing to provide an advisory service to support local businesses in responding to the new restrictions in Phase 3. Leederville Village Square closed from 18	The City is continuing to provide an advisory service to support local businesses in responding to the new restrictions in Phase 3. Leederville Village Square was reopened to vehicles between Monday 8 June 2020 and Thursday 11 June 2020. It was closed again to vehicles and open for use by businesses and the community on between the 12 June 2020 and Monday 15 June 2020.
								May 2020 for four weeks. The City has received feedback that a closure for a part of the week may be more suitable than full closure 24 hours a day, seven days per week. The City is currently investigating this matter to determine if it is able to adjust the closure in response to this feedback.	
	Consider the use of cash in lieu for parking funds.	Policy & Place		•	•			The City is currently developing a cash in lieu expenditure plan and procedure in consultation with the Town Teams to	The City is continuing to develop a cash in lieu expenditure plan and procedure in consultation with the Town Teams to support projects in the City's Town Centres.

Page 1 of 9

Item 7.1- Attachment 1

COVID-19 RELIEF AND RECOVERY COMMITTEE MINUTES 16 JUNE 2020

COVID-19 Relief and Recovery Implementation Plan

Key	Action	Responsible	Support		Timing		Completed	Status at 4 June 2020	Weekly update as at 11 June 2020
Key /	Action	Team	Team	Short	Medium	Long	Completed	Status at 4 June 2020	Weekly update as at 11 June 2020
								support projects in the City's Town Centre's.	
2.24	Consider measures to continue support for homeless community.	Ranger Services	Community Partnerships	•	•	•		Ongoing engagement with outreach providers and WAPOL. Participation in six-weekly Outreach Collaboration Meetings to keep informed about developments across the sector. Participation in weekly meetings with City of Perth, WALGA and other LGAs to discuss rough sleeper observations, responses and opportunities for collaboration in this space. Some accredited service providers within the City of Perth who would usually operate from the dedicated Moore Street homeless services precinct have been providing approved roving services within the City of Perth during COVID 19. Expanded service delivery from the Moore Street site is expected to re-commence from 6 June with the easing of physical distancing restrictions	
2 27	Provide an advisory service to assist	Built Environment	Policy & Place					Continuing into Phase 3.	The City has now visited 233 businesses to
2.37	businesses and community facilities to develop COVID Safety Plans and complete COVID training.	& Wellbeing	Marketing & Partnerships	•				Continuing into Phase 3.	provide direct support. COVID Safety Plans have been released in Arabic, Thai, Chinese and Vietnamese. These are being distributed to applicable businesses.
2.39	Engage with food businesses and other stakeholders to consider feasibility of outdoor eating areas in public spaces in town centres, noting Phase 2 and anticipating Phase 3 restrictions.	Policy & Place	Built Environment & Wellbeing Engineering	•				Leederville Village Square closed from 18 May 2020 for four weeks. The City has received feedback that a closure for a part of the week may be more suitable than full closure 24 hours a day, seven days per week. The City is currently investigating this matter to determine if it is able to adjust the closure in response to this feedback.	Leederville Village Square was reopened to vehicles between Monday 8 June 2020 and Thursday 11 June 2020. It was closed again to vehicles and open for use by businesses and the community on between the 12 June 2020 and Monday 15 June 2020. Businesses are using Mary Street Piazza to expand their footprint and serve more customers in their COVID recovery
								The City is continuing to relax requirements to enable businesses to use parklets and alfresco dining options to comply with restrictions during Phase 3.	The City is continuing to relax requirements to enable businesses to use parklets and alfresco dining options to comply with restrictions during Phase 3.
2.40	Encourage people to return to their usual places of work and learning and encourage patrons to return to using public transport to support their local economy within public health requirements and guidelines.	Marketing		•					
2.42		Library and Customer Services Beatty Park	Built Environment and Wellbeing		•		✓	This will be implemented. Refer to weekly update report.	Refer to weekly update report.
2.43	Re-open playgrounds, skate parks and outdoor gym equipment	Parks			•		✓	Planned for 6 June 2020.	Completed with signage erected in accordance with WA Government guidelines. Drinking fountains and barbecues have also re-opened.
2.44	Community resilience scorecard study	Marketing and Partnerships			•				The City is collaborating with Department of Local Government, Sport and Cultural Industries, Local Government Professionals WA and CATALYSE to measure local community resilience. The City is aiming to survey 300

Page 2 of 9

Item 7.1- Attachment 1

COVID-19 RELIEF AND RECOVERY COMMITTEE MINUTES 16 JUNE 2020

COVID-19 Relief and Recovery Implementation Plan

	Key Action	Responsible	Support		Timing		Completed	Status at 4 June 2020	Weekly update as at 11 June 2020
	Rey Action	Team	Team	Short	Medium	Long	Completed	Status at 4 June 2020	Weekly update as at 11 Julie 2020
									residents in the next two weeks, in the first 30 hours 69 residents had completed the survey.
3. Our Organisation	3.4 Review planned asset maintenance programs to reschedule works to support recovery.	Engineering Parks	Finance	•	•	•		Wholly dependent upon budget allocations. At this time we have assumed a nil increase in operating budgets for 2020/21 and as a result there are limited opportunities to increase asset maintenance over that already planned. At best we can bring some maintenance forward but it will likely impact upon the second half of the year.	
	3.7 Workforce optimisation strategies.	Human Resources		•	•	•	✓		Teams are returning to the Administration building and other locations.
	3.8 Consider project readiness for potential State and Federal grant funding and further stimulus packages.	Engineering Policy & Place			•	•			
	3.9 Investigation of rate smoothing payments.	Finance		•	•				
	3.10 Health, Safety and wellness of organisation.	Human Resources		•	•	•	✓		
	3.11 Gross Rental Value re-evaluation.	Finance		•	•			Rates smoothing will be implemented for 2020/21 rate year.	
	3.13 Develop a technology roadmap to facilitate ongoing working from home and the office	ICT		•				The revaluation has been incorporated into the 2020/21 budget.	

2.2. Completed actions

	Key Action	Responsible	Support		Timing		Completed
	Rey Action	Team	Team	Short	Medium	Long	Completed
1. Our Health & Wellbeing	1.1 Facility Plan developed for Beatty Park, Loftus Community Centre and Library and Local History Centre to implement public health directives.	Built Environment & Wellbeing	Beatty Park Library & Local History Centre	•			√
	1.3 Maintain customer service support and consider a range of measures to support ongoing community engagement using online and innovative practices.	Customer Service	Beatty Park Library & Local History Centre	•			✓
	1.4 Consider developing a local campaign for flu season vaccinations.	Built Environment & Wellbeing	Marketing		•		✓
	1.6 Engage with local businesses which support the City's public health (e.g. gyms, yoga), to encourage uptake of physical activity and wellbeing programs by the community.	Built Environment & Wellbeing	Marketing and Partnerships	•	•		✓
	1.7 Explore new opportunities for delivering fitness programs.	Beatty Park Leisure Centre		•	•		✓
	1.9 Continue to promote our role to maintain social distancing, hand hygiene, respiratory hygiene, stay home when sick and download the COVIDSafe app; and develop signage and tools to ensure consistent messaging across the City's facilities and parks. (Phase 2 Action).	Built Environment & Wellbeing Marketing		•			✓
	1.10 Provide hand hygiene stations at all City buildings. (Phase 2 Action).	Beatty Park Customer & Library Services	Built Environment & Wellbeing	•			√
	1.11 Support the WA Government to develop COVID Safety Plans and Guidelines. (Phase 2 Action).	Built Environment & Wellbeing	CEO's Office	•			✓
2. Our Community	2.1 Waive interest on all outstanding rates and a suspension of new debt collection activities.	Finance		•			✓
,	2.2 Refund all cancelled bookings at City-owned properties or facilities.	Community Partnerships	Finance	•			✓
	2.4 Move to fortnightly payment of creditors.	Finance		•			✓
	2.6 Consider Expression of Interest for disbursement of significant Leederville Gardens trust funds to assist vulnerable residents impacted by COVID-19.	CEO Office	Finance	•			✓

Page 3 of 9

Item 7.1- Attachment 1

COVID-19 RELIEF AND RECOVERY COMMITTEE MINUTES 16 JUNE 2020

COVID-19 Relief and Recovery Implementation Plan

Key	Action	Responsible	Support	Timing			Completed
Rey	Action	Team	Team	Short	Medium	Long	Complet
2.8	Expand Vincent Library e-book loans and Books on Wheels service.	Library & Local History Centre		•			✓
2.9	Promote Meals on Wheels Service.	Customer and Library Services (Community Centre)	Marketing Community Partnerships	•			✓
2.10	Explore opportunities to expand online library services.	Library & Local History Centre		•			✓
2.11	Discuss with local businesses to implement changes to car parking to support take away and home delivery services.	Engineering	Policy & Place	•			✓
2.12	Launched online planning applications for lodgement and tracking.	Development & Design	ICT	•			✓
2.13	Expand Beaufort Street amnesty for change of use planning applications across Vincent.	Policy & Place	Development & Design	•			✓
2.15	Consider all waste services with a focus on essential service provision for bin collection. Also green waste, junk verge waste. Liaise with WALGA regarding contingency planning across local government.	Waste		•			✓
2.16	Consider timing of rollout of FOGO.	Waste		•			✓
2.17	Maintain contact with clubs, community groups and stakeholders who use community facilities and sportsgrounds to assist in reviewing the financial and social impact of closures and cancellations.	Community Partnerships			•		✓
2.18	Consider sponsorship, grants and relief packages for community groups, sporting clubs and local businesses.	Policy & Place Community Partnerships	Finance		•		✓
2.21	Advocate for rent relief for businesses affected by restrictions.	Policy & Place		•			✓
2.23	Consider preparing a community benefit incentive based policy position under Design WA.	Policy & Place	Development & Design	•	•	•	✓
2.25	Monitor public open space to educate community on social distancing measures.	Ranger Services Parks & Urban Green	Built Environment & Wellbeing	•	•	•	✓
2.27	Maintain online information on health, building and planning requirements for Businesses.	Built Environment & Wellbeing Development & Design		•			✓
2.28	Monitor and respond to easing of COVID-19 restrictions on food and other businesses.	Built Environment & Wellbeing	Marketing Policy and Place	•	•		✓
2.26	Vincent Community Support Network.	Community and Business Services		•	•	•	✓
2.29	Gathering limit increase to 20 monitored in public spaces. (Phase 2 Action).	Ranger Services Parks		•			✓
2.30	Bookings permitted for groups of up to 20 in parks and community halls, and weddings of up to 30 in parks. (Phase 2 Action).	Marketing and Partnerships	Ranger Services	•	•		✓
2.31	Reopen the Library and Local History Centre commencing with book borrowing services only, considering the 20 patron limit. (Phase 2 Action).	Customer & Library Services		•			✓
2.32	Reopen the Community Centre, and ensure Seniors programs are reviewed to minimise infection risk. (Phase 2 Action).	Customer & Library Services	Built Environment & Wellbeing	•			✓
2.33	Reopen the Beatty Park swimming pools with a limit of 20 patrons per pool. (Phase 2 Action).	Beatty Park Leisure Centre		•			~
2.34	Recommence Beatty Park fitness classes, with this area being segregated into a separate facility, with strictly no internal access to the pools. (Phase 2 Action).	Beatty Park Leisure Centre		•			~
2.35	Provide advice to sporting clubs on non-contact training. (Phase 2 Action).	Marketing & Partnerships	Built Environment & Wellbeing	•			~
2.36	Commence recommissioning of drinking fountains and provide signage on healthy hygiene in proximity to the fountains. (Phase 2 Action).	Parks		•			~
2.38	Support the resumption of dine-in at restaurants, cafes, bars and pubs; including providing assistance to measure floor areas to determine maximum permitted numbers based on the 4 square metre density rule. (Phase 2 Action).	Built Environment & Wellbeing	Development & Design	•			✓
				_		_	

Page 4 of 9

Item 7.1- Attachment 1

COVID-19 RELIEF AND RECOVERY COMMITTEE MINUTES 16 JUNE 2020

COVID-19 Relief and Recovery Implementation Plan

	Key Action	Responsible	Support			Completed	
	Rey Action	Team	Team	Short	Medium	Long	Completed
		Policy & Place					
	2.41 Facilitate enhancements to Loftus Centre including WIFI.	ICT		•			✓
3. Our Organisation	3.1 Maintain ability for Council Members, Executive staff and community members to participate in Council Meetings.	Governance		•			✓
	3.2 Establish a Committee of Council to assisting responding effectively to COVID-19.	Governance		•			✓
	3.3 Realign and reprioritise services, projects, staff and resources towards relief and recovery.	Office of the CEO		•	•	•	✓
	3.5 Review of 2019/20 budget and cash flow for fourth quarter 2019/21 and forecast impacts. Report to Council on these impacts and identify a budget strategy to address these impacts, including redirection of funding to response initiatives.	Finance		•			✓
	3.6 Seek deferral of OAG performance audit of Information Technology.	Governance	ICT	•			✓
	3.12 Develop best practice for returning to office where appropriate. (Phase 2 Action).	Human Resources	Built Environment & Wellbeing	•			✓

2.3. Directives

The State Government issues directives to the City and across the State under the Emergency Management Act 2005 to respond to the emergency.

Date	Direction	Response
15 March 2020	Declaration of State of Emergency in respect of the pandemic caused by virus COVID-19:	Communication through emergency management networks.
	https://www.wa.gov.au/sites/default/files/2020-03/Declaration%20of%20State%20of%20Emergency.pdf	
16 March 2020	Declaration of Public Health State of Emergency: https://www.wa.gov.au/sites/default/files/2020-	City implemented all directives.
	03/Western%20Australia%20Declaration%20of%20Public%20Health%20State%20of%20Emergency.pdf	City monitoring the situation in the community and liaising with WA Police who hold emergency powers.
20 March 2020	Direction regarding deliveries and waste collection: https://www.dlgsc.wa.gov.au/docs/default-source/news/public-	Consider as part of Item 2.16.
	authorities-(delivery-of-goods-and-collection-of-rubbish-and-refuse)-directions.pdf.	

2.4. Announcements

The State and Federal Government, and other agencies and organisations make announcements in relation to COVID-19.

Date	Announcement	Response
12 March 2020 &	The Federal Government has announced a series of stimulus packages to support the Australian economy as it deals	Noted.
22 March 2020	with this challenge: https://treasury.gov.au/coronavirus.	
13 March 2020	Advice against holding non-essential public gatherings of more than 500 people from 16 March 2020:	Outdoor events >500 people cancelled and advertising ceased.
	https://www.pm.gov.au/media/advice-coronavirus.	Event stakeholders engaged on this announcement.
16 March 2020	Self-isolation required for all people entering Australia for a period of 14 days:	Directive implemented by the City.
	https://www.pm.gov.au/media/coronavirus-measures-endorsed-national-cabinet	
16 March 2020	The State Government announced economic response and relief packages to support the Western Australian	Noted.
	economy as it deals with the impacts of COVID-19:	
	https://www.mediastatements.wa.gov.au/Pages/McGowan/2020/03/COVID-19-economic-response-Relief-for-	
	businesses-and-households.aspx.	
18 March 2020	Non-essential indoor gathering limited to 100 people, social distancing of 1.5metres and hygiene measures required:	Documented management systems implemented at Beatty Park, Library and other facilities.
	https://www.pm.gov.au/media/update-coronavirus-measures.	Local businesses advised of this announcement.
20 March 2020	Four square metre density applied to indoor gatherings:	Local businesses advised of this announcement.
	https://www.pm.gov.au/media/update-coronavirus-measures-0.	
22 March 2020	The following facilities were restricted from opening from midday local time 23 March 2020:	Beatty Park, Library and other community facilities closed.
	Pubs, registered and licenced clubs (excluding bottle shops attached to these venues), hotels (excluding	Local businesses advised of this announcement.
	accommodation).	Monitoring of local businesses implemented by the City.
	Gyms and indoor sporting venues.	
	Cinemas, entertainment venues, casinos, and night clubs.	
	Restaurants and cafes will be restricted to takeaway and/or home delivery.	
	Religious gatherings, places of worship or funerals (in enclosed spaces and other than very small groups and	
	where the 1 person per 4 square metre rule applies).	
	https://www.pm.gov.au/media/update-coronavirus-measures-220320.	

Page 5 of 9

Item 7.1- Attachment 1

COVID-19 RELIEF AND RECOVERY COMMITTEE MINUTES 16 JUNE 2020

COVID-19 Relief and Recovery Implementation Plan

Date	Announcement	Response
24 March 2020	Additional prohibited activities and venues to apply from 11.59pm (local time) 25 March 2020, including beauty therapists, health clubs, swimming pools, galleries, and restrictions on weddings, funerals and outdoor bootcamps: https://www.pm.gov.au/media/update-coronavirus-measures-24-March-2020.	Local businesses advised of this announcement.
29 March 2020	Public gatherings limited to two people, with some exceptions. Playgrounds, skate parks and outdoor gyms to close: https://www.pm.gov.au/media/national-cabinet-statement.	Playgrounds, skate parks and outdoor gym equipment closed. Public spaces monitored.
30 March 2020	\$130 billion JobKeeper wage subsidy program announced: https://www.pm.gov.au/media/130-billion-jobkeeper-payment-keep-australians-job.	Information reviewed by the City.
31 March 2020	Minister Stephen Dawson (Environment) announced container deposit scheme June 2 launch has been deferred https://www.mediastatements.wa.gov.au/Pages/McGowan/2020/03/Start-of-Containers-for-Change-deferred-due-to-COVID-19.aspx.	Information reviewed by the City.
3 April 2020	National Cabinet agreed that states and territories were best placed to address issues related to the impacts of COVID19 and local governments. https://www.pm.gov.au/media/update-coronavirus-measures-030420 . Minister Rita Saffioti (Planning) announced Planning legislation changes to support COVID-19 response and recovery: https://www.mediastatements.wa.gov.au/Pages/McGowan/2020/04/Planning-changes-support-COVID-19-response-and-recovery.aspx .	Noted. Awaiting State response. Information reviewed by City. Awaiting further announcement of state wide measures to be implemented. City advocating on support for local governments.
7 April 2020	National Cabinet prepared a mandatory Code of Conduct in relation to Commercial Tenancies that is to be implemented by all States and Territories: https://www.pm.gov.au/sites/default/files/files/national-cabinet-mandatory-code-ofconduct-sme-commercial-leasing-principles.pdf .	Currently being reviewed to consider implications for Vincent businesses.
9 April 2020	National Cabinet agreed to a nationally consistent approach to hardship support across the essential services (energy, water and rate) for households and small businesses. The Commonwealth is already taking action across the energy and telecommunications sectors to scale-up hardship support provided by those industries. State and territory governments agreed to adopt similar principles for the essential services within their remit, including water utilities and local governments: https://www.pm.gov.au/media/update-coronavirus-measures-3.	Council at its Special Council Meeting 30 March 2020 agreed to freeze rates for 20/21 Budget year; defer debt recovery.
11 April 2020	Minister Rita Saffioti (Planning) issued exemption notice for local planning approvals to support COVID-19 response: https://www.mediastatements.wa.gov.au/Pages/McGowan/2020/04/Minister-issues-exemption-notice-for-local-planning-approvals.aspx .	Report has been prepared for COVID-19 Committee to consider Minister's exemptions and those planning exemptions approved by Council 30 March 2020.
14 April 2020	Hon. Mark McGowan MLA announced introduction of urgent legislation to address commercial and residential tenancies impacted by rental distress due to COVID-19: https://www.mediastatements.wa.gov.au/Pages/McGowan/2020/04/New-laws-to-provide-support-for-commercial-and-residential-tenants-and-landlords.aspx.	The Commercial Tenancies (COVID-19 Response) Bill 2020 will introduce a moratorium on evictions for small commercial tenancies and provide a range of other measures to offer support for tenants in response to COVID-19, including the introduction of a code of conduct for landlords and tenants. Potential relief for Business tenants across the City.
15 April 2020	Hon. David Templeman (Local Government) announced the Local Government Amendment (COVID-19 Response) Bill 2020 amends the Local Government Act 1995 (the Act) in two key areas: • modifications or suspension of legislative provisions; and • local government local laws. https://www.mediastatements.wa.gov.au/Pages/McGowan/2020/04/Local-Government-Act-changes-to-support-COVID-19-response.aspx.	Under this change, local governments would have the power to remove restrictions and reduce red tape in order to support businesses and households during the current pandemic and consequent recovery. Awaiting release of information.
19 April 2020	WA Government announced the milestone of achieving 0 new COVID-19 cases. This also occurred on 21 April 2020.	Noted.
21 April 2020	Hon. Mark McGowan MLA and Hon John Quigley MLA announced moratorium and code of conduct to protect WA businesses. https://www.mediastatements.wa.gov.au/Pages/McGowan/2020/04/Eviction-moratorium-and-code-of-conduct-to-protect-WA-businesses.aspx .	Advocacy successful. Measures to be communicated to businesses on the City's Business support page.
23 April 2020	Hon. Mark McGowan MLA announced new State Government relief funds for tenants and landlords, including grants of up to \$2,000 for residential tenants and land tax reduction for landlords who provide rent relief for commercial tenants.	This information is being assessed.
27 April 2020	WA Government announced indoor and outdoor non-work gatherings of up to 10 people are now permitted, which includes: Weddings (increased from 5) and funerals; Outdoor personal training (no shared equipment); and Home opens and display village inspections.	 This will likely result in an increase in the number of groups training within the City's public reserves; Continued monitoring to be undertaken by Ranger services to ensure social distancing requirements are being maintained; and Recommence issuing permits for personal training groups.
29 April 2020	Hon. Mark McGowan MLA announced COVID-19 mandatory hygiene training for all WA hospitality venues covering the following key elements: • Understanding COVID-19 and venue restrictions; • Reporting personal health issues; • Maintaining personal and work environment hygiene practices, specific to COVID-19; • Reducing cross contamination through procedures, specific to COVID-19; and • Effective cleaning and sanitising practices, specific to COVID-19.	Confirmation required as to who will be responsible for monitoring accreditation and compliance, potentially additional responsibility for Environmental Health Officers.

Page 6 of 9

Item 7.1- Attachment 1

COVID-19 RELIEF AND RECOVERY COMMITTEE MINUTES 16 JUNE 2020

COVID-19 Relief and Recovery Implementation Plan

Date	Announcement	Response
7 May 2020	WA Government announces \$100m short term lending facility to support local governments and universities through	Information being considered.
	COVID-19. This takes advantage of record low interest rates to provide low cost access to liquidity for these essential	
	sectors with no loan guarantee fee charged on borrowings.	
8 May 2020	National Cabinet announces three-step plan to gradually remove baseline restrictions and make Australia COVID-	Noted.
	safe.	
	Step 1 will focus on carefully reopening the economy, and giving Australians opportunities to return to work and	
	social activities, including gatherings of up to 10 people, up to 5 visitors in the family home and some local and	
	regional travel;	
	Step 2 builds on this with gatherings of up to 20, and more businesses reopening, including gyms, beauty services and entertainment venues like galleries and cinemas;	
	Step 3 will see a transition to COVID safe ways of living and working, with gatherings of up to 100 people	
	permitted. Arrangements under step 3 will be the 'new normal' while the virus remains a threat. International	
	travel and mass gatherings over 100 people will remain restricted:	
	https://www.pm.gov.au/media/update-coronavirus-measures-08may20.	
10 May 2020	WA Government announces roadmap for easing COVID-19 restrictions with phase 2 coming into effect 18 May 2020	Noted. CoV roadmap presented to 12 May 2020 Committee meeting.
,	encouraging Western Australians to return to work, so the WA economy can further rebuild in a safe and measured	
	way.	
	https://www.mediastatements.wa.gov.au/Pages/McGowan/2020/05/The-WA-roadmap-for-easing-COVID-19-	
	restrictions.aspx.	
11 May 2020	Hon. Roger Cook and Hon. Paul Papalia announce COVID safety plans key to reopening WA businesses with	Awaiting template release to distribute to applicable businesses.
	template being developed in consultation with key stakeholders, to be released later this week. https://www.mediastatements.wa.gov.au/Pages/McGowan/2020/05/COVID-Safety-Plans-key-to-reopening-WA-	Need to consider how to assist non English speakers with completing.
	businessesaspx,	
12 May 2020	Hon. David Templeman announces Local Government sector urged to take leadership role during phase 2 easing of	Noted. CoV roadmap presented to 12 May 2020 Committee meeting.
12 May 2020	restrictions.	Actions underway to support.
	Mr Templeman urged the sector to focus on a number of initiatives over the coming week, including:	7 Notions underway to support.
	Re-opening libraries and other local government facilities that comply with the new requirements;	
	Helping the restaurant and hospitality sector by being as flexible as possible in letting businesses open up again,	
	particularly regarding alfresco operations;	
	Moving back to conducting council and shire chamber meetings in person - while observing social distancing at	
	all times - and with the public attending where possible;	
	Promoting the new regional travel guidelines;	
	Re-opening sport and recreation facilities where practicable; Head (Course of Course o	
	https://www.mediastatements.wa.gov.au/Pages/McGowan/2020/05/Local-Government-sector-urged-to-take-leadership-role.aspx.	
15 May 2020	WA Government announces COVID Safety Plan to be completed for WA Businesses to reopen particularly food	Health team and community partnerships have been working with local food businesses and sporting clubs and
15 May 2020	businesses and sport and recreation venues.	community groups to provide guidance and checklists for completing COVID Safe plans.
	https://www.mediastatements.wa.gov.au/Pages/McGowan/2020/05/Supporting-WA-businesses-re-opening-through-	command, groups to provide guarantee and character compounts of the care plants.
	COVID-19aspx.	
20 May 2020	WA government announces major planning reforms to drive economic recovery including:	Noted. Reforms largely align with Council's exemptions approved 30 March 2020.
	New approval process for significant developments.	
	Small business exemptions.	
	Minor residential development exemptions.	
	https://www.mediastatements.wa.gov.au/Pages/McGowan/2020/05/Major-planning-reforms-to-drive-economic-	
24 May 2020	recovery.aspx.	For consideration
21 May 2020	WA Government fast tracks community sports grants to assist with COVID-19 recovery" • \$12 million in Community Sporting and Recreation Facilities Fund (CSRFF) grants brought forward to allow	For consideration.
	projects to commence sooner.	
	Funding available for local governments, not-for-profit sport, recreation or community groups to improve local	
	sporting facilities.	
	Applications for grants of up to \$2 million will now open on 25 May 2020.	
	https://www.mediastatements.wa.gov.au/Pages/McGowan/2020/05/McGowan-Government-fast-tracks-community-	
	sport-grants-to-assist-with-COVID-19-recovery.aspx.	
22 May 2020	Australian Government announced a new \$500 million Local Roads and Community Infrastructure Program for local	\$270,557 being granted to the City of Vincent.
	governments.	

Page 7 of 9

Item 7.1- Attachment 1

COVID-19 RELIEF AND RECOVERY COMMITTEE MINUTES 16 JUNE 2020

COVID-19 Relief and Recovery Implementation Plan

Date	Announcement	Response
25 May 2020	The McGowan Government has approved a \$1.5 million support package for Western Australian artists during the	Potential opportunity for Vincent residents.
	COVID-19 emergency:	
	The initiative was developed by the Art Gallery of WA Board and the Art Gallery of WA Foundation.	
	Aboriginal art centres and independent artists will share in up to \$525,000 towards a targeted acquisition	
	program to purchase existing works for the State Art Collection.	
	In addition, more than 350 WA artists will receive \$2,000 towards creating a State Art Collection archive.	
	https://www.mediastatements.wa.gov.au/Pages/McGowan/2020/05/Support-for-WA-artists-through-1-5-million-	
	COVID-support-program.aspx.	
27 May 2020	The McGowan Government has announced a State Recovery Advisory Group has been appointed to guide WA's	
	COVID-19 recovery:	
	Group includes representatives from business, industry, not-for-profit organisations, UnionsWA, the public sector,	
	local government and the community.	
	State Government Ministers to lead industry stakeholder roundtable discussions to support development of State	
	Recovery Plan and Impact Statement.	
	https://www.mediastatements.wa.gov.au/Pages/McGowan/2020/05/State-Recovery-Advisory-Group-to-guide-WAs-	
	COVID-19-recovery.aspx.	
29 May 2020	Phase 3 of the WA COVID Roadmap was released. See: https://www.wa.gov.au/organisation/department-of-the-	This was reported to the COVID Committee as a supplementary agenda report on 2 June 2020.
	premier-and-cabinet/covid-19-coronavirus-wa-roadmap#phase3.	

2.5. Requests

The State Government makes requests to Western Australian Local Governments to support recovery from COVID-19.

Date	Request	Response
17 March 2020	Hon. Mark McGowan MLA requested that the local government sector freeze all local government household rates,	Consider as part of Action 2.5.
	fees and charges in 2020/21 to ease the financial pressure on households and businesses.	
25 March 2020	Hon. Rita Saffioti MLA requested that the local government sector to use discretionary powers and planning	Consider as part of Action 2.15.
	processes to both promote development and support businesses and adopt flexible approached to enforcement and	
	compliance actions for servicing supply of supermarkets during this period.	

2.6. Suggestions

During this time there are many suggestions and ideas put forward. Below is a summary of new ideas for the COVID-19 Committee to determine if they belong in the implementation table above.

Date	Suggestion	Response
1 April 2020	Suggestions from meeting with Town Teams and Town Team Movement 1 April 2020:	Response:
	 Create a business data base to share a business e-newsletter. Provide information from reputable sources. Continue to check in with local businesses and conduct health checks to understand support required. Advocate for rent relief for businesses affected by restrictions. Consider the use of percent for art funds for activations once restrictions are lifted. Consider the use of cash in lieu for parking funds. Consider preparing a community benefit incentive based policy position under Design WA. 	Include a new action in the Implementation Table above. Include a new action in the Implementation Table above. Consider as part of Action 2.15. Include a new action in the Implementation Table above. Include a new action in the Implementation Table above. Completed.

2.7. Development Update

The COVID-19 Committee has a number of decision making abilities delegated from Council. The following table provides an update on development matters relevant to the COVID-19 Committee.

Date	Matter	Response
N/A	N/A	N/A

2.8. Good News Stories

A place for innovative solutions to be shared.

Date	Story
1 April 2020	Ilka have pivoted their business now designing and making scrubs for medical workers. Link: https://www.facebook.com/watch/?v=687702681996307.
14 April 2020	RSLWA is encouraging all Aussies to get creative in a show of mateship this ANZAC Day – by standing in quiet contemplation at the end of their driveways, or on their balconies, at 6:00am on 25 April.

Page 8 of 9

Item 7.1- Attachment 1

COVID-19 RELIEF AND RECOVERY COMMITTEE MINUTES 16 JUNE 2020

COVID-19 Relief and Recovery Implementation Plan

Date	Story
15 April 2020	Rangers and Parks staff have been monitoring City reserves and public spaces to ensure social distancing is being maintained. Very few instances of non-compliance.
15 April 2020	Big response to Beatty Park online Home Fitness Program over 2,500 daily views since launched. Increase of 300 followers.
23 April 2020	Information postcards are being delivered to the Community by end of week. Casual staff from Beatty Park were employed for this task reducing distribution costs and providing employment opportunities.
29 April 2020	Staff from Beatty Park have commenced scanning of hardcopy records to continue CBP item to digitise hardcopy property, planning and building files. This project usually requires contract staff and hire of a scanner, with staff
	working from home this allows use of unused existing office scanners.
6 May 2020	Working with the City's Health team Blake Street Merchant in North Perth have effectively adapted their café into a small corner store selling food essentials in response to the COVID-19 restrictions and reduced supplies.
11 May 2020	First drive through COVID clinic in WA opened at No.391 Oxford Street, Mount Hawthorn.
30 May 2020	Beaufort Street Network held their second online interactive quiz night with over 100 participants, keeping connected while remaining safe.
12 June 2020	The Leedy giveaway campaign was launched by Leederville Connect, which the City promoted.

Page 9 of 9

Item 7.1- Attachment 1

COVID-19 RELIEF AND RECOVERY COMMITTEE MINUTES 16 JUNE 2020

COVID-19 Relief and Recovery Communication Status Report

Monday 1 June 2020 – 9 June 2020

Communication Action	No. Action Alignment COVID-19 Relief & Recovery Strategy	Release Dates	Target Market	Communication Tools	Outcome
Reopening of Beatty Park, Library and Local History Centre members	1.1 1.2 1.3 1.7	Library – 15 May Beatty Park – 29 May	Residents Library Members Beatty Park Members Parents Seniors Home educators	Corporate Website – COVID-19 Portal City of Vincent Library and Local History Website Beatty Park Website E-newsletters- Beatty Park database 3500	Beatty Park Holding statement Phase 3 – 29 May, 2 June. Phase 3 Opening times and timetables update 5 June. Healthy at Home content still supporting the physical classes and operation.
Signage plan to ensure consistent messaging across the City's facilities and parks	1.11 1.9 2.24	First set of installation 18 May Facility installation 28 May	Facility Users Community Groups Residents Business Owners	Printed material Digital Screens Handwashing stations Cleaning information Wayfinding	Customer Service Signage – Complete. Facility Signage – Complete. Beatty Park Signage – Complete. Library Signage – Complete.
Reopening of City Facilities for Community and Commercial users	1.1 1.2 1.6 2.3 2.16 2.17	2 June	Facility User – Commercial Facility User – Community	Media Release Corporate Website – Homepage rotator COVID Portal City of Vincent Facebook City of Vincent Instagram City of Vincent Linked In Space to Co.	Direct communication with regular users starting 20 May. Space to Co relaunch 2 June. Media Release 29 May. Signage installation 28 May. Website Header 2 June.
Open for Business Phase Two	2.19 2.20 2.37 2.38 2.39	4 June	Residents Ratepayers Business Owners Local and State Media Town Teams	E-newsletter	E-newsletter sent to 920 businesses for Phase 3. Working with Place and Health teams to develop phase two and update directory.
Development of specific support areas of the website for clubs, community groups and stakeholders who use community facilities and sportsgrounds	2.19 2.21	2 June	Community Groups Sporting Groups Peak Bodies	Corporate Website – Homepage rotator COVID Portal	Facility, sportsground, club and community group information included on facility's section of the COVID-19 portal 2 June.
Sports Clubs communications to return to facilities	2.11 2.21	11 May direct 18 May broader 28 May broader 7 June direct	Facility Users Community Groups Media	Corporate Website E-newsletters	28 May First week of training update and album. 7 June update on contact sport requirements.
Promotion of online council meetings and provide easy simple instructions for access	1.3 3.1	9 June	Residents Ratepayers Business Owners Local and State Media	Media Release Corporate Website City of Vincent Facebook	TBC.
Promotion of sponsorship, grants and relief packages for community groups, sporting clubs and local businesses	2.21 2.22 2.12 2.11	9 June	Community Groups Sporting Groups	Media Release Corporate Website – Homepage rotator COVID Portal City of Vincent Facebook	Notification of funding support available through Lotterywest for sporting groups.

Page 1 of 2

Item 7.1- Attachment 2

COVID-19 RELIEF AND RECOVERY COMMITTEE MINUTES 16 JUNE 2020

COVID-19 Relief and Recovery Communication Status Report

Upcoming Communications Proje	ects				
Communication Action	No. Action Alignment COVID-19 Relief & Recovery Strategy	Release Dates	Target Market	Communication Tools	Outcome
Development of broad community engagement and communication plan for Art Project	2.16	ТВС	Creative Community NGO's Residents Ratepayers Business Owners Local and State Media	Corporate Website City of Vincent Facebook City of Vincent Instagram E-newsletters Postcards	Future Communications – pending.
Inform community during preparation of City's annual budget in COVID-19 environment	2.5 2.19 2.21 3.3 3.5 3.8 3.9 3.11	21 May	Residents Ratepayers Business Owners Local and State Media	Media Release Community Newspaper Public Notice	21 May – Budget Review Media Release TBC – Differential rates adoption advertisement
Promote the WA Health Department's messaging across all City channels	1.4	15 May Flu 16 May Flu 24 May Mental Health 24 May COVID Safe App 28 May Aboriginal Health TBC	Residents	Corporate Website City of Vincent Facebook	Update when next batch of videos are released.

Page 2 of 2

Item 7.1- Attachment 2

16 JUNE 2020

8 ANNOUNCEMENTS BY PRESIDING MEMBER (WITHOUT DISCUSSION)

Nil

9 GENERAL BUSINESS

9.1 Transitioning to fortnightly meetings commencing 30 June 2020

A report will be presented to the 23 June 2020 COVID-19 Relief and Recovery Committee meeting with proposed dates.

10 CONFIDENTIAL ITEMS/MATTERS FOR WHICH THE MEETING MAY BE CLOSED

10.1 ARTS RELIEF GRANTS FUNDING RECOMMENDATIONS

Attachments: Nil

PROCEDURAL MOTION

Moved: Cr Gontaszewski, Seconded: Cr Castle

Pursuant to Section 5.23(2) of the *Local Government Act 1995* and clause 2.14 of the Meeting Procedures Local Law 2008, proceeds "behind closed doors" at the conclusion of the items, to consider the confidential reports.

CARRIED UNANIMOUSLY (3-0)

For: Mayor Cole, Cr Gontaszewski and Cr Castle

Against: Nil

At 5.26 pm the meeting recording and the livestreaming were stopped.

PROCEDURAL MOTION

Moved: Cr Castle, Seconded: Cr Gontaszewski

That the Council resume an "open meeting".

CARRIED UNANIMOUSLY (3-0)

For: Mayor Cole, Cr Gontaszewski and Cr Castle

Against: Nil

At 5.55pm the recording and livestreaming recommenced.

The Mayor, Emma Cole, read out the following decision which was made behind closed doors.

COMMITTEE DECISION 10.1

Moved: Cr Gontaszewski, Seconded: Cr Castle

That the COVID-19 Relief and Recovery Committee ENDORSES artists 1, 5 and 6 to be the recipients of the Arts Relief Grant funding as outlined in this report.

16 JUNE 2020

CARRIED UNANIMOUSLY (3-0)

For: Mayor Cole, Cr Gontaszewski and Cr Castle

Against: Nil

16 JUNE 2020

11 NEXT MEETING

23 June 2020 - To Be Confirmed

30 June 2020 - To Be Confirmed

12 CLOSURE

There being no further business, the Presiding Member, Mayor Emma Cole, declared the meeting closed at 5.56pm with the following persons present:

PRESENT: Mayor Emma Cole Presiding Member

Cr Susan Gontaszewski South Ward
Cr Alex Castle North Ward

IN ATTENDANCE: David MacLennan Chief Executive Officer

Andrew Murphy Executive Director Infrastructure &

Environment

Virginia Miltrup Executive Director Community &

Business Services

Meluka Bancroft Executive Manager Corporate Strategy &

Governance

Mark Fallows Manager Built Environment & Wellbeing

Wendy Barnard Council Liaison Officer

Public: No members of the public.

These Minutes were confirmed by the Committee as a true and accurate record of the meeting of the COVID-19 Relief and Recovery Committee held on 16 June 2020.

Signed: Mayor Emma Cole

Dated



MINUTES

COVID-19 Relief and Recovery Committee

23 June 2020

Item 12.11- Attachment 5 Page 270

Table of Contents

1	Decla	ration of Opening / Acknowledgement of Country	3
2		gies / Members on Leave of Absence	
3	(A) Pu	- Iblic Question Time and Receiving of Public Statements	3
	(B) Re	esponse to Previous Public Questions Taken On Notice	4
4	Decla	rations of Interest	5
5	Applic	cations for Leave of Absence	5
6	Confi	rmation of Minutes	6
7	Busin	ess Arising	7
	7.1	COVID-19 Weekly Update	7
	7.2	Setting of Dates for COVID-19 Relief and Recovery Committee Meetings	19
8	Anno	uncements by Presiding Member (Without Discussion)	20
9	Gene	ral Business	20
10	Confi	dential Items/Matters For Which the Meeting May be Closed	20
11	Next I	Meeting	21
12	Closu	ro	21

MINUTES OF CITY OF VINCENT COVID-19 RELIEF AND RECOVERY COMMITTEE HELD AT THE E-MEETING, STREAMED LIVE VIA THE CITY'S WEBSITE

HTTP://WEBCAST.VINCENT.WA.GOV.AU/
AND ADMINISTRATION AND CIVIC CENTRE
244 VINCENT STREET, LEEDERVILLE
ON TUESDAY, 23 JUNE 2020 AT 5.00PM

PRESENT: Mayor Emma Cole Presiding Member

Cr Susan Gontaszewski South Ward
Cr Alex Castle North Ward

IN ATTENDANCE: David MacLennan Chief Executive Officer

Andrew Murphy Executive Director Infrastructure &

Environment

Virginia Miltrup Executive Director Community &

Business Services

John Corbellini Executive Director Strategy &

Development

Meluka Bancroft Executive Manager Corporate Strategy &

Governance

Mark Fallows Manager Built Environment & Wellbeing

Wendy Barnard Council Liaison Officer

Public: No members of the public.

1 DECLARATION OF OPENING / ACKNOWLEDGEMENT OF COUNTRY

The Presiding Member, Mayor Emma Cole declared the meeting open at 5.03pm and read the following Acknowledgement of Country statement:

"The City of Vincent would like to acknowledge the Traditional Owners of the land, the Whadjuk people of the Noongar nation and pay our respects to Elders past, present and emerging".

2 APOLOGIES / MEMBERS ON LEAVE OF ABSENCE

Nil

3 (A) PUBLIC QUESTION TIME AND RECEIVING OF PUBLIC STATEMENTS

The following questions and statements were submitted prior to the Meeting and were read out by the Executive Manager Corporate Strategy and Governance:

3.1 Dudley Maier of Highgate - Item 10.1 Arts Grants

At last week's Covid-19 Committee meeting the committee endorsed 3 artists to be recipients of an Arts Relief Grant. The artists weren't named, just given Orwellian numbers; the amounts they would receive was not identified; and the work they would produce was not described. As well as stopping the livestreaming, the minutes show that the recording of that portion of the meeting was stopped.

Approximately three hours later the full council adopted a Recording and Web Streaming Policy. The first point in the policy states that meetings will be recorded, including when council resolves to go behind closed doors. However, the policy does allow the presiding member to stop recording when the matter is considered behind closed doors.

I did object to the clause which allowed the presiding member to stop recording but my comments were not adequately represented or considered by the staff. I said that I could not think of a valid situation which would justify stopping the recording, and I likened it to the 'moral' equivalent of destroying evidence.

Tonight's agenda has a similar item to last week's and the reason for the secrecy remains the same – it would reveal information that has commercial value to a person.

Let's contrast this to the first item in the agenda for this evening's City of Perth Briefing. This involves the grant of \$35,000 for the design, construction and installation of a sign in Northbridge and is part of the activation of the area. It is linked to the development of the Rechabite Hall as a multi-level arts and hospitality complex. The grant is part of the City's discretionary COVID-19 recovery action plan.

The report identifies the recipient - Happy Heart Pty Ltd which is a company formed by Adrian Fini and Marcus Canning; it identifies how much they will receive - \$35,000; and it identifies what the money will be spent on – a sign based on the Venice sign in Venice Beach, California.

As well, the report contains an Assessment Scorecard. The scorecard shows 12 criteria in six groupings. A score out of five is shown for each criterion.

The report also addresses eligibility criteria such as community benefit, community support and alignment with the city's COVID-19 response. The report is thorough and in the public domain prior to the council making a decision.

Compare this with Vincent's approach. Where everything is secret and even the final decision is clouded in unnecessary mystery.

The Vincent Council makes out that it is transparent and accountable – the treatment of the Arts Relief Grants by the Administration and the Committee is yet more evidence that this is not correct.

The following response was provided by Administration at the Meeting:

The Manager Corporate Strategy and Governance advised that Council Meetings and Briefings are recorded in full so that Administration has a complete record of the proceeding, as is set out in the City's new policy. At the 16 June 2020 COVID-19 Relief and Recovery Committee Meeting the recording was paused for the confidential item due to an administrative oversight. It was not at the direction of the Presiding Member. Tonight's meeting, and all future meetings, will be recorded in full, with the recording for any confidential items removed from the copy of the recording uploaded to the City's website.

The Executive Director Community and Business Services advised that the City's process reflects the Expression of Interest, which is in accordance with Local Government Act and its associated regulations. The City has a working group which constitutes three Elected Members, which reviews the assessment and recommendations from Administration in line with the assessment criteria and assessment process. The COVID-19 Relief and Recovery Committee then provides an independent assessment.

The Presiding Member, Emma Cole advised that the City is dealing with 53 arts relief applications. Once all the applications have been reviewed details of the costs and artistic concepts of the successful applicants will be publicly released. The City intends to be transparent and open in this process.

There being no further statements, Public Question Time closed at approximately 5.10pm.

(B) RESPONSE TO PREVIOUS PUBLIC QUESTIONS TAKEN ON NOTICE

3.1 Dudley Maier of Highgate - Item 10.1 Arts Grants

Given that the full Council is meeting an hour after the Covid Committee, why wasn't the art item taken to full council for consideration and approval, with all council members given the opportunity to comment and decide?

The allocation of the percent for arts funds falls within the scope of the COVID-19 Relief and Recovery Committee's Terms of Reference. Therefore it is appropriate for the Committee to consider the grants.

2. Given that there was no explicit financial delegation to the Covid Committee other than the one concerning tenders, have all approvals for the disbursement of the Leederville Gardens Trust money been done by way of a tender?

The COVID-19 Relief and Recovery Committee Terms of Reference provide that the Committee

Page 4

Item 12.11- Attachment 5 Page 273

may make decisions on the allocation of the Leederville Gardens Inc Trust Funds. The Local Government Act 1995 tender requirement (section 3.57) is not applicable to the allocation of the trust funds, as the disbursement of trust funds is not a contract for the supply of goods or services.

 Is the money proposed to be disbursed from the Percent for Arts Reserve being done by way of a tender?

The percent for arts funds will be allocated through an expression of interest process.

4. Given that the Terms of Reference for the Committee, and the Council approval of 30 March, did not explicitly delegate powers to act as trustees for the Leederville Gardens Trust, did the committee have the authority to act as the trustee for the fund when approving the use of funds from the Trust?

The COVID-19 Relief and Recovery Committee's Terms of Reference include the allocation of the Leederville Gardens Trust funds as a power of the Committee. Council had the power to include this in the Committee's Terms of Reference.

5. Has the City complied will all requirements for tenders as specified in the Local Government Act and associated Regulations for both the disbursement of the Leederville Gardens Trust money and the Percent for Art money?

As noted above, section 3.57 of the Local Government Act 1995 does not apply in respect to the disbursement of funds held on trust. The Percent for Art grants applications have been received through an expression of interest process, which is not yet complete, and the City is compliant with the requisite Act and Regulations.

6. Why doesn't the City's Tender Register contain details of the funds that have been disbursed from the Trust so far?

It is not a Local Government Act 1995 tender process, so the allocation of the trust funds do not need to be included in the City's tender register.

4 DECLARATIONS OF INTEREST

- 4.1 Cr Susan Gontaszewski disclosed an impartiality interest in Item 10.1 Arts Relief Grants Tranche2. The extent of her interest is that she has an association with applicants 7 and 10.
- 4.2 Cr Alex Castle disclosed an impartiality interest in Item 10.1 Arts Relief Grants Tranche 2. The extent of her interest is that she has a personal acquaintance with applicant 7.
- 4.3 Mayor Emma Cole disclosed an impartiality interest in Item 10.1 Arts Relief Grants Tranche 2. The extent of her interest is that she has a personal acquaintance with two of the applicants, applicants 4 and 7.

5 APPLICATIONS FOR LEAVE OF ABSENCE

Nil

6 CONFIRMATION OF MINUTES

COMMITTEE DECISION

Moved: Cr Castle, Seconded: Cr Gontaszewski

That the minutes of the COVID-19 Relief and Recovery Committee held on 16 June 2020 be confirmed.

CARRIED UNANIMOUSLY (3-0)

For: Mayor Cole, Cr Gontaszewski and Cr Castle

Against: Nil

7 **BUSINESS ARISING**

7.1 **COVID-19 WEEKLY UPDATE**

COVID-19 Relief & Recovery Implementation Plan <u>U</u> Communication Plan Update <u>U</u> Attachments: 1.

2.

RECOMMENDATION

That the COVID-19 Relief and Recovery Committee NOTES the update on the City's actions relating to the COVID-19 pandemic.

COMMITTEE DECISION ITEM 7.1

Moved: Cr Castle, Seconded: Cr Gontaszewski

That the recommendation be adopted.

CARRIED UNANIMOUSLY (3-0)

For: Mayor Cole, Cr Gontaszewski and Cr Castle

Against: Nil

Page 7

Item 12.11- Attachment 5 Page 276

COVID-19 RELIEF AND RECOVERY COMMITTEE MINUTES 23 JUNE 2020

COVID-19 Relief and Recovery Implementation Plan

Part 2 – Implementation Plan

2.1. Key Actions

	Kay Astian	Responsible	Support		Timing		Commisted	Status at 44 June 2020	Weekly undete es et 48 June 2020
	Key Action	Team	Team	Short	Medium	Long	Completed	Status at 11 June 2020	Weekly update as at 18 June 2020
Our Health and Wellbeing	Communications Plan develope community messaging through media and display at the City's f	website, social facilities.	Built Environment & Wellbeing	•			√		Communication actions are now being reported to the Committee through the weekly update report.
	Draft Public Health Plan, common campaign and stakeholder engage	gement. & Wellbeing	Marketing		•	•		PHP going to July Council Meeting.	Public health bodies are supportive of COVID-19 being encompassed within the drafting of the City's PHP.
	1.8 Ensure there is a strong present public health issues, as advocat Department of Health.	ed by the & Wellbeing		•	•	•	✓	Ongoing.	The City has continued to provide public health services and awareness in accordance with Department of Health guidelines.
2. Our Community	2.3 Consideration of impacts of CO rate debtors.	VID-19 on City Finance		•					
	Budget and financial strategy fo consider a 0 yield increase and charges increase.				•				
	2.7 Deliver programs funded throug Gardens trust fund and provide on progress of fundees.			•	•			Funds allocated to six PBIs- People Who Care Inc, St Vincent de Paul, Ruah, UnitingCare West, YMCA and Foodbank. Grant agreements are being finalised by these PBI'S. All grants will be subject to an acquittal process. Administration is reviewing a further submission and will present a recommendation to the Committee within the next two weeks	
	Consider arts industry relief using contribution cash-in-lieu funds from Art fund.		Policy & Place Development & Design	•				Assessments completed by administration and working group. Report will come to COVID Committee 16/6.	Further reports being presented to the Committee.
	Consider events and initiatives teconomic rebound.	o assist with Policy & Place Marketing			•	•		The City is currently preparing its approach to assist with economic rebound.	The City is currently preparing its approach to assist with economic rebound.
	Support local businesses and bu	nesses to Marketing		•	•	•		The City is continuing to provide an advisory service to support local businesses in responding to the new restrictions in Phase 3. Leederville Village Square was reopened to vehicles between Monday 8 June 2020 and Thursday 11 June 2020. It was closed again to vehicles and open for use by businesses and the community on between the 12 June 2020 and Monday 15 June 2020.	The City is continuing to provide an advisory service to support local businesses in responding to the new restrictions in Phase 3. This support is also being delivered through the COVID-19 portal.
	2.22 Consider the use of cash in lieu funds.	for parking Policy & Place		•	•			The City is continuing to develop a cash in lieu expenditure plan and procedure in consultation with the Town Teams to support projects in the City's Town Centres.	
	2.24 Consider measures to continue homeless community.	support for Ranger Services	Community Partnerships	•	•	•			

Page 1 of 8

Item 7.1- Attachment 1

COVID-19 RELIEF AND RECOVERY COMMITTEE MINUTES 23 JUNE 2020

COVID-19 Relief and Recovery Implementation Plan

		V	Action	Responsible Support Timing		Completed	Status at 44 June 2002	Weekly undete ee et 10 km = 0000			
Key Action		Team	Team	Short	Medium	Long	Completed	Status at 11 June 2020	Weekly update as at 18 June 2020		
		2.37	Provide an advisory service to assist businesses and community facilities to develop COVID Safety Plans and complete COVID training.	Built Environment & Wellbeing	Policy & Place Marketing & Partnerships	•				The City has now visited 233 businesses to provide direct support. COVID Safety Plans have been released in Arabic, Thai, Chinese and Vietnamese. These are being distributed to applicable businesses.	This service is continuing.
			Engage with food businesses and other stakeholders to consider feasibility of outdoor eating areas in public spaces in town centres, noting Phase 2 and anticipating Phase 3 restrictions.	Policy & Place	Built Environment & Wellbeing Engineering	•			~	Leederville Village Square was reopened to vehicles between Monday 8 June 2020 and Thursday 11 June 2020. It was closed again to vehicles and open for use by businesses and the community on between the 12 June 2020 and Monday 15 June 2020. Businesses are using Mary Street Piazza to expand their footprint and serve more customers in their COVID recovery. The City is continuing to relax requirements to enable businesses to use parklets and alfresco dining options to comply with restrictions during Phase 3.	Complete
		2.40	Encourage people to return to their usual places of work and learning and encourage patrons to return to using public transport to support their local economy within public health requirements and guidelines.	Marketing		•					This action will be completed during phase 4 of the COVID Safety Roadmap.
		2.44	Community resilience scorecard study	Marketing and Partnerships			•			The City is collaborating with Department of Local Government, Sport and Cultural Industries, Local Government Professionals WA and CATALYSE to measure local community resilience. The City is aiming to survey 300 residents in the next two weeks, in the first 30 hours 69 residents had completed the survey.	79 responses so far.
3	. Our	3.4	Review planned asset maintenance programs to	Engineering	Finance	•	•	•			
	Organisation	3.8	reschedule works to support recovery. Consider project readiness for potential State and Federal grant funding and further stimulus packages.	Parks Engineering Policy & Place			•	•			
		3.9	Investigation of rate smoothing payments.	Finance		•	•				
		3.11		Finance		•	•				
		3.13	Develop a technology roadmap to facilitate ongoing working from home and the office	ICT		•					

2.2. Completed actions

		Key	y Action		Support		Completed		
		Key	Action	Team	Team	Short	Medium	Long	Completed
Γ	1. Our Health &	1.1	Facility Plan developed for Beatty Park, Loftus Community Centre and Library and Local History Centre to implement public health directives.	Built Environment	Beatty Park	•			✓
	Wellbeing			& Wellbeing	Library & Local				,
					History Centre				
		1.3	Maintain customer service support and consider a range of measures to support ongoing community engagement using online and innovative	Customer Service	Beatty Park	•			✓
			practices.		Library & Local	•			
					History Centre				
		1.4	Consider developing a local campaign for flu season vaccinations.	Built Environment	Marketing		•		✓
				& Wellbeing			•		,

Page 2 of 8

Item 7.1- Attachment 1

COVID-19 RELIEF AND RECOVERY COMMITTEE MINUTES 23 JUNE 2020

COVID-19 Relief and Recovery Implementation Plan

	Key Action	Responsible	Support		Timing		Completed
		Team	Team	Short	Medium	Long	Completed
	1.6 Engage with local businesses which support the City's public health (e.g. gyms, yoga), to encourage uptake of physical activity and wellbeing programs by the community.	Built Environment & Wellbeing	Marketing and Partnerships	•	•		✓
	1.7 Explore new opportunities for delivering fitness programs.	Beatty Park Leisure Centre		•	•		✓
	1.9 Continue to promote our role to maintain social distancing, hand hygiene, respiratory hygiene, stay home when sick and download the COVIDSafe app; and develop signage and tools to ensure consistent messaging across the City's facilities and parks. (Phase 2 Action).	Built Environment & Wellbeing Marketing		•			✓
	1.10 Provide hand hygiene stations at all City buildings. (Phase 2 Action).	Beatty Park Customer & Library Services	Built Environment & Wellbeing	•			✓
	1.11 Support the WA Government to develop COVID Safety Plans and Guidelines. (Phase 2 Action).	Built Environment & Wellbeing	CEO's Office	•			✓
	1.12 Revise all of the City's COVID Safety plans to accommodate Phase 3 requirements	Built Environment & Wellbeing	Various Teams		•		✓
2. Our Community	2.1 Waive interest on all outstanding rates and a suspension of new debt collection activities.	Finance		•			✓
	2.2 Refund all cancelled bookings at City-owned properties or facilities.	Community Partnerships	Finance	•			✓
	2.4 Move to fortnightly payment of creditors.	Finance		•			✓
	2.6 Consider Expression of Interest for disbursement of significant Leederville Gardens trust funds to assist vulnerable residents impacted by COVID-19.	CEO Office	Finance	•			✓
	2.8 Expand Vincent Library e-book loans and Books on Wheels service.		•			✓	
	2.9 Promote Meals on Wheels Service.	Customer and Library Services (Community Centre)	Marketing Community Partnerships	•			✓
	2.10 Explore opportunities to expand online library services.	Library & Local History Centre		•			✓
	2.11 Discuss with local businesses to implement changes to car parking to support take away and home delivery services.	Engineering	Policy & Place	•			✓
	2.12 Launched online planning applications for lodgement and tracking.	Development & Design	ICT	•			✓
	2.13 Expand Beaufort Street amnesty for change of use planning applications across Vincent.	Policy & Place	Development & Design	•			✓
	2.15 Consider all waste services with a focus on essential service provision for bin collection. Also green waste, junk verge waste. Liaise with WALGA regarding contingency planning across local government.	Waste		•			✓
	2.16 Consider timing of rollout of FOGO.	Waste		•			✓
	2.17 Maintain contact with clubs, community groups and stakeholders who use community facilities and sportsgrounds to assist in reviewing the financial and social impact of closures and cancellations.	Community Partnerships			•		✓
	2.18 Consider sponsorship, grants and relief packages for community groups, sporting clubs and local businesses.	Policy & Place Community Partnerships	Finance		•		✓
	2.21 Advocate for rent relief for businesses affected by restrictions.	Policy & Place		•			✓
	2.23 Consider preparing a community benefit incentive based policy position under Design WA.	Policy & Place	Development & Design	•	•	•	✓
	2.25 Monitor public open space to educate community on social distancing measures.	Ranger Services Parks & Urban Green	Built Environment & Wellbeing	•	•	•	√
	2.26 Vincent Community Support Network.	Community and Business Services		•	•	•	√
	2.27 Maintain online information on health, building and planning requirements for Businesses.	Built Environment & Wellbeing Development & Design		•			√

Page 3 of 8

Item 7.1- Attachment 1

COVID-19 RELIEF AND RECOVERY COMMITTEE MINUTES 23 JUNE 2020

COVID-19 Relief and Recovery Implementation Plan

	Vou Aalian	Support	Timing			Completed	
	Key Action	Team	Team	Short	Medium	Long	Completed
	2.28 Monitor and respond to easing of COVID-19 restrictions on food and other businesses.	Built Environment & Wellbeing	Marketing Policy and Place	•	•		✓
	2.29 Gathering limit increase to 20 monitored in public spaces. (Phase 2 Action).	Ranger Services Parks		•			✓
	2.30 Bookings permitted for groups of up to 20 in parks and community halls, and weddings of up to 30 in parks. (Phase 2 Action).	Marketing and Partnerships	Ranger Services	•	•		✓
	2.31 Reopen the Library and Local History Centre commencing with book borrowing services only, considering the 20 patron limit. (Phase 2 Action).	Customer & Library Services		•			✓
	2.32 Reopen the Community Centre, and ensure Seniors programs are reviewed to minimise infection risk. (Phase 2 Action).	Customer & Library Services	Built Environment & Wellbeing	•			√
	2.33 Reopen the Beatty Park swimming pools with a limit of 20 patrons per pool. (Phase 2 Action).	Beatty Park Leisure Centre		•			✓
	2.34 Recommence Beatty Park fitness classes, with this area being segregated into a separate facility, with strictly no internal access to the pools. (Phase 2 Action).	Beatty Park Leisure Centre		•			✓
	2.35 Provide advice to sporting clubs on non-contact training. (Phase 2 Action).	Marketing & Partnerships	Built Environment & Wellbeing	•			✓
	2.36 Commence recommissioning of drinking fountains and provide signage on healthy hygiene in proximity to the fountains. (Phase 2 Action).	Parks		•			✓
	2.38 Support the resumption of dine-in at restaurants, cafes, bars and pubs; including providing assistance to measure floor areas to determine maximum permitted numbers based on the 4 square metre density rule. (Phase 2 Action).	Built Environment & Wellbeing Policy & Place	Development & Design	•			✓
	2.41 Facilitate enhancements to Loftus Centre including WIFI.	ICT		•			✓
	2.42 Broaden scope of services at the Library and Local History Centre, Community Centre, Beatty Park Leisure Centre and community halls in line with Phase 3.	Library and Customer Services Beatty Park	Built Environment and Wellbeing		•		✓
	2.43 Re-open playgrounds, skate parks and outdoor gym equipment.	Parks			•		✓
3. Our Organisation	3.1 Maintain ability for Council Members, Executive staff and community members to participate in Council Meetings.	Governance		•			✓
•	3.2 Establish a Committee of Council to assisting responding effectively to COVID-19.	Governance		•			✓
	3.3 Realign and reprioritise services, projects, staff and resources towards relief and recovery.	Office of the CEO		•	•	•	✓
	3.5 Review of 2019/20 budget and cash flow for fourth quarter 2019/21 and forecast impacts. Report to Council on these impacts and identify a budget strategy to address these impacts, including redirection of funding to response initiatives.	Finance		•			✓
	3.6 Seek deferral of OAG performance audit of Information Technology.	Governance	ICT	•			✓
	3.7 Workforce optimisation strategies.	Human Resources		•	•	•	✓
	3.10 Health, Safety and wellness of organisation.	Human Resources		•	•	•	✓
	3.12 Develop best practice for returning to office where appropriate. (Phase 2 Action).	Human Resources	Built Environment & Wellbeing	•			√

Page 4 of 8

Item 7.1- Attachment 1

COVID-19 RELIEF AND RECOVERY COMMITTEE MINUTES 23 JUNE 2020

COVID-19 Relief and Recovery Implementation Plan

2.3. Directives

The State Government issues directives to the City and across the State under the Emergency Management Act 2005 to respond to the emergency.

Date	Direction	Response
15 March 2020	Declaration of State of Emergency in respect of the pandemic caused by virus COVID-19:	Communication through emergency management networks.
	https://www.wa.gov.au/sites/default/files/2020-03/Declaration%20of%20State%20of%20Emergency.pdf	
16 March 2020	Declaration of Public Health State of Emergency: https://www.wa.gov.au/sites/default/files/2020-	City implemented all directives.
	03/Western%20Australia%20Declaration%20of%20Public%20Health%20State%20of%20Emergency.pdf	City monitoring the situation in the community and liaising with WA Police who hold emergency powers.
20 March 2020	Direction regarding deliveries and waste collection: https://www.dlgsc.wa.gov.au/docs/default-source/news/public-	Consider as part of Item 2.16.
	authorities-(delivery-of-goods-and-collection-of-rubbish-and-refuse)-directions.pdf.	

2.4. Announcements

The State and Federal Government, and other agencies and organisations make announcements in relation to COVID-19.

Date	Announcement	Response
12 March 2020 &	The Federal Government has announced a series of stimulus packages to support the Australian economy as it deals	Noted.
22 March 2020	with this challenge: https://treasury.gov.au/coronavirus.	
13 March 2020	Advice against holding non-essential public gatherings of more than 500 people from 16 March 2020:	Outdoor events >500 people cancelled and advertising ceased.
	https://www.pm.gov.au/media/advice-coronavirus.	Event stakeholders engaged on this announcement.
16 March 2020	Self-isolation required for all people entering Australia for a period of 14 days:	Directive implemented by the City.
	https://www.pm.gov.au/media/coronavirus-measures-endorsed-national-cabinet.	
16 March 2020	The State Government announced economic response and relief packages to support the Western Australian	Noted.
	economy as it deals with the impacts of COVID-19:	
	https://www.mediastatements.wa.gov.au/Pages/McGowan/2020/03/COVID-19-economic-response-Relief-for-	
	businesses-and-households.aspx.	
18 March 2020	Non-essential indoor gathering limited to 100 people, social distancing of 1.5metres and hygiene measures required:	Documented management systems implemented at Beatty Park, Library and other facilities.
	https://www.pm.gov.au/media/update-coronavirus-measures.	Local businesses advised of this announcement.
20 March 2020	Four square metre density applied to indoor gatherings:	Local businesses advised of this announcement.
	https://www.pm.gov.au/media/update-coronavirus-measures-0.	
22 March 2020	The following facilities were restricted from opening from midday local time 23 March 2020:	Beatty Park, Library and other community facilities closed.
	Pubs, registered and licenced clubs (excluding bottle shops attached to these venues), hotels (excluding	Local businesses advised of this announcement.
	accommodation).	Monitoring of local businesses implemented by the City.
	Gyms and indoor sporting venues.	
	Cinemas, entertainment venues, casinos, and night clubs.	
	Restaurants and cafes will be restricted to takeaway and/or home delivery.	
	Religious gatherings, places of worship or funerals (in enclosed spaces and other than very small groups and	
	where the 1 person per 4 square metre rule applies).	
	https://www.pm.gov.au/media/update-coronavirus-measures-220320.	
24 March 2020	Additional prohibited activities and venues to apply from 11.59pm (local time) 25 March 2020, including beauty	Local businesses advised of this announcement.
	therapists, health clubs, swimming pools, galleries, and restrictions on weddings, funerals and outdoor bootcamps:	
	https://www.pm.gov.au/media/update-coronavirus-measures-24-March-2020.	
29 March 2020	Public gatherings limited to two people, with some exceptions. Playgrounds, skate parks and outdoor gyms to close:	Playgrounds, skate parks and outdoor gym equipment closed.
	https://www.pm.gov.au/media/national-cabinet-statement.	Public spaces monitored.
30 March 2020	\$130 billion JobKeeper wage subsidy program announced:	Information reviewed by the City.
0444 1 0000	https://www.pm.gov.au/media/130-billion-jobkeeper-payment-keep-australians-job.	
31 March 2020	Minister Stephen Dawson (Environment) announced container deposit scheme June 2 launch has been deferred	Information reviewed by the City.
	https://www.mediastatements.wa.gov.au/Pages/McGowan/2020/03/Start-of-Containers-for-Change-deferred-due-to-	
2 Amril 2020	COVID-19.aspx.	Noted Associate Order
3 April 2020	National Cabinet agreed that states and territories were best placed to address issues related to the impacts of COVID19 and local governments. https://www.pm.gov.au/media/update-coronavirus-measures-030420.	Noted. Awaiting State response. Information reviewed by City. Awaiting further appearant of state wide measures to be implemented.
	Minister Rita Saffioti (Planning) announced Planning legislation changes to support COVID-19 response and	Information reviewed by City. Awaiting further announcement of state wide measures to be implemented. Oit and the state wide measures to be implemented.
	recovery:	City advocating on support for local governments.
	https://www.mediastatements.wa.gov.au/Pages/McGowan/2020/04/Planning-changes-support-COVID-19-response-	
	and-recovery.aspx.	
	una rocotor, aspa,	

Page 5 of 8

Item 7.1- Attachment 1

COVID-19 RELIEF AND RECOVERY COMMITTEE MINUTES 23 JUNE 2020

COVID-19 Relief and Recovery Implementation Plan

Date	Announcement	Response
7 April 2020	National Cabinet prepared a mandatory Code of Conduct in relation to Commercial Tenancies that is to be implemented by all States and Territories: https://www.pm.gov.au/sites/default/files/files/national-cabinet-mandatory-code-ofconduct-sme-commercial-leasing-principles.pdf .	Currently being reviewed to consider implications for Vincent businesses.
9 April 2020	National Cabinet agreed to a nationally consistent approach to hardship support across the essential services (energy, water and rate) for households and small businesses. The Commonwealth is already taking action across the energy and telecommunications sectors to scale-up hardship support provided by those industries. State and territory governments agreed to adopt similar principles for the essential services within their remit, including water utilities and local governments: https://www.pm.gov.au/media/update-coronavirus-measures-3.	Council at its Special Council Meeting 30 March 2020 agreed to freeze rates for 20/21 Budget year; defer debt recovery.
11 April 2020	Minister Rita Saffioti (Planning) issued exemption notice for local planning approvals to support COVID-19 response: https://www.mediastatements.wa.gov.au/Pages/McGowan/2020/04/Minister-issues-exemption-notice-for-local-planning-approvals.aspx.	 Report has been prepared for COVID-19 Committee to consider Minister's exemptions and those planning exemptions approved by Council 30 March 2020.
14 April 2020	Hon. Mark McGowan MLA announced introduction of urgent legislation to address commercial and residential tenancies impacted by rental distress due to COVID-19: https://www.mediastatements.wa.gov.au/Pages/McGowan/2020/04/New-laws-to-provide-support-for-commercial-and-residential-tenants-and-landlords.aspx.	 The Commercial Tenancies (COVID-19 Response) Bill 2020 will introduce a moratorium on evictions for small commercial tenancies and provide a range of other measures to offer support for tenants in response to COVID-19, including the introduction of a code of conduct for landlords and tenants. Potential relief for Business tenants across the City.
15 April 2020	Hon. David Templeman (Local Government) announced the Local Government Amendment (COVID-19 Response) Bill 2020 amends the Local Government Act 1995 (the Act) in two key areas: • modifications or suspension of legislative provisions; and • local government local laws. https://www.mediastatements.wa.gov.au/Pages/McGowan/2020/04/Local-Government-Act-changes-to-support-COVID-19-response.aspx.	 Under this change, local governments would have the power to remove restrictions and reduce red tape in order to support businesses and households during the current pandemic and consequent recovery. Awaiting release of information.
19 April 2020	WA Government announced the milestone of achieving 0 new COVID-19 cases. This also occurred on 21 April 2020.	Noted.
21 April 2020	Hon. Mark McGowan MLA and Hon John Quigley MLA announced moratorium and code of conduct to protect WA businesses, https://www.mediastatements.wa.gov.au/Pages/McGowan/2020/04/Eviction-moratorium-and-code-of-conduct-to-protect-WA-businesses.aspx .	Advocacy successful. Measures to be communicated to businesses on the City's Business support page.
23 April 2020	Hon. Mark McGowan MLA announced new State Government relief funds for tenants and landlords, including grants of up to \$2,000 for residential tenants and land tax reduction for landlords who provide rent relief for commercial tenants.	This information is being assessed.
27 April 2020	WA Government announced indoor and outdoor non-work gatherings of up to 10 people are now permitted, which includes: • Weddings (increased from 5) and funerals; • Outdoor personal training (no shared equipment); and • Home opens and display village inspections.	 This will likely result in an increase in the number of groups training within the City's public reserves; Continued monitoring to be undertaken by Ranger services to ensure social distancing requirements are being maintained; and Recommence issuing permits for personal training groups.
29 April 2020	Hon. Mark McGowan MLA announced COVID-19 mandatory hygiene training for all WA hospitality venues covering the following key elements: Understanding COVID-19 and venue restrictions; Reporting personal health issues; Maintaining personal and work environment hygiene practices, specific to COVID-19; Reducing cross contamination through procedures, specific to COVID-19; and Effective cleaning and sanitising practices, specific to COVID-19.	 Confirmation required as to who will be responsible for monitoring accreditation and compliance, potentially additional responsibility for Environmental Health Officers.
7 May 2020	WA Government announces \$100m short term lending facility to support local governments and universities through COVID-19. This takes advantage of record low interest rates to provide low cost access to liquidity for these essential sectors with no loan guarantee fee charged on borrowings.	Information being considered.
8 May 2020	 National Cabinet announces three-step plan to gradually remove baseline restrictions and make Australia COVID-safe. Step 1 will focus on carefully reopening the economy, and giving Australians opportunities to return to work and social activities, including gatherings of up to 10 people, up to 5 visitors in the family home and some local and regional travel; Step 2 builds on this with gatherings of up to 20, and more businesses reopening, including gyms, beauty services and entertainment venues like galleries and cinemas; Step 3 will see a transition to COVID safe ways of living and working, with gatherings of up to 100 people permitted. Arrangements under step 3 will be the 'new normal' while the virus remains a threat. International travel and mass gatherings over 100 people will remain restricted; https://www.pm.gov.au/media/update-coronavirus-measures-08may20. 	• Noted.

Page 6 of 8

Item 7.1- Attachment 1

COVID-19 RELIEF AND RECOVERY COMMITTEE MINUTES 23 JUNE 2020

COVID-19 Relief and Recovery Implementation Plan

Date	Announcement	Response
10 May 2020	WA Government announces roadmap for easing COVID-19 restrictions with phase 2 coming into effect 18 May 2020	Noted. CoV roadmap presented to 12 May 2020 Committee meeting.
	encouraging Western Australians to return to work, so the WA economy can further rebuild in a safe and measured	
	way.	
	https://www.mediastatements.wa.gov.au/Pages/McGowan/2020/05/The-WA-roadmap-for-easing-COVID-19-	
11 May 2020	restrictions.aspx.	Augities to a place of the silver to the sil
11 May 2020	Hon, Roger Cook and Hon, Paul Papalia announce COVID safety plans key to reopening WA businesses with template being developed in consultation with key stakeholders, to be released later this week.	Awaiting template release to distribute to applicable businesses. Need to consider how to consider on English appealess with completing.
	https://www.mediastatements.wa.gov.au/Pages/McGowan/2020/05/COVID-Safety-Plans-key-to-reopening-WA-	Need to consider how to assist non English speakers with completing.
	businesses-aspx.	
12 May 2020	Hon. David Templeman announces Local Government sector urged to take leadership role during phase 2 easing of	Noted. CoV roadmap presented to 12 May 2020 Committee meeting.
,	restrictions.	Actions underway to support.
	Mr Templeman urged the sector to focus on a number of initiatives over the coming week, including:	
	Re-opening libraries and other local government facilities that comply with the new requirements;	
	Helping the restaurant and hospitality sector by being as flexible as possible in letting businesses open up again,	
	particularly regarding alfresco operations;	
	Moving back to conducting council and shire chamber meetings in person - while observing social distancing at	
	all times - and with the public attending where possible;	
	Promoting the new regional travel guidelines;	
	Re-opening sport and recreation facilities where practicable; https://www.modicsletomores.yva.gov.gu/Pages/McCover/2020/05/l.acel.Coverpment.coeter.yva.gd.ta.telea.	
	https://www.mediastatements.wa.gov.au/Pages/McGowan/2020/05/Local-Government-sector-urged-to-take-leadership-role.aspx.	
15 May 2020	WA Government announces COVID Safety Plan to be completed for WA Businesses to reopen particularly food	Health team and community partnerships have been working with local food businesses and sporting clubs and
To may 2020	businesses and sport and recreation venues.	community groups to provide guidance and checklists for completing COVID Safe plans.
	https://www.mediastatements.wa.gov.au/Pages/McGowan/2020/05/Supporting-WA-businesses-re-opening-through-	
	COVID-19aspx.	
20 May 2020	WA government announces major planning reforms to drive economic recovery including:	Noted. Reforms largely align with Council's exemptions approved 30 March 2020.
	New approval process for significant developments.	
	Small business exemptions.	
	Minor residential development exemptions.	
	https://www.mediastatements.wa.gov.au/Pages/McGowan/2020/05/Major-planning-reforms-to-drive-economic-	
21 May 2020	recovery.aspx. WA Government fast tracks community sports grants to assist with COVID-19 recovery"	For consideration.
21 Way 2020	\$12 million in Community Sporting and Recreation Facilities Fund (CSRFF) grants brought forward to allow	FOI consideration.
	projects to commence sooner.	
	Funding available for local governments, not-for-profit sport, recreation or community groups to improve local	
	sporting facilities.	
	Applications for grants of up to \$2 million will now open on 25 May 2020.	
	https://www.mediastatements.wa.gov.au/Pages/McGowan/2020/05/McGowan-Government-fast-tracks-community-	
	sport-grants-to-assist-with-COVID-19-recovery.aspx.	
22 May 2020	Australian Government announced a new \$500 million Local Roads and Community Infrastructure Program for local	\$270,557 being granted to the City of Vincent.
	governments.	
25 May 2020	The McGowan Government has approved a \$1.5 million support package for Western Australian artists during the	Potential opportunity for Vincent residents.
	COVID-19 emergency: The initiative was developed by the Art College of WA Board and the Art College of WA Equadation	
	 The initiative was developed by the Art Gallery of WA Board and the Art Gallery of WA Foundation. Aboriginal art centres and independent artists will share in up to \$525,000 towards a targeted acquisition 	
	program to purchase existing works for the State Art Collection.	
	 In addition, more than 350 WA artists will receive \$2,000 towards creating a State Art Collection archive. 	
	https://www.mediastatements.wa.gov.au/Pages/McGowan/2020/05/Support-for-WA-artists-through-1-5-million-	
	COVID-support-program.aspx.	
27 May 2020	The McGowan Government has announced a State Recovery Advisory Group has been appointed to guide WA's COVID-19 recovery:	
	Group includes representatives from business, industry, not-for-profit organisations, UnionsWA, the public sector, local government and the community.	
	State Government Ministers to lead industry stakeholder roundtable discussions to support development of State	
	Recovery Plan and Impact Statement.	
	https://www.mediastatements.wa.gov.au/Pages/McGowan/2020/05/State-Recovery-Advisory-Group-to-guide-WAs-	
	COVID-19-recovery.aspx.	
29 May 2020	Phase 3 of the WA COVID Roadmap was released. See: https://www.wa.gov.au/organisation/department-of-the-	This was reported to the COVID Committee as a supplementary agenda report on 2 June 2020.
	premier-and-cabinet/covid-19-coronavirus-wa-roadmap#phase3.	<u> </u>

Page 7 of 8

Item 7.1- Attachment 1

COVID-19 RELIEF AND RECOVERY COMMITTEE MINUTES 23 JUNE 2020

COVID-19 Relief and Recovery Implementation Plan

2.5. Requests

The State Government makes requests to Western Australian Local Governments to support recovery from COVID-19.

Date	Request	Response
17 March 2020	Hon. Mark McGowan MLA requested that the local government sector freeze all local government household rates,	Consider as part of Action 2.5.
	fees and charges in 2020/21 to ease the financial pressure on households and businesses.	
25 March 2020	Hon. Rita Saffioti MLA requested that the local government sector to use discretionary powers and planning	Consider as part of Action 2.15.
	processes to both promote development and support businesses and adopt flexible approached to enforcement and	
1	compliance actions for servicing supply of supermarkets during this period.	

2.6. Suggestions

During this time there are many suggestions and ideas put forward. Below is a summary of new ideas for the COVID-19 Committee to determine if they belong in the implementation table above.

Date	Suggestion	Response
1 April 2020	Suggestions from meeting with Town Teams and Town Team Movement 1 April 2020:	Response:
	 Create a business data base to share a business e-newsletter. Provide information from reputable sources. Continue to check in with local businesses and conduct health checks to understand support required. Advocate for rent relief for businesses affected by restrictions. Consider the use of percent for art funds for activations once restrictions are lifted. Consider the use of cash in lieu for parking funds. Consider preparing a community benefit incentive based policy position under Design WA. 	 Include a new action in the Implementation Table above. Include a new action in the Implementation Table above. Consider as part of Action 2.15. Include a new action in the Implementation Table above. Include a new action in the Implementation Table above. Completed.

2.7. Development Update

The COVID-19 Committee has a number of decision making abilities delegated from Council. The following table provides an update on development matters relevant to the COVID-19 Committee.

Date	Matter	Response
N/A	N/A	N/A

2.8. Good News Stories

A place for innovative solutions to be shared.

Date	Story
1 April 2020	lika have pivoted their business now designing and making scrubs for medical workers. Link; https://www.facebook.com/watch/?v=687702681996307.
14 April 2020	RSLWA is encouraging all Aussies to get creative in a show of mateship this ANZAC Day – by standing in quiet contemplation at the end of their driveways, or on their balconies, at 6:00am on 25 April.
15 April 2020	Rangers and Parks staff have been monitoring City reserves and public spaces to ensure social distancing is being maintained. Very few instances of non-compliance.
15 April 2020	Big response to Beatty Park online Home Fitness Program over 2,500 daily views since launched. Increase of 300 followers.
23 April 2020	Information postcards are being delivered to the Community by end of week. Casual staff from Beatty Park were employed for this task reducing distribution costs and providing employment opportunities.
29 April 2020	Staff from Beatty Park have commenced scanning of hardcopy records to continue CBP item to digitise hardcopy property, planning and building files. This project usually requires contract staff and hire of a scanner, with staff
	working from home this allows use of unused existing office scanners.
6 May 2020	Working with the City's Health team Blake Street Merchant in North Perth have effectively adapted their café into a small corner store selling food essentials in response to the COVID-19 restrictions and reduced supplies.
11 May 2020	First drive through COVID clinic in WA opened at No.391 Oxford Street, Mount Hawthorn.
30 May 2020	Beaufort Street Network held their second online interactive quiz night with over 100 participants, keeping connected while remaining safe.
12 June 2020	The Leedy giveaway campaign was launched by Leederville Connect, which the City promoted.
17 June 2020	It is encouraging that businesses are planning community events which meet the COVID-19 Phase 3 restrictions. An example is the Truffle'n'Jazz event to be held in Mt Hawthorn in July.
18 June 2020	Exemption granted for Beatty Park Leisure Centre to operate with 485 patrons.

Page 8 of 8

Item 7.1- Attachment 1

COVID-19 RELIEF AND RECOVERY COMMITTEE MINUTES 23 JUNE 2020

COVID-19 Relief and Recovery Communication Status Report

Monday 8 June 2020 – 18 June 2020

Communication Action	No. Action Alignment COVID-19 Relief & Recovery Strategy	Release Dates	Target Market	Communication Tools	Outcome
Reopening of Beatty Park, Library and Local History Centre members	1.1 1.2 1.3 1.7	Library – 15 May Beatty Park – 12 June	Residents Library Members Beatty Park Members Parents Seniors Home educators	Corporate Website – COVID-19 Portal City of Vincent Library and Local History Website Beatty Park Website E-newsletters- Beatty Park database 3500	Beatty Park Timetable update 15 June Membership reactivation E-newsletter 12 June
Signage plan to ensure consistent messaging across the City's facilities and parks	1.11 1.9 2.24	First set of installation 18 May Facility installation 28 May	Facility Users Community Groups Residents Business Owners	Printed material Digital Screens Handwashing stations Cleaning information Wayfinding	Customer Service Signage – Updated sandwich board signage
Development of specific support areas of the website for clubs, community groups and stakeholders who use community facilities and sportsgrounds	2.19 2.21	2 June	Community Groups Sporting Groups Peak Bodies	Corporate Website – Homepage rotator COVID Portal E-newsletters City of Vincent Facebook	Catalyse Resilience Survey launched.
Sports Clubs communications to return to facilities	2.11	8 June	Facility Users Community Groups Media	Corporate Website E-newsletters	Club Renovation Toolkit Club Renovation Webinar Series launch 30-minute webinars will provide sporting clubs and community groups with access to the information required to become more inclusive. The weekly webinars will cover the following topics: Club attitudes Values Mission & Vision Unlocking Assets Creating Opportunities Providing Choice to Members & Volunteers Effective Communication Creating Positive Partnerships Accessibility Future Proofing Understanding your Facebook analytics Developing promotional materials Utilising email automation
Promotion of online council meetings and provide easy simple instructions for access	1.3 3.1	9 June	Residents Ratepayers	Corporate Website City of Vincent Facebook	Hybrid council meeting promoted via social and websites
Inform community during preparation of City's annual budget in COVID-19 environment	2.5 2.19 2.21 3.3 3.5 3.8 3.9 3.11	18 June	Residents Ratepayers Business Owners Local and State Media	Mayoral Statement EHQ – Imagine Vincent Corporate Website Community Newspaper Public Notice City of Vincent Facebook	Differential rates community consultation
Survey the community and assess need and priority service levels	2.19 2.20 2.37 2.38 2.39 2.5 2.19 2.21 3.3 3.5 3.8 3.9 3.11	11 June	Residents Ratepayers Council Business Owners Facility Users Community Groups Media	Corporate Website COVID Portal E-newsletters	Catalyse Resilience Survey launched across all channels. 79 responses to date

Page 1 of 2

Item 7.1- Attachment 2

COVID-19 RELIEF AND RECOVERY COMMITTEE MINUTES 23 JUNE 2020

COVID-19 Relief and Recovery Communication Status Report

Upcoming Communications Proje	Jpcoming Communications Projects						
Communication Action	No. Action Alignment COVID-19 Relief & Recovery Strategy	Release Dates	Target Market	Communication Tools	Outcome		
Development of broad community engagement and communication plan for Art Project	2.16	ТВС	Creative Community NGO's Residents Ratepayers Business Owners Local and State Media	Corporate Website City of Vincent Facebook City of Vincent Instagram E-newsletters Postcards	First successful artists have been notified. Larger release will be done once all artists selected.		
Promote the WA Health Department's messaging across all City channels	1.4	15 May Flu 16 May Flu 24 May Mental Health 24 May COVID Safe App 28 May Aboriginal Health TBC	Residents	Corporate Website City of Vincent Facebook	Update when next batch of videos are released.		
Open for Business Phase Two	2.19 2.20 2.37 2.38 2.39	4 June	Residents Ratepayers Business Owners Local and State Media Town Teams	E-newsletter	On Hold pending Policy and Place review		
Promotion of sponsorship, grants and relief packages for community groups, sporting clubs and local businesses	2.21 2.22 2.12 2.11	9 June	Community Groups Sporting Groups	Media Release Corporate Website – Homepage rotator COVID Portal City of Vincent Facebook	Notification of funding support available through Lotterywest for sporting groups.		

Page 2 of 2

Item 7.1- Attachment 2

23 JUNE 2020

7.2 SETTING OF DATES FOR COVID-19 RELIEF AND RECOVERY COMMITTEE MEETINGS

Attachments: Ni

RECOMMENDATION

That the COVID-19 Relief and Recovery Committee:

- APPROVES the COVID-19 Relief and Recovery Committee meeting on the following dates, at 1:00pm, at the City of Vincent's Administration and Civic Centre, 244 Vincent Street, Leederville, with the meetings also conducted as eMeetings:
 - Tuesday, 7 July 2020;
 - Tuesday 21 July 2020;
 - Tuesday 4 August 2020; and
 - Tuesday 8 September 2020; and
- NOTES that the Chief Executive Officer will provide local public notice of the proposed meetings in accordance with Regulation 12(1) of the Local Government (Administration) Regulations 1996.

COMMITTEE DECISION ITEM 7.2

Moved: Cr Gontaszewski, Seconded: Cr Castle

That the recommendation be adopted.

CARRIED UNANIMOUSLY (3-0)

For: Mayor Cole, Cr Gontaszewski and Cr Castle

Against: Nil

Item 7.1- Attachment 2 Page 19

Item 12.11- Attachment 5 Page 287

23 JUNE 2020

8 ANNOUNCEMENTS BY PRESIDING MEMBER (WITHOUT DISCUSSION)

Nil

9 GENERAL BUSINESS

Nil

10 CONFIDENTIAL ITEMS/MATTERS FOR WHICH THE MEETING MAY BE CLOSED

10.1 ARTS RELIEF GRANTS TRANCHE 2

PROCEDURAL MOTION

Moved: Cr Castle, Seconded: Cr Gontaszewski

PROCEDURAL MOTION

Pursuant to Section 5.23(2) of the *Local Government Act 1995* and clause 2.14 of the Meeting Procedures Local Law 2008, proceeds "behind closed doors" at the conclusion of the items, to consider the confidential reports.

CARRIED UNANIMOUSLY (3-0)

For: Mayor Cole, Cr Gontaszewski and Cr Castle

Against: Nil

At 5.22pm the livestreaming was stopped.

PROCEDURAL MOTION

Moved: Cr Castle, Seconded: Cr Gontaszewski

That the Council resume an "open meeting".

CARRIED UNANIMOUSLY (3-0)

For: Mayor Cole, Cr Gontaszewski and Cr Castle

Against: Nil

At 6.06pm the livestreaming recommenced.

The Mayor, Emma Cole, read the following decision which was made behind closed doors.

COMMITTEE DECISION ITEM 10.1

Moved: Cr Castle, Seconded: Cr Gontaszewski

That the COVID-19 Relief and Recovery Committee:

 ENDORSE the awarding of Arts Relief Grant funding to applicants 1, 2, 3, 4, 5, 9 and 10, as detailed in this report.

23 JUNE 2020

REQUEST further information be presented to the next meeting of the COVID-19 Relief and Recovery Committee in relation to applicants 6, 7, 11 and 12.

CARRIED UNANIMOUSLY (3-0)

Mayor Cole, Cr Gontaszewski and Cr Castle For:

Against:

11 **NEXT MEETING**

30 June 2020

7 July 2020

12 **CLOSURE**

There being no further business, the Presiding Member, Mayor Emma Cole, declared the meeting closed at 6.08pm with the following persons present:

PRESENT: **Presiding Member** Mayor Emma Cole South Ward

Cr Susan Gontaszewski Cr Alex Castle **North Ward**

Chief Executive Officer IN ATTENDANCE: **David MacLennan**

> **Andrew Murphy Executive Director Infrastructure &**

Environment

Virginia Miltrup **Executive Director Community &**

Business Services

John Corbellini **Executive Director Strategy &**

Development

Meluka Bancroft Executive Manager Corporate Strategy & Governance

Mark Fallows Manager Built Environment & Wellbeing

Wendy Barnard **Council Liaison Officer**

Public: No members of the public.

These Minutes were confirmed by the Committee as a true and accurate record of the Meeting of the COVID-19 Relief and Recovery Committee held on 23 June 2020.

Signed: Mayor Emma Cole

Dated

Page 21



MINUTES

COVID-19 Relief and Recovery Committee

30 June 2020

30 JUNE 2020

Table of Contents

1	Declaration of Opening / Acknowledgement of Country3						
2	Apologies / Members on Leave of Absence						
3	(A) Pu	blic Question Time and Receiving of Public Statements	3				
	(B) Re	sponse to Previous Public Questions Taken On Notice	3				
4	Decla	ations of Interest	3				
5	Applic	ations for Leave of Absence	4				
6	Confir	mation of Minutes	4				
7	Busin	ess Arising	5				
	7.1	COVID-19 Weekly Update	5				
	7.2	Financial Assistance Recommendations for City Tenants - Belgravia Leisure Group Pty Ltd	16				
	7.3	Leederville Gardens Inc. Trust - COVID-19 Relief Fund recommendations - Derbarl Yerrigan Health Service Aboriginal Corporation	22				
8	Annou	ncements by Presiding Member (Without Discussion)	27				
9	Gener	al Business	27				
10	Confid	lential Items/Matters For Which the Meeting May be Closed	27				
	10.1	Arts Relief Grants Tranche 3	28				
11	Next N	leeting	28				
12	Closu	re	28				

Page 2

30 JUNE 2020

MINUTES OF CITY OF VINCENT
COVID-19 RELIEF AND RECOVERY COMMITTEE
HELD VIA E-MEETING, STREAMED LIVE VIA THE CITY'S WEBSITE
HTTP://WEBCAST.VINCENT.WA.GOV.AU/
AND AT THE ADMINISTRATION AND CIVIC CENTRE,
244 VINCENT STREET, LEEDERVILLE
ON TUESDAY, 30 JUNE 2020 AT 5.00PM

PRESENT: Mayor Emma Cole Presiding Member

Cr Susan Gontaszewski South Ward
Cr Alex Castle North Ward

IN ATTENDANCE: David MacLennan Chief Executive Officer

Andrew Murphy Executive Director Infrastructure &

Environment

Virginia Miltrup Executive Director Community &

Business Services

John Corbellini Executive Director Strategy &

Development

Meluka Bancroft Executive Manager Corporate Strategy &

Governance

Mark Fallows Manager Built Environment & Wellbeing

Wendy Barnard Council Liaison Officer

Public: There were no members of the public present.

1 DECLARATION OF OPENING / ACKNOWLEDGEMENT OF COUNTRY

The Presiding Member, Mayor Emma Cole declared the meeting open at 5.06pm and read the following Acknowledgement of Country statement:

"The City of Vincent would like to acknowledge the Traditional Owners of the land, the Whadjuk people of the Noongar nation and pay our respects to Elders past, present and emerging".

2 APOLOGIES / MEMBERS ON LEAVE OF ABSENCE

Nil

3 (A) PUBLIC QUESTION TIME AND RECEIVING OF PUBLIC STATEMENTS

No questions or statements were submitted prior to the Meeting and no members of the public were present at the meeting

There being no speakers, Public Question Time closed at approximately 5.07pm.

(B) RESPONSE TO PREVIOUS PUBLIC QUESTIONS TAKEN ON NOTICE

Nil

4 DECLARATIONS OF INTEREST

4.1 Mr David MacLennan disclosed an impartiality interest in Item 7.3 - Leederville Gardens Inc. Trust - COVID-19 Relief Fund recommendations - Derbarl Yerrigan Health Service Aboriginal Corporation. The extent of his interest is that he is married to an employee at Derbarl Yerrigan Health Service Aboriginal Corporation. He has had no involvement in the preparation of the report, and will not remain in the Chamber when the item is discussed.

Page 3

30 JUNE 2020

- 4.2 Cr Alex Castle disclosed an impartiality interest in Item 10.1 Arts Relief Grants Tranche 3. The extent of her interest is that she has an association with applicant 10.
- 4.3 Mayor Emma Cole disclosed an impartiality interest in Item 10.1 Arts Relief Grants Tranche 3. The extent of her interest is that she has an association with applicant 10.
- 4.4 Cr Susan Gontaszewski disclosed an impartiality interest in Item 10.1 Arts Relief Grants Tranche 3. The extent of her interest is that she has an association with applicant 10.

5 APPLICATIONS FOR LEAVE OF ABSENCE

The COVID-19 Releif and Recovery Committee noted that Cr Gontaszewski's leave of absence from 29 June 2020 to 4 September 2020 inclusiv has been cancelled.

6 CONFIRMATION OF MINUTES

COMMITTEE DECISION

Moved: Cr Castle, Seconded: Cr Gontaszewski

That the minutes of the COVID-19 Relief and Recovery Committee held on 23 June 2020 be confirmed.

CARRIED UNANIMOUSLY (3-0)

For: Mayor Cole, Cr Gontaszewski and Cr Castle

Against: Nil

Page 4

30 JUNE 2020

7 BUSINESS ARISING

7.1 COVID-19 WEEKLY UPDATE

Attachments: 1. COVID-19 Relief & Recovery Implementation Plan &

2. Communication Plan Update 🗓 🖺

RECOMMENDATION

That the COVID-19 Relief and Recovery Committee NOTES the update on the City's actions relating to the COVID-19 pandemic.

COMMITTEE DECISION ITEM 7.1

Moved: Cr Castle, Seconded: Cr Gontaszewski

That the recommendation be adopted.

CARRIED UNANIMOUSLY (3-0)

For: Mayor Cole, Cr Gontaszewski and Cr Castle

Against: Ni

Page 5

COVID-19 RELIEF AND RECOVERY COMMITTEE MINUTES 30 JUNE 2020

COVID-19 Relief and Recovery Implementation Plan

Part 2 – Implementation Plan

2.1. Key Actions

			A - 44	Responsible	Support		Timing		0	01-4	Washing data as at 05 km and 000
		Key /	Action	Team	Team	Short	Medium	Long	Completed	Status at 18 June 2020	Weekly update as at 25 June 2020
1.	Our Health and Wellbeing	1.5	Draft Public Health Plan, community education campaign and stakeholder engagement.	Built Environment & Wellbeing	Marketing		•	•		Public health bodies are supportive of COVID-19 being encompassed within the drafting of the City's PHP.	Report to August Council Meeting.
2.	Our Community	2.3	Consideration of impacts of COVID-19 on City rate debtors.	Finance		•					Budgetary actions are being addressed and will be reported to the July Council Meeting.
		2.5	Budget and financial strategy for 2020/21 to consider a 0 yield increase and 0 fees and charges increase.	Finance			•				Budgetary actions are being addressed and will be reported to the July Council Meeting.
		2.7	Deliver programs funded through the Leederville Gardens trust fund and provide regular updates on progress of fundees.	Governance		•	•				Further report being presented to the Committee.
		2.14	Consider arts industry relief using developer contribution cash-in-lieu funds from Percent for Art fund.	Marketing	Policy & Place Development & Design	•				Further reports being presented to the Committee.	Further reports being presented to the Committee.
		2.19	Consider events and initiatives to assist with economic rebound.	Policy & Place Marketing			•	•		The City is currently preparing its approach to assist with economic rebound.	Place rebound plan being developed.
		2.20	Support local businesses and buy local. Maintain contact with local businesses to understand the support they need and share reputable information.	Policy & Place Marketing		•	•	•	√	The City is continuing to provide an advisory service to support local businesses in responding to the new restrictions in Phase 3. This support is also being delivered through the COVID-19 portal.	Phases 4 and 5 will see businesses returning to normal operations. The focus is now on action 2.19: place rebound.
		2.22	Consider the use of cash in lieu for parking funds.	Policy & Place		•	•				
		2.24	Consider measures to continue support for homeless community.	Ranger Services	Community Partnerships	•	•	•			
		2.37	Provide an advisory service to assist businesses and community facilities to develop COVID Safety Plans and complete COVID training.	Built Environment & Wellbeing	Policy & Place Marketing & Partnerships	•				This service is continuing.	Ongoing during phase 4.
		2.40	Encourage people to return to their usual places of work and learning and encourage patrons to return to using public transport to support their local economy within public health requirements and guidelines.	Marketing		•				This action will be completed during phase 4 of the COVID Safety Roadmap.	This action will be documented in the Communication Plan at future Committee meetings.
		2.44	Community resilience scorecard study	Marketing and Partnerships			•			79 responses so far.	The survey is still open and further information will be provided at future Committee meetings.
3.	Our Organisation	3.4	Review planned asset maintenance programs to reschedule works to support recovery.	Engineering Parks	Finance	•	•	•			
		3.8	Consider project readiness for potential State and Federal grant funding and further stimulus packages.	Engineering Policy & Place			•	•			
		3.9	Investigation of rate smoothing payments.	Finance		•	•		✓		Rate setting has been advertised
		3.11	Gross Rental Value re-evaluation.	Finance		•	•		✓		Rate setting has been advertised
		3.13	Develop a technology roadmap to facilitate ongoing working from home and the office.	ICT		•			√		

Page 1 of 8

Item 7.1- Attachment 1

COVID-19 RELIEF AND RECOVERY COMMITTEE MINUTES 30 JUNE 2020

COVID-19 Relief and Recovery Implementation Plan

2.2. Completed actions

	Key Action	Responsible	Support	Timing			Completed
	Rey Action	Team	Team	Short	Medium	Long	Completed
1. Our Health & Wellbeing	1.1 Facility Plan developed for Beatty Park, Loftus Community Centre and Library and Local History Centre to implement public health directives.	Built Environment & Wellbeing	Beatty Park Library & Local History Centre	•			√
	1.2 Communications Plan developed including community messaging through website, social media and display at the City's facilities.	Marketing	Built Environment & Wellbeing	•			√
	1.3 Maintain customer service support and consider a range of measures to support ongoing community engagement using online and innovative practices.	Customer Service	Beatty Park Library & Local History Centre	•			√
	1.4 Consider developing a local campaign for flu season vaccinations.	Built Environment & Wellbeing	Marketing		•		✓
	1.6 Engage with local businesses which support the City's public health (e.g. gyms, yoga), to encourage uptake of physical activity and wellbeing programs by the community.	Built Environment & Wellbeing	Marketing and Partnerships	•	•		✓
	1.7 Explore new opportunities for delivering fitness programs.	Beatty Park Leisure Centre		•	•		✓
	1.8 Ensure there is a strong presence to manage public health issues, as advocated by the Department of Health.	Built Environment & Wellbeing		•	•	•	✓
	1.9 Continue to promote our role to maintain social distancing, hand hygiene, respiratory hygiene, stay home when sick and download the COVIDSafe app; and develop signage and tools to ensure consistent messaging across the City's facilities and parks. (Phase 2 Action).	Built Environment & Wellbeing Marketing		•			✓
	1.10 Provide hand hygiene stations at all City buildings. (Phase 2 Action).	Beatty Park Customer & Library Services	Built Environment & Wellbeing	•			√
	1.11 Support the WA Government to develop COVID Safety Plans and Guidelines. (Phase 2 Action).	Built Environment & Wellbeing	CEO's Office	•			✓
	1.12 Revise all of the City's COVID Safety plans to accommodate Phase 3 requirements	Built Environment & Wellbeing	Various Teams		•		✓
2. Our Community	2.1 Waive interest on all outstanding rates and a suspension of new debt collection activities.	Finance		•			✓
	2.2 Refund all cancelled bookings at City-owned properties or facilities.	Community Partnerships	Finance	•			✓
	2.4 Move to fortnightly payment of creditors.	Finance		•			✓
	2.6 Consider Expression of Interest for disbursement of significant Leederville Gardens trust funds to assist vulnerable residents impacted by COVID-19.	CEO Office	Finance	•			✓
	2.8 Expand Vincent Library e-book loans and Books on Wheels service.	Library & Local History Centre		•			✓
	2.9 Promote Meals on Wheels Service.	Customer and Library Services (Community Centre)	Marketing Community Partnerships	•			√
	2.10 Explore opportunities to expand online library services.	Library & Local History Centre		•			✓
	2.11 Discuss with local businesses to implement changes to car parking to support take away and home delivery services.	Engineering	Policy & Place	•			✓
	2.12 Launched online planning applications for lodgement and tracking.	Development & Design	ICT	•			✓
	2.13 Expand Beaufort Street amnesty for change of use planning applications across Vincent.	Policy & Place	Development & Design	•			✓
	2.15 Consider all waste services with a focus on essential service provision for bin collection. Also green waste, junk verge waste. Liaise with WALGA regarding contingency planning across local government.	Waste		•			✓
	2.16 Consider timing of rollout of FOGO.	Waste		•			✓
	2.17 Maintain contact with clubs, community groups and stakeholders who use community facilities and sportsgrounds to assist in reviewing the financial and social impact of closures and cancellations.	Community Partnerships			•		✓

Page 2 of 8

Item 7.1- Attachment 1

COVID-19 RELIEF AND RECOVERY COMMITTEE MINUTES 30 JUNE 2020

COVID-19 Relief and Recovery Implementation Plan

	Key Action	Responsible	Support	Timing			Completed
	TO STATE OF THE ST	Team	Team	Short	Medium	Long	Completed
	2.18 Consider sponsorship, grants and relief packages for community groups, sporting clubs and local businesses.	Policy & Place Community Partnerships	Finance		•		✓
	2.21 Advocate for rent relief for businesses affected by restrictions.	Policy & Place		•			✓
	2.23 Consider preparing a community benefit incentive based policy position under Design WA.	Policy & Place	Development & Design	•	•	•	✓
	2.25 Monitor public open space to educate community on social distancing measures.	Ranger Services Parks & Urban Green	Built Environment & Wellbeing	•	•	•	✓
	2.26 Vincent Community Support Network.	Community and Business Services		•	•	•	√
	2.27 Maintain online information on health, building and planning requirements for Businesses.	Built Environment & Wellbeing Development & Design		•			✓
	2.28 Monitor and respond to easing of COVID-19 restrictions on food and other businesses.	Built Environment & Wellbeing	Marketing Policy and Place	•	•		✓
	2.29 Gathering limit increase to 20 monitored in public spaces. (Phase 2 Action).	Ranger Services Parks		•			✓
	2.30 Bookings permitted for groups of up to 20 in parks and community halls, and weddings of up to 30 in parks. (Phase 2 Action).	Marketing and Partnerships	Ranger Services	•	•		✓
	2.31 Reopen the Library and Local History Centre commencing with book borrowing services only, considering the 20 patron limit. (Phase 2 Action).	Customer & Library Services		•			✓
	2.32 Reopen the Community Centre, and ensure Seniors programs are reviewed to minimise infection risk. (Phase 2 Action).	Customer & Library Services	Built Environment & Wellbeing	ent &		√	
	2.33 Reopen the Beatty Park swimming pools with a limit of 20 patrons per pool. (Phase 2 Action).	Beatty Park Leisure Centre		•			✓
	2.34 Recommence Beatty Park fitness classes, with this area being segregated into a separate facility, with strictly no internal access to the pools. (Phase 2 Action).	Beatty Park Leisure Centre		•			✓
	2.35 Provide advice to sporting clubs on non-contact training. (Phase 2 Action).	Marketing & Partnerships	Built Environment & Wellbeing	•			✓
	2.36 Commence recommissioning of drinking fountains and provide signage on healthy hygiene in proximity to the fountains. (Phase 2 Action).	e resumption of dine-in at restaurants, cafes, bars and pubs; including providing assistance to measure floor areas to determine bermitted numbers based on the 4 square metre density rule. (Phase 2 Action). Built Environment & Wellbeing Policy & Place Policy & Place Policy & Place Policy & Place Built Environment & Wellbeing Policy & Place Policy & Place Wellbeing Environment & Wellbeing Engineering		✓			
	2.38 Support the resumption of dine-in at restaurants, cafes, bars and pubs; including providing assistance to measure floor areas to determine maximum permitted numbers based on the 4 square metre density rule. (Phase 2 Action).				✓		
	2.39 Engage with food businesses and other stakeholders to consider feasibility of outdoor eating areas in public spaces in town centres, noting Phase 2 and anticipating Phase 3 restrictions.		•			√	
	2.41 Facilitate enhancements to Loftus Centre including WIFI.	ICT		•			✓
	2.42 Broaden scope of services at the Library and Local History Centre, Community Centre, Beatty Park Leisure Centre and community halls in line with Phase 3.	Library and Customer Services Beatty Park	Built Environment and Wellbeing		•		√
	2.43 Re-open playgrounds, skate parks and outdoor gym equipment.	Parks			•		✓
anisation	3.1 Maintain ability for Council Members, Executive staff and community members to participate in Council Meetings.	Governance		•			✓
	3.2 Establish a Committee of Council to assisting responding effectively to COVID-19.	Governance		•			✓
	3.3 Realign and reprioritise services, projects, staff and resources towards relief and recovery.	Office of the CEO		•	•	•	✓

Page 3 of 8

Item 7.1- Attachment 1

COVID-19 RELIEF AND RECOVERY COMMITTEE MINUTES 30 JUNE 2020

COVID-19 Relief and Recovery Implementation Plan

Key Action	Responsible	Support		Timing		Completed
Rey Action	Team	Team	Short	Medium	Long	Completed
3.5 Review of 2019/20 budget and cash flow for fourth quarter 2019/21 and forecast impacts. Report to Council on these impacts and identify a budget strategy to address these impacts, including redirection of funding to response initiatives.	Finance		•			✓
3.6 Seek deferral of OAG performance audit of Information Technology.	Governance	ICT	•			✓
3.7 Workforce optimisation strategies.	Human Resources		•	•	•	✓
3.10 Health, Safety and wellness of organisation.	Human Resources		•	•	•	✓
3.12 Develop best practice for returning to office where appropriate. (Phase 2 Action).	Human Resources	Built Environment & Wellbeing	•			✓

2.3. Directives

The State Government issues directives to the City and across the State under the Emergency Management Act 2005 to respond to the emergency.

Date	Direction	Response
15 March 2020	Declaration of State of Emergency in respect of the pandemic caused by virus COVID-19:	Communication through emergency management networks.
	https://www.wa.gov.au/sites/default/files/2020-03/Declaration%20of%20State%20of%20Emergency.pdf	
16 March 2020	Declaration of Public Health State of Emergency: https://www.wa.gov.au/sites/default/files/2020-	City implemented all directives.
	03/Western%20Australia%20Declaration%20of%20Public%20Health%20State%20of%20Emergency.pdf	City monitoring the situation in the community and liaising with WA Police who hold emergency powers.
20 March 2020	Direction regarding deliveries and waste collection: https://www.dlgsc.wa.gov.au/docs/default-source/news/public-	Consider as part of Item 2.16.
	authorities-(delivery-of-goods-and-collection-of-rubbish-and-refuse)-directions.pdf.	

2.4. Announcements

The State and Federal Government, and other agencies and organisations make announcements in relation to COVID-19.

Date	Announcement	Response
12 March 2020 &	The Federal Government has announced a series of stimulus packages to support the Australian economy as it deals	Noted.
22 March 2020	with this challenge: https://treasury.gov.au/coronavirus.	
13 March 2020	Advice against holding non-essential public gatherings of more than 500 people from 16 March 2020:	Outdoor events >500 people cancelled and advertising ceased.
	https://www.pm.gov.au/media/advice-coronavirus.	Event stakeholders engaged on this announcement.
16 March 2020	Self-isolation required for all people entering Australia for a period of 14 days:	Directive implemented by the City.
	https://www.pm.gov.au/media/coronavirus-measures-endorsed-national-cabinet.	
16 March 2020	The State Government announced economic response and relief packages to support the Western Australian	Noted.
	economy as it deals with the impacts of COVID-19:	
	https://www.mediastatements.wa.gov.au/Pages/McGowan/2020/03/COVID-19-economic-response-Relief-for-	
	<u>businesses-and-households.aspx.</u>	
18 March 2020	Non-essential indoor gathering limited to 100 people, social distancing of 1.5metres and hygiene measures required:	Documented management systems implemented at Beatty Park, Library and other facilities.
	https://www.pm.gov.au/media/update-coronavirus-measures.	Local businesses advised of this announcement.
20 March 2020	Four square metre density applied to indoor gatherings:	Local businesses advised of this announcement.
	https://www.pm.gov.au/media/update-coronavirus-measures-0.	
22 March 2020	The following facilities were restricted from opening from midday local time 23 March 2020:	Beatty Park, Library and other community facilities closed.
	Pubs, registered and licenced clubs (excluding bottle shops attached to these venues), hotels (excluding	Local businesses advised of this announcement.
	accommodation).	Monitoring of local businesses implemented by the City.
	Gyms and indoor sporting venues.	
	Cinemas, entertainment venues, casinos, and night clubs.	
	Restaurants and cafes will be restricted to takeaway and/or home delivery.	
	Religious gatherings, places of worship or funerals (in enclosed spaces and other than very small groups and	
	where the 1 person per 4 square metre rule applies).	
	https://www.pm.gov.au/media/update-coronavirus-measures-220320.	
24 March 2020	Additional prohibited activities and venues to apply from 11.59pm (local time) 25 March 2020, including beauty	Local businesses advised of this announcement.
	therapists, health clubs, swimming pools, galleries, and restrictions on weddings, funerals and outdoor bootcamps:	
	https://www.pm.gov.au/media/update-coronavirus-measures-24-March-2020.	

Page 4 of 8

Item 7.1- Attachment 1

COVID-19 RELIEF AND RECOVERY COMMITTEE MINUTES 30 JUNE 2020

COVID-19 Relief and Recovery Implementation Plan

Date	Announcement	Response
29 March 2020	Public gatherings limited to two people, with some exceptions. Playgrounds, skate parks and outdoor gyms to close:	Playgrounds, skate parks and outdoor gym equipment closed.
	https://www.pm.gov.au/media/national-cabinet-statement.	Public spaces monitored.
30 March 2020	\$130 billion JobKeeper wage subsidy program announced:	Information reviewed by the City.
	https://www.pm.gov.au/media/130-billion-jobkeeper-payment-keep-australians-job.	
31 March 2020	Minister Stephen Dawson (Environment) announced container deposit scheme June 2 launch has been deferred	Information reviewed by the City.
	https://www.mediastatements.wa.gov.au/Pages/McGowan/2020/03/Start-of-Containers-for-Change-deferred-due-to-	
	COVID-19.aspx.	
3 April 2020	National Cabinet agreed that states and territories were best placed to address issues related to the impacts of	Noted. Awaiting State response.
	COVID19 and local governments. https://www.pm.gov.au/media/update-coronavirus-measures-030420 .	Information reviewed by City. Awaiting further announcement of state wide measures to be implemented.
	Minister Rita Saffioti (Planning) announced Planning legislation changes to support COVID-19 response and	City advocating on support for local governments.
	recovery:	
	https://www.mediastatements.wa.gov.au/Pages/McGowan/2020/04/Planning-changes-support-COVID-19-response-and-recovery.aspx.	
7 April 2020	National Cabinet prepared a mandatory Code of Conduct in relation to Commercial Tenancies that is to be	Currently being reviewed to consider implications for Vincent businesses.
7 April 2020	implemented by all States and Territories:	Currently being reviewed to consider implications for vincent businesses.
	https://www.pm.gov.au/sites/default/files/files/national-cabinet-mandatory-code-ofconduct-sme-commercial-leasing-	
	principles.pdf.	
9 April 2020	National Cabinet agreed to a nationally consistent approach to hardship support across the essential services	Council at its Special Council Meeting 30 March 2020 agreed to freeze rates for 20/21 Budget year, defer
	(energy, water and rate) for households and small businesses. The Commonwealth is already taking action across	debt recovery.
	the energy and telecommunications sectors to scale-up hardship support provided by those industries. State and	
	territory governments agreed to adopt similar principles for the essential services within their remit, including water	
	utilities and local governments:	
	https://www.pm.gov.au/media/update-coronavirus-measures-3	
11 April 2020	Minister Rita Saffioti (Planning) issued exemption notice for local planning approvals to support COVID-19 response:	Report has been prepared for COVID-19 Committee to consider Minister's exemptions and those planning
	https://www.mediastatements.wa.gov.au/Pages/McGowan/2020/04/Minister-issues-exemption-notice-for-local-	exemptions approved by Council 30 March 2020.
	planning-approvals.aspx.	
14 April 2020	Hon. Mark McGowan MLA announced introduction of urgent legislation to address commercial and residential	The Commercial Tenancies (COVID-19 Response) Bill 2020 will introduce a moratorium on evictions for
	tenancies impacted by rental distress due to COVID-19: https://www.mediastatements.wa.gov.au/Pages/McGowan/2020/04/New-laws-to-provide-support-for-commercial-	small commercial tenancies and provide a range of other measures to offer support for tenants in response
	and-residential-tenants-and-landlords.aspx,	to COVID-19, including the introduction of a code of conduct for landlords and tenants.
45 A = = 1 0000		Potential relief for Business tenants across the City.
15 April 2020	Hon. David Templeman (Local Government) announced the Local Government Amendment (COVID-19 Response) Bill 2020 amends the Local Government Act 1995 (the Act) in two key areas:	Under this change, local governments would have the power to remove restrictions and reduce red tape in
	modifications or suspension of legislative provisions; and	 order to support businesses and households during the current pandemic and consequent recovery. Awaiting release of information.
	Indulications of suspension of legislative provisions, and local government local laws.	Awaiting release of information.
	https://www.mediastatements.wa.gov.au/Pages/McGowan/2020/04/Local-Government-Act-changes-to-support-	
	COVID-19-response.aspx.	
19 April 2020	WA Government announced the milestone of achieving 0 new COVID-19 cases. This also occurred on 21 April 2020.	Noted.
21 April 2020	Hon. Mark McGowan MLA and Hon John Quigley MLA announced moratorium and code of conduct to protect WA	Advocacy successful. Measures to be communicated to businesses on the City's Business support page.
217451112020	businesses, https://www.mediastatements.wa.gov.au/Pages/McGowan/2020/04/Eviction-moratorium-and-code-of-	7 Arroady Successial. Industries to be communicated to businesses on the dity's Business support page.
	conduct-to-protect-WA-businesses.aspx.	
23 April 2020	Hon, Mark McGowan MLA announced new State Government relief funds for tenants and landlords, including grants	This information is being assessed.
	of up to \$2,000 for residential tenants and land tax reduction for landlords who provide rent relief for commercial	
	tenants.	
27 April 2020	WA Government announced indoor and outdoor non-work gatherings of up to 10 people are now permitted, which	This will likely result in an increase in the number of groups training within the City's public reserves;
	includes:	· Continued monitoring to be undertaken by Ranger services to ensure social distancing requirements are
	Weddings (increased from 5) and funerals;	being maintained; and
	Outdoor personal training (no shared equipment); and	Recommence issuing permits for personal training groups.
	Home opens and display village inspections.	
29 April 2020	Hon. Mark McGowan MLA announced COVID-19 mandatory hygiene training for all WA hospitality venues covering	 Confirmation required as to who will be responsible for monitoring accreditation and compliance, potentially
	the following key elements:	additional responsibility for Environmental Health Officers.
	Understanding COVID-19 and venue restrictions;	
	Reporting personal health issues;	
	Maintaining personal and work environment hygiene practices, specific to COVID-19;	
	Reducing cross contamination through procedures, specific to COVID-19; and	
7.14 0000	Effective cleaning and sanitising practices, specific to COVID-19.	
7 May 2020	WA Government announces \$100m short term lending facility to support local governments and universities through	Information being considered.
	COVID-19. This takes advantage of record low interest rates to provide low cost access to liquidity for these essential	
	sectors with no loan guarantee fee charged on borrowings.	I

Page 5 of 8

Item 7.1- Attachment 1

COVID-19 RELIEF AND RECOVERY COMMITTEE MINUTES 30 JUNE 2020

COVID-19 Relief and Recovery Implementation Plan

Date	Announcement	Response
8 May 2020	National Cabinet announces three-step plan to gradually remove baseline restrictions and make Australia	Noted.
	COVID-safe.	
	Step 1 will focus on carefully reopening the economy, and giving Australians opportunities to return to work and second estimates including authorizing of up to 40 people, up to 5 winters in the family beginning and some least and	
	social activities, including gatherings of up to 10 people, up to 5 visitors in the family home and some local and regional travel;	
	Step 2 builds on this with gatherings of up to 20, and more businesses reopening, including gyms, beauty	
	services and entertainment venues like galleries and cinemas;	
	Step 3 will see a transition to COVID safe ways of living and working, with gatherings of up to 100 people	
	permitted. Arrangements under step 3 will be the 'new normal' while the virus remains a threat. International	
	travel and mass gatherings over 100 people will remain restricted; https://www.pm.gov.au/media/update-coronavirus-measures-08may20.	
10 May 2020	WA Government announces roadmap for easing COVID-19 restrictions with phase 2 coming into effect 18 May 2020	Noted. CoV roadmap presented to 12 May 2020 Committee meeting.
	encouraging Western Australians to return to work, so the WA economy can further rebuild in a safe and measured	,
	way.	
	https://www.mediastatements.wa.gov.au/Pages/McGowan/2020/05/The-WA-roadmap-for-easing-COVID-19-	
11 May 2020	restrictions.aspx. Hon. Roger Cook and Hon. Paul Papalia announce COVID safety plans key to reopening WA businesses with	Awaiting template release to distribute to applicable businesses.
11 Way 2020	template being developed in consultation with key stakeholders, to be released later this week.	Need to consider how to assist non English speakers with completing.
	https://www.mediastatements.wa.gov.au/Pages/McGowan/2020/05/COVID-Safety-Plans-key-to-reopening-WA-	and the second s
	businessesaspx.	
12 May 2020	Hon. David Templeman announces Local Government sector urged to take leadership role during phase 2 easing of restrictions.	Noted. CoV roadmap presented to 12 May 2020 Committee meeting.
	Mr Templeman urged the sector to focus on a number of initiatives over the coming week, including:	Actions underway to support.
	Re-opening libraries and other local government facilities that comply with the new requirements;	
	. Helping the restaurant and hospitality sector by being as flexible as possible in letting businesses open up again,	
	particularly regarding alfresco operations;	
	Moving back to conducting council and shire chamber meetings in person - while observing social distancing at	
	all times - and with the public attending where possible;	
	 Promoting the new regional travel guidelines; Re-opening sport and recreation facilities where practicable; 	
	https://www.mediastatements.wa.gov.au/Pages/McGowan/2020/05/Local-Government-sector-urged-to-take-	
	leadership-role.aspx.	
15 May 2020	WA Government announces COVID Safety Plan to be completed for WA Businesses to reopen particularly food	Health team and community partnerships have been working with local food businesses and sporting clubs and
	businesses and sport and recreation venues. https://www.mediastatements.wa.gov.au/Pages/McGowan/2020/05/Supporting-WA-businesses-re-opening-through-	community groups to provide guidance and checklists for completing COVID Safe plans.
	COVID-19- aspx,	
20 May 2020	WA government announces major planning reforms to drive economic recovery including:	Noted, Reforms largely align with Council's exemptions approved 30 March 2020.
	New approval process for significant developments.	
	Small business exemptions.	
	Minor residential development exemptions.	
	https://www.mediastatements.wa.gov.au/Pages/McGowan/2020/05/Major-planning-reforms-to-drive-economic-recovery.aspx.	
21 May 2020	WA Government fast tracks community sports grants to assist with COVID-19 recovery"	For consideration.
	\$12 million in Community Sporting and Recreation Facilities Fund (CSRFF) grants brought forward to allow	
	projects to commence sooner.	
	Funding available for local governments, not-for-profit sport, recreation or community groups to improve local	
	 sporting facilities. Applications for grants of up to \$2 million will now open on 25 May 2020. 	
	https://www.mediastatements.wa.gov.au/Pages/McGowan/2020/05/McGowan-Government-fast-tracks-community-	
	sport-grants-to-assist-with-COVID-19-recovery.aspx.	
22 May 2020	Australian Government announced a new \$500 million Local Roads and Community Infrastructure Program for local	\$270,557 being granted to the City of Vincent.
25 May 2020	governments.	Detection considerate to Noncontraction to
25 May 2020	The McGowan Government has approved a \$1.5 million support package for Western Australian artists during the COVID-19 emergency:	Potential opportunity for Vincent residents.
	The initiative was developed by the Art Gallery of WA Board and the Art Gallery of WA Foundation.	
	Aboriginal art centres and independent artists will share in up to \$525,000 towards a targeted acquisition	
	program to purchase existing works for the State Art Collection.	
	In addition, more than 350 WA artists will receive \$2,000 towards creating a State Art Collection archive.	
	https://www.mediastatements.wa.gov.au/Pages/McGowan/2020/05/Support-for-WA-artists-through-1-5-million-	
	COVID-support-program.aspx,	

Page 6 of 8

Item 7.1- Attachment 1

COVID-19 RELIEF AND RECOVERY COMMITTEE MINUTES 30 JUNE 2020

COVID-19 Relief and Recovery Implementation Plan

Date	Announcement	Response
27 May 2020	The McGowan Government has announced a State Recovery Advisory Group has been appointed to guide WA's	Noted.
	COVID-19 recovery:	
	Group includes representatives from business, industry, not-for-profit organisations, UnionsWA, the public sector,	
	local government and the community.	
	State Government Ministers to lead industry stakeholder roundtable discussions to support development of State	
	Recovery Plan and Impact Statement.	
	https://www.mediastatements.wa.gov.au/Pages/McGowan/2020/05/State-Recovery-Advisory-Group-to-guide-WAs-	
	COVID-19-recovery.aspx.	
29 May 2020	Phase 3 of the WA COVID Roadmap was released. See: https://www.wa.gov.au/organisation/department-of-the-	This was reported to the COVID Committee as a supplementary agenda report on 2 June 2020.
	premier-and-cabinet/covid-19-coronavirus-wa-roadmap#phase3.	
22 June 2020	Phase 4 of the WA COVID Roadmap was released. See: https://www.wa.gov.au/organisation/department-of-the-	Noted.
	premier-and-cabinet/covid-19-coronavirus-wa-roadmap#phase4.	

2.5. Requests

The State Government makes requests to Western Australian Local Governments to support recovery from COVID-19.

Date	Request	Response
17 March 2020	Hon. Mark McGowan MLA requested that the local government sector freeze all local government household rates,	Consider as part of Action 2.5.
	fees and charges in 2020/21 to ease the financial pressure on households and businesses.	
25 March 2020	Hon. Rita Saffioti MLA requested that the local government sector to use discretionary powers and planning	Consider as part of Action 2.15.
	processes to both promote development and support businesses and adopt flexible approached to enforcement and	
	compliance actions for servicing supply of supermarkets during this period.	

2.6. Suggestions

During this time there are many suggestions and ideas put forward. Below is a summary of new ideas for the COVID-19 Committee to determine if they belong in the implementation table above.

Date	Suggestion	Response
1 April 2020	Suggestions from meeting with Town Teams and Town Team Movement 1 April 2020:	Response:
	 Create a business data base to share a business e-newsletter. Provide information from reputable sources. Continue to check in with local businesses and conduct health checks to understand support required. Advocate for rent relief for businesses affected by restrictions. Consider the use of percent for art funds for activations once restrictions are lifted. Consider the use of cash in lieu for parking funds. Consider preparing a community benefit incentive based policy position under Design WA. 	 Include a new action in the Implementation Table above. Include a new action in the Implementation Table above. Consider as part of Action 2.15. Include a new action in the Implementation Table above. Include a new action in the Implementation Table above. Completed.

2.7. Development Update

The COVID-19 Committee has a number of decision making abilities delegated from Council. The following table provides an update on development matters relevant to the COVID-19 Committee.

Date	Matter	Response
N/A	N/A	• N/A

Item 7.1- Attachment 1

Page 7 of 8

COVID-19 RELIEF AND RECOVERY COMMITTEE MINUTES 30 JUNE 2020

COVID-19 Relief and Recovery Implementation Plan

2.8. Good News Stories

A place for innovative solutions to be shared.

Date	Story
1 April 2020	Ilka have pivoted their business now designing and making scrubs for medical workers. Link: https://www.facebook.com/watch/?v=687702681996307.
14 April 2020	RSLWA is encouraging all Aussies to get creative in a show of mateship this ANZAC Day – by standing in quiet contemplation at the end of their driveways, or on their balconies, at 6:00am on 25 April.
15 April 2020	Rangers and Parks staff have been monitoring City reserves and public spaces to ensure social distancing is being maintained. Very few instances of non-compliance.
15 April 2020	Big response to Beatty Park online Home Fitness Program over 2,500 daily views since launched. Increase of 300 followers.
23 April 2020	Information postcards are being delivered to the Community by end of week. Casual staff from Beatty Park were employed for this task reducing distribution costs and providing employment opportunities.
29 April 2020	Staff from Beatty Park have commenced scanning of hardcopy records to continue CBP item to digitise hardcopy property, planning and building files. This project usually requires contract staff and hire of a scanner, with staff
	working from home this allows use of unused existing office scanners.
6 May 2020	Working with the City's Health team Blake Street Merchant in North Perth have effectively adapted their café into a small corner store selling food essentials in response to the COVID-19 restrictions and reduced supplies.
11 May 2020	First drive through COVID clinic in WA opened at No.391 Oxford Street, Mount Hawthorn.
30 May 2020	Beaufort Street Network held their second online interactive quiz night with over 100 participants, keeping connected while remaining safe.
12 June 2020	The Leedy giveaway campaign was launched by Leederville Connect, which the City promoted.
17 June 2020	It is encouraging that businesses are planning community events which meet the COVID-19 Phase 3 restrictions. An example is the Truffle'n'Jazz event to be held in Mt Hawthorn in July.
18 June 2020	Exemption granted for Beatty Park Leisure Centre to operate with 485 patrons.

Page 8 of 8

Item 7.1- Attachment 1 Page 14

COVID-19 RELIEF AND RECOVERY COMMITTEE MINUTES 30 JUNE 2020

COVID-19 Relief and Recovery Communication Status Report

Monday 22 June 2020 – 29 June 2020

Communication Action	No. Action Alignment COVID-19 Relief & Recovery Strategy	Release Dates	Target Market	Communication Tools	Outcome
Reopening of Beatty Park, Library and Local History Centre members	1.1 1.2 1.3 1.7	Beatty Park – 23 June	Residents Library Members Beatty Park Members Parents Seniors Home educators	Beatty Park Website E-newsletters- Beatty Park database 3500 Beatty Park Facebook Beatty Park Instagram	Beatty Park Gym Reopening
Inform community during preparation of City's annual budget in COVID-19 environment	2.5 2.19 2.21 3.3 3.5 3.8 3.9 3.11	18 June	Residents Ratepayers Business Owners Local and State Media	Mayoral Statement EHQ – Imagine Vincent Corporate Website Community Newspaper Public Notice City of Vincent Facebook COVID-19 Portal	Differential rates community consultation still open
Survey the community and assess need and priority service levels	2.19 2.20 2.37 2.38 2.39 2.44 2.5 2.19 2.21 3.3 3.5 3.8 3.9 3.11	22 June	Residents Ratepayers Council Business Owners Facility Users Community Groups Media	Corporate Website COVID Portal E-newsletters	Catalyse Resilience Survey launched across all channels.

Upcoming Communications Projects					
Communication Action	No. Action Alignment COVID-19 Relief & Recovery Strategy	Release Dates	Target Market	Communication Tools	Outcome
Development of broad community engagement and communication plan for Art Project	2.16	ТВС	Creative Community NGO's Residents Ratepayers Business Owners Local and State Media	Corporate Website City of Vincent Facebook City of Vincent Instagram E-newsletters Postcards	First successful artists have been notified. Larger release will be done once all artists selected. Working Group are developing a Communications plan that may include a curated publication of all acquired artworks.
Development of specific support areas of the website for clubs, community groups and stakeholders who use community facilities and sportsgrounds	2.19 2.21	10 July	Community Groups Sporting Groups Peak Bodies	Corporate Website – Homepage rotator COVID Portal E-newsletters City of Vincent Facebook	Catalyse Resilience Survey launched. Templates and information in development.
Encourage people to return to their usual places of work and learning and encourage patrons to return to using public transport to support their local economy within public health requirements and guidelines.	2.40	1 July	Large Vincent based businesses	Postcards E-newsletter Signage	TBC

Page 1 of 1

Item 7.1- Attachment 2 Page 15

30 JUNE 2020

7.2 FINANCIAL ASSISTANCE RECOMMENDATIONS FOR CITY TENANTS - BELGRAVIA LEISURE GROUP PTY LTD

Attachments:

- 1. Assessment of Belgravia's Application Confidential
- 2. Summary of Financial Assistance for Belgravia 🗓 🖫

RECOMMENDATION

That the COVID-19 Relief and Recovery Committee:

- In accordance with section 6.12 of the Local Government Act 1995, APPROVES the following financial assistance to Belgravia Leisure Group Pty Ltd (Belgravia) which is proportionate to Belgravia's reduction in turnover calculated by the Chief Executive Officer as 54 percent, as follows:
 - 1.1 waiver of Belgravia's obligation to pay 27 percent of rent, variable outgoings, sinking fund contributions and loan repayments becoming due and payable between 1 April 2020 and 31 July 2020; and
 - 1.2 deferral of Belgravia's obligation to pay 27 percent of rent, variable outgoings, sinking fund contributions and loan repayments becoming due and payable between 1 April 2020 and 31 July 2020;
- APPROVES the Chief Executive Officer entering into a payment arrangement with Belgravia for the payment of the deferred portion of Belgravia's lease obligations as specified in Recommendation 1.2 above, whereby:
 - 2.1 repayment period will be a minimum of 24 months or an alternative period as agreed by the Chief Executive Officer and Belgravia;
 - 2.2 repayment period will not commence prior to 1 October 2020 or such later date as agreed by the Chief Executive Officer and Belgravia; and
 - 2.3 repayment instalments will be made by equal monthly instalments of the deferred amount over the duration of the repayment period; and
- 3. RECOMMENDS to Council a one year extension of the lease and contract between the City and Belgravia, commencing on 1 January 2022, to facilitate the payment arrangement specified in Recommendation 2 above.

Item 7.2 Page 16

30 JUNE 2020

Moved: Cr Gontaszewski, Seconded: Cr Castle

That the recommendation be adopted.

AMENDMENT 1

Moved: Cr Gontaszewski, Seconded: Cr Castle

That the recommendation be amended as follows:

That the COVID-19 Relief and Recovery Committee:

- In accordance with section 6.12 of the Local Government Act 1995, APPROVES the following financial assistance to Belgravia Leisure Group Pty Ltd (Belgravia) which is proportionate to Belgravia's reduction in turnover calculated by the Chief Executive Officer as 54 percent, as follows:
 - 1.1 waiver of Belgravia's obligation to pay 27 percent of rent, variable outgoings, sinking fund contributions and loan repayments becoming due and payable between 1 April 2020 and 31 July 2020; and
 - 1.2 deferral of Belgravia's obligation to pay 27 percent of rent, variable outgoings, sinking fund contributions and loan repayments becoming due and payable between 1 April 2020 and 31 July 2020;
- APPROVES the Chief Executive Officer entering into a payment arrangement with Belgravia for the payment of the deferred portion of Belgravia's lease obligations as specified in Recommendation 1.2 above, whereby:
 - 2.1 repayment period will be a minimum of 24 months or an alternative period as agreed by the Chief Executive Officer and Belgravia;
 - 2.2 repayment period will not commence prior to 1 October 2020 or such later date as agreed by the Chief Executive Officer and Belgravia; and
 - 2.3 repayment instalments will be made by equal monthly instalments of the deferred amount over the duration of the repayment period; and
- 3. NOTES that Administration intends to recommend RECOMMENDS to Council a one year extension of the lease and contract between the City and Belgravia, commencing on 1 January 2022, to facilitate the payment arrangement specified in Recommendation 2 above.

AMENDMENT CARRIED (3-0)

For: Mayor Cole, Cr Gontaszewski and Cr Castle

Against: Nil

Item 7.2 Page 17

30 JUNE 2020

AMENDMENT 2

Moved: Cr Gontaszewski, Seconded: Cr Castle

That the recommendation be amended as follows:

That the COVID-19 Relief and Recovery Committee:

- In accordance with section 6.12 of the Local Government Act 1995, APPROVES the following financial assistance to Belgravia Leisure Group Pty Ltd (Belgravia) which is proportionate to Belgravia's reduction in turnover calculated by the Chief Executive Officer as 54 percent, as follows:
 - 1.1 waiver of Belgravia's obligation to pay 27 percent of rent, variable outgoings and sinking fund contributions and loan repayments becoming due and payable between 1 April 2020 and 31 July 2020; and
 - 1.2 deferral of Belgravia's obligation to pay 27 percent of rent, variable outgoings, sinking fund contributions and loan repayments becoming due and payable between 1 April 2020 and 31 July 2020;
- APPROVES the Chief Executive Officer entering into a payment arrangement with Belgravia for the payment of the deferred portion of Belgravia's lease obligations as specified in Recommendation 1.2 above, whereby:
 - 2.1 repayment period will be a minimum of 24 months or an alternative period as agreed by the Chief Executive Officer and Belgravia;
 - 2.2 repayment period will not commence prior to 1 October 2020 or such later date as agreed by the Chief Executive Officer and Belgravia; and
 - 2.3 repayment instalments will be made by equal monthly instalments of the deferred amount over the duration of the repayment period; and
- NOTES that Administration intends to recommend to Council a one year extension of the lease and contract between the City and Belgravia, commencing on 1 January 2022, to facilitate the payment arrangement specified in Recommendation 2 above.

AMENDMENT CARRIED (3-0)

For: Mayor Cole, Cr Gontaszewski and Cr Castle

Against: Ni

Item 7.2 Page 18

30 JUNE 2020

AMENDMENT 3

Moved: Cr Castle, Seconded: Cr Gontaszewski

That the recommendation be amended as follows:

That the COVID-19 Relief and Recovery Committee:

- In accordance with section 6.12 of the Local Government Act 1995, APPROVES the following financial assistance to Belgravia Leisure Group Pty Ltd (Belgravia) which is proportionate to Belgravia's reduction in turnover calculated by the Chief Executive Officer as 54 percent, as follows:
 - 1.1 waiver of Belgravia's obligation to pay 27 percent of rent, variable outgoings and sinking fund contributions becoming due and payable between 1 April 2020 and 31 July 2020; and
 - 1.2 deferral of Belgravia's obligation to pay 27 percent of rent, variable outgoings and sinking fund contributions and loan repayments becoming due and payable between 1 April 2020 and 31 July 2020;
- APPROVES the Chief Executive Officer entering into a payment arrangement with Belgravia for the payment of the deferred portion of Belgravia's lease obligations as specified in Recommendation 1.2 above, whereby:
 - 2.1 repayment period will be a minimum of 24 months or an alternative period as agreed by the Chief Executive Officer and Belgravia;
 - 2.2 repayment period will not commence prior to 1 October 2020 or such later date as agreed by the Chief Executive Officer and Belgravia; and
 - 2.3 repayment instalments will be made by equal monthly instalments of the deferred amount over the duration of the repayment period; and
- NOTES that Administration intends to recommend to Council a one year extension of the lease and contract between the City and Belgravia, commencing on 1 January 2022, to facilitate the payment arrangement specified in Recommendation 2 above.

AMENDMENT CARRIED (3-0)

For: Mayor Cole, Cr Gontaszewski and Cr Castle

Against: Nil

Item 7.2 Page 19

30 JUNE 2020

COMMITTEE DECISION ITEM 7.2

That the recommendation be amended as follows:

That the COVID-19 Relief and Recovery Committee:

- In accordance with section 6.12 of the Local Government Act 1995, APPROVES the following financial assistance to Belgravia Leisure Group Pty Ltd (Belgravia) which is proportionate to Belgravia's reduction in turnover calculated by the Chief Executive Officer as 54 percent, as follows:
 - 1.1 waiver of Belgravia's obligation to pay 27 percent of rent, variable outgoings and sinking fund contributions becoming due and payable between 1 April 2020 and 31 July 2020; and
 - 1.2 deferral of Belgravia's obligation to pay 27 percent of rent, variable outgoings and sinking fund contributions becoming due and payable between 1 April 2020 and 31 July 2020;
- APPROVES the Chief Executive Officer entering into a payment arrangement with Belgravia for the payment of the deferred portion of Belgravia's lease obligations as specified in Recommendation 1.2 above, whereby:
 - 2.1 repayment period will be a minimum of 24 months or an alternative period as agreed by the Chief Executive Officer and Belgravia;
 - 2.2 repayment period will not commence prior to 1 October 2020 or such later date as agreed by the Chief Executive Officer and Belgravia; and
 - 2.3 repayment instalments will be made by equal monthly instalments of the deferred amount over the duration of the repayment period; and
- 3. NOTES that Administration intends to recommend to Council a one year extension of the lease and contract between the City and Belgravia, commencing on 1 January 2022, to facilitate the payment arrangement specified in Recommendation 2 above.

CARRIED UNANIMOUSLY (3-0)

For: Mayor Cole, Cr Gontaszewski and Cr Castle

Against: Ni

Item 7.2 Page 20

30 JUNE 2020

Proposed Financial Assist	ance – Belgravia Leisure Group Pty Ltd	
TENANT – Rent \$13,230.41 per month (including GST) Sinking fund \$5,327.210 per month (including GST)		,
27% Rent waiver	= \$3,572.21 p/m x 4 =	\$14,288.84
27% VOs waiver	= \$1,742.14 p/m x 4 =	\$6,968.56
27% Sinking fund waiver	= \$1,438.35 p/m x 4 =	\$5,753.4
27% Loan repayments waiver	= \$6,299.64 p/m x 4 =	\$25,198.56
	Total waived \$:	\$52,209.36
27% Rent deferral	= \$3,572.21 p/m x 4 =	\$14,288.84
27% VOs deferral	= \$1,742.14 p/m x 4 =	\$6,968.56
27% Sinking fund deferral	= \$1,438.35 p/m x 4 =	\$5,753.4
27% Loan repayments deferral	= \$6,299.64 p/m x 4 =	\$25,198.56
	Total deferral \$:	\$52,209.36
46% balance of Rent payable by tenant	= \$6,085.99 p/m x 4 =	\$24,343.96
46% balance of VOs payable by tenant	= \$2,968.09 p/m x 4 =	\$11,872.36
46% balance of Sinking fund payable by tenant	= \$2,450.52 p/m x 4 =	\$9,802.08
46% balance of Loan repayments payable by tenant	= \$10,732.72 p/m x 4 =	\$42,930.88
Repayment plan for deferred rent	\$2,175.39 p/m x 24* months =	\$52,209.36
*subject to extension of lease by approximately 12 months	1	

Item 7.2- Attachment 2 Page 21

30 JUNE 2020

7.3 LEEDERVILLE GARDENS INC. TRUST - COVID-19 RELIEF FUND RECOMMENDATIONS - DERBARL YERRIGAN HEALTH SERVICE ABORIGINAL CORPORATION

Attachments:

- 1. Derbarl Yerrigan Health Service Inc. Submission Confidential
- 2. Evaluation of Derbarl Yerrigan Health Service's Proposal Confidential
- 3. Summary of allocation to date of Leederville Gardens' Trust Funds J. 🖺

RECOMMENDATION

That the COVID-19 Relief and Recovery Committee:

- RECEIVES the submission from Derbarl Yerrigan Health Service Aboriginal Corporation (Derbarl Yerrigan), at Confidential Attachment 1, in response to the Leederville Gardens Inc. trust funds Expression of Interest for the provision of urgent relief to people in the City of Vincent in need as a direct or indirect consequence of the conditions imposed by COVID-19;
- 2. As trustee of the Leederville Gardens Inc. trust funds APPROVES the allocation of \$68,559 from the Leederville Gardens Inc. trust to Derbarl Yerrigan; and
- 3. NOTES that the Executive Director, Community & Business Services will enter into a funding agreement with Derbarl Yerrigan in respect to the acquittal of these funds, which includes negotiating the time frames, deliverables and reporting requirements, and will provide an update to the COVID-19 Relief and Recovery Committee on the service uptake and expenditure of funds three months after the service commencement;
- 4. NOTES that:
 - 4.1 \$153,165 of the \$1 million approved by Council (which includes the allocation of funding in Recommendation 2. above) for urgent relief for people in need as a direct or indirect consequence of the conditions imposed by COVID-19, is yet to be allocated, as set out at Attachment 3; and
 - 4.2 the Chief Executive Officer will present any further expressions of interest received in respect to the allocation of the funds in 4.1 above to the COVID-19 Relief and Recovery Committee.

At 5.28pm, David MacLennan left the meeting

Item 7.3 Page 22

30 JUNE 2020

Moved: Cr Gontaszewski, Seconded: Cr Castle

That the recommendation be adopted.

AMENDMENT 1

Moved: Cr Gontaszewski, Seconded: Cr Castle

That the recommendation be amended as follows:

- RECEIVES the submission from Derbarl Yerrigan Health Service Aboriginal Corporation (Derbarl Yerrigan), at Confidential Attachment 1, in response to the Leederville Gardens Inc. trust funds Expression of Interest for the provision of urgent relief to people in the City of Vincent in need as a direct or indirect consequence of the conditions imposed by COVID-19;
- As trustee of the Leederville Gardens Inc. trust funds APPROVES the allocation of \$68,559 from the Leederville Gardens Inc. trust to Derbarl Yerrigan; and
- 3. NOTES that the Executive Director, Community & Business Services will enter into a funding agreement with Derbarl Yerrigan in respect to the acquittal of these funds, which includes negotiating the time frames, deliverables, expansion of services beyond the need for isolation support and reporting requirements, and will provide an update to the COVID-19 Relief and Recovery Committee on the service uptake and expenditure of funds three months after the service commencement;

4. NOTES that:

- 4.1 \$153,165 of the \$1 million approved by Council (which includes the allocation of funding in Recommendation 2. above) for urgent relief for people in need as a direct or indirect consequence of the conditions imposed by COVID-19, is yet to be allocated, as set out at Attachment 3; and
- 4.2 the Chief Executive Officer will present any further expressions of interest received in respect to the allocation of the funds in 4.1 above to the COVID-19 Relief and Recovery Committee.

AMENDMENT CARRIED (3-0)

For: Mayor Cole, Cr Gontaszewski and Cr Castle

Against: Nil

COMMITTEE DECISION ITEM 7.3

- RECEIVES the submission from Derbarl Yerrigan Health Service Aboriginal Corporation (Derbarl Yerrigan), at Confidential Attachment 1, in response to the Leederville Gardens Inc. trust funds Expression of Interest for the provision of urgent relief to people in the City of Vincent in need as a direct or indirect consequence of the conditions imposed by COVID-19;
- As trustee of the Leederville Gardens Inc. trust funds APPROVES the allocation of \$68,559 from the Leederville Gardens Inc. trust to Derbarl Yerrigan; and
- 3. NOTES that the Executive Director, Community & Business Services will enter into a funding agreement with Derbarl Yerrigan in respect to the acquittal of these funds, which includes negotiating the time frames, deliverables, expansion of services beyond the need for isolation support and reporting requirements, and will provide an update to the COVID-19 Relief and Recovery Committee on the service uptake and expenditure of funds three months after the service commencement;

4. NOTES that:

4.1 \$153,165 of the \$1 million approved by Council (which includes the allocation of funding in

Item 7.3 Page 23

30 JUNE 2020

Recommendation 2. above) for urgent relief for people in need as a direct or indirect consequence of the conditions imposed by COVID-19, is yet to be allocated, as set out at Attachment 3; and

4.2 the Chief Executive Officer will present any further expressions of interest received in respect to the allocation of the funds in 4.1 above to the COVID-19 Relief and Recovery Committee.

CARRIED UNANIMOUSLY (3-0)

For: Mayor Cole, Cr Gontaszewski and Cr Castle

Against: Nil

At 5.44pm David MacLennan returned to the meeting.

Item 7.3 Page 24

30 JUNE 2020

Allocation of Leederville Gardens Inc. Trust Funds: Compiled from 28 April, 5 May, 12 May and 9 June Meetings

Funds Required	Service Type	Service Details	Administration's Justification
YMCA			
\$100,000.00 + \$20,000.00 + \$18,000.00 = \$138,000.00	Youth/ Mental Health	Immediate and post- pandemic recovery services, including training sessions to upskill residents, case management support and tailored program.	Re-prioritisation of proposal focus to mental health, case worker resourcing and flexible programming creates a strong support network for the City's youth. Proposal does not specify the relationship to existing funding provided by the City.
People Who Care	Inc.		
\$85,000.00 + \$20,000.00 = \$105,000.00	Financial assistance	Supporting and extending the program 'Power a Pensioner' that provides financial relief to seniors struggling with medical and utility costs. People Who Care Inc. have confirmed they are willing and able to distribute \$20,000.00 of emergency relief financial aid as requested by the City.	Submission well detailed and outlined. Questions around whether the proposal is a new program and whether there are other funding alternatives. Request for funding to replace donation loss.
Ruah Community	Services		
\$27,800.00	Domestic crisis support/ Financial assistance/ Technology distribution	Supporting women experiencing family or domestic violence in entering stable housing, transportation, digital connectivity and dependent children's education.	Merit to proposal. Proposal represents a support package that is expected to provide a range of support options to clients based on the needs of each case.
St Vincent de Pau	Society WA Inc.		
\$200,000.00	Homelessness and at risk - Youth Support centre	Support continued service of Passages Youth Engagement Hub to Vincent's youth experiencing or at risk of homelessness.	High impact service which is critical at this time. Proven capacity to deliver the service. Funds are required to replace donations which are no longer available due to COVID-19.

Item 7.3- Attachment 3 Page 25

30 JUNE 2020

UnitingCare We	est		Funding for staff wages can be supported via Federal Government. Administration will negotiate on scope of service and funding required.
\$129,000.00	Homelessness direct support	Introduction of afternoon and weekend on-ground outreach services for homeless in Vincent.	Identified need for this service, exacerbated by COVID-19. Noting that funding for this program will likely not be a service that expires in the short term.
Foodbank WA			
\$178,476	Emergency relief	Supply of food hampers to residents in need, distributed through partner organisations.	Identified need, ability to work with any community group or not for profit organisation in Vincent to distribute food to people in need, targets a wide demographic.
Total Funds = 5	\$778,276		
Funds Remainir	ng from \$1 Million	= \$221,724	

Funds Required	Service Type	Service Details	Administration's Justification
Derbarl Yerrigan	Health Service		
\$68,559	Health Services and emergency assistance for Aboriginal residents	Home visits and GP consultations for vulnerable Aboriginal people, flu vaccinations and emergency assistance	Targets a key vulnerable cohort providing an essential service. Aligns with our Reconciliation Action Plan.
Total Funds = \$8 Funds Remaining	46,835	, ,	1

Item 7.3- Attachment 3 Page 26

30 JUNE 2020

8 ANNOUNCEMENTS BY PRESIDING MEMBER (WITHOUT DISCUSSION)

Nil

9 GENERAL BUSINESS

Nil

10 CONFIDENTIAL ITEMS/MATTERS FOR WHICH THE MEETING MAY BE CLOSED

PROCEDURAL MOTION

Moved: Cr Castle, Seconded: Cr Gontaszewski

PROCEDURAL MOTION

Pursuant to Section 5.23(2) of the *Local Government Act 1995* and clause 2.14 of the Meeting Procedures Local Law 2008, proceeds "behind closed doors" at the conclusion of the items, to consider the confidential reports.

CARRIED UNANIMOUSLY (3-0)

For: Mayor Cole, Cr Gontaszewski and Cr Castle

Against: Nil

At 5.46pm the livestreaming was stopped.

PROCEDURAL MOTION

Moved: Cr Castle, Seconded: Cr Gontaszewski

That the Council resume an "open meeting".

CARRIED UNANIMOUSLY (3-0)

For: Mayor Cole, Cr Gontaszewski and Cr Castle

Against: Nil

At 5.58pm the livestreaming resumed.

Page 27

30 JUNE 2020

10.1 ARTS RELIEF GRANTS TRANCHE 3

The Presiding Member, Emma Cole, read out the following decision, which was made behind closed doors.

COMMITTEE DECISION 10.1

That the COVID-19 Relief and Recovery Committee:

- 1. ENDORSES the Arts Relief Grant funding to applicants 1, 2, 4, 5, 7 and 13.
- 2. SEEKS further information about the public art elements in applications 10 and 12.

CARRIED UNANIMOUSLY (3-0)

For: Mayor Cole, Cr Gontaszewski and Cr Castle

Against: Nil

11 NEXT MEETING

7 July 2020 - 1pm

- COVID-19 Weekly Update
- Community Benefit Incentives Policy

21 July 2020 - 1pm

COVID-19 Weekly Update

12 CLOSURE

There being no further business, the Presiding Member, Mayor Emma Cole, declared the meeting closed at 6.01pm with the following persons present:

PRESENT: Mayor Emma Cole Presiding Member

Cr Susan Gontaszewski South Ward
Cr Alex Castle North Ward

IN ATTENDANCE: David MacLennan Chief Executive Officer

Andrew Murphy Executive Director Infrastructure &

Environment

Virginia Miltrup Executive Director Community &

Business Services

John Corbellini Executive Director Strategy &

Development

Meluka Bancroft Executive Manager Corporate Strategy &

Governance

Mark Fallows Manager Built Environment & Wellbeing

Wendy Barnard Council Liaison Officer

Public: There were no members of the public present.

Page 28

30 JUNE 2020

These Minutes were confirmed by the Committee as a true and accurate record of the Meeting of the COVID-19 Relief and Recovery Committee held on 30 June 2020.

Signed: Mayor Emma Cole

Dated

Page 29

Statistics for Development Applications As at the end of June 2020

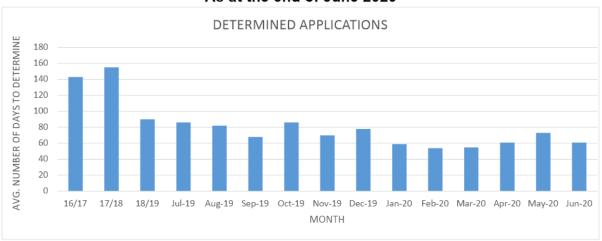
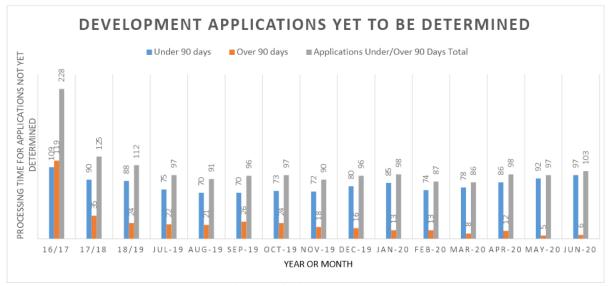


Table 1: Minimum, Average and Maximum Processing Timeframes for determined applications in each financial year since 2016/17 and each month since July 2019.

Processing	16/17	17/18	18/19	Jul-	Aug-	Sept-	Oct-	Nov-	Dec-	Jan-	Feb-	Mar-	Apr-	May-	Jun-
Days				19	19	19	19	19	19	20	20	20	20	20	20
Minimum	7	1	0	14	0	1	0	2	8	0	0	1	8	1	6
Average	143	155	84.72	86	82	69	79	70	78	59	54	55	61	73	61
Maximum	924	1008	787	321	230	236	251	449	188	269	149	266	168	263	190
				Jul-	Aug-	Sept-	Oct-	Nov-	Dec-	Jan-	Feb-	Mar-	Apr-	May-	Jun-

	Jul-	Aug-	Sept-	Oct-	Nov-	Dec-	Jan-	Feb-	Mar-	Apr-	May-	Jun-
	19	19	19	19	19	19	20	20	20	20	20	20
DA's Determined	46	36	28	40	50	29	23	40	39	30	32	40
Value of Determined DA's (in millions)	12.13	44.51	13.6	20.8	11.5	16.1	2.1	13.3	11.74	17.93	34.68	12.64



 $\textbf{Table 2:} \ \mathsf{No.} \ \mathsf{of} \ \mathsf{DA's} \ \mathsf{to} \ \mathsf{be} \ \mathsf{determined}.$

	Jul-	Aug-	Sept-	Oct-	Nov-	Dec-	Jan-	Feb-	Mar-	Apr-	May-	Jun-
	19	19	19	19	19	19	20	20	20	20	20	20
DA's lodged	36	32	38	42	47	38	29	28	35	41	34	44
DA's to be Determined	97	91	96	97	90	96	98	87	86	98	97	103
Value of DA's to be Determined (in millions)	89.93	52.8	53.6	59.5	57	68	67.7	57.4	44.1	49.2	27.4	39.9

REGISTER OF STATE ADMINISTRATIVE TRIBUNAL (SAT) APPEALS AS AT 8 JULY 2020

NO.	ADDRESS & SAT REVIEW NO.	DATE RECEIVED	APPLICANT	REVIEW MATTER & COMMENTS
1.	Nos. 120-122 Richmond Street, Leederville (CC 49 of 2018)	15 January 2017	Dorn	Review in relation to a Building Order to remove unauthorised buildings and structures associated with single house and subsequent review of delegated decision to refuse development application.
				The subject of this review is a Building Order issued by the City for the removal of unauthorised buildings and structures primarily comprised of outbuildings covering an aggregate area of approximately 540m² across both Nos. 120 and 122 Richmond St. The application for review of the Building Order and refusal of Development Application will be presented to a full hearing on 17 September 2019. Hearing vacated to go to a further mediation to allow applicant to provide more detailed and accurate plans, and to discuss building/planning issues. Applicant to provide plans by 1 November 2019 for review and mediation scheduled for 19 November 2019 on-site and then at the City of Vincent offices to determine how the matter will progress. Mediation rescheduled to 17 February 2020 to allow applicant additional time to prepare plans. Following mediation the applicant is preparing further plans, with these to be submitted to the City ahead of a further mediation scheduled for 2 April 2020. Mediation vacated and matter listed for Directions Hearing to be held on 1 May 2020. Matter listed to further Mediation on 8 June 2020. Following mediation SAT invited the City to reconsider its decision on or before 10 July 2020.
				Representation by: Kott Gunning Lawyers (Building Order)/Allerding and Associates (Development Application)
2.	Nos. 48 and 48A Egina Street, Mount Hawthorn (DR 168 of 2019) (DR 169 of 2019)	21 August 2019	Urbanista Town Planning/Lavan Legal	Application for review of Council decision to refuse the application for a Single House on 20 August 2019. 13 January 2020 SAT upheld Council's decision to refuse application.
	(2.1.130 01 2010)			Applicant subsequently submitted review of SAT decision pursuant to section 244 of the <i>Planning and Development Act 2005</i> on 11 February 2020. The City has submitted a response. A decision was scheduled to be delivered within 30 days. This date has now passed. The SAT has since advised that the decision will be delivered on or before 29 July 2020.
				Representation by: McLeods

Page 1 of 2

REGISTER OF STATE ADMINISTRATIVE TRIBUNAL (SAT) APPEALS AS AT 8 JULY 2020

NO.	ADDRESS & SAT REVIEW NO.	DATE RECEIVED	APPLICANT	REVIEW MATTER & COMMENTS
3.	No. 3 Bulwer Avenue, Perth (DR 202 of 2019)	2 September 2019	Justin Mortley	Application for review of decision to give a direction under Section 214 of the <i>Planning</i> and <i>Development Act 2005</i> (Reinstatement of Façade).
				Directions hearing held on 25 October 2019, matter listed for single Mediation only on 22 November 2019. SAT advised that a new development application would need to be lodged and determined for the appeal to be valid. The City is currently seeking legal advice to confirm if this is correct. The applicant is simultaneously liaising with the City to confirm how the written direction can be satisfied. The matter is scheduled for another Directions Hearing on 28 February 2020. Following this Directions Hearing, the matter was been listed for a further Mediation on 31 March 2020. Mediation vacated with a Directions Hearing listed for 22 May 2020. Further mediations held on 15 June 2020 and 7 July 2020. Mediation vacated for a Directions Hearing to be held on 14 August 2020.
4.	Nos. 29-47 Lindsay Street, Perth	3 February 2020	Urbis	Representation by: McLeods Application for review of JDAP decision to refuse application for Restaurant/Café, Small Bar and Car Park on 6 December 2019.
	(DR 4 of 2020)			Directions hearing held on 14 February 2020 and mediation held on 25 February 2020. Mediation then scheduled for 31 March 2020, which was vacated. It remains that the JDAP has been invited to reconsider its decision on or by 27 May 2020. Extension of time granted for the JDAP to reconsider its decision on or by 17 June 2020. Application approved by DAP at meeting on 17 June 2020. On 23 June 2020 the applicant confirmed that the application for review had been withdrawn. Completed .
				Representation by: JDAP
5.	No. 12 Newcastle Street, Perth (DR 73 of 2020)	14 April 2020	Thomson Geer	Application for review of Council decision to refuse application for Billboard signage on 17 March 2020.
	(City attended Directions Hearing on 15 May 2020. Mediation scheduled for 22 June 2020 vacated. Mediation held on 2 July 2020, with the SAT inviting the City to reconsider its decision on or before 15 September 2020.
				Representation by: McLeods
6.	No. 50 Barlee Street, Mount Hawthorn (DR 135 of 2020)	30 June 2020	Davor Nikolic	Application for review of Council decision to refuse application for Single House on 16 June 2020.
	,			Directions Hearing scheduled for 17 July 2020. Representation by: Administration

Page 2 of 2

METRO INNER-NORTH JOINT DEVELOPMENT ASSESSMENT PANEL (DAP) REGISTER OF APPLICATIONS RELATING TO THE CITY OF VINCENT AS AT 8 JULY 2020

No.	ADDRESS	APPLICANT	PROPOSAL	DATE APPLICATION RECEIVED	DAP MEETING DATE	DAP DECISION
1.	Nos. 29-47 Lindsay Street, Perth	Urbis	Form 1 – Section 31 Reconsideration Commercial Development	24 June 2019	17 June 2020	Application approved 17 June 2020 consistent with officer recommendation minutes available here/ .
2.	Nos. 160-166 Palmerston Street, Perth	Alan Stewart	Form 1 – Alterations and Additions to Existing Motel	15 April 2020	Not yet scheduled	Voting: carried unanimously. Currently under assessment. Responsible Authority Report due 14 July 2020.
3.	No. 612 Beaufort Street, Mount Lawley	Urbanista Planning	Form 2 – Amendment to Condition	30 April 2020	Not yet scheduled	Currently under assessment. Awaiting Responsible Authority Report due date.
4.	No. 333 Oxford Street, Leederville	Alijn Built Forms	Form 2 – Amendment to Condition	8 May 2020	Not yet scheduled	Currently under assessment. Responsible Authority Report due 29 July 2020.
5.	No. 742 Newcastle Street, Leederville	Urbis	Form 1 – Alterations and Additions to Hotel	3 June 2020	Not yet scheduled	Currently under assessment. Awaiting Responsible Authority Report due date.

Page 1 of 1

CITY OF VINCENT DESIGN REVIEW PANEL (DRP) REGISTER OF APPLICATIONS CONSIDERED BY DRP AS AT 8 JULY 2020

NO.	ADDRESS	APPLICANT	PROPOSAL	DRP MEETING	REASON FOR REFERRAL
				DATE	
1.	No. 373 Fitzgerald	Element Advisory	Mixed Use Development	17 June 2020	The proposal will likely benefit from the referral to the DRP in
	Street, North Perth				terms of the City's Built Form Local Planning Policy No. 7.1.1
					(LPP 7.1.1). No DA lodged
2.	No. 59 Galwey	Ian Collins Homes Pty	Grouped Dwellings (4)	17 June 2020	The proposal will likely benefit from the referral to the DRP in
	Street, Leederville	Ltd			terms of the City's Built Form Local Planning Policy No. 7.1.1
					(LPP 7.1.1). DA lodged.
3.	No. 122 Angove	Alan Woodward	Alfresco Addition in Road	17 June 2020	The proposal will likely benefit from the referral to the DRP in
	Street, North Perth		Reserve		terms of the City's Built Form Local Planning Policy No. 7.1.1
					(LPP 7.1.1). DA lodged.

Page 1 of 1



INFORMATION BULLETIN

TITLE:	Register of Petitions – Progress Report – July 2020	
DIRECTORATE:	Chief Executive Officer	

DETAILS:

Petitions received by the City of Vincent are read out at the Council Meeting and are referred to the appropriate Director for investigation and report. This normally takes 6-8 weeks and the purpose of this report is to keep the Council informed on the progress of the petitions which have been reported to the Council.

A status report is submitted to Council as an Information Bulletin item on a monthly basis.

The following petitions still require action or are in the process of being actioned.

Key Ind	Key Index:				
CEO:	Chief Executive Officer				
EDCBS:	Executive Director Community & Business Services				
EDIE:	Executive Director Infrastructure & Environment				
EDSD:	Executive Director Strategy & Development				

Date Rcd	Subject	Action Officer	Action Taken				
Council M	Council Meeting – 7 April 2020						
17/03/20	Petition, along with 694 signatures, requesting that Council 'Bring Back the Friends of ANZAC Cottage Inc.' to ANZAC Cottage, Kalgoorlie Street, Mount Hawthorn. This means reinstituting community engagements for the historical house, including monthly open days, wartime commemorations and educational visits for schools and social groups.	EDCBS	Completed. Report to presented to Council Briefing 9 June 2020 and Council Meeting 16 June 2020. Given VVAAWA's current lease, the petition was noted and the petitioners were notified of the outcome that the City was unable to cancel VVAAWA's lease.				

[TRIM ID: D18/35574] Page 1 of 1



INFORMATION BULLETIN

TITLE:	Register of Notices of Motion – Progress Report – July 2020		
DIRECTORATE:	Chief Executive Officer		

DETAILS:

A status report is submitted to Council as an Information Bulletin item on a monthly basis.

The following Notices of Motion still require action or are in the process of being actioned.

Ke	y In	ıdex	

CEO: Office of the CEO

EDCBS: Executive Director Community & Business Services
EDIE: Executive Director Infrastructure & Environment
EDSP: Executive Director Strategy & Development

Details	Action Officer	Comment
12 November 2019 – Submitted by Cr Fotakis		
Review of Local Government Property Local Law 20 August 2019 – Submitted by Cr Loden	CEO	The review currently being undertaken by Administration will incorporate the requests of Cr Fotakis. The draft new Local Government Property Local Law and Election Signs Policy will be presented to Council at the 28 July Council Meeting for approval to advertise.
Asbestos Awareness	EDSP	Notice of Motion requests noted and will be considered as part of the development of the Public Health Plan. The City participated in Asbestos Awareness Week in November 2019. Draft PHP presented to July August 2020 OMC.

[TRIM ID: D17/43059] Page 1 of 1



INFORMATION BULLETIN

TITLE:	Register of Reports to be Actioned – Progress Report – July 2020			
DIRECTORATE:	Chief Executive Officer			

DETAILS:

A status report is submitted to Council as an Information Bulletin item on a monthly basis.

The following reports still require action or are in the process of being actioned.

Key Index:

CEO: Office of the CEO
EDCBS: Executive Director Community & Business Services
EDSD: Executive Director Strategy & Development
EDIE: Executive Director Infrastructure & Environment

Item	Report Details	Action Officer	Comments	Due Date / Timeframe for Completion / Completed
Coun	cil Meeting – 16 June 2020			
9.4	Outcomes of Advertising Amendment No. 2 to Local Planning Policy No. 7.1.1 – Built Form; Appendix No. 16 Design Guidelines for Perth; and Appendix No. 18 – Design Guidelines for William Street	EDSD	The Built Form Policy will be published in July 2020. The provisions that require the approval of the WAPC will be forwarded in July 2020.	Policy to be published and forwarded in July 2020.
11.5	Differential Rating Strategy 2020/21	EDCBS	Differential Rating has been advertised. Feedback period closes 17 July. The item will then be included in the Budget Adoption at OMC 28 July 2020	31 July 2020.
12.1	Annual Review of Council Delegations and proposed amendments to the Execution of Documents Policy	CEO	Public notice of proposed amendments to the Execution of Documents Policy to be provided in late June. Outcomes of public notice to be provided to Council at 18 August Meeting.	18 August 2020 Council Meeting.
Coun	cil Meeting – 19 May 2020			
9.1	Amendment No. 6 to Local Planning Scheme No. 2 and Amendment No. 1 to Local Planning Policy No. 7.4.5 - Temporary Accommodation	EDSD	Administration has forwarded Amendment No. 6 to Local Planning Scheme No. 2 to the Environmental Protection Authority for comment. The City has been notified that the EPA has no comment so the Scheme and Policy will now be advertised in accordance with Council's resolution.	Advertising to be completed by end of August 2020.
12.2	Nomination of Elected Members for the vacant local government position on the Central Perth Land Redevelopment Committee	CEO	Administration will notify the Minister of the City's two nominees by 1 June 2020.	Completed. 1 June 2020.
12.3	Grant of access easement over the City's Right of Way (Lot 303) for the benefit of Lot 49 (No.33) Scarborough Beach Road, North Perth and transfer of Lots 303 & 304 on Deposited Plan 28000 to the Crown	CEO	Administration has commenced the land transfer process. This is expected to be completed by December 2020. The easement has been finalised.	December 2020.
12.4	Lease of 246 Vincent Street, Leederville to the Minister for Works - Department of Local Government, Sport and Cultural Industries - Amendment to Incentive condition	CEO	Lease has been finalised and with Department of Works for signing.	End of June 2020. July 2020.

Page 1 of 7

Item	Report Details	Action Officer	Comments	Due Date / Timeframe for Completion / Completed
12.5	Update on the City's Advisory Groups - seeking nominations for community representatives	CEO	The Expressions of Interest (EOI) for new advisory group members closed on 29 June 2020. Recommendations for new community members will be provided to the 28 July 2020 Council Meeting.	28 July 2020.
Cound	cil Meeting – 7 April 2020			
12.3	Sale of miscellaneous portions of City Freehold Land	CEO	Sale of 150 Charles Street, West Perth and 202 Vincent Street, North Perth is being advertised. Administration finalising community consultation plan in respect to Brentham St and Monmouth St Lots. Administration liaising with adjacent owners regarding Barlee St car park lot.	Community consultation plan to be finalised by mid- June 2020. December 2020.
12.4	Review of Guidelines for Electronic Council Proceedings	CEO	Policy 4.2.3 – 'Council Briefings, Meetings & Forums – Format, Procedure and Maximum Duration' has been updated to reference eMeetings and will be presented to Council at the 28 July 2020 meeting for advertising.	28 July 2020
Counc	cil Meeting – 17 March 2020			
9.6	Community Sporting and Recreation Facilities Fund Small Grants Application - Leederville Tennis Club	EDSD	Application forwarded to DLGSCI on 23 March 2020. Administration has included the required budget in the draft 2020/21 budget for consideration. The City has been notified that the grant application has been approved.	Completed. 30 June 2020.
11.6	Draft City Property Management Framework and new Property Management Policy	CEO EDCBS	The draft City Property Management Framework has been advertised for consultation which concluded on 29 May 2020. Administration is currently rewording the PMF and adding specific maintenance responsibilities to the document. This will be presented to Council Workshop on 4 August.	OMC 16 June 2020. OMC 18 August 2020.
12.1	Consideration of Submissions on Proposal to lease Beatty Park Café	CEO	Lease commencement date is being renegotiated due to re- opening of Beatty Park Leisure Centre – currently proposed at 1 September 2020.	Late 2020. November 2020.
12.4	Advertising of Development of City Owned and Managed Land Policy	CEO	Public notice provided and submissions considered May 2020. Updated policy to be presented to Council for further advertisement at 28 July 2020 meeting.	28 July 2020.
12.6	Reimbursing the external members of the City's Audit Committee	CEO	Administration to present a report to Council prior to inviting expressions of interest for new external Audit Committee members in September 2021.	No later than July 2021.
12.7	Lease of 4 View Street, North Perth – Pride WA Inc.	CEO	Draft lease currently being prepared, proposed commencement date 1 August 2020.	July 2020. August 2020.

Page 2 of 7

Item	Report Details	Action Officer	Comments	Due Date / Timeframe for Completion / Completed
12.8	Amendments to City's Risk Management Policy and Approval of Risk Appetite and Tolerance Statements	CEO	Public notice of policy will be provided in March / April. Submissions will be presented to Council following close of Public Notice.	Completed. 16 June 2020. Updated Policy on website.
12.9	Recording Public Question Time and Deputations – Amendments to City's Policy 4.2.4 – 'Council Meetings – Recording and Web Streaming'	CEO	Public Notice of policy is being provided from mid April to mid May. Submissions will be presented to Council following close of public notice.	Completed. 16 June 2020. Updated Policy on website.
12.10	Elected Members Continuing Professional Development Policy	CEO	Public notice of policy is being provided from mid April to mid May. Submissions will be presented to Council following close of public notice.	Completed. 16 June 2020. Updated Policy on website.
12.14	Lease of community building at Woodville Reserve, 10 Farmer Street, North Perth – Ethnic Community Council of WA Inc.	CEO EDCBS	Report presented to Council Workshop on 23 June 2020 advising that Community Partners had reviewed the previous report and held discussions with the three parties interested in the lease, being Ethnic Communities Council, Transition Town Vincent and Whadjuk Northside. It was recommended that the lease be offered to Whadjuk Northside. Whadjuk Northside are currently reviewing the terms and conditions with a report to be presented to Council at Council Briefing on 11 August 2020.	Late 2020. 30 September 2020.
12.15	Lease of 245 Vincent Street, Leederville to Town Team Movement	CEO	Lease signed.	30 June 2020. Completed. June 2020.
Cound	cil Meeting – 11 February 2020			
9.5	Amendment No. 4 to Local Planning Policy No. 7.5.15 - Character Retention Areas and Heritage Areas to include Guidelines for The Boulevarde, Kalgoorlie Street and Buxton Street	EDSD	The draft amendment will be advertised and a report will be presented to Council on the results of advertising.	The revised draft Policy will be presented to Council for consideration in 2020.
11.7	Vincent Men's Shed License for Storage Containers - 10 Farmer Street, Woodville Reserve	EDCBS	The licence has been signed by the Vincent Men's Shed and the City. Confirmation is currently being sought for the Development Application.	30 June 2020. 31 July 2020.
12.2	Acquisition of Private Rights of Way - Lots 350 - 357 on Plan 2503, bounded by Scarborough Beach Road, Green, Fairfield and Matlock Streets, Mount Hawthorn as Crown Land, and vesting in the City as Public Rights of Way	CEO	Preparing public and utility provider notification documents, with public notice to be provided from end June 2020. Request will be made to Minister for Lands in August 2020.	Minister for Lands estimated to make a decision by December 2020 February 2021.
17.1	Amendment to Licence – 152 Joel Terrace, East Perth	CEO	Licence being finalised for signing. Amendment to Management Order lodged with Landgate for registration.	June 2020 . July 2020.
Specia	al Council Meeting – 28 January 2020			
5.1	Haynes Street Reserve Development Plan – No. 15 Haynes Street, Nos. 25 and 31 Sydney Street, North Perth	EDSD	The Endorsed Development Plan was approved by the Attorney General on 3 March 2020. The Development Plan is being advertised for public comment between 15 June 2020 and 13 July 2020 in accordance with Council's resolution and a report will be	A report will be presented to Council on the results of the consultation during 2020.

Page 3 of 7

Item	Report Details	Action Officer	Comments	Due Date / Timeframe for Completion / Completed
			presented to Council on the results of the consultation.	
Counc	cil Meeting – 10 December 2019		,	
10.3	City Homelessness Framework Committee Action Plan Update	EDIE	Administration will provide a further update report within the next six months.	Update due June July/August 2020.
12.5	Acquisition of the right of way known as Lot 305, bounded by Charles, Walcott and Hilda Streets, North Perth as Crown land, and vesting in the City as a public right of way	CEO	Department of Planning, Lands and Heritage considering the request.	Minister for Lands estimated to make a decision by October 2020.
Counc	cil Meeting – 12 November 2019			
10.1	Use of Weld Square to Deliver Free Meal Service to People Who Are Experiencing Homelessness	EDIE	Administration will provide a further update report within the next six months.	Report due back to Council June July/August 2020.
Coun	cil Meeting – 15 October 2019			
9.1	No. 51 (Lot: 192; D/P: 56091) Albert Street, North Perth – Proposed Alterations and Additions to the Club Premises and Change of Use from Club Premises to Club Premises and Child Care Premises and Licence for Use of Car Park at No. 160 Albert Street, North Perth	CEO	Car parking licence has been drafted and sent to applicant for review. Waiting on start date of childcare centre to be determined, as that will be commencement date of licence.	Waiting on applicant.
12.2	Dedication of lots 889 and 890 as road – Corner Fitzgerald and Bulwer Streets, Perth and write-off of outstanding rates debt	CEO	Request made to Minister for Lands in March 2020.	Minister for Lands estimated to make a decision by October 2020.
12.3	Grant of section 91 licence to the City of Vincent – Summers Street Carpark and access road	CEO	Licence signed and executed. Approval received from Department of Biodiversity, Conservation and Attractions. Letter of consent received from Department of Planning, Lands and Heritage.	Licence expected to be finalised by May 2020. Completed. 7 July 2020.
Counc	cil Meeting – 17 September 2019		,	
12.1	Consideration of Submissions on Acquisition of Luce Lane, North Perth	CEO	Acquisition completed.	Completed. June 2020.
Cound	cil Meeting – 23 July 2019			
9.8	Beaufort Street Change of Use Exemption and Amendment to Policy No. 7.5.1 - Minor Nature Development	EDSD	The trial has been implemented along with a number of additional exemptions implemented through the State Government in response to the COVID-19 pandemic. The draft Policy will be reviewed in the context of the current situation and will be advertised and presented back to Council for consideration.	The revised draft Policy will be presented to Council for consideration in the 2019/20 financial year.
9.9	Outcomes of Advertising Amendment 1 to Local Planning Policy No. 7.1.1 - Built Form; effect of Design WA; and Initiation of Amendment 2 to Local Planning Policy No. 7.1.1 - Built Form	EDSD	Public Consultation on the draft Policy occurred from 16 October to the 22 November 2019. All submissions have been reviewed and the revised draft Policy was presented to Council on 16 June 2020.	Completed. 16 June 2020.
Cound	cil Meeting – 25 June 2019			
10.1	Waste Strategy Project 2 - Bulk Hard Waste (Junk) Service Options Appraisal	EDIE	Implementing Council's decision with further reports being	Council Workshop May 2020 provided an update on progress (including

Page 4 of 7

Item	Report Details	Action Officer	Comments	Due Date / Timeframe for Completion / Completed
			prepared and presented at Council Workshop May 2020.	Community Engagement Panel findings and proposed community consultation). Report being prepared for OMC July 2020.
10.3	North Perth Precinct Traffic Study	EDIE	Public consultation to be undertaken on proposed traffic calming measures, with a further report to Council.	Project deferred to 20/21 as part of the emergency budget deliberations, to be reviewed in July 2020.
11.6	City Homelessness Framework Committee – Draft Action Plan	EDIE	Trial of the accreditation process for service providers has been delayed and is expected to commence on 1 October in order to coincide with the commencement of the trial in the City of Perth.	Progress report due June August 2020.
Counc	il Meeting – 28 May 2019			
9.3	Review of Policy No. 3.8.12 – Mobile Food Vendor	EDSD	Administration will arrange advertising before presenting submissions and final amendment to Council for determination.	Public consultation on the draft Policy will be undertaken and a report will be presented to Council on the results of the consultation. Anticipated completion September 2020.
11.3	Land exchange and reclassification of land (amendment no. 4 to Local Planning Scheme No. 2) - portion of lot 75 Brentham Street (Brentham Street Reserve) for portion of lot 100 (no. 20) and Lot 37 (no. 26) Brentham Street (Aranmore Catholic Primary School) - consideration of submissions and conditional contract of sale	CEO	The subdivision conditions were satisfied in February 2020. The scheme amendment was approved in February 2020. The building on lot 37 (music house) was demolished in early February 2020. The transfer of land is scheduled to occur in late March 2020, and the fences will be realigned within two weeks of the transfer. Lot 37 will be eco-zone landscaped following the transfer.	30 June 2020. August 2020.
Counc	il Meeting – 30 April 2019		-	
11.4	Transfer and dedication of lots as road - Charles Street, North Perth	CEO	Main Roads to organise State Solicitors Office to prepare transfer documents. Acquisition of Lot 66 on hold due to adverse possession claim.	Awaiting documents from Department of Lands and Main Roads, expected completion by December 2020. Anticipated September 2020. Resolution of adverse possession claim waiting on Landgate decision.
Counc	il Meeting – 2 April 2019			
11.4	Amendments to the Trading in Public Places Local Law 2008 and Local Government Property Local Law 2008	CEO	Local Government Property Local Laws and new Election Signs Policy report to Council 28 July 2020 for approval to advertise.	28 July 2020.
Counc	cil Meeting – 5 March 2019			
10.1	Business Case for the Adoption of a Three Bin Food Organic/Garden Organics System	EDIE	Discussion undertaken as part of the Budget process at the 25 February 2020 Council Workshop. Further report being prepared in relation to further information in regard to implementation of FOGO financial modelling.	Further report to be presented into 2021 due to postponement of rollout to October 2021 due to COVID-19.

Page 5 of 7

Item	Report Details	Action Officer	Comments	Due Date / Timeframe for Completion / Completed
Counc	cil Meeting – 4 April 2018		,	,
11.1	Lease of Leederville Oval by East Perth Football Club (EPFC) Inc. & Subiaco Football Club Inc. (SFC) - Request for waiver and write-off of fees and variation of leases	CEO	Financial assistance granted to clubs in June 2020. EPFC agreed to pay outstanding arrears from 2015/2016.	Juno 2020. July 2020.
Cound	cil Meeting – 27 June 2017			
9.5	Submission to WALGA – Third Party Appeal Rights in Planning	EDSD	Administration has forwarded the submission to WALGA. The Minister for Planning and the Attorney General were not advised of Council's position in relation to Third Party Appeal Rights.	Administration is preparing advice to the Minister for Planning and the Attorney General on WALGA's revised preferred model for Third Party Appeal Rights. This is scheduled to be sent in 2020.
12.1	No. 34 (Lot 1) Cheriton Street, Perth – Progress Report No. 8	CEO	City is discussing tenure options and the feasibility of the community garden on this site with the Norwood Neighbourhood Association. An update will be provided to Council following the site meeting in March 2020.	30 June 2020. September 2020.
Counc	cil Meeting – 30 May 2017			
12.5	Perth Parking Levy	EDIE	Awaiting outcomes of the Perth CBD Transport Plan and specific recommendations regarding the Perth Parking Levy.	Update scheduled to be provided in December 2020.
Counc	cil Meeting – 7 March 2017			
9.3.5	Review of City of Vincent Local Laws under Section 3.16 of the Local Government Act 1995 (SC2688)	EDSD	The Health Local Law is being reviewed. Presentation to Council made at Council Workshop held on 20 November 2018. Further presentation to Council Workshop on 25 February 2020. Anticipated completion June 2020.	June 2020. Delay due to COVID-19 response. Working on combined Animal Local Law and Health Local Law. Anticipated completion September 2020.
Counc	cil Meeting – 18 October 2016			
9.2.1	Proposed Safety Improvement at the Intersection of Walcott and Beaufort Streets, Mount Lawley (SC686, SC986)	EDIE	The trial has been extended indefinitely at the recommendation of Main Roads, in consultation with the Cities of Vincent and Stirling. It is anticipated that a review will be conducted in 2020.	Scheduled to go to Council in June 2020. Completed. OMC 16 June 2020 (Item 10.1).
Counc	cil Meeting – 27 October 2015			
9.3.6	Portion of No. 10 (Lot 2545) Farmer Street, North Perth – Approval of a Sub- lease to Vincent Men's Shed (Inc.) (SC351/SC2087)	CEO	To be addressed through the Draft City Property Management Framework proposed to go to OMC 18 August 2020.	30 June 2020. 30 September 2020.
Counc	cil Meeting – 18 November 2014			
9.1.4	Car Parking Strategy Implementation – Progress Report No. 1 (PRO0084/SC1345)	EDSD / EDIE	The option of having parking benefit districts will be reviewed as part of the review of the Car Parking Strategy and preparation of an Integrated Transport Plan. The City has a policy to guide the issuing of parking permits and has the ability to issue commercial parking permits. Administration issues permits in accordance with this policy.	The draft Integrated Transport Plan will be presented to Council for consideration in the 2019/20 financial year where the option of parking benefit districts will be considered and resolved.

Page 6 of 7

Item	Report Details	Action Officer	Comments	Due Date / Timeframe for Completion / Completed
			The City takes an approach to parking restrictions where we receive complaints, conduct parking occupancy surveys and report to Council on the results of these surveys. The replacement of the CALE ticket machines throughout the City is complete. Paid parking on William Street was approved by Council on 25 July 2017 (Item 10.2), ticket machines have been modified and signs installed 22 August 2017.	
Counc	cil Meeting – 7 October 2014			
9.3.2	Lease for North Perth Tennis Club – Lease of Premises at Woodville Reserve, 10 Farmer Street, North Perth (SC351/SC621)	CEO	The Woodville Reserve Master Plan is scheduled to commence in the FY 2020/21 and is anticipated that it will be completed by 30 June 2021. The master plan will consider the best use of this site in terms of future community needs, financial sustainability and multiple and shared use of facilities. The North Perth Tennis Club facility and tennis courts will be considered as part of this planning process.	30 June 2020. 30 June 2021.
Counc	cil Meeting – 23 September 2014			
9.3.6	Lease for Leederville Tennis Club – Lease of premises at 150 Richmond Street, Leederville (SC351 & PR25077)	CEO	Subject to the City's Property Management Framework.	30 June 2020. 30 September 2020.
Counc	cil Meeting – 27 May 2014			
9.3.4	East Perth Football Club and Subiaco Football Club Lease additional space at Medibank Stadium	CEO	Further discussions ongoing as part of broader discussions with Football Clubs.	Management Committee meeting postponed due to COVID-19. Will be rescheduled by June 2020. September 2020.

Page 7 of 7

ITEMS WITH DISCUSSION

10.1 WASTE STRATEGY PROJECT 2 - BULK HARD WASTE OPTIONS APPRAISAL - PROGRESS REPORT

Attachments: 1. Community Engagement Outcomes Report (Talis Consultants) 🗓 🖺

2. Public Engagement and Communications Strategy J.

RECOMMENDATION:

That Council:

- 1. NOTES the refined options presented for future hard waste (junk) services;
- 2. NOTES the feedback from the Community Engagement Panel held on 7th March 2020; and
- 3. APPROVES the proposed Public Engagement and Communications Strategy.

COUNCIL DECISION ITEM 10.1

Moved: Cr Topelberg, Seconded: Cr Gontaszewski

That the recommendation be adopted.

CARRIED UNANIMOUSLY (8-0)

For: Mayor Cole, Cr Gontaszewski, Cr Castle, Cr Fotakis, Cr Hallett, Cr Loden, Cr Topelberg and Cr

Smith

Against: Nil

(Cr Wallace was on approved leave of absence for the Meeting.)



Community Engagement Outcomes Report

Bulk Hard Waste Verge Collection Options 2020



Prepared for City of Vincent

May 2020

Project Number: TW18054





DOCUMENT CONTROL

Version	Description	Date	Author	Reviewer
0a	Internal Review	12/03/20	JW	JO
1a	Released to Client	17/03/20	JO	CLIENT
1b	Released to client	14/05/20	JO	CLIENT

Approval for Release

Name	Position	File Reference
Janelle Osenton	Principal Waste	TW18054 - Community Engagement
Juneae Osemon	Consultant	Outcomes Report.1a

Signature



Copyright of this document or any part of this document remains with Talis Consultants Pty Ltd and cannot be used, transferred or reproduced in any manner or form without prior written consent from Talis Consultants Pty Ltd.

TW18054 - Community Engagement Outcomes Report.1b

May 2020 | Page i





Table of Contents

1	Summary and Recommendation	. 1
2	Introduction	. 1
3	Background	. 1
4	Workshop participants	. 2
5	Workshop structure and summary of discussion	. 2
6	Survey Questions	. 3

Tables

Table 3-1: Question 1 Response

Table 3-2: Question 2 Response

Table 3-3: Question 3 Response

Table 3-4: Question 4 Response

Table 3-5: Question 5 Response

Table 3-6: Most preferred option

Table 3-7: Second preferred option

Table 3-8: Third preferred option

Table 3-9: Fourth preferred option

Table 3-10: Fifth preferred option

Table 3-11: Least preferred option

Table 3-12: Respondents comments

TW18054 - Community Engagement Outcomes Report.1b

May 2020 | Page ii





Figures

Figure 3-1: Question 1 Response

Figure 3-2: Question 2 Response

Figure 3-3: Question 3 Response

Figure 3-4: Question 4 Response

Figure 3-5: Question 5 Response

Figure 3-6: Most preferred option

Appendices

Appendix A: Survey questionnaire

TW18054 - Community Engagement Outcomes Report.1b

May 2020 | Page iii





1 Summary and Recommendation

Residents from the City of Vincent's Community Engagement Panel were invited to participate in a bulk hard waste verge collection options workshop on Saturday, 7 March 2020. Thirteen residents attended. Feedback was sought through small group discussions and individual participant surveys.

Three breakout groups provided feedback and reached broad consensus that the City should adopt an on-request uncontained bulk waste collection service, with a limited volume of 2m³ per collection. Participants wanted the costs for the service included within the City's annual rates, rather than a user pays service. This was reflected as the preferred option in the individual survey responses as well.

Respondents also indicated that they would like a second on request collection to be available at cost (charged) to the resident.

2 Introduction

Residents from the City of Vincent Community Engagement Panel were invited to participate in a bulk hard verge waste collection options workshop on Saturday, 7 March 2020.

The workshop provided an opportunity to obtain feedback on City of Vincent's (City) existing bulk waste verge collection service, and alternative models proposed, to be able to enhance the City's decision-making process. Feedback was sought through small group discussions and a written survey for each participant.

The responses to the survey have been used to identify the group and individual preferred options to the proposed changes to the bulk waste collection service.

A total of 13 residents participated in the workshop on the day. Most were members of the City's Community Engagement Panel, five were guests of the panel. All had used and were familiar with the City's bulk waste collection service.

3 Background

In September 2018 Talis provided a 'Bulk Waste Option Considerations – Brief Report' to the City. At the City's April 2019 Council Meeting the elected members requested a more detailed report outlining alternative options for bulk waste management and collection including financial modelling. In November 2019 Talis developed the Bulk Waste Options Considerations – Detailed Options Report which outlined a range of collection options and implementation considerations including policy and contractual recommendations. Council officers identified 6 preferred models within the Detailed Options Report which were the focus of the consultation session:

- 1) Scheduled limit time material presented;
- 2) Scheduled limit volume and time material is presented;
- 3) On request skip bin charged;
- 4) On request skip bin no charge;
- 5) On request uncontained, 2m3, charged; and

TW18054 - Community Engagement Outcomes Report.1b

May 2020 | Page 1





6) On request – uncontained, 2m3, no charge.

4 Workshop participants

The City sent an email via MailChimp to their Community Engagement Panel inviting them to take part in the community workshop to discuss the future of the bulk hard waste verge collection services. A total of 30 community members registered for the event, including one group of 10 which did not attend. Eight members of the Community Engagement Panel attended, five bought a guest with them, totalling 13 workshop participants. Refer below photo.



5 Workshop structure and summary of discussion

Talis delivered a 45 minute presentation outlining the existing bulk verge service; reasons for considering alternatives; and a description, the advantages and disadvantages of each option.

Following the presentation there was general discussion around the indicative costs for each of the options.

The majority of respondents felt there would be benefit in also considering the option of no bulk verge hard waste service if the City is moving towards zero waste. This option was considered in the *Brief Report* (2018) but was ruled out by elected members.

A small group breakout session was conducted focusing on the following key discussion areas:

- Scheduled or on-request service?
- Limited volume:
 - None:
 - 2m3;
 - 3m3; or
 - Limit by number of items.
- Skip bins or uncontained?
- On request service user pays when booking or included in rates?
- Number of collections per year?

TW18054 - Community Engagement Outcomes Report.1b

May 2020 | Page 2



Community Engagement Outcomes Report Bulk Hard Waste Verge Collection Options 2020 City of Vincent



The three breakout groups provided feedback and reached broad consensus that the City should adopt an on-request bulk waste collection service, with a limited volume of 2m³ per collection, uncontained service, for which the costs should be included within the City's annual rates.

Respondents also indicated that they would like a second on request collection to be available at cost (charged) to the resident.

The group also agreed that ceasing the bulk waste collection service would disadvantage many residents who did not have access to trailers or could afford to pay to have bulk waste removed and therefore it may result in an increase in illegal dumping.

One resident asked whether other service options had been considered for example encouraging reuse, online markets such as Facebook/buy nothing pages, garage sales etc. Talis indicated that these had been considered and are currently being encouraged by the City as complimentary measures to the bulk hard waste verge collection service.

6 Survey Questions

To ensure all participants could provide their own independent feedback following the presentation and small group discussion session respondents were provided with a written survey to complete, refer Appendix A. All respondents completed and returned the survey and the outcomes are provided, as follows. Below is a photo of a group completing the individual survey.



TW18054 - Community Engagement Outcomes Report.1b

May 2020 | Page 3





QUESTION 1: Do you think the City should continue with a scheduled service or adopt an on-request service.

Respondents were asked to indicate if they would like to have a scheduled or un-scheduled bulk waste collection service. The majority of respondents indicated that they would like an un-scheduled service. This data is shown in the table and chart below.

Table 6-1: Question 1 Response

Option	Respondent	Percentage
Scheduled	2	15%
On Request	11	85%
TOTAL	13	100%

Scheduled v Un-scheduled Service 85% 15% Corrections Corrections

Figure 6-1: Question 1 Response

TW18054 - Community Engagement Outcomes Report.1b

May 2020 | Page 4





QUESTION 2: Should there be a limited volume permitted per collection? If yes what should be the limit?

Respondents were asked if there should be a volume limit on the amount of waste that could be put to the verge for collection. The options presented for selection included:

- a. None
- b. 2m³
- c. 3m³
- d. Limit by number of items
- e. If limited by number of items how many items should be permitted _____

Just over one third of respondents indicated that they would support a 2m³ limit, while the remainder of respondents were evenly divided between keeping no limits and supporting the 3m³ limit. No respondents chose the option to limit the number of items. This data is shown below.

Table 6-2: Question 2 Response

Option	Respondent	Percentage
None	4	31%
2m ³	5	38%
3m³	4	31%
Limit by number of items	0	0%
TOTAL	13	100%

Volume Limits

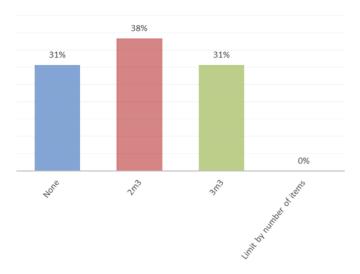


Figure 6-2: Question 2 Response

TW18054 - Community Engagement Outcomes Report.1b

May 2020 | Page 5





QUESTION 3: Should the collections be in skip bins or uncontained.

Respondents were asked if the City should introduce the use of skip bins. Respondents unanimously agreed that the service should remain uncontained. Some respondents indicated they would not have space for a skip bin at their property. This data is shown in the table and chart below.

Table 6-3: Question 3 Response

Option	Respondent	Percentage
Skip Bins	0	0%
Uncontained	13	100%
TOTAL	13	100%

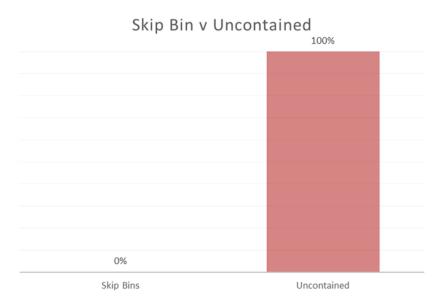


Figure 6-3: Question 3 Response

TW18054 - Community Engagement Outcomes Report.1b

May 2020 | Page 6





QUESTION 4: Should the service be user pays or included in rates.

Respondents were asked if the bulk waste collection service should become a user pay system or if it should be included within the annual rates notice. One participant did not provide a response and only one participant chose user pays. The majority of respondents indicated that they would want to see costs included in rates. This data is shown in the table and chart below.

Table 6-4: Question 4 Response

Option	Respondent	Percent
User pays	1	8%
Included in rates	11	92%
TOTAL	12	100%

User Pays v In Rates 92% 8% User pays Included in rates

Figure 6-4: Question 4 Response

TW18054 - Community Engagement Outcomes Report.1b

May 2020 | Page 7





QUESTION 5: How many collections should be permitted per household per year.

Respondents were asked how many bulk waste collections the City should provide each year. The options presented for selection included:

- a. 1;
- b. 2;
- c. 1 with any additional collections charged at the nominated rate;
- d. 2 with any additional collections charged at the nominated rate; and
- e. Unlimited if charged to the household at the nominated rate.

The majority of respondents indicated that they would like 2 collections, followed by 1 collection within rates and additional collections charged. This data is shown in the table and chart below.

Table 6-5: Question 5 Response

Option	Respondents	Percent
1	2	15%
2	5	38%
1 with any additional collections charged at the nominated rate	4	31%
2 with any additional collections charged at the nominated rate	2	15%
Unlimited if charged to the household at the nominated rate	0	0%
TOTAL	13	100%

How many collections /household/year

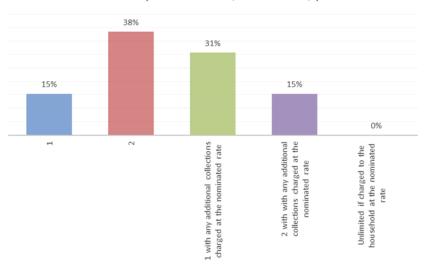


Figure 6-5: Question 5 Response

TW18054 - Community Engagement Outcomes Report.1b

May 2020 | Page 8





QUESTION 6: Please rank your preferred option 1-6 below (with 1 being preferred):

Respondents were asked to rank 6 collection options in order of 1 being the preferred option; the options included the following:

- 1) Scheduled limit time material presented;
- 2) Scheduled limit volume and time material is presented;
- 3) On request skip bin charged;
- 4) On request skip bin no charge;
- 5) On request uncontained, 2m3, charged; and
- 6) On request uncontained, 2m3, no charge.

Not all respondents fully completed the rankings. 2 respondents indicated that they preferred the current service and subsequently chose option 1 as their only preference.

The majority of respondents indicated that their preference would be Option 6, an uncontained service which is limited to a volume of 2m³ with charges kept within annual rates, while their least preferred option would be an on request, contained (skip bin) under a user pays system.

The ranked data for option 1 to option 6 is shown in the following tables and charts.

TW18054 - Community Engagement Outcomes Report.1b

May 2020 | Page 9





Table 6-6: Most preferred option

#1 Ranked Option – Most Preferred	Respondent	Percent
1) Scheduled –limit time material presented	3	23%
2) Scheduled - limit volume and time material is presented	0	0%
3) On request skip bin – charged	0	0%
4) On request skip bin – no charge	0	0%
5) On request – uncontained, 2m³, charged	0	0%
6) On request – uncontained, 2m³, no charge	10	77%
TOTAL	13	100%

#1 Ranked Option - Most Preferred

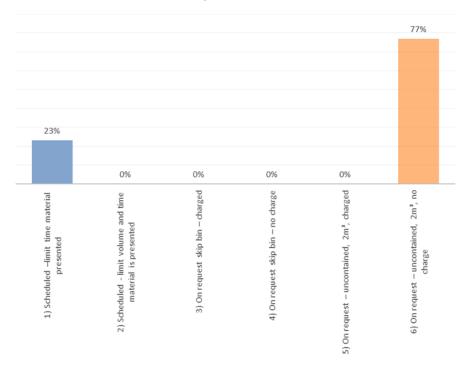


Figure 6-6: Most preferred option

TW18054 - Community Engagement Outcomes Report.1b

May 2020 | Page 10





Table 6-7: Second preferred option

#2 Ranked Option	Respondent	Percent
1) Scheduled –limit time material presented	2	18%
2) Scheduled - limit volume and time material is presented	1	9%
3) On request skip bin – charged	0	0%
4) On request skip bin – no charge	5	45%
5) On request – uncontained, 2m³, charged	3	27%
6) On request – uncontained, 2m³, no charge	0	0%
TOTAL	11	100%

Table 6-8: Third preferred option

#3 Ranked Option	Respondent	Percent
1) Scheduled –limit time material presented	0	0%
2) Scheduled - limit volume and time material is presented	8	73%
3) On request skip bin – charged	0	0%
4) On request skip bin – no charge	2	18%
5) On request – uncontained, 2m³, charged	0	0%
6) On request – uncontained, 2m³, no charge	1	9%
TOTAL	11	100%

Table 6-9: Fourth preferred option

#4 Ranked Option	Respondent	Percent
1) Scheduled –limit time material presented	6	55%
2) Scheduled - limit volume and time material is presented	1	9%
3) On request skip bin – charged	2	18%
4) On request skip bin – no charge	1	9%
5) On request – uncontained, 2m³, charged	1	9%
6) On request – uncontained, 2m³, no charge	0	0%
TOTAL	11	100%

TW18054 - Community Engagement Outcomes Report.1b

May 2020 | Page 11





Table 6-10: Fifth preferred option

#5 Ranked Option	Respondent	Percent
1) Scheduled –limit time material presented	0	0%
2) Scheduled - limit volume and time material is presented	1	9%
3) On request skip bin – charged	1	9%
4) On request skip bin – no charge	3	27%
5) On request – uncontained, 2m³, charged	6	55%
6) On request – uncontained, 2m³, no charge	0	0%
TOTAL	11	100%

Table 6-11: Least preferred option

#6 Ranked Option	Respondent	Percent	
1) Scheduled –limit time material presented	2	18%	
2) Scheduled - limit volume and time material is presented	0	0%	
3) On request skip bin – charged	8	73%	
4) On request skip bin – no charge	0	0%	
5) On request – uncontained, 2m³, charged	1	9%	
6) On request – uncontained, 2m³, no charge	0	0%	
TOTAL	11	100%	

TW18054 - Community Engagement Outcomes Report.1b

May 2020 | Page 12



Community Engagement Outcomes Report Bulk Hard Waste Verge Collection Options 2020 City of Vincent



COMMENTS: Respondents were also asked to provide comments on the proposed changes, below are the responses.

Table 6-12: Respondents comments

Verbatim responses

There definitely needs to be a higher frequency of verge collection in our City of Vincent i.e. at least 2 or more rather than just the scheduled 1 at present

Vincent needs to be competitive with Belmont/Bayswater. Belmont- 3x on demand $3m^3$. Bayswater 4x on demand $3m^3$

All part of broader solutions? Multi-pronged approach.

Charge landlord not tenant

I think that if you charge for the service, then it defeats the purpose somewhat. I think it would also increase illegal dumping

On request, 3m3, no charge, uncontained

Current system fine

Current system ok

Thank you for this opportunity. It could be useful for council to provide info about what other similar councils around Australia are doing with waste management.


TW18054 - Community Engagement Outcomes Report.1b

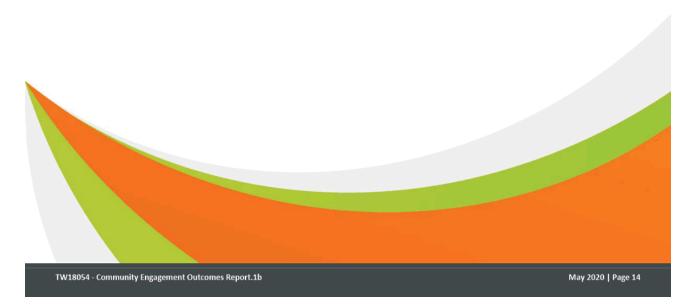
May 2020 | Page 13





Appendix A: Survey questionnaire









Bulk Waste Options Considerations

Detailed Options Report

Prepared for City of Vincent

May 2020

Project Number: TW18054





DOCUMENT CONTROL

Version	Description	Date	Author	Reviewer
0a	Internal Review	11/09/18	JO	JW
1a	Released to Client – High level options analysis	12/09/18	JO	Client
2a	Released to Client	19/09/18	JO	Client
2b	Released to Client	25/09/18	JO	Client
3a	Released to Client	27/09/18	JO	Client
4a	Released to Client – Detailed Implementation Options	21/11/19	TA + JO	Client
4b	Internal Review	14/2/20	JO	JW
4c	Released to Client	17/2/20	JO	Client
4d	Released to Client	14/04/20	JO	Client
4e	Released to Client	7/5/20	JO	Client
4f	Released to Client	14/5/20	JO	Client
4g	Released to Client	20/5/20	JO	Client

Name	Position	File Reference
Janelle Osenton (nee Booth)	Principal Waste Consultant	TW18054 - Bulk Waste Detailed Options.4e
Signature		



Copyright of this document or any part of this document remains with Talis Consultants Pty Ltd and cannot be used, transferred or reproduced in any manner or form without prior written consent from Talis Consultants Pty Ltd.

TW18054 - Bulk Waste Detailed Options.4g FINAL 20-5.docx

January 2020| Page 2





Table of Contents

1	Exe	xecutive Summary 5				
2	Scop	Scope				
3	Bacl	Background				
	3.1	Waste	composition	9		
4	Coll	ection O	ptions	11		
	4.1 Bulk Waste Collection Options					
		4.1.1	Limiting the Collection Volume/Number of items collected	17		
		4.1.2	Scheduled or On-request Collection	19		
		4.1.3	Separate Charges for the Service	20		
		4.1.4	Flexible service model	21		
		4.1.5	Charity partnership	21		
	4.2	Bulk Waste Recycling and Reuse				
		4.2.1	Reuse	22		
		4.2.2	Recycling	22		
5	Coll	ection O	ptions Modelling	28		
	5.1 Bulk Waste Collection Options					
		5.1.1	Post-collection sorting	30		
		5.1.2	Enforcement	31		
		5.1.3	Education	31		
	5.2	Bulk W	aste Recycling Collections	32		
	5.3	Bulk wa	aste cost summary	33		
6	Poli	cy Consi	derations	35		
	6.1	Apartm	ent blocks	35		
		6.1.1	Scheduled services	35		
		6.1.2	On request services	36		

TW18054 - Bulk Waste Detailed Options.4g FINAL 20-5.docx





References				
8	Reco	ommendations	39	
	7.3	Futile services.	.38	
	7.2	Illegal dumping	.38	
	7.1	Apartment blocks	38	
7	Con	tractual Considerations	37	
	6.4	Non-booked collections	36	
	6.3	Futile collections	36	
	6.2	lliegal dumping	.36	

Tables

- Table 1-1 Waste diversion and costs for bulk waste collection options
- Table 3-1: Estimated Composition of City's bulk waste by weight
- Table 4-1: Bulk Waste Collection Options Summary of Advantages and Disadvantages
- Table 4-2: Comparison of other LGAs on-demand bulk waste recycling services
- Table 4-3: Bulk Waste Recycling Collection Options Summary of Advantages and Disadvantages
- Table 5-1: Summary of shortlisted bulk waste collection options
- Table 5-2: Modelled participation rates by collection option
- Table 5-3: Modelled bulk waste charges (2020/21)
- Table 5-4 Waste diversion and costs for bulk waste collection options
- Table 5-5: Estimated costs of post-collection sorting per option
- Table 5-6: Bulk waste Optional bolt on services Enforcement costs 2020/21
- Table 5-7: Bulk waste Optional bolt on services Waste education costs 2020/21
- Table 5-8: Bulk waste recycling cost estimates 2020/21
- Table 5-9 Summary of 'Bolt-on' costs
- Table 5-10: Bulk Waste Cost Summary table

TW18054 - Bulk Waste Detailed Options.4g FINAL 20-5.docx





1 Executive Summary

The City of Vincent (the City) provides one scheduled, annual bulk hard waste collection to all households each year. There is no limit on the volume of waste presented however there are some limitations on the type of material that can be collected, for example no hazardous waste, glass, construction and demolition waste or organics. The City also currently provides two bulk green waste collections per year. The green waste collections are considered to be working well with materials collected and processed into mulch-end product resulting in zero waste to landfill and therefore is not considered further in this report.

The City have the opportunity to review the bulk hard waste (junk) collection with a view to delivering the Vision of zero waste to landfill contained within the City's Waste Strategy (2018-2023). Talis has considered options that will assist in reducing waste, improving recovery rates and delivering cost savings. The key options for consideration are:

- Limiting presentation time to the weekend prior to collection date, if scheduled collections;
- Limiting the collection volume (2m³ or 3m³):
 - Through visual inspections prior to collection;
 - Not collecting excess material;
 - Provision of skips;
- On request services or scheduled:
 - Charge per service or include in rates;
- Flexible service offering with collections and tip passes;
- Number of hard waste collections per year:
 - o One, two or three; and
- Neighbourhood or street-based collection services.

Options for reviewing the bulk recyclables collections include:

- Collect all materials (other than mattresses) together and engage a contractor to conduct a sort to recover materials;
- Consideration of whether the bulk recycling service should be provided on-request, scheduled
 or at a drop off facility;
- Opportunities for recyclable and reusable goods to be offered for free on verges, linked with community events (e.g. Garage Sale Trail) or online networks such as Freecycle or Buy Nothing:
- Whether there should be a separate charge for collecting each bulk hard waste item;
- Who will book in/process the service and accept the fees for additional services (Council or contractor); and
- How bookings will be undertaken, such as through a Customer Service Unit or online portal.

Talis has conducted some modelling on the shortlisted bulk waste options as outlined in Table 1-1. This table summarises the estimated waste tonnes per annum (TPA) generated and the TPA expected to be diverted under each short-listed collection option. For the charged services, as a user pays

TW18054 - Bulk Waste Detailed Options.4g FINAL 20-5.docx





system, a significant portion of this cost would be absorbed by the user, rather than shared across all ratepayers.

Table 1-1 Waste diversion and costs for bulk waste collection options

	Bulk waste TPA			Bulk	Change		
Collection option	Total	Difference from Baseline	Diverted	waste diversion rate	to overall diversion (increase)	Annual Cost	
Projected 2020/21 (current service)	691	-	104	15%	-	\$210,501	
1a - Scheduled – limit time material is presented to 48 hours prior	587	-15%	88	15%	0.3%	\$178,926	
1b - Scheduled - limit time material is presented & limit volume to 2m ³	553	-20%	83	15%	0.3%	\$168,401	
2a – On request skip bin – charged/service	408	-41%	61	15%	0.7%	\$255,608	
2b – On request skip bin – no charge	673	-3%	101	15%	0.0%	\$421,753	
3a – On request – uncontained 2m³, 48 hours prior, charged	200	-71%	30	15%	1.2%	\$72,369	
3b – On request – uncontained 2m³, 48 hours prior, no charge	329	-52%	49	15%	0.9%	\$119,409	

Approximately 15% bulk waste diversion is currently being achieved. A further 15% could be achieved through optimal processing of the bulk waste through a third party resource recovery centre, and up to 14% more through working with a charity partner to recover reusable materials.

Based on the modelling undertaken, the option that will provide value for money and help the City to move towards zero waste to landfill would be option 3a - On request uncontained, charged. This option is the least costly and would be expected to deliver the highest waste diversion rate of all the options and reduce bulk waste generation rates.

Therefore, with regard to bulk waste collections, Talis recommends:

- Residents be charged for an on-request service administered by a contractor;
- Only one service be provided per household each year;
- A total volume limit of 2m³ be implemented, instead of the current unlimited volume collection;
- The City retains an uncontained system rather than adopting a skip bin system; and

TW18054 - Bulk Waste Detailed Options.4g FINAL 20-5.docx

January 2020| Page 6





The City should consider reducing the amount of time that material can be presented prior to
the collection date. For the majority of councils material is not permitted to be presented until
the Saturday prior to the collection week, to assist with reducing illegal dumping.

Recycling services recommendations:

- Continue to provide on-request mattress and white goods recycling at cost;
- Engage a contractor that optimises recovery of recyclable materials; and
- During the booking of bulk waste collections, collect information on the type of materials being collected to determine whether the material could be reused via a charity or online network such as Freecycle or Buy Nothing group.

Talis also recommend that the City consider the issues raised in the Policy (Section 6) and Contractual (Section 7) considerations sections of this report to manage the implementation of the proposed service.

TW18054 - Bulk Waste Detailed Options.4g FINAL 20-5.docx





2 Scope

The City of Vincent (the City) has been reviewing its waste service delivery options as part of implementing the Waste Strategy 2018-2023. Talis previously provided a high level summary of options for improving recovery and reducing the amount of hard waste generated. The City has engaged Talis to detail implementation considerations for each of the options identified in the preliminary review and, as requested by Elected Members, undertake further investigation into options that may be more tailored to suit the City of Vincent community, (i.e. Neighbourhood or street based collection services).

The key options for consideration are:

- · Scheduled:
 - o enforce limit to time material is presented;
 - o limit time material is presented & limit volume;
- On request skip bin:
 - o charged/service;
 - o no charge;
- On request uncontained:
 - o 2m³, 48 hours prior, charged;
 - o 2m³, 48 hours prior, no charge; and
- Neighbourhood or street based collection services.

Options for reviewing the bulk recyclables collections include:

- Collect all materials (other than mattresses) together and engage a contractor to conduct a sort to recover materials;
- Consideration of whether the bulk recycling service should be provided on-request, scheduled
 or at a drop off facility;
- Opportunities for recyclable and reusable goods to be offered for free on verges, linked with community events (e.g. Garage Sale Trail) or online networks such as Freecycle or Buy Nothing;
- Whether there should be a separate charge for collecting each bulk hard waste item;
- Who will book in/process the service and accept the fees for additional services (Council or contractor); and
- How bookings will be undertaken, such as through a Customer Service Unit or online portal.

TW18054 - Bulk Waste Detailed Options.4g FINAL 20-5.docx





3 Background

The City of Vincent (the City) provides one scheduled, annual bulk hard waste collection to all households, the cost of which is included in the household rates. The collection is conducted over four to five consecutive weeks. There is no limit on the volume of waste presented however there are some limitations on the type of material that can be collected, for example no hazardous waste, glass, construction and demolition waste or organics.

The City has trialled taking materials to Hazelmere Resource Recovery Park and Suez Bibra Lake hard waste MRF via City of Stirling's transfer station in an effort to get some separation of recyclable materials such as metals, wood and cardboard, however with the City's Vision to achieve zero waste to landfill there is an opportunity to consider additional recovery potential.

In addition to the scheduled bulk hard waste verge collection service (which includes all bulk hard waste permitted items, including white goods and mattresses), the City also provides charged ondemand services for mattresses (\$20/mattress) and white goods (\$31-\$66/collection depending on the item) recycling. These on-demand collection services are contracted out and charged on an 'at cost' basis. Bookings can be made via phone or in person at the City's Administration Building.

Bulk waste services were originally provided as a replacement to tip vouchers when general access to landfill sites ceased to operate. Bulk waste is a very small part of the overall waste generated by the City (3.88%) so the ability to influence the City's overall recovery rate is limited. Ceasing to provide a service would result in a cost saving of approximately \$210,000 annually. However, there is a strong community interest in the availability of a bulk waste service, so this option has not been considered further.

3.1 Waste composition

The Mindarie Regional Council (MRC) commissioned a verge waste management study in 2009 to look at the composition of bulk hard waste in member councils, including the City of Vincent. Whilst the MRC study was unable to audit the City's waste for the study due to the timing of the audit, an indicative waste composition profile was reported based on similar member councils. This data is now 10 years old and the City has introduced new services such as on-demand mattress and white goods collections since this time. There has also been an increase in metal scavenging, which means metal is over-represented in the MRC composition audit. As a result, Talis used audit data from the Southern Sydney Regional Organisation of Councils (2014) ¹ in NSW, which was more recent and considered to be more representative. An extract of the data from the study is shown in Table 3-1.

TW18054 - Bulk Waste Detailed Options.4g FINAL 20-5.docx

January 2020 | Page 9

¹ Source: APC Waste Consultants (2014), SSROC Regional Report, Audit of bulky clean-up waste, adjusted to remove mattresses and garden organics which are collected separately in City of Vincent.





Table 3-1: Estimated Composition of City's bulk waste by weight

Material	Proportion of materials (by weight)	Estimated projected tonnes for collection ('current' service in 2020/21)	Material Recoverable?	Recycling		Reuse		Total Material for recovery
				%	tonnes	%	tonnes	
Timber	15.4%	106	Yes	75%	80			80
General waste	18.4%	127	Partially			10%	13	13
E-waste	8.7%	60	Yes	100%	60			60
Furniture	35%	242	Partially			30%	73	73
Scrap metal	4.8%	33	Yes	100%	33			33
Cardboard	3.6%	25	Yes	100%	25			25
Carpet	4.5%	31						0
Plastics	5.9%	41	Yes			30%	12	12
Glass	0.9%	6						0
Building waste	2.2%	15						0
Hazardous	0.6%	4						0
Total	100%	691		29%	197	14%	98	295 (43%)

A significant proportion of the materials in the bulk waste collection is likely to be recoverable, due to existing markets for clean streams of these materials. Based on materials that could be easily recovered such as timber, e-waste and scrap metal, an estimated 295 tonnes or 43% of the waste materials could be recoverable; 29% from recycling (of which 15% is currently being recycled by the City) and 14% from reuse. Some carpet, building waste and glass are recoverable but it would depend on the contractor, their post collection processing and markets.

The City could consider targeting additional recoverable materials such as scrap metal, e-waste and timber as part of its future collection service by offering individual on-demand services or requiring residents to separate these items from waste materials for separate collection. This is discussed further in Section 4.2.

TW18054 - Bulk Waste Detailed Options.4g FINAL 20-5.docx

January 2020| Page 10





4 Collection Options

An outline of the advantages and disadvantages of each of the key bulk waste options is summarised in Table 4-1.

Table 4-1: Bulk Waste Collection Options - Summary of Advantages and Disadvantages

Type of collection - Scheduled

A scheduled collection, the existing service, involves the council and contractor working together to set dates for waste collection in each area. The households are informed of their collection date. Any compliant material placed on the verge prior to the scheduled date is collected. The existing service has minimal recovery of recyclables. Materials are uncontained and have, historically, been permitted to be presented up to two weeks prior to collection.

Advant	ages	 Operational efficiencies – i.e. no booking system required, optimising collection runs. Equal service for all residents. Administration reduced through no booking system being required. Residents can plan for it.
Disadva	antages	 Generates more waste and therefore generally higher cost and reduced landfill diversion. Set schedule/dates means that residents who are travelling/away will not be able to partake in the service. Visual amenity affected by numerous properties presenting material at the verge over a number of weeks. Safety and amenity issues associated with scavenging Issues near council boundary due to different approaches to bulk waste collections, has resulted in illegal dumping near boundary and properties outside of the City putting bulk waste on their verges. Lack of space (verge) for some residents.

Type of collection - On-Request

On-request collections provide a convenient service, especially where there is a high renting population such as the City (where more than 1 in 3 households are renters - Profile id, 2016). This service involves the process of residents calling the council's/contractor's customer service unit (CSU) or requesting the service through an online portal. The anticipated wait time for residents may vary depending on a number of factors such as number of services available and seasonal demand variables (i.e. busy summers and quiet winters).

Advantages	 Reduces waste collected – moving towards the City's zero waste Vision. Provides convenient timing for residents. Generates less waste and therefore less cost incurred by the City for management of waste materials. Provides interaction with the resident during booking to provide alternatives for reusable, repairable or recyclable items.
Disadvantages	 Additional administration for booking and database management. Can generate too many bookings for particular weeks and therefore not meet customer expectations of collection timing.

TW18054 - Bulk Waste Detailed Options.4g FINAL 20-5.docx

January 2020| Page 11





Scheduled - limit time material is presented

The service is scheduled, as with the existing service, however materials can be presented by residents on the verge no earlier than the weekend prior to collection to maintain the street front amenity and prevent illegal dumping. The City could enforce this by sending rangers to the scheduled areas prior to the collection week and issue notices/non-conformances to properties who have not complied with the time limit.

Advantages	Improve street presentation.Reduces likelihood of illegal dumping.
Disadvantages	 Residents may not be home the weekend prior to their collection to place material out (within timeframe). Additional council resources required to enforce time limit for material presentation.

Scheduled - limit volume and time materials are presented

The WALGA Better Practice Vergeside Collection Guidelines encourage councils to move towards a 2m³ volume allowance. Introducing a limit by number of items could also be considered, whilst still maintaining a scheduled service. The City could enforce this by sending rangers to the scheduled areas prior to the collection days and examine the presented waste. Notices/non-conformances could then be issued to properties who have not complied with the volume/number of items requirements. Alternatively, upon collection, the council/contractor can make a "judgement call" as to whether the property has exceeded the volumetric/number of item requirements and collect the allotted amount, leaving excess waste and leaving notice for the property.

	, , , ,
Advantages	Reduces waste tonnage.Improves street presentation.Provides more equity in the service.
Disadvantages	 Likelihood that households will still exceed the collection volume and the enforcement, clean up following the service will increase. Residents may not be able to present large bulky items out within timeframe. Additional council resources required to enforce volume limits.

Scheduled - maintain limit of 1 collection

Many councils currently offer one scheduled collection per year including:

- Town of Bassendean;
- City of Fremantle;
- City of Melville; and
- City of South Perth.

This has been reduced from two services per year in some cases.

Advantages	 One collection provides an affordable, fair service for all residents without generating excess waste. Operational efficiencies i.e. no booking system required, optimising collection runs.
Disadvantages	 More services (i.e. higher participation) result in more waste therefore not consistent with the City's vision of zero waste to landfill.

TW18054 - Bulk Waste Detailed Options.4g FINAL 20-5.docx

January 2020| Page 12





 If residents are away or move into a property after the annual service date, they effectively do not get a collection for the year.

On-request Skip Bin - limit volume and time materials are presented

The WALGA Better Practice Vergeside Collection Guidelines encourage councils to move towards a 2m³ volume allowance. This may be achieved by limiting the number of items or containing the material within a skip bin. Most on-request skip bin services limit the time that the skip bin is on a property to 2 business days.

material within property to 2 but	a skip bin. Most on-request skip bin services limit the time that the skip bin is on a usiness days.
Advantages	Reduce waste tonnages with lower participation rate.Provide more equity in the service.
Disadvantages	 Likelihood that households will still overflow skip bins, which will result in an increase in administration to contact residents. Potential for other residents to dispose of waste, including noncompliant waste, in skip bins not allocated to them. However, this risk could be reduced by also limiting the time the skip bin is left with a resident. Lack of street frontage to place skip bins, affecting footpaths, parking and placement of other bins. Not all residents may be physically able to lift items into a skip bin.
On-request Skip	p Bin – charge per service
There is an opti	on to move towards a user pays system, particularly for on-request services.
Advantages	 Discourages use of the service, therefore reduces waste tonnages and increases waste diversion rates. User pays service, only residents that use the service pay for it.
Disadvantages	 Increases administration. True cost of service may be difficult to project as uptake would be unknown. Potential for increase in incidence of illegally dumped waste. Not enough verge space at some residences, or clearance for collection vehicles for truck to safely deliver and service the vehicle via hook lift truck. Not all residents may be physically able to lift items into a skip bin.
On-request Skip	Bin – include in rates ('no charge')
Most councils in	nclude the bulk waste service within their rates charge.
Advantages	 Only motivated residents book ahead, therefore reduces waste tonnages and increases waste diversion rates. Ease of administration without needing to collect a payment. Equal charge for all households.
Disadvantages	 Not a user pays system, therefore, ratepayers that don't use the service are subsidising others. Not enough verge space at some residences, or clearance for collection vehicles for truck to safely deliver and service the vehicle via hook lift truck. Not all residents may be physically able to lift items into a skip bin.

TW18054 - Bulk Waste Detailed Options.4g FINAL 20-5.docx





On-request – Uncontained (2m³) – charge per service

Some councils have moved away from skip bins and returned to uncontained services but as an

on-request collection service. This type of service usually limits the volume of materials able to be presented and the time materials are allowed to be presented prior to collection. A limit by number of items could also be considered.					
Advantages	 Only motivated residents book ahead, therefore reduces waste tonnages and increases waste diversion rates. User pays service, only residents that use the service pay for it. Less street frontage and overhead lift/parking clearance required than skip bins. Fewer vehicle movements required to deliver and service the material 				
Disadvantages	 Increases administration. True cost of service may be difficult to project as uptake would be unknown. Potential for increase in incidence of illegally dumped waste. Collection volumes may be exceeded and may require enforcement (although can be more closely managed for on-request services) 				
On-request – U	ncontained (2m³) – included in rates ('no charge')				
Advantages	 Only motivated residents book ahead, therefore reduces waste tonnages and increases waste diversion rates. Reduced administration in fee collection. Equal charge for all households. Less street frontage and overhead/parking clearance required than skip bins. Fewer vehicle movements required to deliver and service the material. 				
Disadvantages	 Not a user pays system, therefore, ratepayers that don't use the service are subsidising others. Collection volumes may be exceeded and may require enforcement (although can be more closely managed for on-request services) 				
	exible service Optional Skip Bin/Uncontained and Waste voucher included in				
rates A handful of cool haul their waste	uncils offer residents the option of an on-request skip bin or waste voucher to self-				
Advantages	 Provides flexibility in service offering for residents who are unable to self-haul their waste. Discourages use of the service, therefore reduces waste tonnages and increases waste diversion rates. Increased administration. 				
Disadvantages	 Not a user pays system, therefore, ratepayers that don't use the service are subsidising others. Likely to be significantly more costly than other options due to 				

requirement to subsidise waste vouchers.

TW18054 - Bulk Waste Detailed Options.4g FINAL 20-5.docx



Bulk Waste Options Considerations Detailed Options Report City of Vincent



28 JULY 2020

On-request - Uncontained, charity partnership

The City could look to engage in a partnership arrangement with a charity, or charities, to collect suitable, resalable items put out for collection prior to the contractor undertaking collections. This type of service would work best with an uncontained (rather than skip bin), on-request service – facilitating charities to easily view what has been presented when they arrive at properties and collect suitable items. There would be benefits in including limits of time items can be presented to reduce the time items are left on the verge.

reduce the	educe the time items are left on the verge.							
Advantages	 Provides flexibility in service offering for residents who are unable to self-haul their waste. Encourage additional diversion of waste from landfill with charity involvement. 							
Disadvanta	 Cost prohibitive. Increased administration for bookings and collections. Uncertainty of degree of waste diversion from this type of service. Historically charity take up of this option is low as shopfront charities require quality goods. May delay collection timeframes if items are rejected. Time consuming engaging with charities to find the right fit. Contractually challenging. 							

On-request - Street or neighbourhood based collections (1)

Everyone in the street/neighbourhood coordinated their collection at the same time so that all material is placed out at once.

Adva	ntages

- Optimise opportunities for reuse / swapping within the area;
- Collection efficiencies for council (minimal impact).

Disadvantages

- Potentially not enough verge space for all material to be placed out at once, reduced street amenity at that time;
- It's likely that the selected date is not optimal for all households in the area therefore lose the advantage of an on-request date that is convenient for the householder;
- Requires the neighbours to agree and negotiate and potentially create dispute if not all households agree;
- No administrative saving for council.

On-request - Street or neighbourhood based collections (2)

A group of neighbours could coordinate their bookings so that effectively if 6 households rotated their bookings all neighbours could contribute a small amount of waste every 2 months, or 12 households monthly.

Advantages

• Potentially optimising the service availability for the neighbourhood.

TW18054 - Bulk Waste Detailed Options.4g FINAL 20-5.docx

January 2020| Page 15





Disadvantages

This only works if all neighbours involved in the agreement act equitably. There are a large number of things that could go wrong with this model including:

- It's highly likely that the size of the collection pile would exceed the
 permitted limit for some collections, in which case it is unclear who is
 responsible but the resident that makes the booking could be penalised
- Not all of the neighbours may make their booking at the required time leading to a shortfall in the agreement.
- Non-complying material may be placed out and it may be difficult to identify the waste owner.

Any of these issues could result in a neighbourhood dispute or dispute with council that could be avoided if only the resident that makes the booking is permitted by council to place waste on the pile.

TW18054 - Bulk Waste Detailed Options.4g FINAL 20-5.docx





4.1 Bulk Waste Collection Options

The following sections outline the collection options in more detail using examples from other councils.

4.1.1 Limiting the Collection Volume/Number of items collected

There are a range of options for limiting the collection volume. A number of councils in the Perth metropolitan area comply with the WALGA Better Practice Vergeside Collection Guidelines, which encourage councils to move towards a 2m³ volume allowance, although several still offer 3m³ volume limits.

Five councils in the Perth metropolitan area utilise a skip bin for mixed waste collections, namely:

- The City of Bayswater provides a 3m³ skip for a combined mixed waste collection, up to three
 times per annum included in rates. The skip bins are coloured differently depending upon the
 material type, green for green waste and blue for mixed waste;
- The City of Belmont provides four 3m³ skip bins per annum on an 'as needs' basis which are
 included in rates. However, the resident decides whether or not they require a bin for mixed
 waste or green waste. The skip bins are coloured differently depending upon the material type
 for disposal, green for green waste and blue for mixed waste. There is also the option for
 residents to obtain a tip pass to self-haul their waste;
- The City of Kalamunda provides a 3m³ skip bin service for its verge collections. Each household
 is entitled to 3-5 skip bins per annum (depending on property size) and can decide whether or
 not to utilise it for mixed waste or green waste. This entitlement is included in rates. The skips
 are colour coded depending on the material type for disposal, green skips are used for green
 waste and blue skips for mixed waste;
- The City of Joondalup has introduced an on-request skip bin service for mixed waste. Each
 household is entitled to one 3m³ skip bin per annum (but can also request an additional for a
 fee), with separate collections for mattresses and white goods. Households can substitute
 their 3m³ skip for one lounge suite collection and request extra skips at a reduced contracted
 rate for collection and processing of \$96.93 (ex GST); and
- City of Stirling residents are entitled to one 3m³ skip per annum, but can also request one
 additional e-waste, mattress and white goods collection per annum. Residents can pay a
 subsidised rate of \$85 for an additional skip bin, where required.

The City of Swan provide an on-request service for household or green waste collections with a 25% participation rate. Residents are able to request up to two collections (uncontained, 3m³ volume limit) per financial year. This has, reportedly, significantly reduced the volume and cost of their bulk waste service.

TW18054 - Bulk Waste Detailed Options.4g FINAL 20-5.docx

January 2020| Page 17

Page 369





WMRC have recently introduced a similar on-request service, the Verge Valet (see Figure 4-1), commencing with Town of Mosman Park. It is anticipated this service will reduce council hard waste collection fees by 3.5%-14%².

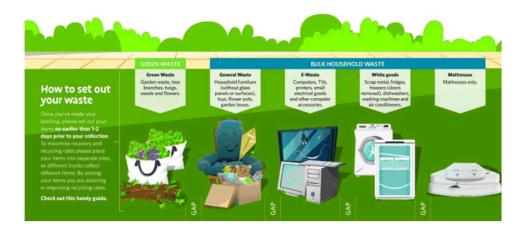


Figure 4-1 WMRC Verge Valet Guide to separating waste

Another option is to limit the collections by number of items presented. Talis are not aware of any Australian councils that limit the number of items placed out for collection, but this is common practice in the UK (which generally operates a user pays system, with a fixed fee payable for up to 3 or 5 bulky household items – charges/number of items vary between Councils). However, if this was to be implemented (even as unpaid) it is expected that it would significantly reduce the volume of waste presented. It could be difficult to enforce, but options include providing stickers for authorised material, confirming verbally which items would be collected during the booking process or relying on residents to comply with the restrictions. This would be a good system to work in conjunction with a charity to optimise recovery of reusable items.

The City could enforce these options by sending Council Rangers to the scheduled areas prior to the collection days and to examine the presented waste. Notices/non-conformances can then be issued to properties who have not complied with the volumetric/number of items conditions, requiring residents to remove excess items to fit the requirements. The resident can then call the City back to inform that they have met the conditions of the collections for the City/contractor staff to return for collection.

TW18054 - Bulk Waste Detailed Options.4g FINAL 20-5.docx

January 2020| Page 18

Item 10.1- Attachment 1

² WMRC OCM Minutes 6 February https://www.wmrc.wa.gov.au/wp-content/uploads/2020/03/2-April-OCM-with-attachments.pdf





Alternatively, upon collection, the Council/contractor can make a "judgement call" as to whether the property has exceeded the volumetric/number of item requirements and collect the allotted amount, leaving excess waste behind and leaving written notice for the property. Both of these methods are currently enforced for the abovementioned councils in regard to overflowing skip bins. It is noted that skip bins provided by contractors have a level line at the top of the skip bin which states "do not fill above this line".

A challenge with enforcing size limits is that the residents can contest that additional material was illegally dumped by others, therefore council/the contractor end up returning to the site at cost, i.e. the cost of enforcement may be more than the cost of picking up material in the first instance. However, the risk of illegal dumping by others could be minimised by reducing the time that residents are allowed to leave the materials on the verge or the time the skip bins are left on the property. A number of councils have time restrictions including City of Swan (48 hours) for their uncontained service. The Cities of Joondalup and Stirling allow for skips to be left on properties for two business days. Additionally, Council could specify in their T&Cs that any materials left on the verge are the responsibility of the resident and enforce any incidents of non-compliance.

4.1.2 Scheduled or On-request Collection

The adoption of an on-request collection service is growing in popularity amongst councils. An on-request service can be provided when the resident requires the service, for example if they are moving house or conducting a clean-out. Six Perth councils have moved to on-request including City of Swan, City of Joondalup, City of Stirling, City of Bayswater, City of Belmont and City of Kalamunda. Many east coast councils have also moved to on-request services. An on-request service has been shown to significantly reduce the volume of waste collected as fewer households participate in the service and there is less dumping of bulk waste onto other people's properties. The average cost per service increases, however the overall cost of the service is reduced as less waste is generated to offset the collection costs. The City has noted issues near its boundary with City of Stirling, which may be as a result of the inconsistent approach to bulk waste collections between LGAs. In the lead up to scheduled collections within the City, it has been found that some nearby City of Stirling residents leave waste on their verges and, in some cases, reportedly illegally dump waste on the City's residents' verges.

If the City was to introduce the on-request collection service, there are several key steps that are to be undertaken and options that may be considered. Assuming the service would be outsourced, the contractor would need to supply the allotted skip bins/collection vehicles to carry out the service. Residential skip bins have several restrictions for items that can be disposed, which the City would need to confirm. These restrictions are often painted onto the side of bins to inform/advise residents.

The City would need to determine if the on-request system bookings are carried out by the contractor or the City. An option that the City would need to consider is whether there is an online booking portal available to residents. This system has been integrated by a number of councils in WA. The website generally states a set of T&Cs regarding the service, with the resident inputting their contact details and requesting a preferred date (which can be blocked off by the City/contractor). Upon completing a request, an automated reply is sent to the resident's email confirming the request has been received

TW18054 - Bulk Waste Detailed Options.4g FINAL 20-5.docx

January 2020| Page 19





and advising that a follow up email will be sent by the City/contractor customer service unit upon entering the booking and confirming the booking date and logistics.

With an on-request system, residents in other LGAs reportedly issue complaints on delivery/pick-up times (which can be avoided through specific Terms and Conditions (T&Cs) and communication emailed direct to residents or available online), such as:

- "Bins can arrive and be collected anytime between 8am and 5pm".
- "Bins will stay on property for a minimum of two (2) nights and one (1) day for weekdays" –
 i.e. Monday Wednesday, Tuesday Thursday.
- "Bins will stay on property for a minimum of three (3) nights and two (2) days for weekends"
 i.e. Friday Monday.
- "Bins can arrive full (as they are delivered from another property), but they will be emptied
 into another truck and placed back down onto your property empty".

Another option for the City, which can incur a cost but is considered less prone to error than manually entering and managing in each booking, would be a system which links online on-request skip bin requests to the City's/contractor's booking system. This would essentially prove cost effective as the City/contractor would save on having to resource a CSU operator to manually enter the booking.

4.1.3 Separate Charges for the Service

Some Perth councils with an on-request service have moved towards a user pays system. City of Swan charge \$50 for any additional bulk waste services beyond their allowance covered by rates. Some east coast councils such as City of Brimbank (Vic) charge \$85/collection, Shellharbour City Council (NSW) charge \$80/collection and Coffs Harbour City Council (NSW) charge \$44/collection. A charged service requires extra administration and the ability to collect and receive the funds prior to, or at the time of, booking. However, this model has been shown to reduce uptake and, therefore, reduce waste.

There are several options for setting up this service which the City would need to consider. If the service is managed by the contractor, the first option would be whether the booking is recorded/processed in their system or the City's system. If managed by the contractor, monthly reports are generally sent to the City displaying all services carried out and the breakdown of the type of service provided. This can make for a transparent reporting/recording system for all parties involved.

An accurate reporting system ensures that each household only accesses one bulk waste service. The City would need to consider how this would be managed if there was a change of tenants/residents during the service year. Services for multi-unit dwellings would also need to be considered. The City may opt to provide a quarterly collection for multi-unit dwellings with a maximum number of skips/collections based on the number of properties in the complex.

If the City takes the bookings and processes the fees, they would need to consider payment options (whether to integrate one or multiple payment methods). These would include accepting fees through online payments and/or payment at the City's front desk, and then these would need to be recorded against the property.

TW18054 - Bulk Waste Detailed Options.4g FINAL 20-5.docx

January 2020| Page 20





4.1.4 Flexible service model

A small number of councils offer residents a choice of bulk waste services with either a collection or tip passes. For example, the City of Newcastle in NSW, an LGA with an increasing number of multi-unit dwellings, offers on-request self-haul vouchers (tip passes) or use of their on-demand pick-up service. Each household can request two self-haul vouchers or two on-demand pick-ups over a 12 month period. The City of Newcastle does not charge residents, but they must actively request the vouchers.

The City of Bayswater offers a similar system to Newcastle with a combination of up to three skip bins or transfer station passes. Residential properties within the City can opt for up to three 3m³ bulk bins each financial year for either bulk or green waste or up to three self-haul transfer station passes (allows up to 300kg per pass).

The City of Joondalup offers a limited, flexible service with the option for households to have one skip bin per financial year or, substitute this allowance for one lounge suite collection.

This provides a level of flexibility to residents however, would require increased administration in managing requests. This option could be offered to residents where a tip pass could be better suited to their requirements, such as properties without a verge.

Following a preliminary assessment of the flexible service model option, it is cost prohibitive compared to the current bulk waste service, due to the current gate fee at Balcatta Transfer Station and the costs that the City would need to incur to subsidise the tip passes. This option has, therefore, not been further considered in this report.

4.1.5 Charity partnership

The City could consider establishing a formal or informal partnership with a charity, or charities, to provide them with the opportunity to collect good quality (resalable) items from the verge, prior to collection by the contractor. The MRC's verge waste report from 2009 recommended that councils should look to introduce "coordinated collection of serviceable household goods by charities (prior to each hard waste collection), as a minimum feature" for council's bulk waste collections. The rate of diversion of materials would depend on the type and quality of the materials presented. However, the City could liaise with residents at the time of booking to gain a better understanding of the nature of the materials that are going to be presented and feed this information back to the charity.

Talis has conducted high level cost modelling to determine the potential cost of engaging a charity in addition to the other recovery options. If a charity was engaged, they could start an hour earlier than the regular collector and visit all booked households on the first collection day to recover any quality reusable material. Cost estimates include \$120,000/year for a Pantech truck including fuel and maintenance, and \$160,000/year for two staff including overheads, similar to the service some charities already provide without cost recovery. The City would only use this service 1 day per week, costing approximately \$56,000/year or \$571/tonne of recoverable material. Assuming 98tpa of material is reusable based on the tonnages outlined in Table 3-1.

TW18054 - Bulk Waste Detailed Options.4g FINAL 20-5.docx

January 2020| Page 21





4.2 Bulk Waste Recycling and Reuse

4.2.1 Reuse

With the availability of on-line market places the reuse culture is generally increasing. There are a large number of free services available to the City's residents including:

- · 'Buy Nothing' groups;
- 'Buy, Sell, Swap' pages, which tend to have specialist markets by suburb or interest group (e.g. babies/kids, weddings, hobby listings);
- Marketplace (Facebook) -which aggregates many of the listings above;
- Freecycle;
- Gumtree;
- Ebay; and
- Garage Sale Trail.

These are in addition to the availability of charity bins and charity collections of quality goods. Generally, when a resident enquires with the City about bulk waste collections they are asked if the goods are good quality/ reusable and if yes they are encouraged to use one of the charities or online markets.

If a scheduled bulk waste collection is nominated as the preferred option it is possible to schedule it in the weeks following the Garage Sale Trail to optimise re-use, however there is a risk that unwanted materials would be placed on the verge for a number of weeks prior to collection. Alternatively, the council could continue to promote reuse and recycling options in conjunction with the promotion related to bulk waste.

4.2.2 Recycling

Mattresses, white goods, metals and e-waste are currently recovered from the piles during the general bulk hard waste verge collections, with residents receiving fliers advising to keep these items in separate piles for recycling.

In addition, the City provides on demand collection services for additional mattresses and white goods under a user pays system. Mattresses are collected by the City's contractor separately at a cost of \$20/household. White goods including fridges, freezers and air conditioners can be collected for between \$31 and \$66 per collection (as cost). This includes degassing, where relevant. Payments can be made by residents over the phone or in person at the City's administration centre.

On-demand bulk waste recycling services for other LGAs is summarised in Table 4-2.

TW18054 - Bulk Waste Detailed Options.4g FINAL 20-5.docx





Table 4-2: Comparison of other LGAs on-demand bulk waste recycling services

	Collections			User nove or Online		Presentation	
LGA	Mattress	White goods	Lounge Suites	E- waste	User pays or in rates	booking portal	of materials time limited?
City of Stirling	✓	✓		✓	In rates	✓	Yes – 24 hours
City of Swan	✓				In rates	✓	Yes – 48 hours
City of Joondalup	~	✓	✓		In rates	~	Not specified
City of Bayswater	✓	✓			In rates	✓	Yes – day of collection
City of Belmont	~	✓	✓		In rates		Yes – 72 hours
Town of Cambridge	✓				In rates		Not specified
Town of Mosman Park	~	√		~	In rates		Yes – 48 hours

The City has asked Talis to consider the advantages and disadvantages of alternative options for recovering recyclables. These have been outlined in Table 4-3 and include:

- Scheduled (no charge) with option of additional on-request recycling of mattresses and white goods (charged)
- Scheduled with option of additional on-request recycling of mattresses and white goods (no charge)
- On-request bulk waste recycling user pays
- On-request bulk waste recycling included in rates
- Scheduled drop off days

In terms of other materials, the City already provides recovery for mobile phones, globes, batteries and toners with recycling drop off stations at the library, the City's administration centre and a handful of other locations in the City. It is possible that this service could be extended to include an e-waste drop off container at the City with a storage container provided in the basement of City's offices. Residents also have the option to drop materials to Balcatta Transfer Station, Tamala Park and charities, along with WALGA e-waste and hazardous waste drop off days.

TW18054 - Bulk Waste Detailed Options.4g FINAL 20-5.docx





Table 4-3: Bulk Waste Recycling Collection Options - Summary of Advantages and Disadvantages

Scheduled (no charge) with option of additional on-request recycling of mattresses and white goods (charged)

Residents are advised to separate their recyclable materials from the bulk waste for separate collection (included in the rates). Such as that implemented by City of Swan and WMRC, where a separate crane truck collects recoverable material and a compactor follows to collect the remainder.

Additional collections can be requested for mattresses, e-waste and white goods (charged)

Advantages	 Facilitates source separation of items that are recoverable, thereby increasing quality of recyclables recovered. User pays service, only residents that use additional services pay for it. Allows flexibility for booking for bulky wastes (mattresses and white goods) which could otherwise be dumped.
Disadvantages	 Increases administration for charged service.

Scheduled with option of additional on-request recycling of mattresses and white goods (no charge)

Residents are advised to separate their recyclable materials from the bulk waste for separate collection. Additional collections can be requested for mattresses and white goods

Advantages	 Facilitates source separation of items that are recoverable, thereby increasing quality of recyclables recovered. Ease of administration. Provides more equity in the service.
Disadvantages	 More services = more waste therefore not consistent with the City's vision of zero waste to landfill.

On-request bulk waste recycling - user pays

Residents contact the City to request collection and make payment at the time of booking via phone or in person. If only recyclable items are placed out for the on-request service this could be charged at a reduced rate.

Advantages	User pays service, only residents that use the service pay for it.
Disadvantages	 Increases administration. True cost of service may be difficult to project as uptake would be unknown. If cost prohibitive, potential for increase in incidence of illegally dumped waste.

On-request bulk waste recycling - included in rates

A bulk waste recycling service that provides limited on request collection of mattresses and white goods. Residents can contact the City to request a preferred collection date.

Advantages	 Facilitates source separation of items that are recoverable, thereby increasing landfill diversion rates. Ease of administration (no need to manage transactions).
Disadvantages	 True cost of service may be difficult to project as uptake would be unknown.

TW18054 - Bulk Waste Detailed Options.4g FINAL 20-5.docx

January 2020| Page 24





	 Not a user pays system, therefore, ratepayers that don't use the service are subsidising others. Risk of some households using the service multiple times per year if not recorded accurately. 							
Scheduled – dr	op off days							
	Some Councils hold drop off days for specific bulk waste materials such as e-waste, mattresses and white goods as well as household items, clothing and textiles.							
Advantages	 Facilitates source separation of items that are recoverable, thereby increasing landfill diversion rates. Ease of administration. 							
Disadvantages	 Some residents may not be able to self-haul their materials to the designated drop off locations. Scheduled date may not be convenient for all residents. Not a user pays system, therefore, ratepayers that don't use the service are subsidising others. True cost of service may be difficult to project as uptake would be unknown. 							

If the City was to move to a charged on-request (booked) service for bulk waste then it's possible that the City/contractor's CSU could request information on the types of items being placed out for collection from residents to determine whether they are recyclable or re-usable. The discussion with the customer services operator about the type of materials to be placed out may also provide an opportunity to encourage additional waste diversion, reuse or recovery options.

Similar to the on-request bulk bin, there are several options that the City would need to consider. An option that the City may consider is whether there is an online booking portal available to residents. This system has been integrated by a number of councils including the City of Stirling, City of Bayswater and City of Joondalup. These booking portals generally state a set of T&Cs regarding the service, with the resident inputting their contact details and requesting a preferred date to place out their item/s (which can be blocked off by the City/contractor). Upon completing a request, an automated reply is sent to the resident's email confirming the request has been received with a follow up email being sent by the City/contractor customer service unit upon entering the booking and confirming the booking date and logistics. The City of Swan's booking portal includes an interactive map that allows residents to access information on the number of collections available for the property and available dates for bookings.

A number of councils run free item-specific drop off days for residents. For example, the Town of Cambridge, City of Joondalup and City of Stirling hold both e-waste and clothing and textile drop off days twice a year. These councils work in partnership with a number of charity groups. The City of Joondalup and Town of Cambridge's move to clothing drop off days followed the banning of charity bins within their areas. The City of Vincent trialled a Charity Clothing drop off day in December 2018, 4 tonnes of clothing and textiles were collected. The City will be holding a household hazardous waste drop-off day in partnership with WALGA in 2020/21 (postponed from May 2020 due to Covid-19).

TW18054 - Bulk Waste Detailed Options.4g FINAL 20-5.docx





Lastly, bulk recyclables could be incorporated into either scheduled or on-request (uncontained) bulk waste collections. The City of Wollongong in NSW offers two 'on-call household clean up' services per household per financial year through a contractor. The service limits item presentation to 24 hours before scheduled collection, with a volume limit (2m³) for bulk waste and a selected list of accepted recyclables presented in a separate pile (additional to the 2m³ allocation).



Cleanup Recyclables

Cleanup Waste Items (max. 2m3)

Plate 4-1: Example of combined bulk recyclables and bulk clean up waste guidance (Wollongong Waste)

The City can integrate a system which links online on-request mattresses, white goods, e-waste pick-ups etc. to the City's/contractor's booking system. This would essentially prove cost effective as the City/contractor would save on having to resource a CSU operator to manually enter the booking and minimises the likelihood of input error.

Facilities which accept bulk hard waste and recyclable materials for source separation are:

- Instant Waste Bayswater;
- Suez Bibra Lake Resource Recovery Park;
- West Tip Waste Malaga
- Perth Bin Hire
- Eco Resources;
- Cleanaway Bayswater Transfer Station & Recycling Centre;
- Cleanaway Welshpool Transfer Station (soon to introduce a bulk waste MRF); and
- Cockburn bulk waste MRF, Henderson Waste Management Facility (set to open in 2022).

Most of these facilities operate a basic sorting line including a trommel, screen and picking line to enable the removal of timber, metal and cardboard along with a grabber for larger items. Instant Waste have a Materials Recovery Facility most used for construction and demolition waste that includes pre-sorting, screening, shredders and magnets to separate materials which can also be used to process material collected from domestic bulk waste services. Some of these facilities claim recovery rates of 60-80% where metals are left in the kerbside collection. Recovery rates of 30-40%

TW18054 - Bulk Waste Detailed Options.4g FINAL 20-5.docx





may be more realistic. EMRC's recycling facility at Hazelmere only targets metal and timber for recovery due to lack of market demand for other products.

The number of collections that are allocated per property can be displayed on the resident's rates notice and shown on the City's website. Some councils, such as City of Swan, include an interactive map for residents to check their remaining bulk waste allocation for the year and display available dates for bookings.

The City/contractor can ensure properties do not exceed the allocated limit through their reporting/recording system which can display all of the waste history interactions with customer services.

TW18054 - Bulk Waste Detailed Options.4g FINAL 20-5.docx





5 Collection Options Modelling

This section outlines the collection options modelling undertaken, namely:

- bulk waste; and
- · bulk waste recycling

5.1 Bulk Waste Collection Options

Talis has shortlisted some preferred models to demonstrate the expected costs and diversion rates. Each of the options vary in their service type (scheduled or on-request), limitations (time and in some cases, volume), charging arrangement (included in rates or charge per service) and receptacle (uncontained or skip bin). A summary of the options modelled are shown in Table 5-1.

Table 5-1: Summary of shortlisted bulk waste collection options

	Servic	e type	Limitations		Charges		Receptacle	
Collection option	Scheduled	On-request	Time	Volume	Charged	No charge	Uncontained	Skip bin
1a - Scheduled – enforce limit to time material is presented	√		✓			✓	✓	
1b - Scheduled - limit time material is presented & limit volume	✓		✓	✓		✓	✓	
2a – On request skip bin – charged/service		√	✓	✓	✓			√
2b – On request skip bin – no charge		✓	✓	✓		✓		✓
3a – On request – uncontained 2m³, 48 hours prior, charged		√	✓	✓	√		✓	
3b – On request – uncontained 2m³, 48 hours prior, no charge		√	✓	√		√	√	

The modelling assumes a full service (collection and disposal) cost of \$290/tonne, based on a collection cost of \$12.09 per household and 16,599 households in 2018/19, projected to 2020/21 the first year of an expected new service. Bulk waste is a very small part of the overall waste generated by the City so ceasing to provide a service would result in a cost saving of \$210,000 and improved diversion of 3.88%. However, the bulk waste collection service is popular and residents have expressed an interest in retaining a bulk waste service of some kind.

The participation rates for each type of collection option would be expected to vary depending on whether the service would be charged or included within rates and if it was a scheduled or on request service. The modelled participation rates are shown in Table 5-2.

TW18054 - Bulk Waste Detailed Options.4g FINAL 20-5.docx

January 2020| Page 28





Table 5-2: Modelled participation rates by collection option

Collection option	Expected participation rate
1a - Scheduled – limit time	85%
1b - Scheduled - limit time & limit volume	80%
2a – On request skip bin – charged/service	20%
2b – On request skip bin – no charge	33%
3a – On request – uncontained 2m³, limit time, charged	16%
3b – On request – uncontained 2m³, limit time, no charge	26%

The bulk waste charges included in the modelling are summarised in Table 5-3. These charges have been adjusted annually for inflation.

Table 5-3: Modelled bulk waste charges (2020/21)

Charge	Rate (2020/21)
Scheduled bulk waste collection/disposal rate (\$/tonne) -current	\$305
Skip bins lift rate (\$/lift)	\$53
Skip bin processing (\$/tonne)	\$158
Loose processing scheduled collection (\$/tonne)	\$135
Loose processing on-request collection (\$/tonne)	\$157
Processing and disposal (\$/tonne)	\$173
Disposal cost (\$/tonne)	\$205

A summary of the collection options modelled including tonnages, costs and how they compare to the projected baseline (current service) are shown in Table 5-4.

Table 5-4 Waste diversion and costs for bulk waste collection options

		Bulk waste TP	A	Bulk		Change	Cost
Collection option	Total	Difference from Baseline	Diverted	waste diversion rate	Cost	to overall diversion	compared to baseline
Projected 2020/21 (current service)	691	-	104	15%	\$210,501	-	-
1a – Enforce scheduled – limit time	587	-15%	88	15%	\$178,926	0.3%	-\$31,575
1b – Scheduled – limit time & limit volume	553	-20%	83	15%	\$168,401	0.3%	-\$42,100
2a – Skip bin – charged/service	408	-41%	61	15%	\$255,608	0.7%	\$45,107

TW18054 - Bulk Waste Detailed Options.4g FINAL 20-5.docx

January 2020| Page 29





		Bulk waste TP	'A	Bulk		Change	Cost
Collection option	Total	Difference from Baseline	Diverted	waste diversion rate	Cost	to overall diversion	compared to baseline
2b – Skip bin – no charge	673	-3%	101	15%	\$421,753	0.0%	\$211,252
3a – On request – uncontained 2m³, limit time, charged	200	-71%	30	15%	\$72,369	1.2%	-\$138,133
3b – On request – uncontained 2m³, limit time, no charge	329	-52%	49	15%	\$119,409	0.9%	-\$91,093

Note: Bulk waste diversion rate includes existing mattress, whitegoods and metal recycling only.

If the City continued to provide a bulk waste collection service in its current form, there would be an expected 691 tonnes requiring collection in 2020/21. With an assumed waste diversion rate of 15%, this would be expected to cost the City \$210,501 in 2020/21 in collection and disposal costs.

All of the collection options modelled would be expected to result in an overall improved, or equal to, the current overall waste diversion rate. The least costly option modelled was option 3a, on-request and charged, uncontained (2m³) with time limit service. This would be expected to cost an estimated \$72,369, resulting in a cost saving of approximately \$138,000 compared to the projected baseline costs. Option 3a would also result in the highest overall waste diversion rate with a 1.2% increase. The most costly options were skip bins (options 2a and 2b) with cost increases between \$45,000 and \$211,000 compared to the projected baseline. It's important to note that for the charged services, as a user pays system, a significant portion of this cost would be absorbed by the user, rather than shared across all ratepayers.

5.1.1 Post-collection sorting

The City could consider sending the materials collected as part of a bulk waste collection service to a facility for post-collection sorting to further increase the waste diversion rate, as outlined on page 23. Based on high level market analysis the service providers offer a similar range of prices for processing and disposal of bulk waste, between \$145 to \$165/tonne dependent upon the composition of the waste. WMRC have contracted Perth Bin Hire for sorting and processing on-request bulk verge waste. They provide a non-member councils rate of \$157³. This is significantly lower than the disposal rate (\$205/tonne) currently paid to Mindarie Regional Council.

TW18054 - Bulk Waste Detailed Options.4g FINAL 20-5.docx

January 2020| Page 30

Item 10.1- Attachment 1

³ \$135/tonne (ex GST) 2019/20 adjusted to include GST and inflation - WMRC Special Council Meeting Draft Minutes 7 November 2019 p 11 https://www.wmrc.wa.gov.au/about-us/council/meeting-minutes/





The estimated costs based on the modelled tonnages for each option are shown in Table 5-5.

Table 5-5: Estimated costs of post-collection sorting per option

Collection option	TPA total	TPA diverted	Improved Diversion rate	Processing/ Disposal Cost	Collection & Processing/ Disposal
1a - Scheduled – limit time	587	176		\$92,584	\$172,207
1b - Scheduled – limit time and volume	553	166	30%	\$87,138	\$162,077
2a - On request skip bin – charged service	408	122		\$64,285	\$255,608
2b - On request skip bin – no charge	673	202		\$106,070	\$421,753
3a - On request uncontained, charged	200	60		\$31,454	\$62,907
3b – On request uncontained, no charge	329	99		\$51,898	\$103,797

The least costly option would be option 3a, on request uncontained service, charged service at approximately \$63,000, due to the lower tonnages expected to be collected.

5.1.2 Enforcement

The City would need to decide what approach to enforcement it would take, depending on the option chosen. During the initial roll-out phase, the active use of an enforcement officer would be a valuable resource to help establish the requirements for the new service and demonstrate to the community that non-compliance will have ramifications. After the first 3-6 months, this could be scaled down to more of a soft approach to enforcing the requirements.

Talis have undertaken some preliminary cost modelling for using one fulltime equivalent (FTE) enforcement officer to undertake enforcement/compliance activities associated with bulk waste collections. In reality, this resource could be utilised by other City functions such as ranger services. It is estimated that this resource would be utilised up to 50% by the bulk waste collection services. The estimated costs of enforcement are shown in Table 5-6.

Table 5-6: Bulk waste – Optional bolt on services - Enforcement costs 2020/21

Base salary (1.0 FTE)	Base salary including overtime (10%)	Overheads (50%)	Total Labour costs	Utilisation by Bulk waste collections	Estimated labour costs attributed
\$73,268	\$80,595	\$40,297	\$120,892	50%	\$60,446

The estimated labour costs of enforcement of a new bulk waste collection service would be \$60,446. This does not include the cost of a fleet vehicle for use by the officer.

5.1.3 Education

Talis would strongly recommend that the City consider the provision of a waste education campaign for any changes to its bulk waste services. This could include a dedicated waste education officer for

TW18054 - Bulk Waste Detailed Options.4g FINAL 20-5.docx

January 2020| Page 31





approximately six months prior to the roll out along with a further six months after implementation. The modelling includes estimated costs for one waste education officer, including overtime (10%) and overheads (50%) along with a small provision for waste education materials. It is anticipated that the waste education officer would be utilised approximately 50% of 1.0 FTE. The estimated costs are summarised in Table 5-7.

Table 5-7: Bulk waste - Optional bolt on services - Waste education costs 2020/21

Base salary (1.0 FTE)	Base salary including overtime (10%)	Overheads (50%)	Total Labour costs (100% utilisation)	Expected utilisation by Bulk waste collections	Waste education materials	Total costs (labour and materials)
\$75,000	\$82,500	\$41,250	\$123,750	50%	\$15,000	\$76,875

The total estimated cost of a waste education campaign including labour and materials is \$76,875. This includes 50% of 1.0 FTE staff member along with \$15,000 budgeted for materials.

5.2 Bulk Waste Recycling Collections

The bulk waste recycling collection cost estimates were calculated based on participation rates for similar services provided by the City and other local LGAs (City of Stirling and City of Joondalup). The estimated tonnages are based on average weights of white goods (71kg) and mattresses (25kg) derived from the Waste Authority (2013) and the expected number of households utilising the service. The white goods cost per service includes degassing of fridges and freezers, where required. These are shown in Table 5-8.

Table 5-8: Bulk waste recycling cost estimates 2020/21

Bulk waste recycling collection	Collection/ household per annum	Participation rate	Number of participating households	Total estimated TPA	Cost per service	Total cost
White Goods	1	2.5%	455	32	\$46.00	\$20,942
Mattresses	1	2.0%	332	9	\$20.00	\$7,284
TOTAL				41		\$28,226

There would be an estimated 32 tonnes of white goods and 9 tonnes of mattresses to be collected and recycled, based on the projected number of households in 2020/21 resulting in an estimated \$28,226 in costs for the bulk waste recycling service. Assuming the above tonnages and a 100% diversion rate, there would be an estimated 0.23% increase in overall waste diversion as a result of this service. However, by continuing this bulk recycling service, the City would also save on disposal costs from diverting these materials from landfill.

TW18054 - Bulk Waste Detailed Options.4g FINAL 20-5.docx

January 2020| Page 32

Page 384





5.3 Bulk waste cost summary

The 'Bolt-On' extras are summarised in Table 5-9. It's important to note that for the charged services the council, or contractor, could directly re-coup costs from participating residents. Therefore the main costs incurred by council could be education and enforcement at \$137,321/ year or \$7.54/hhld.

Table 5-9 Summary of 'Bolt-on' costs

Bolt-on	Annual Cost	Cost/hhld
Enforcement	\$76,875	\$4.22
Education	\$60,446	\$3.32
Total Bolt-On Costs	\$137,321	\$7.54

A summary of the bulk waste costs for each option are shown in Table 5-10.

TW18054 - Bulk Waste Detailed Options.4g FINAL 20-5.docx



Bulk Waste Options Considerations Detailed Options Report City of Vincent



Table 5-10: Bulk Waste Cost Summary table

	Collection & Disposal only				Collection & Processing (Sorting)				Impact
Bulk waste Option	Collection & Disposal	Cost per household (exc. Bolt- ons)	Total cost incl. 'bolt on' extras	Cost per household (inc. bolt- ons)	Collection& Processing	Cost per household (exc. Bolt- ons)	Total cost incl. 'bolt on' extras	Cost per household (inc. bolt- ons)	on diversion rate
Current Service	\$210,501	\$11.56	\$347,823	\$19.10					
1a - Scheduled – limit time	\$178,926	\$9.83	\$316,247	\$17.37	\$172,207	\$9.46	\$309,528	\$17.00	0.7%
1b - Scheduled – limit time and volume	\$168,401	\$9.25	\$305,722	\$16.79	\$162,077	\$8.90	\$299,398	\$16.44	0.8%
2a - On request skip bin – charged service					\$255,608	\$14.04	\$392,929	\$107.89	1.5%
2b - On request skip bin – no charge					\$421,753	\$23.16	\$559,075	\$30.70	1.3%
3a - On request uncontained, charged	\$72,369	\$3.97	\$209,690	\$71.97	\$62,907	\$3.45	\$200,228	\$68.72	1.4%
3b - On request uncontained, no charge	\$119,409	\$6.56	\$256,730	\$14.10	\$103,797	\$5.70	\$241,118	\$13.24	1.2%

^{*} No charge service, therefore the cost per households is the cost for all households (included in rates) regardless of whether they use the service. For charged services, the cost per household is calculated based on the assumed participation rate and portion of which would be recouped through a user pays system.

TW18054 - Bulk Waste Detailed Options.4g FINAL 20-5.docx

January 2020 | Page 34





6 Policy Considerations

Regardless of the preferred collection model, it is important to take into account a number of policy and operational considerations including:

- Material to be collected;
- Collection service type;
- · Collection method;
- · Service frequency;
- Additional service policy;
- Service entitlement for apartment blocks;
- Illegal dumping management;
- Service costs (charged or included in rates if charged the conditions of charging and any
 differential charges e.g. apartments, extra collections, futile collections, illegally dumped
 material, recyclables and definitions for each),
- Acceptable waste presentation requirements/ collection location including length of time material can be placed out on kerbside;
- Bulk waste recovery objectives;
- Management of OHS risks;
- Futile collection policy e.g. charge for non-presented material.

Manual handling and exposure risks should be reduced by encouraging oversized and hazardous waste items to be disposed of directly to transfer facilities and making sure that crews have adequate time for collections and do not have to rush between pickups. The council should ensure:

- · Waste is on the verge for a minimum time period;
- Bulk waste is stored on and collected from within the property line for on-request services;
- Ensure residents are clearly informed about the types of hazardous waste that will not be collected and are advised of alternative collection methods for these material types;
- Respond promptly to hazardous waste placed on the verge.

Dumped waste can be created when residents put the wrong items out for collection or exceed the allocated limits, others add items to resident's piles or when the verge waste is rummaged through as part of scavenging.

To prevent these practices a well-designed collection service should be in place, along with community education measures and enforcement activities and should be defined as contractual considerations when going to tender.

6.1 Apartment blocks

6.1.1 Scheduled services

For scheduled services there may be an increased waste presentation limit for apartment blocks which could be limited based on the number of apartments or a total limit for example 4m³ for the entire

TW18054 - Bulk Waste Detailed Options.4g FINAL 20-5.docx

January 2020| Page 35





complex regardless of size. The City could adopt a policy where the strata could request additional collections, especially for bigger complexes.

6.1.2 On request services

The City need a clear policy on whether individual apartments or the strata are entitled to request a collection service. If its individual apartments can it be the tenant or does it have to be the owner. If the apartment changes tenancies would they be permitted an additional collection or would that be at cost. It is recommended that bookings be managed through the strata, and limited to the number of apartments within the strata. For example if there are four apartments/villas they may opt for a quarterly on-request service that all residents participate in. If it is a complex with 12 or more apartments a monthly booking could be arranged.

6.2 Illegal dumping

Illegal dumping can be a challenge for bulk waste with non-residents placing material out during scheduled collections on vacant blocks, or onto existing piles. It can be difficult to enforce as residents may incur a non-compliance notice but they may not have placed the material out for collection. The contractor or City responding quickly to these issues can reduce the extent of the problem. The Bulk Waste Policy should clearly state that illegal dumping will not be accepted and will be investigated. However the City will need to determine whether the contractor, council or resident is responsible for removing the non-compliant material. Talis recommend that the contractor remove the material and enforcement pass on the cost to the resident.

6.3 Futile collections

With an on-request collection residents may not place the material out, or they may place it out too late or in an incorrect location. If this is the case the City should require the contractor to take a photo of the collection, and make a note of the issue. Whether charged or not this would count towards the residents service entitlement, if an additional service is required then that could be charged, or added to the residents entitlement as required.

6.4 Non-booked collections

It is likely that some residents will place material out, because they see other households bulk waste out, without making a booking. In these instances the contractor should collect the waste but record it towards that household's bulk waste entitlement.

TW18054 - Bulk Waste Detailed Options.4g FINAL 20-5.docx

January 2020| Page 36





7 Contractual Considerations

The City should align the contract considerations with the policy objective, education messages and operational considerations. Some contractual considerations include:

- Duration of Contract;
- Services to be provided by the contractor such as collection, sorting, material recovery or disposal and recovery rate target;
- Timing of the service, number of collections to be provided each year, materials and collection limit;
- Management arrangements for priority materials (hazardous, metals, cardboard, organics, timber, white goods and e-waste at a minimum);
- Key performance indicators (KPIs) for diversion rates, service data collection, analysis and reporting service costs;
- Innovation in service delivery, including working with charity groups;
- Encourage the identification of other local management options for different materials through a phone or internet-based pre-assessment before booking a collection;
- Specify whether council or contractor is responsible for providing information to residents about the service, booking arrangements or timing, community education measures, enforcement activities and post collection clean-up;
- Specify provision for a mechanism to record and deal with residents' complaints/positive feedback;
- Consider performance payments to the contractor if KPIs are exceeded and penalties if they aren't reached; and
- Requirements to clean up spills and breakages
- Provision of summary performance data reporting that includes:
 - Number of properties service;
 - o Presentation rate;
 - o Number of collections per year;
 - Quantity of hard waste collected (tonnes);
 - o Average Quantity of hard waste per residential unit (tonnes);
 - Quantity of hard waste diverted from landfill (tonnes);
 - o Percentage diversion from landfill;
 - Cost of providing annual service;
 - o Average cost per dwelling; and
 - o Cost per collection.

Key points to specify under the contract should include:

- Contractor being responsible for the collection of all household bulky waste from households directly on a door-to-door collection basis within the council;
- Specify how contractor is to invoice council, including additional or futile services;
- · Specify who is responsible for communications with residents;

TW18054 - Bulk Waste Detailed Options.4g FINAL 20-5.docx





- Whether the contract includes the collection of bulky waste from commercial premises or civic offices at a separate rate;
- Whether the contract includes collection of illegally dumped material at a separate rate, and maximum service response times.
- The contractor is responsible for collection and processing of all material that is placed out and should arrange appropriate safe collection, storage and handling of hazardous wastes.

7.1 Apartment blocks

The Contractor should be required to collect all compliant material presented at apartment blocks. Depending on the policy that is it place a differential rate may be provided for apartment block collections.

7.2 Illegal dumping

Illegal dumping, of bulk waste material, or any illegally dumped waste, could be included in the contract as an additional service charged at the standard service rate. The Contractor should be required to photograph and record any details of the material presented and mark the collection against the property where the material was collected. This should be reported to Council for further investigation or management.

7.3 Futile services

A contractual consideration is who is responsible for the cost of futile services. For example:

- If residents request a service but don't present the material the contractor should photograph the vergeside, time and date stamped and the record placed against the property;
- If residents place material out, but not in the correct location the resident could be required
 to place the material at the correct location and a re-visit may be considered at cost to the
 council.

TW18054 - Bulk Waste Detailed Options.4g FINAL 20-5.docx





8 Recommendations

Council has a vision to achieve zero waste to landfill by 2028. Based on the modelling undertaken, the option that will provide value for money and help the City to move towards zero waste to landfill would be option 3a - On request uncontained, charged would be optimal if council focus is on diversion from landfill. This option is the least costly and would be expected to deliver the highest waste diversion rate of all the options and reduce bulk waste generation rates.

Therefore, with regard to bulk waste collections Talis recommends:

- Residents be charged for an on-request service administered by a contractor;
- Only one service be provided per household each year;
- A total volume limit of 2m³ be implemented, instead of the current unlimited volume collection;
- The City retains an uncontained system rather than adopting a skip bin system; and
- The City should consider reducing the amount of time that material can be presented prior to
 the collection date. For the majority of councils material is not permitted to be presented until
 the weekend prior to the collection week, to assist with reducing illegal dumping.

Recycling services recommendations:

- As outlined above, continue to provide one bulk hard waste collection service (inclusive of
 mattresses, white goods, e-waste, metals, and other recoverables), as an on-request charged
 collection, with additional on-request mattress and white goods recycling collections provided
 at cost (as now);
- Engage a contractor that optimises recovery of recyclable materials; and
- During the booking of bulk waste collections, collect information on the type of materials being collected to determine whether the material could be reused via a charity or online network such as Freecycle or Buy Nothing group.

Talis also recommends that the City consider the issues raised in the Policy (Section 6) and Contractual (Section 7) considerations sections of this report to manage the implementation of the proposed service.

TW18054 - Bulk Waste Detailed Options.4g FINAL 20-5.docx





References

EEB - 2015 - What A Waste Performance Contract For Bulky Waste Could Look Like http://www.acrplus.org/images/project/Waste_Performance_Contracts/Example_LR_FINAL.pdf

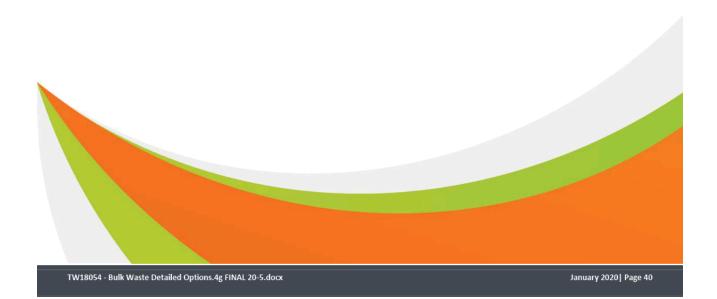
Mindarie Regional Council, (2009). MRC Verge Waste Management Report. Available: https://www.mrc.wa.gov.au/MindarieRegionalCouncil/media/Documents/Waste-Minimisation/MRC-Verge-Waste-Management-Report.pdf

Metropolitan Waste and Resource Recovery Group – 2016 - Hard Waste Services Leading Practice Guide https://mwrrg.vic.gov.au/assets/resource-files/Hard-Waste-Guide-Web2.pdf

Profile .id, (2016). City of Vincent Housing Tenure. Available: https://profile.id.com.au/vincent/tenure

Waste Authority (2013). Guidance Note 6: Converting volumes to tonnes.

WALGA – Better Practice Vergeside Collection Guidelines
https://www.wastenet.net.au/Profiles/wastenet/Assets/ClientData/Document-Centre/Better_Practice_Vergeside_Collection_Guidelines.pdf







City of Vincent

Public Engagement and Communications Strategy

Bulk Verge Collections

Contents

1.	Background and rationale for change	3
2.	Objective	3
3.	Community Consultation	3
4.	Target Audience	5
5.	Stakeholders	5
	5.1 External stakeholders	5
	5.2 Internal stakeholders	5
6.	Communication Stages	5
	6.1 Communication Channels (if moving to a new verge side service)	6
	6.2 Supporting information	7

1. Background and rationale for change

The City's Waste Strategy 2018 – 2023 with a Vision of "Zero waste to landfill by 2028" recognises that the existing bulk hard waste verge collection methodology is very out dated and encourages the generation of waste. Additionally, only 15% of the material collected is currently recovered through limited source separation on the verge.

The City currently contracts out its Bulk Verge Collection services. This service comprises one bulk junk collection and two bulk green collections per annum, at a cost of around \$440,000 per annum; the bulk hard waste 'Junk" component accounting for around \$200,000 of this figure.

This service allows residents to present unlimited volumes of bulky household items, including furniture, mattresses, white goods and e-waste on their verge, for a period of up to 10 days prior to the scheduled collection. In the last collection cycle (i.e. January-February 2019), the City collected 685 tonnes of bulk hard waste, of which 15% (103 tonnes) was recycled.

Should the Council decide to modify the existing Bulk Hard Waste Services, a comprehensive communications plan is required to ensure the efficient and successful change of services. This Communications Strategy will assist the City in successfully engaging with residents, prior to, during, and post implementation of the service change.

2. Objective

Effective communication is key to supporting change and managing any potential opposition or misconceptions that the change in services may bring. The key objectives of this Communication Strategy is to:

- Support the City's target of zero waste to landfill by 2028 by promoting waste prevention and reduction.
- Consult with the community to gauge their support and thoughts on the available verge collection services options.
- Provide opportunities for resident concerns to be heard and responded to.
- Encourage maximum levels of source separation/exploring different waste disposal options.
- Mitigate negativity surrounding changes to system.

This Communications Strategy outlines the type of media that will be used to support the changes to services. It is intended for use until the community consultation is launched, and beyond.

The City's key underpinning marketing objectives are to:

- · Seek feedback on proposed options
- Communicate the change to the community

3. Community Consultation

A community consultation will be run to help identify community sentiment around the existing verge collection and the proposed options. As this project requires all residents to change their behaviour there is a need to get a very clear view of our community and their attitudes to waste so we can tailor our strategy accordingly.

The community consultation will provide all residents the opportunity to voice their concerns or thoughts. It can add to the research by identifying barriers to transition and highlight potential problem areas to address. It is anticipated that a fair percentage of respondents will be those who are already engaged or passionate about waste (promoters or detractors).

3

To ensure a consistent approach, the community consultation will align with the options discussed at the Community Engagement Panel Session held on 30 March 2020.

The following six refined options were presented and discussed:

- 1a Scheduled limit time material is presented 48 hours prior
- 1b Scheduled limit time material is presented & limit volume 2m3
- 2a On request skip bin charged/service
- 2b On request skip bin no charge
- 3a On request uncontained 2m3, 48 hours prior, charged
- 3b On request uncontained 2m3, 48 hours prior, no charge

The market research will be conducted by the independent research company CATALYSE Pty Ltd to gather baseline data of what the community in general feels about waste and the existing verge collection system. It will enable us to gain a clearer community wide view. This baseline data will be demographically weighted and will assist in tailoring marketing materials and strategies to reach the unengaged segments of our community.

The population for the purpose of the research is all households in the City of Vincent (including Multi-Unit Developments).

The survey will be emailed to 3,000 randomly selected residents and 1,000 copies will be posted out to randomly selected households. Residents will also have the opportunity to "Opt in" to complete the Questionnaire, which will be available via the City's Engagement.HQ.com Site. For statistical reliability the aim is to hear from a minimum of 400 randomly selected residents, which would provide sampling precision of +/-5% at the 95% confidence interval and would provide a robust and reliable sample on which to make considered decisions.

The consultation will align with the consultation run by CATALYSE on FOGO in 2019, and as such will enable the City to directly measure and compare survey findings.

Below is the timeline for the intended consultation process. This timeline is very tight, but has been developed specifically to enable the presentation of consultation results to the 22 September Council Workshop. This in turn will then allow sufficient time for Council Reporting/Approvals and the subsequent contract development, award and mobilisation, with an anticipated "Go-Live" of 1 July 2021.

This timeline is also aligned with other Waste Strategy project timelines, to prevent mixed messages or communication saturation/overload (i.e. Potential discontinuation of Commercial Collection Services from 30/6/21 and FOGO implementation/major launch from October 2021).

4

Item 10.1- Attachment 2 Page 397

6-Jul-20 13-Jul-20 20-Jul-20 27-Jul-20 3-Aug-20 10-Aug-20 17-Aug-20 24-Aug-20 31-Aug-20 29-Jun-20 Responsible **Timing Plan** Phase 1 Commission study CoV CAT / CoV Develop questions by 10 July Council meeting to approve Communications 28 CoV Strategy Review and finalise questions CAT / CoV 29 Provide databases CoV Generate random samples CATALYSE Phase 2 Print and mail (1,000 copies) 30 ■ CoV Online programming CATALYSE email invitations (3,000 contacts) CATALYSE 10 Respondents Data collection Receive hard copies up to 7 Sept (note: CATALYSE **=** | **=** | 7 accounts COVID-19 delays with mail) Data entry and processing CATALYSE Analysis and reporting CAT / CoV Presentation

Task to be completed in week commencing:

Table 1: Proposed Timeline Community Consultation Bulk Verge

4. Target Audience

The main target market is all residents in the City of Vincent (see details in 3. Community Consultation).

5. Stakeholders

5.1 External stakeholders

There are a number of champions or groups in Vincent that help deliver the campaign or its messages. These include our Town Teams, local influencers, environmental and catchment groups, sporting clubs, volunteer groups, playgroups and more.

5.2 Internal stakeholders

Internal stakeholders are vital in ensuring clear and consistent messaging during each communication stage, these include elected members, customer service staff, marketing services, operational staff, rangers and other employees.

6. Communication Stages

This Communications & Consultation Strategy will be rolled out in a number of stages:

- Consultation to seek community feedback on the verge collection system and proposed options, potential barriers and attitudes towards the options
- Pre-launch to provide clear information regarding service change
- Post-launch to continue to educate people on correct system usage and support the City's target of zero waste to landfill.

5

Key Timeframes	Description	Target
Consultation		
7 March 2020	Community Engagement Panel Session	Members of the City's Community Engagement Panel
28 July 2020	Council Meeting – to approve Public Engagement and Communications Strategy	Council
August 2020	Community consultation on verge collection system and proposed options— as a baseline to determine effectiveness of a service change (refer detailed timeline Table 1)	All Residents
22 September 2020	Consultation results shared with Council Members at a Council Workshop.	Council
20 October 2020	Council Meeting - Share consultation results and approve selected option	Council, Media, Residents
Pre-launch		
February/March 2021	Communications rollout explaining the new collection system - including but not limited to: letter-box drop, social media, PR video clips to explain how the service and booking system works. Providing clear pathways for further information online, in person and over the phone.	All Residents
March 2021	Customer Service, Rangers and Digital Marketing staff briefed and prepared to understand service change	Customer Service / Ranger Services/ Digital Marketing
March 2021	Launch day promotions and reminders	All Residents
July 2021	New service commences	All Residents
Post launch		
July 2021	Waste to monitor service uptake and illegal dumping	Waste/Ranger Services
August 2021	Education campaign continues	All Residents

Table 2 Verge Collection Service Change - Timeframe

6.1 Communication Channels (if moving to a new verge side service)

- Advertising
- Printed materials
- Digital assets
- Video explaining the new service/booking system
- Direct mail
- Social media and influencer campaign
- PR campaign
- Signage

6

Item 10.1- Attachment 2 Page 399

- Displays
- Face to face interaction and opportunities (COVID-19 restriction dependent)
- Messages in regular City communications (monthly ad, e-news, TV screens)

Including face to face opportunities for two-way communication is essential to help residents feel informed and ready to undertake the change.

Digital and social media campaigns including videos would also be a key element of this campaign to aid peoples understanding of our key messages.

6.2 Supporting information

Secondary logos and branding style guides are available for use. We may consider adding these to our City branded marketing materials to show links to other programs happening in WA.

- Recycle Right Campaign https://recycleright.wa.gov.au/ funded by SMRC but available to use for a licence fee.
- Waste Sorted http://www.wastesorted.wa.gov.au/ Waste Authority funded branding that
 is supposed to provide consistent messages across WA local governments.
- Own your Impact https://ownyourimpact.com.au/our-waste-problem also Waste Authority funded.
- Face your waste https://faceyourwaste.com/ Mindarie Regional Council (MRC) education campaign.

Item 10.1- Attachment 2 Page 400

11.1 DRAFT YOUTH ACTION PLAN 2020-2022

Attachments: 1. Draft Youth Action Plan 2020-2022 U

RECOMMENDATION:

That Council:

- 1. RECEIVES the Draft Youth Action Plan 2020-2022, at Attachment 1;
- 2. AUTHORISES the Chief Executive Officer to provide local public notice of the Draft Youth Action Plan 2020-2022 for public comment for a period of 21 days, inviting written submissions in accordance with Council Policy No. 4.1.5 Community Consultation;
- 3. NOTES that a further report will be presented to the Ordinary Council Meeting in September 2020 detailing any submissions received during the public comment period; and
- 4. NOTES that the Draft Youth Action Plan 2020-2022 will be modified to improve formatting, styling and graphic design, as determined by the Chief Executive Officer, prior to publication.

COUNCIL DECISION ITEM 11.1

Moved: Cr Castle, Seconded: Cr Gontaszewski

That the recommendation be adopted.

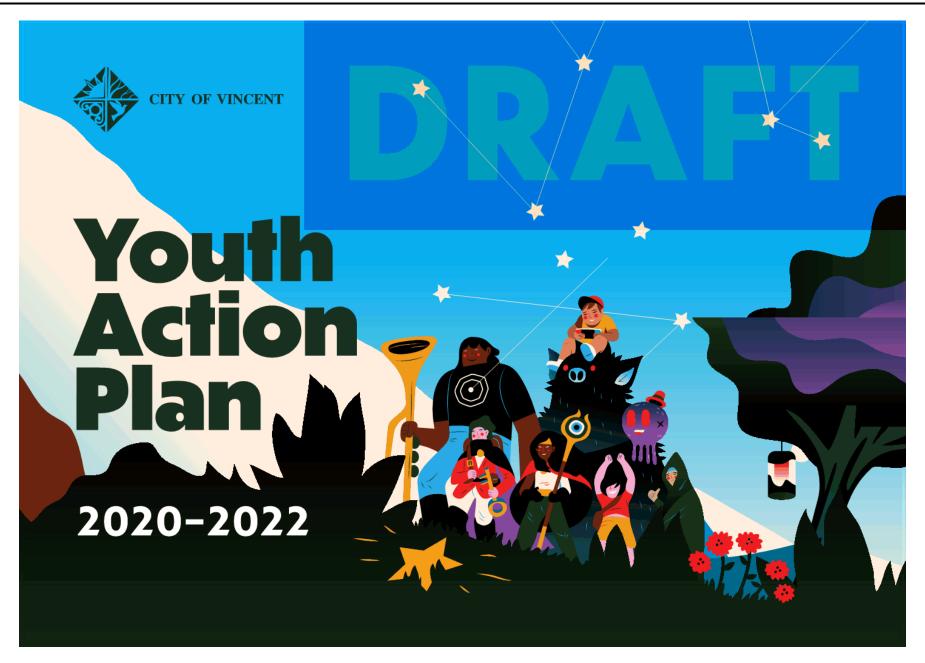
CARRIED UNANIMOUSLY (8-0)


For: Mayor Cole, Cr Gontaszewski, Cr Castle, Cr Fotakis, Cr Hallett, Cr Loden, Cr Topelberg and Cr

Smith

Against: Nil

(Cr Wallace was on approved leave of absence for the Meeting.)





4 ABOUT THIS PLAN

5

INTRODUCTION FROM THE MAYOR

6

ABOUT OUR
YOUTH ACTION PLAN

6

OUR FIVE YEAR VISION

7

OUR GUIDING PRINCIPLES

7

OUR TWO YEAR PLAN

DE

CITY OF V

WHO WE E

...

THE IN

KEY F

EVALU

Cover art and assets by ADRIAN du BUISSON

2 | City of Vincent







INTRODUCTION FROM THE MAYOR

To be drafted. Um sum lant ullame porero oditatu ribeaqui quis atur, quat aut re, explab iur soluptaqui blabore optati blam sunt voluptaque precum invelibustia ditiasi mintiora doluptat.

Bitio blab in el iminimi, sim eiusam simolorum eicitiunt, qui dolutem ut ma parum ea quid molestios quia sequiducita demporepti demporia net, sit est, si iligniment idenda quo blaut mo molorio tet peratur sam, sitat lame verias ute in rest aciliqui quis aliquamet, omnis molor milluptat undigent volorum eum namentisque autam dis maximpo reribus ut la qui andant, similla tintio minctem niet, omnimpos elique nita ne net ad quiam iusda il is doles ide num el everit pa etur, corupta sequi nonseque non essedites es aut ut as ut expero vel inciam laborerro volumquassus expe

denihicatia veliat e qui dolorem que n hilliquis acestib usi sit, sumque modis vitat ani atestot ae ra et aut es enest, quam quis doluptu

et evento moloreh et volum et ullaut i int velicius sus abo



6 | City of Vincent

ABOUT OUR YOUTH ACTION PLAN

This Plan has been developed to align with, and actively contribute to, the City's Strategic Community Plan 2018-2028 which identifies the community's vision and strategic priorities for Vincent – linked to the community's aspirations for the future. In particular the Plan supports our key priorities of Connected Community, Thriving Places and Innovative and Accountable by providing a roadmap for delivering relevant and meaningful services and support for our youth, as an integral part of the fabric of our community. It will guide our actions in the youth space to ensure we continue working towards a thriving and positive experience for all youth in our community.

As a key source of vitality, energy, enthusiasm and innovation it is essential we provide our young people with opportunities to have their voice heard and actively participate in our community. The City of Vincent is committed to working in partnership with the community to enhance the health and wellbeing of young people. Through the Plan, we hope to outline positive elements and areas of improvement in youth service provision as well as opportunities to engage in a wide variety of social, economic, cultural, recreational, learning and civic activities.

With 12–25 years of age being such a formative time in a person's life, it is important that our Plan stays current and relevant in an environment that changes so rapidly in terms of technologies, trends and topical issues. For this reason, we have adopted a tiered approach to our first Plan which will help us continue to deliver on the ground, while contributing to a longer term vision.

OUR FIVE YEAR VISION

The opportunities and challenges experienced by youth change throughout their teenage years and into early adulthood. Over the next five years, the City has made the pledge to continuously grow our understanding of, and relationship with, youth in our City. Our vision is to Support, Connect and Empower our Youth.







OUR GUI

Our vision is suppounderpinned the

Authentic and

We respect and val genuine and auther resilience and empe

Equitable and

We recognise all o understand that th all voices are heard

Evidence base

Our work must be encourage collabo well-informed and

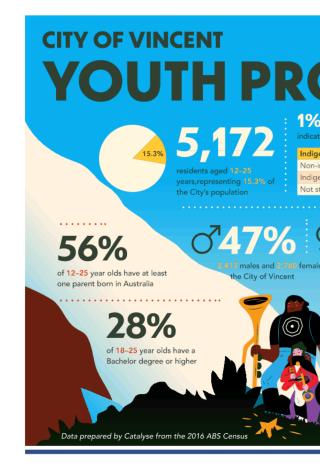
OUR TWO

Our vision is also s commitment. It est of youth who live, recognising and su young people, sen

Item 11.1- Attachment 1 Page 405



DEVELOPMENT OF PLAN 10 | City of Vincent



WHO WE ENGAGED WITH AND HOW

An extensive consultation and engagement process was undertaken to capture the range of views, opinions and knowledge of our youth, community and service delivery organisations. Consultation for the Plan kicked off in October 2019 with a City of Vincent WA Youth Forum. Over the six months to April 2020 we heard from over 400 youth, interested community members, service providers and Government agencies. Consultation focused around the areas of health and wellbeing, recreation, community support and opportunities, and employment and education. We used surveys to gather core data and conversations to hear people's stories, experiences and ideas.

Youth and community consultation

Our City is home to, and visited by, youth from all walks of life. To capture this diversity the consultation aimed to engage with as many community members as possible to hear a range of young voices in a variety of settings - from attending community events and recreational training sessions to informal conversations on the street. Through almost 400 survey responses we gained critical information about what matters most to our youth. Through conversation we heard stories, challenges experienced and general day-to-day concerns. The City's Vincent Youth Network were consulted and encouraged to seek the views of their peers and we also gained valuable insight from parents and the broader community about what programs and initiatives they'd like to see more of for youth in our community.

Service provider and organisational consultation

Conversations with youth focused service providers and various organisations was invaluable in providing both strategic and operational context for this Plan. Youth engagement hubs, crisis management providers and educational institutions provided vital insight into the variety, breadth and depth of the issues and priorities facing our young people. Research and discussions with State and Local Government agencies, peak bodies and advisory groups has also been essential in building our understanding of broader strategic considerations in the youth space and service networks the City forms a part of.

knowledge that has strengthened our understanding of the young people that live, work, play and visit our City including what motivates them, what excites them, what concerns them work to deepen this understanding and it is our relationships with our youth, our community, service providers and other organisations that will ensure the services we deliver support, integrate with and contribute to the holistic youth picture and a promising youth future.

Our consultation and engagement has provided us with valuable and what they would like to see from Council. Over time, we will





Item 11.1- Attachment 1 Page 408



Mental health, environment, and employment and education where the top three issues that matter most to our youth. Nearly 50% of the youth that identified mental health as a priority experience or have experienced a mental health condition. 35% were also worried about the mental health of their friends and/or family, and nearly 70% would like other people to understand more about mental health. There is a strong desire from our youth for more opportunity to be actively involved in environmental initiatives and to increase broader community environmental awareness. With regards to education and employment, 60% of our working youth that responded to the survey felt ready to enter the workforce, while 33% felt they needed more support. Working close to home was also important.

There was a strong positive response about the vibrancy and inclusiveness of the City of Vincent, the green spaces and open areas. We also heard that while the variety of events and activities on offer is generally hitting the mark, 35% would like more workshops with arts and culture and music events being the most popular. Cost, hobbies and accessibility are the biggest factors determining whether our youth attend an event.

We were also incredibly pleased to hear the innovative and creative suggestions from young people about how we could work with them to build an even better City.

A summary of outcomes and feedback received through our youth survey can be found at Attachment 1.

We know there is also a proportion of our young people experiencing very complex challenges and barriers to basic living standards and wellbeing. The City of Vincent has crisis-management services and various youth engagement hubs operating within its boundary, and it is important that we not only acknowledge the work they do, but support and advocate for them wherever possible.

All of the feedback we have received over the six months of consultation has been considered and reflected in the development of the key focus areas and deliverables in this Plan.

A YOUTH VOICE

It is important that we involve young people in planning and decision mal them. The City hosts groups with a specific focus on youth affairs, ensuring guiding principles.

Vincent Youth Network

The City of Vincent has a well-established Youth Network made up of a divers who live, work, study, play and visit in the City of Vincent. The Network meets activities for youth that encourage their participation and engagement with the

Children and Young People Advisory Group

The City's Children and Young People Advisory Group, comprised of Council M representatives, is tasked with identifying, advocating and exploring ways of ad children and young people in the City of Vincent. The group provides recomme

- Initiatives which foster closer relationships and ongoing liaison between lo
- · Matters which may impact on schools and/or students in the City;
- Promotion and enhancement of the City's services, facilities and programs and young people;
- · Strategies to address the needs of young people in the City; and
- Actions to be undertaken to inform, educate and raise awareness in the cofaced by children and young people.

14 | City of Vincent



16 | City of Vincent

KEY FOC

Consultation, feedback and research has allowed us to identify four key areas we will focus on over the life of the Plan.

These focus areas will allow us to deliver targeted and tangible outcomes that work towards achieving our vision of supporting, connecting and empowering the City's youth.

Supporte

FO

Create, promote empower and build reach their

FO

Support our you

EVALUATION AND REVIEW

This Plan establishes priorities and deliverables for the two years to 2022. It provides the framework for how we intend to support, connect and empower our young community based on the feedback we have heard.

To make sure the City's contribution and commitment stays relevant, we will monitor progress against the Plan. Our success will be measured through key performance indicators (KPIs) developed to support operational deliverables for each focus area. These KPIs will be based around:

- changes in the volume and variety of initiatives where a youth focus is considered and/ or incorporated (both organisational and community facing);
- changes in youth participation rates at events, programs and activities; and
- feedback received through ongoing consultation and engagement with our youth, our community, local service providers and other stakeholders.

A second phase of the Plan will be developed and implemented in 2022, building upon the achievements of this current Plan.

To ensure we are held accountable to the actions within this Plan, we will report on our progress through a number of formal reporting mechanisms including the Children and Young People Advisory Group, annual reporting and Corporate Business Plan updates. We will also communicate our achievements and progress to the community through our social media platforms, newsletters and relevant publications.



R I City of Vincor

THEME

SUPPORT AND OPPORTUNITY

Create, promote and support opportunities that empower and build capacity of our young people to reach their diverse maximum potential

O I City of Vincent



Actions	Delive
Ensure youth has access to information, resources and opportunities to support their potential	Develop an educational and recreational work deliver engaging sessions Promote and increase awareness of community outh component Promote connections, networks and access to
Support, promote and create leadership and empowerment opportunities for youth	Investigate establishment of a youth traineesl Review the composition and function of exist Ensure that events offered by the City to your different capacities (i.e. spectating, volunteer different age groups and varied interests Advocate for a youth voice in public consultation.
Promote the valuable contribution of young people to our community	Showcase and celebrate the contributions of our community Partner with local schools, local businesses ar recognise personal or professional achievement
Communicate with youth in an age- appropriate manner to maximise reach and uptake	Review and expand (where appropriate) Vince Ensure content is constructed and delivered is and increase awareness

THEME

COMMUNITY AND PARTICIPATION

Foster a sense of inclusiveness and belonging by providing opportunities for young people to connect with to each other and the broader community

22 | City of Vincen



Actions	Delive
Facilitate and support opportunities that encourage young people to build strong social networks through connecting with the broader community	Ensure all the City's Calendar of Events consider a youth element Liaise with established community groups (To young people to contribute and participate in
Provide opportunity for youth to be actively involved in community initiatives	Seek broad youth input into the events and act Promote volunteering opportunities Ensure events offered/available to youth throug capacities (i.e. spectating, volunteering, leading
Provide safe youth-friendly spaces that offer young people spaces to connect and engage in activities (social, recreational or educational)	Ensure a youth focus is considered in the dev service programs (i.e. Beatty Park, Library and Review the City's facilities and spaces to ident and opportunities
Consider accessibility and inclusion in all aspects of youth planning and service delivery	 Ensure a range of services, activities and events diversity of our youth, reflecting varied interests profiles (ie. LGBTQI+, ATSI, CaLD, at-risk, Peop

THEME

RESILIENCE AND WELLBEING

Support our youth to be strong, healthy, safe and active

24 L City of Vincon



Actions	Delive
Support service providers in their advocacy efforts and in their service delivery to youth	Establish regular exchange of information to affecting young people Continue to develop relationships with servic to promote awareness of their services Stay informed of current and emerging trends
Support a positive sense of self	Facilitate creation of positive experiences and of music or other creative platforms Foster wellness by ensuring youth has knowled wellbeing, sense of safety and belonging
Identify opportunities to promote and support the mental health and wellbeing of our young people through partnership with service providers	Explore workshop opportunities focussed on promote confidence and support the transitic Continue to explore current and potential relimental health service providers

THEME

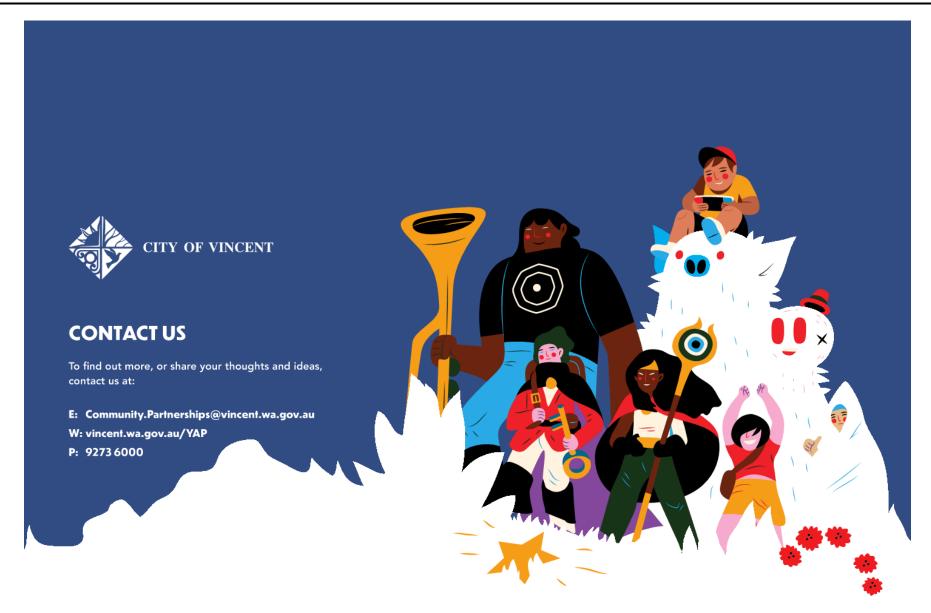
ORGANISATIONAL CAPACITY

Build organisational capacity through partnerships, knowledge and ensuring a youth voice is considered in service delivery

26 | City of Vincen



Actions	Deliv
Build understanding of our youth sector and its evolving nature	Develop an expanding library of quantitative Investigate ways to improve linkages and da Stay informed of State, Federal and local Go with a youth focus
Encourage integrated decision-making	Encourage a youth lens in the development of Action Plan, Arts and Culture Strategy, Public I- Development Strategy etc.) Ensure Council-led community engagement in contribute where possible Enhance internal capacity to promote holistic, Use youth-focused communication channels to
Explore opportunities for greater partnerships with service providers, educational institutions and peak bodies	Continue participation in cross-agency collab Consider collaborative opportunities with loc focussed initiatives Support service providers with their youth ac
Offer open and inviting platforms for youth to share and communicate their needs, issues and aspirations	Review existing methods of engagement wit expand/improve Engage with, and seek feedback from, youn for youth to contact and communicate open Consider formal platforms/advisory groups is



Item 11.1- Attachment 1 Page 416

11.6 ADOPTION OF 2020/21 ANNUAL BUDGET

Attachments:

- 1. Financial Statements 2020/21 Budget 🗓 🖫
- 2. Capital Budget 2020/21 🗓 🛣
- 3. Detailed Operating Statements by Directorate 2020/21 🗓 🖫
- 4. Fees and Charges Schedule 2020/21 U
- 5. Financial Hardship Guidelines Rates J
- 6. Differential Rates Community Submissions U
- 7. Budget Presentation to Council Briefing 21 July 2020 🗓 🛣

RECOMMENDATION:

That Council BY ABSOLUTE MAJORITY:

1. BUDGET:

Pursuant to the provisions of Section 6.2(1) of the *Local Government Act 1995* and Part 3 of the *Local Government (Financial Management) Regulations 1996*, ADOPTS the City of Vincent Annual Budget as detailed in Attachments 1 and 2 for the year ended 30 June 2021, which includes:

- 1.1 Statement of Comprehensive Income by Nature or Type, and Statement of Comprehensive Income by Program, showing a net result for that year of (\$5,290,640);
- 1.2 Statement of Cash Flows showing a net cash provided by operations of \$4,266,357 and net decrease in cash held of \$5.145.219:
- 1.3 Rate Setting Statement by Program showing an amount required to be raised from rates of \$35,926,422;
- 1.4 Transfers to/from Reserves as detailed on the Cash Backed Reserves Statement showing a 30 June 2021 closing balance of \$7,778,256 which is a net decrease in cash reserves of \$3,247,734;
- 1.6 Notes to and forming part of the Budget as included in Attachment 1; and
- 1.7 Capital Works Program showing a total of \$10,550,052 (including 2019/20 carry forward projects).

2. RATES:

NOTES consideration of the submission received in response to the Notice published in accordance with section 6.36(1) of the *Local Government Act 1995* and for the purpose of yielding up the deficiency disclosed by the Budget adopted in 1 above, Council pursuant to Sections 6.32, 6.33 and 6.35 of the *Local Government Act 1995*, IMPOSES the following differential general rates and minimum payments on Gross Rental Values (GRV):

2.1 General Rates:

Differential General Rate	Cents in the dollar
Residential	7.90754
Residential Vacant	7.25000
Commercial Vacant	12.81700
Other	6.71800

2.2 Minimum Payments:

Differential General Rate	Minimum Payment on GRV
Residential	\$1,211.90
Residential Vacant	\$1,211.90
Commercial Vacant	\$1,516.40
Other	\$1,197.70

2.3 RATE PAYMENT OPTIONS:

Pursuant to Section 6.45 of the Local Government Act 1995 and Regulation 64(2) of the Local Government (Financial Management) Regulations 1996, ADOPTS the following due dates for payment in full by one payment on the due date or in 4 instalments:

Option	Instalment	Date
(a)	Due Date/First instalment	18 September 2020
(b)	Second instalment	13 November 2020
(c)	Third instalment	8 January 2021
(d)	Fourth instalment	12 March 2021

2.4 INSTALMENT, RATES SMOOTHING AND ARRANGEMENTS, ADMINISTRATION FEES AND INTEREST CHARGES:

- 2.4.1 Pursuant to Section 6.45(3) of the Local Government Act 1995 and Regulation 67 of the Local Government (Financial Management) Regulations 1996, ADOPTS an instalment administration charge of \$8.00 per instalment for payment of rates by 4 instalments, to apply to the second, third and fourth instalment;
- 2.4.2 Pursuant to Section 6.45(3) of the Local Government Act 1995 and Regulation 68 of the Local Government (Financial Management) Regulations 1996, ADOPTS an interest rate of 5.5% where the owner has elected to pay rates through an instalment option, rates smoothing or alternative payment arrangement.

2.5 LATE PAYMENT INTEREST ON OVERDUE RATES AND AMOUNTS:

ADOPTS an interest rate of 8% per annum, calculated daily from the due date and continuing until the date of payment on overdue:

- 2.5.1 rates in accordance with Section 6.51(1) of the *Local Government Act 1995* and Regulation 70 of the Local Government (Financial Management) Regulations 1996, subject to Section 6.51(4) of the *Local Government Act 1995*; and
- 2.5.3 amounts due to the City in accordance with Section 6.13 of the *Local Government Act 1995*; and
- 2.5.4 In accordance with clause 14 of the Local Government (COVID-19 Response)
 Ministerial Order 2020, interest on outstanding rates cannot be applied to an
 excluded person, as defined in the Local Government (COVID19 Response)
 Ministerial Order 2020, that has been determined by the City of Vincent as
 suffering financial hardship;

Subject to the following exclusions - deferred rates, current instalment amounts not yet due under instalment payment options, registered pensioner portions and current government pensioner rebate amounts;

3. RUBBISH CHARGE:

Pursuant to Section 67 of the *Waste Avoidance and Resources Recovery Act 2007*, ADOPTS the following annual charges for the removal of domestic waste and recycling for all non-rateable properties receiving the service:

Removal Service	Annual Charge
240L weekly waste collection	\$386
140L weekly waste collection	\$243
240L fortnightly recycling collection	\$101
360L fortnightly recycling collection	\$133

4. REPORTING OF BUDGET VARIANCES:

Pursuant to Regulation 34(5) of the *Local Government (Financial Management) Regulations* 1996, ADOPTS the monthly reporting variance for the 2020/21 financial year of 10% or more, where that variance is also more than \$20,000;

5. FEES AND CHARGES:

Pursuant to Section 6.16 of the *Local Government Act 1995*, ADOPTS the Schedule of Fees and Charges;

6. RATES WAIVER:

Pursuant to Section 6.47 of the *Local Government Act 1995*, WAIVES the 2020/21 local government rates for the following groups:

Floreat Athena Soccer Club	Litis Stadium	\$23,177.10
Leederville Cricket Club Inc.	Britannia Reserve	\$2,384.89
Earlybirds Playgroup Inc.	87 The Boulevarde	\$1,197.70
Highgate Forrest Park Playgroup	Forrest Park	\$1,974.42
Volleyball WA	Royal Park	\$3,560.54
North Perth Community Garden	Woodville Reserve	\$1,197.70
Vincent Men's Shed	Woodville Reserve	\$1,343.60
North Perth Bowling Club	Woodville Reserve	\$3,392.59
North Perth Tennis Club	Woodville Reserve	\$2,452.07
Tennis Seniors WA	Robertson Park	\$5,911.84
Forrest Park Croquet Club	Forrest Park	\$4,836.96
Perth Soccer Club	Forrest Park	\$1,545.14
Perth Soccer Club	Dorrien Gardens	\$17,740.22
Azzurri Bocce Club	Dorrien Gardens	\$4,568.24
Gymnastics WA Inc.	Loftus centre	\$13,083.64
Loton Park Tennis Club	Loton Park	\$2,720.79
Leederville Tennis Club	Richmond St Leederville	\$3,191.05
East Perth Football Club Inc	Leederville Oval	\$10,804.25
Subiaco Football Club Inc.	Leederville Oval	\$12,761.41
North Perth Playgroup Inc.	15 Haynes Street, North Perth	\$1,197.70
Mount Hawthorn Toy Library Inc.	Mt Hawthorn Community Centre	\$1,197.70
Mount Hawthorn Playgroup Inc.	Mt Hawthorn Community Centre	\$1,197.70
Floreat Athena Soccer Club Inc.	Britannia Reserve	\$2,384.89
Swimming WA Inc.	Beatty Park	\$3,397.96
TOTAL		\$127,220.11

7. APPROVES the Financial Hardship Guidelines included in Attachment 5; and

8. NOTES an allowance of \$250,000 within the budget that will be used to assist ratepayers in financial crisis.

COUNCIL DECISION ITEM 11.6

Moved: Cr Gontaszewski, Seconded: Cr Castle

That the recommendation be adopted.

AMENDMENT 1

Moved: Cr Gontaszewski, Seconded: Cr Castle

That clause 1.3 of the Recommendation be amended as follows:

1.3 Rate Setting Statement by Program showing an amount required to be raised from rates of \$35,926,422 \$35,913,642, and the proposed financial statements be updated accordingly.

REASON:

The rates waiver included in the proposed budget was incorrectly reflected as \$140,000, it should be \$127,220.

AMENDMENT CARRIED (8-0)

For: Mayor Cole, Cr Gontaszewski, Cr Castle, Cr Fotakis, Cr Hallett, Cr Loden, Cr Topelberg and Cr

Smith

Against: Nil

(Cr Wallace was on approved leave of absence for the Meeting.)

AMENDMENT 2

Moved: Cr Topelberg, Seconded: Cr Gontaszewski

That clause 2.1 of the recommendation be amended as follows:

1. 2.1 General Rates:

Differential General Rate	Cents in the dollar
Residential	7.9075 4 7.78614
Residential Vacant	7.25000
Commercial Vacant	12.81700
Other	6.71800

And an additional recommendation be added as follows:

2.1.1 NOTES that the Rate Setting Statement surplus of \$16,578 is now a year end deficit of \$274,886.

REASON:

Rates setting for 2020/2021 has been incredibly challenging given the COVID-19 pandemic, the impact on the community, local businesses and economy and the resulting impact on the 2020/21 budget.

Additional volatility and complexity has arisen as a result of the Valuer General's independent triennial revaluation of land which must be applied to rates by local governments this year. Whilst Vincent Council has committed to a zero increase in rates yield for the 2020/21 budget, the implementation of the GRV revaluation has meant that achieving a rates freeze for all individual ratepayers this year would cost \$2.7million.

When considering the compounding impacts of the \$4million reduction in revenue in the last quarter of 2019/20, the forecast \$10million reduction in revenue this year, plus the reduction in spending, the impacts on the City's Long Term Financial Plan are significant. It is beyond the City's means to sustainably carry the

additional loss of a further \$2.7m reduction in rates revenue. However, Rates Smoothing payments, new hardship measures and a financial hardship fund are proposed as part of this year's budget to provide additional support.

The proposed rates setting statement approach, advertised for comment, put forward a zero increase in the Rate in the Dollar (RID) for commercial ratepayers. It is clear that commercial ratepayers have been significantly impacted by restrictions, with many local businesses closing their doors for a period and/or reducing their operations. Over 75% of food services, arts and recreation services have been impacted to a 'moderate to great extent' through restrictions within the broader Australian economy (ABS Business Indicators, May 2020). These businesses are highly represented within the City of Vincent, particularly food and beverage.

A rates setting scenario that produces no increase in rates revenue received by the City of Vincent and with the GRV revaluation applied across both Commercial and Residential categories based on land value would result in a RID increase of 3.65% for Commercial and RID increase of 17% for Residential.

The advertised rates setting statement maintains the RID for Commercial ratepayers, flowing the impact of the no change to RID for commercial onto residential ratepayers. This results in the RID for residential increasing from 17% to 18.9%.

The difference is 37% of residential ratepayers experiencing a rates increase with an 18.9% increase in RID compared to 26% of residential ratepayers experiencing a rates increase with a 17% increase in RID. The cost of funding the 1.9% difference, \$291,464, should not be flowed on to residential ratepayers.

Consideration of community submissions received during advertising of the Rates Setting Statement has been informative and appreciated, and has been influential in this amendment being sought.

The draft budget currently has a surplus of \$16,578. Maintaining the Residential RID at 0.0778614 will create the end of year result on the Rate Setting Statement of **-\$274,886**.

This can be addressed during quarterly budget review as we consider changes in income or expenditure during the year.

AMENDMENT CARRIED (7-1)

For: Mayor Cole, Cr Gontaszewski, Cr Castle, Cr Fotakis, Cr Hallett, Cr Topelberg and Cr Smith

Against: Cr Loden

(Cr Wallace was on approved leave of absence for the Meeting.)

AMENDMENT 3

Moved: Cr Castle, Seconded: Cr Gontaszewski

That clause 7 of the Recommendation be amended as follows:

7. APPROVES the Financial Hardship Guidelines included in Attachment 5, subject to the proposed rates waiver being changed from \$250 to \$500.

REASON:

\$250 is not sufficient to address financial hardship of ratepayers who satisfy the guidelines set out. Ratepayers who satisfy the guidelines have proven through an extensive process that they are unable to meet their ongoing obligations. The intention of those guidelines is not to subject ratepayers to a lengthy and arduous process to prove their hardship, only to be offered a small percentage of rates as a waiver. Waiver of rates is only contemplated after sustained financial hardship and inability to pay rates and other household bills. There may not be sufficient evidence at our quarterly reviews to assess the suitability of the \$250 cap.

AMENDMENT CARRIED (8-0)

For: Mayor Cole, Cr Gontaszewski, Cr Castle, Cr Fotakis, Cr Hallett, Cr Loden, Cr Topelberg and Cr

Smith

Against: Nil

(Cr Wallace was on approved leave of absence for the Meeting.)

AMENDMENT 4

Moved: Cr Gontaszewski, Seconded: Cr Topelberg

That clause 1.7 of the Recommendation be amended to remove the following amounts:

- 1.7 Capital Works Program showing a total of \$10,550,052 (including 2019/20 carry forward projects).
 - Solar PV panel system installation Perth Soccer Club new \$29,900

REASON:

- 1. In the 2020/21 financial year, given the current constraints in the budget, investment in solar should be limited to sites where the City will benefit from the reduced power costs.
- 2. Grant funding opportunities may be available to fund this project and should be pursued in the first instance.

AMENDMENT CARRIED (7-1)

For: Mayor Cole, Cr Gontaszewski, Cr Castle, Cr Fotakis, Cr Hallett, Cr Topelberg and Cr Smith

Against: Cr Loden

(Cr Wallace was on approved leave of absence for the Meeting.)

AMENDMENT 5

Moved: Cr Gontaszewski, Seconded: Cr Castle

That clause 1.7 of the Recommendation be amended to remove the following amounts:

- 1.7 Capital Works Program showing a total of \$10,550,052 (including 2019/20 carry forward projects).
 - Loftus Community Centre Male and Female toilets upgrade upgrade \$50,000

REASON:

Delay this work to allow the works to be fully scoped and costed.

AMENDMENT CARRIED (8-0)

For: Mayor Cole, Cr Gontaszewski, Cr Castle, Cr Fotakis, Cr Hallett, Cr Loden, Cr Topelberg and Cr

Smith

Against: Nil

(Cr Wallace was on approved leave of absence for the Meeting.)

COUNCIL DECISION ITEM 11.6

That Council BY ABSOLUTE MAJORITY:

1. BUDGET:

Pursuant to the provisions of Section 6.2(1) of the *Local Government Act 1995* and Part 3 of the *Local Government (Financial Management) Regulations 1996*, ADOPTS the City of Vincent Annual Budget as detailed in Attachments 1 and 2 for the year ended 30 June 2021, which includes:

- 1.1 Statement of Comprehensive Income by Nature or Type, and Statement of Comprehensive Income by Program, showing a net result for that year of (\$5,290,640);
- 1.2 Statement of Cash Flows showing a net cash provided by operations of \$4,266,357 and net decrease in cash held of \$5,145,219;
- 1.3 Rate Setting Statement by Program showing an amount required to be raised from rates of \$35.913.642, and the proposed financial statements be updated accordingly.
- 1.4 Transfers to/from Reserves as detailed on the Cash Backed Reserves Statement showing a 30 June 2021 closing balance of \$7,778,256 which is a net decrease in cash reserves of \$3,247,734;
- 1.6 Notes to and forming part of the Budget as included in Attachment 1; and
- 1.7 Capital Works Program showing a total of \$10,470,152 (including 2019/20 carry forward projects), subject to the removal of Solar PV panel system installation Perth Soccer Club (\$29,900) and Loftus Community Centre Male and Female toilets upgrade (\$50,000)

2. RATES:

NOTES consideration of the submission received in response to the Notice published in accordance with section 6.36(1) of the *Local Government Act 1995* and for the purpose of yielding up the deficiency disclosed by the Budget adopted in 1 above, Council pursuant to Sections 6.32, 6.33 and 6.35 of the *Local Government Act 1995*, IMPOSES the following differential general rates and minimum payments on Gross Rental Values (GRV):

2.1 General Rates:

Differential General Rate	Cents in the dollar
Residential	7.78614
Residential Vacant	7.25000
Commercial Vacant	12.81700
Other	6.71800

2.1.1 NOTES that the Rate Setting Statement surplus of \$16,578 is now a year end deficit of \$274,886.

2.2 Minimum Payments:

Differential General Rate	Minimum Payment on GRV
Residential	\$1,211.90
Residential Vacant	\$1,211.90
Commercial Vacant	\$1,516.40
Other	\$1,197.70

2.3 RATE PAYMENT OPTIONS:

Pursuant to Section 6.45 of the Local Government Act 1995 and Regulation 64(2) of the Local Government (Financial Management) Regulations 1996, ADOPTS the following due dates for payment in full by one payment on the due date or in 4 instalments:

Option	Instalment	Date
(a)	Due Date/First instalment	18 September 2020
(b)	Second instalment	13 November 2020
(c)	Third instalment	8 January 2021
(d)	Fourth instalment	12 March 2021

2.4 INSTALMENT, RATES SMOOTHING AND ARRANGEMENTS, ADMINISTRATION FEES AND INTEREST CHARGES:

- 2.4.1 Pursuant to Section 6.45(3) of the Local Government Act 1995 and Regulation 67 of the Local Government (Financial Management) Regulations 1996, ADOPTS an instalment administration charge of \$8.00 per instalment for payment of rates by 4 instalments, to apply to the second, third and fourth instalment;
- 2.4.2 Pursuant to Section 6.45(3) of the Local Government Act 1995 and Regulation 68 of the Local Government (Financial Management) Regulations 1996, ADOPTS an interest rate of 5.5% where the owner has elected to pay rates through an instalment option, rates smoothing or alternative payment arrangement.

2.5 LATE PAYMENT INTEREST ON OVERDUE RATES AND AMOUNTS:

ADOPTS an interest rate of 8% per annum, calculated daily from the due date and continuing until the date of payment on overdue:

- 2.5.1 rates in accordance with Section 6.51(1) of the *Local Government Act 1995* and Regulation 70 of the Local Government (Financial Management) Regulations 1996, subject to Section 6.51(4) of the *Local Government Act 1995*; and
- 2.5.3 amounts due to the City in accordance with Section 6.13 of the *Local Government Act 1995*; and
- 2.5.4 In accordance with clause 14 of the Local Government (COVID-19 Response)
 Ministerial Order 2020, interest on outstanding rates cannot be applied to an
 excluded person, as defined in the Local Government (COVID19 Response)
 Ministerial Order 2020, that has been determined by the City of Vincent as
 suffering financial hardship;

Subject to the following exclusions - deferred rates, current instalment amounts not yet due under instalment payment options, registered pensioner portions and current government pensioner rebate amounts;

3. RUBBISH CHARGE:

Pursuant to Section 67 of the *Waste Avoidance and Resources Recovery Act 2007*, ADOPTS the following annual charges for the removal of domestic waste and recycling for all non-rateable properties receiving the service:

Removal Service	Annual Charge
240L weekly waste collection	\$386
140L weekly waste collection	\$243
240L fortnightly recycling collection	\$101
360L fortnightly recycling collection	\$133

4. REPORTING OF BUDGET VARIANCES:

Pursuant to Regulation 34(5) of the *Local Government (Financial Management) Regulations* 1996, ADOPTS the monthly reporting variance for the 2020/21 financial year of 10% or more, where that variance is also more than \$20,000;

5. FEES AND CHARGES:

Pursuant to Section 6.16 of the *Local Government Act 1995*, ADOPTS the Schedule of Fees and Charges;

6. RATES WAIVER:

Pursuant to Section 6.47 of the *Local Government Act 1995*, WAIVES the 2020/21 local government rates for the following groups:

Floreat Athena Soccer Club	Litis Stadium	\$23,177.10
Leederville Cricket Club Inc.	Britannia Reserve	\$2,384.89
Earlybirds Playgroup Inc.	87 The Boulevarde	\$1,197.70
Highgate Forrest Park Playgroup	Forrest Park	\$1,974.42
Volleyball WA	Royal Park	\$3,560.54
North Perth Community Garden	Woodville Reserve	\$1,197.70
Vincent Men's Shed	Woodville Reserve	\$1,343.60
North Perth Bowling Club	Woodville Reserve	\$3,392.59
North Perth Tennis Club	Woodville Reserve	\$2,452.07
Tennis Seniors WA	Robertson Park	\$5,911.84
Forrest Park Croquet Club	Forrest Park	\$4,836.96
Perth Soccer Club	Forrest Park	\$1,545.14
Perth Soccer Club	Dorrien Gardens	\$17,740.22
Azzurri Bocce Club	Dorrien Gardens	\$4,568.24
Gymnastics WA Inc.	Loftus centre	\$13,083.64
Loton Park Tennis Club	Loton Park	\$2,720.79
Leederville Tennis Club	Richmond St Leederville	\$3,191.05
East Perth Football Club Inc	Leederville Oval	\$10,804.25
Subiaco Football Club Inc.	Leederville Oval	\$12,761.41
North Perth Playgroup Inc.	15 Haynes Street, North Perth	\$1,197.70
Mount Hawthorn Toy Library Inc.	Mt Hawthorn Community Centre	\$1,197.70
Mount Hawthorn Playgroup Inc.	Mt Hawthorn Community Centre	\$1,197.70
Floreat Athena Soccer Club Inc.	Britannia Reserve	\$2,384.89
Swimming WA Inc.	Beatty Park	\$3,397.96
TOTAL		\$127,220.11

- 7. APPROVES the Financial Hardship Guidelines included in Attachment 5, subject to the proposed rates waiver being changed from \$250 to \$500; and
- 8. NOTES an allowance of \$250,000 within the budget that will be used to assist ratepayers in financial crisis.

CARRIED BY ABSOLUTE MAJORITY (7-1)

For: Mayor Cole, Cr Gontaszewski, Cr Castle, Cr Fotakis, Cr Hallett, Cr Topelberg and Cr Smith

Against: Cr Loden

(Cr Wallace was on approved leave of absence for the Meeting.)

CITY OF VINCENT

BUDGET

FOR THE YEAR ENDED 30 JUNE 2021

LOCAL GOVERNMENT ACT 1995

TABLE OF CONTENTS

Statement of Comprehensive Income by Nature or Type	4
Basis of Preparation	3
Statement of Comprehensive Income by Program	4
Statement of Cash Flows	į
Rate Setting Statement	(
Index of Notes to the Budget	8

CITY'S VISION

A sustainable and caring community built with vibrance and diversity.

Item 11.6- Attachment 1 Page 426

CITY OF VINCENT
STATEMENT OF COMPREHENSIVE INCOME
BY NATURE OR TYPE
FOR THE YEAR ENDED 30 JUNE 2021

		2020/21	2019/20	2019/20
	NOTE	Budget	Actual	Budget
		\$	\$	\$
Revenue				
Rates	1(a)	35,943,000	35,678,835	35,526,498
Operating grants, subsidies and				
contributions	10(a)	794,656	1,652,389	947,389
Fees and charges	9	10,094,536	15,934,853	19,680,225
Interest earnings	12(a)	663,205	806,096	1,033,288
Other revenue	12(b)	967,463	1,108,298	1,226,243
		48,462,860	55,180,471	58,413,643
Expenses				
Employee costs		(22,859,760)	(24,848,124)	(25,440,892)
Materials and contracts		(15,944,056)	(18,577,835)	(19,559,718)
Utility charges		(1,501,040)	(1,595,680)	(1,718,630)
Depreciation on non-current assets	5	(11,875,779)	(10,788,969)	(11,191,787)
Interest expenses	12(d)	(491,960)	(613,527)	(723,058)
Insurance expenses		(510,179)	(494,843)	(534,879)
Other expenditure		(2,591,208)	(2,493,097)	(3,359,584)
		(55,773,982)	(59,412,075)	(62,528,548)
Subtotal		(7,311,122)	(4,231,604)	(4,114,905)
Non-operating grants, subsidies and				
contributions	10(b)	1,777,283	1,265,122	1,843,230
Profit on asset disposals	4(b)	6,502	241,247	241,185
Loss on asset disposals	4(b)	(13,303)	(82,228)	(207,112)
Profit on Assets Held for Sale (TPRC Joint Ven	ture)	250,000	0	0
		2,020,482	1,424,141	1,877,303
Net result		(5,290,640)	(2,807,463)	(2,237,602)
Other comprehensive income				
Changes on revaluation of non-current assets		0	0	0
Total other comprehensive income		0	0	0
Total comprehensive income		(5,290,640)	(2,807,463)	(2,237,602)

This statement is to be read in conjunction with the accompanying notes.

| 2

CITY OF VINCENT FOR THE YEAR ENDED 30 JUNE 2021

BASIS OF PREPARATION

The budget has been prepared in accordance with Australian Accounting Standards (as they apply to local governments and not-for-profit entities) and interpretations of the Australian Accounting Standards Board, and the Local Government Act 1995 and accompanying regulations. The Local Government (Financial Management) Regulations 1996 take precedence over Australian Accounting Standards. Regulation 16 prohibits a local government from recognising as assets Crown land that is a public thoroughfare, such as land under roads, and land not owned by but under the control or management of the local government, unless it is a golf course, showground, racecourse or recreational facility of State or regional significance. Consequently, some assets, including land under roads acquired on or after 1 July 2008, have not been recognised in this budget. This is not in accordance with the requirements of AASB 1051 Land Under Roads paragraph 15 and AASB 116 Property, Plant and Equipment paragraph 7.

Accounting policies which have been adopted in the preparation of this budget have been consistently applied unless stated otherwise. Except for cash flow and rate setting information, the budget has been prepared on the accrual basis and is based on historical costs, modified, where applicable, by the measurement at fair value of selected non-current assets, financial assets and liabilities

THE LOCAL GOVERNMENT REPORTING ENTITY

All funds through which the City of Vincent controls resources to carry on its functions have been included in the financial statements forming part of this budget.

In the process of reporting on the local government as a single unit, all transactions and balances between those Funds (for example, loans and transfers between Funds) have been eliminated.

All monies held in the Trust Fund are excluded from the financial statements. A separate statement of those monies appears at Note 14 to the budget.

2019/20 ACTUAL BALANCES

Balances shown in this budget as 2019/20 Actual are estimates as forecast at the time of budget preparation and are subject to final adjustments.

CHANGE IN ACCOUNTING POLICIES

On the 1 July 2020 the following new accounting policies are to be adopted and may impact the preparation of the budget:

AASB 1059 Service Concession Arrangements: Grantors

AASB 1059 is not expected to impact the annual budget.

AASB 2018-7 Amendments to Australian Accounting Standards - Materiality Specific impacts of AASB 2018-7 have not been identified.

KEY TERMS AND DEFINITIONS - NATURE OR TYPE

REVENUES

RATES

All rates levied under the Local Government Act 1995. Includes general, differential, specified area rates, minimum rates, interim rates, back rates, ex-gratia rates, less discounts and concessions offered. Excludes administration fees, interest on instalments, interest on arrears, service charges and sewerage rates.

SERVICE CHARGES

Service charges imposed under Division 6 of Part 6 of the Local Government Act 1995. Regulation 54 of the Local Government (Financial Management) Regulations 1996 identifies these as television and radio broadcasting, underground electricity and neighbourhood surveillance services.

Excludes rubbish removal charges, interest and other items of a similar nature received from bank and investment accounts, interest on rate instalments, interest on rate arrears and interest on debtors.

PROFIT ON ASSET DISPOSAL

Profit on the disposal of assets including gains on the disposal of long term investments. Losses are disclosed under the expenditure classifications.

REVENUES (CONTINUED)

OPERATING GRANTS, SUBSIDIES AND CONTRIBUTIONS

Refer to all amounts received as grants, subsidies and contributions that are not non-operating grants.

NON-OPERATING GRANTS, SUBSIDIES AND

CONTRIBUTIONS

Amounts received specifically for the acquisition, construction of new, or the upgrading of, non-current assets paid to a local government, irrespective of whether these amounts are received as capital grants, subsidies, contributions or donations.

FEES AND CHARGES

Revenue (other than service charges) from the use of facilities and charges made for local government services, sewerage rates, rentals, hire charges, fee for service, photocopying charges, licences, sale of goods or information, fines, penalties and administration fees. Local governments may wish to disclose more detail such as rubbish collection fees, rental of property, fines and penalties, other fees and charges.

INTEREST EARNINGS

Interest and other items of a similar nature received from bank and investment accounts, interest on rate instalments, interest on rate arrears and interest on debtors.

OTHER REVENUE / INCOME

Other revenue, which can not be classified under the above headings, includes dividends, discounts, and rebates. Reimbursements and recoveries should be separated by note to ensure the correct calculation of ratios.

EXPENSE

EMPLOYEE COSTS

All costs associated with the employment of a person such as salaries, wages, allowances, benefits such as vehicle and housing, superannuation, employment expenses, removal expenses, relocation expenses, worker's compensation insurance, training costs, conferences safety expenses, medical examinations, fringe benefit tax, etc.

MATERIALS AND CONTRACTS

All expenditures on materials, supplies and contracts not classified under other headings. These include supply of goods and materials, legal expenses, consultancy, maintenance agreements, communication expenses, advertising expenses, membership, periodicals, publications, hire expenses, rental, leases, postage and freight etc. Local governments may wish to disclose more detail such as contract services, consultancy, information technology, rental or lease expenditures.

UTILITIES (GAS, ELECTRICITY, WATER, ETC.)

Expenditures made to the respective agencies for the provision of power, gas or water. Excludes expenditures incurred for the reinstatement of roadwork on behalf of these agencies.

INSURANCE

All insurance other than worker's compensation and health benefit insurance included as a cost of employment.

LOSS ON ASSET DISPOSAL

Loss on the disposal of fixed assets includes loss on disposal of long term investments.

DEPRECIATION ON NON-CURRENT ASSETS

Depreciation and amortisation expense raised on all classes of assets.

NTEREST EXPENSES

Interest and other costs of finance paid, including costs of finance for loan debentures, overdraft accommodation and refinancing expenses.

OTHER EXPENDITURE

Statutory fees, taxes, provision for bad debts, member's fees or State taxes. Donations and subsidies made to community groups.

| 3

Page 428

CITY OF VINCENT
STATEMENT OF COMPREHENSIVE INCOME
BY PROGRAM
FOR THE YEAR ENDED 30 JUNE 2021

		2020/21	2019/20	2019/20
	NOTE	Budget	Actual	Budget
Personne	1,9,10(a),12(a),		•	
Revenue	12(b)	\$ 43,000	\$ 39,309	\$ 41,000
Governance		37,509,206	38,213,282	37,547,786
General purpose funding		300,000	289,063	128,950
Law, order, public safety		1	*	*
Health		261,517	382,714	379,280
Education and welfare		98,646	136,091	135,903
Community amenities		775,806	1,200,122	1,402,345
Recreation and culture		4,908,294	7,962,664	10,045,133
Transport		4,109,953	6,355,157	8,127,427
Economic services		198,050	369,768	358,300
Other property and services		258,388	232,301	247,519
	1(a) 5 12(a) (a)	48,462,860	55,180,471	58,413,643
Expenses excluding finance costs	4(a),5,12(c),(e), (f),(g)			
Governance	(17,(9)	(2,711,403)	(3,527,512)	(3,861,338)
General purpose funding		(824,270)	(775,501)	(839,040)
Law, order, public safety		(1,163,490)	(1,234,738)	(1,435,802)
Health		(1,707,401)	(1,494,043)	(1,689,208)
Education and welfare		(898,205)	(1,060,661)	(1,356,463)
Community amenities		(12,270,884)	(13,581,990)	(13,246,867)
Recreation and culture		(18,940,506)	(20,432,043)	(22,105,297)
Transport		(13,754,257)	(13,358,893)	(13,987,463)
Economic services		(558,361)	(560,035)	(639,026)
Other property and services		(2,453,245)	(2,773,132)	(2,644,986)
Other property and services		(55,282,022)	(58,798,548)	(61,805,490)
Finance costs	6(a),7,12(d)	(33,262,022)	(30,790,340)	(01,803,490)
Recreation and culture	0(a),1,12(d)	(491,960)	(613,527)	(723,058)
Recreation and culture		(491,960)	(613,527)	(723,058)
Subtotal		(7,311,122)	(4,231,604)	(4,114,905)
Subtotal		(7,311,122)	(4,231,004)	(4,114,903)
Non-operating grants, subsidies and contributions	10(b)	1,777,283	1,265,122	1,843,230
Profit on disposal of assets	4(b)	6,502	241,247	241,185
(Loss) on disposal of assets	4(b)	(13,303)	(82,228)	(207,112)
Profit on Assets Held for Sale (TPRC Joint Venture		250,000	0	0
(,,,,,,,,,,,,,,,,,,,,,,,,,,,,,,,,,,,,,,	,	2,020,482	1,424,141	1,877,303
		2,020,102	.,,	1,011,000
Net result		(5,290,640)	(2,807,463)	(2,237,602)
Other comprehensive income				
Changes on revaluation of non-current assets		0	0	0
Total other comprehensive income		0	0	0
Total comprehensive income		(5,290,640)	(2,807,463)	(2,237,602)
. Stat. Somprononor o moonio		(0,200,040)	(2,001,400)	(2,237,002)

This statement is to be read in conjunction with the accompanying notes.

| 4

Item 11.6- Attachment 1 Page 429

CITY OF VINCENT STATEMENT OF CASH FLOWS FOR THE YEAR ENDED 30 JUNE 2021

		2020/21	2019/20	2019/20	
-	NOTE	Budget	Actual	Budget	
		\$	\$	\$	
CASH FLOWS FROM OPERATING ACTIVITIES					
Receipts		35,943,000	35,678,835	35,526,498	
Rates		496,356	1,652,389	947,389	
Operating grants, subsidies and contributions		10,094,536	15,934,853	19,680,225	
Fees and charges		663,205	806,096	1,033,288	
Interest earnings Other revenue		967,463	1,108,298	1,226,243	
Other revenue		48,164,560	55,180,471	58,413,643	
Payments		40, 104,500	33,100,471	30,413,043	
Employee costs		(22,859,760)	(24,848,124)	(25,440,892)	
Materials and contracts		(15,944,056)	(17,501,970)	(19,559,718)	
Utility charges		(1,501,040)	(1,595,680)	(1,718,630)	
Interest expenses		(491,960)	(613,527)	(723,058)	
Insurance expenses		(510,179)	(494,843)	(534,879)	
Other expenditure		(2,591,208)	(2,493,097)	(3,359,584)	
		(43,898,203)	(47,547,241)	(51,336,761)	
Net cash provided by (used in)					
operating activities	3	4,266,357	7,633,230	7,076,882	
CASH FLOWS FROM INVESTING ACTIVITIES					
Payments for purchase of property, plant & equipment	4(a)	(6,350,208)	(4,599,703)	(7,477,716)	
Payments for construction of infrastructure	4(a)	(4,199,844)	(4,497,754)	(7,297,661)	
Non-operating grants, subsidies and contributions	- ()	1,777,283	1,265,122	1,843,230	
Proceeds from sale of plant and equipment	4(b)	90,000	520,941	555,000	
Net cash provided by (used in)	` '				
investing activities		(8,682,769)	(7,311,394)	(12,377,147)	
CASH FLOWS FROM FINANCING ACTIVITIES		(007, 400)	(0.440.000)	(0.400.077)	
Repayment of borrowings	6(a)	(887,430)	(6,143,962)	(6,132,377)	
Principal elements of lease payments	7	(91,377) 0	(104,320)	1 000 000	
Proceeds from new borrowings	6(a)		1,000,000 250,000	1,000,000 0	
Proceeds from Joint Venture		250,000	250,000	U	
Net cash provided by (used in)		(729.907)	(4,000,000)	(F 122 277)	
financing activities		(728,807)	(4,998,282)	(5,132,377)	
Net increase (decrease) in cash held		(5,145,219)	(4,676,446)	(10,432,642)	
Cash at beginning of year		23,003,755	27,680,201	21,955,208	
Cash and cash equivalents					
at the end of the year	3	17,858,536	23,003,755	11,522,566	

This statement is to be read in conjunction with the accompanying notes.

| 5

CITY OF VINCENT RATE SETTING STATEMENT FOR THE YEAR ENDED 30 JUNE 2021

		2020/21	2019/20	2019/20
	NOTE	Budget	Actual	Budget
		\$	\$	\$
OPERATING ACTIVITIES				
Net current assets at start of financial year - surplus/(deficit)		1,615,763	5,811,178	5,929,991
Book to the second seco		1,615,763	5,811,178	5,929,991
Revenue from operating activities (excluding rates)	40/->			
Operating grants, subsidies and	10(a)	704 656	1 652 200	047 200
contributions	0	794,656	1,652,389	947,389
Fees and charges	9	10,094,536	15,934,853	19,680,225
Interest earnings	12(a)	663,205	806,096	1,033,288
Other revenue	12(b)	967,463	1,108,299	1,226,243
Profit on Assets Held for Sale (TPRC Joint Venture)	44.5	250,000	0	0
Profit on asset disposals	4(b)	6,502	241,247	241,185
		12,776,362	19,742,884	23,128,330
Expenditure from operating activities		(00.050.700)	(04.040.404)	(05.440.000)
Employee costs		(22,859,760)	(24,848,124)	(25,440,892)
Materials and contracts		(15,944,056)	(18,577,835)	(19,559,718)
Utility charges	_	(1,501,040)	(1,595,680)	(1,718,630)
Depreciation on non-current assets	5	(11,875,779)	(10,788,969)	(11,191,787)
Interest expenses	12(d)	(491,960)	(613,527)	(723,058)
Insurance expenses		(510,179)	(494,844)	(534,879)
Other expenditure		(2,591,208)	(2,493,097)	(3,359,584)
Loss on asset disposals	4(b)	(13,303)	(82,228)	(207,112)
		(55,787,285)	(59,494,304)	(62,735,660)
Operating activities excluded from budgeted deficiency				
Non-cash amounts excluded from operating activities	2 (a(i)	11,632,580	10,629,950	11,157,714
Amount attributable to operating activities		(29,762,580)	(23,310,292)	(22,519,625)
INVESTING ACTIVITIES				
Non-operating grants, subsidies and contributions	10(b)	1,777,283	1,265,122	1,843,230
Purchase property, plant and equipment	4(a)	(6,350,208)	(4,599,703)	(7,477,716)
Purchase and construction of infrastructure	4(a)	(4,199,844)	(4,497,754)	(7,297,661)
Proceeds from disposal of assets	4(b)	90,000	520,941	555,000
Proceeds from Joint Venture	.(2)	250,000	250,000	0
Amount attributable to investing activities		(8,432,769)	(7,061,394)	(12,377,147)
•		(-,,,	(-,,	(,,
FINANCING ACTIVITIES				
Repayment of borrowings	6(a)	(887,430)	(6,143,962)	(6,132,377)
Principal elements of finance lease payments	7	(91,377)	(104,320)	0
Proceeds from new borrowings	6(a)	0	1,000,000	1,000,000
Transfers to cash backed reserves (restricted assets)	8(a)	(809,449)	(3,363,071)	(1,088,515)
Transfers from cash backed reserves (restricted assets)	8(a)	4,057,183	4,919,967	5,597,436
Amount attributable to financing activities		2,268,927	(3,691,386)	(623,456)
Budgeted deficiency before general rates		(35,926,422)	(34,063,072)	(35,520,228)
Estimated amount to be raised from general rates	1(a)	35,943,000	35,678,835	35,526,498
Net current assets at end of financial year - surplus/(deficit)	2 (a)(iii)	16,578	1,615,763	6,270
Jan. J a. John of manifold your - barpino/(donotty	2 (G)(III)	10,570	1,010,100	5,210

This statement is to be read in conjunction with the accompanying notes.

| 6

Item 11.6- Attachment 1 Page 431

CITY OF VINCENT RATE SETTING STATEMENT FOR THE YEAR ENDED 30 JUNE 2021

	NOTE	2020/21	2019/20 Actual	2019/20
-	NOTE	Budget §	S	Budget \$
OPERATING ACTIVITIES		Þ	Þ	Ф
Net current assets at start of financial year - surplus/(deficit)		1,615,763	5,811,178	5,929,991
The current assets at start of maneral year - surplus/(acriety)		1,615,763	5,811,178	5,929,991
Revenue from operating activities (excluding rates)		1,010,100	0,011,170	0,020,001
Governance		43,000	39,309	41,000
General purpose funding		1,566,206	2,534,447	2,021,288
Law, order, public safety		300,000	319,986	168,751
Health		261,517	394,746	386,779
Education and welfare		100,557	136,091	135,903
Community amenities		777,134	1,215,443	1,408,540
Recreation and culture		4,911,558	7,962,664	10,045,133
Transport		4,109,953	6,355,157	8,127,427
Economic services		448,050	399,914	366,171
Other property and services		258,387	385,127	427,338
		12,776,362	19,742,884	23,128,330
Expenditure from operating activities				
Governance		(2,711,403)	(3,527,512)	(3,861,338)
General purpose funding		(824,270)	(775,501)	(839,040)
Law, order, public safety		(1,163,490)	(1,234,738)	(1,435,802)
Health		(1,707,401)	(1,494,169)	(1,689,208)
Education and welfare		(898,205)	(1,060,661)	(1,356,463)
Community amenities		(12,271,343)	(13,581,990)	(13,246,867)
Recreation and culture		(19,445,310)	(21,045,571)	(22,828,355)
Transport		(13,754,257)	(13,358,893)	(13,988,232)
Economic services		(558,361)	(560,034)	(639,026)
Other property and services		(2,453,245)	(2,855,235)	(2,851,329)
		(55,787,285)	(59,494,304)	(62,735,660)
Non-cash amounts excluded from operating activities	2 (a(i)	11,632,580	10,629,950	11,157,714
Amount attributable to operating activities		(29,762,580)	(23,310,292)	(22,519,625)
INVESTING ACTIVITIES				
Non-operating grants, subsidies and contributions	10(b)	1,777,283	1,265,122	1,843,230
Purchase property, plant and equipment	4(a)	(6,350,208)	(4,599,703)	(7,477,716)
Purchase and construction of infrastructure	4(a)	(4,199,844)	(4,497,754)	(7,297,661)
Proceeds from disposal of assets	4(b)	90,000	520,941	555,000
Proceeds from Joint Venture	6(a)	250,000	250,000	0
Amount attributable to investing activities	. ,	(8,432,769)		(12,377,147)
FINANCING ACTIVITIES				
Repayment of borrowings	6(a)	(887,430)	(6,143,962)	(6,132,377)
Principal elements of finance lease payments	7	(91,377)	(104,320)	0
Proceeds from new borrowings	6(a)	0	1,000,000	1,000,000
Transfers to cash backed reserves (restricted assets)	8(a)	(809,449)	(3,363,071)	(1,088,515)
Transfers from cash backed reserves (restricted assets)	8(a)	4,057,183	4,919,967	5,597,436
Amount attributable to financing activities	σ(α)	2,268,927	(3,691,386)	(623,456)
attributable to illianoling activities		2,200,021	(0,001,000)	(020,400)
Budgeted deficiency before general rates		(35,926,422)	(34,063,072)	(35,520,228)
Estimated amount to be raised from general rates	1	35,943,000	35,678,835	35,526,498
Net current assets at end of financial year - surplus/(deficit)	2 (a)(iii)	16,578	1,615,763	6,270

This statement is to be read in conjunction with the accompanying notes.

Item 11.6- Attachment 1 Page 432

CITY OF VINCENT INDEX OF NOTES TO THE BUDGET FOR THE YEAR ENDED 30 JUNE 2021

Note 1	Rates	9
Note 2	Net Current Assets	11
Note 3	Reconciliation of Cash	14
Note 4(a)	Asset Acquisitions	15
Note 4(b)	Asset Disposals	16
Note 5	Asset Depreciation	17
Note 6	Borrowings	18
Note 7	Leases	19
Note 8	Reserves	20
Note 9	Fees and Charges	22
Note 10	Grant Revenue	22
Note 11	Revenue Recognition	23
Note 12	Other Information	25
Note 13	Interests in Joint Arrangements	26
Note 14	Trust	27
Note 15	Significant Accounting Policies - Other Information	28

ORDINARY COUNCIL MEETING MINUTES

CITY OF VINCENT
NOTES TO AND FORMING PART OF THE BUDGET
FOR THE YEAR ENDED 30 JUNE 2021

1. RATES AND SERVICE CHARGES

(a) Rating Information

		Number of	Rateable	2020/21 Budgeted rate	2020/21 Budgeted interim	2020/21 Budgeted total	2019/20 Actual total	2019/20 Budget total
RATE TYPE	Rate in	properties	value	revenue	rates	revenue	revenue	revenue
	\$		\$	\$	\$	\$	\$	\$
Differential general rate or general ra	te							
Gross rental valuations								
GRV - Residential	0.0790754	11,031	245,091,929	19,380,741	215,000	19,595,741	19,506,059	19,372,57
GRV - Vacant Residential	0.0725000	166	4,361,060	316,177	60,000	376,177	224,401	223,92
GRV- Other	0.0671800	1,621	124,078,059	8,335,564	20,000	8,355,564	8,673,999	8,687,26
GRV- Vacant Commercial	0.1281700	43	2,242,570	287,430	5,000	292,430	287,967	323,22
Sub-Totals		12,861	375,773,618	28,319,912	300,000	28,619,912	28,692,426	28,606,99
Minimum payment								
Gross rental valuations								
GRV - Residential	1,211.90	5,846	73,326,402	7,084,767	0	7,084,767	6,700,664	6,659,39
GRV - Vacant Residential	1,211.90	158	1,916,460	191,480	0	191,480	241,296	222,99
GRV- Other	1,197.70	156	1,885,112	186,841	0	186,841	176,804	176,06
GRV- Vacant Commercial	1,516.40	0	0	0	0	0	6,066	6,06
Sub-Totals		6,160	77,127,974	7,463,088	0	7,463,088	7,124,830	7,064,50
		19,021	452,901,592	35,783,000	300,000	36,083,000	35,817,256	35,671,49
Waiver/concessions (Refer note 1 (e))						(140,000)	(138,421)	(145,000
Total amount raised from general rate	es					35,943,000	35,678,835	35,526,498

All land (other than exempt land) in the City of Vincent is rated according to its Gross Rental Value (GRV) in townsites.

The general rates detailed for the 2020/21 financial year have been determined by Council on the basis of raising the revenue required to meet the deficiency between the total estimated expenditure proposed in the budget and the estimated revenue to be received from all sources other than rates and also considering the extent of any increase in rating over the level adopted in the previous year.

The minimum rates have been determined by Council on the basis that all ratepayers must make a reasonable contribution to the cost of local government services/facilities.

19

Item 11.6- Attachment 1

1. RATES AND SERVICE CHARGES (CONTINUED)

(b) Interest Charges and Instalments - Rates and Service Charges

The following instalment options are available to ratepayers for the payment of rates and service charges.

In response to the COVID-19 pandemic, eligible ratepayers who have entered into a financial hardship payment plan are exempt from these service charges.

Instalment options	Date due	Instalment plan admin charge	Instalment plan interest rate	Unpaid rates interest rates
Option one				
Pay immediately	18 September 2020	0	0%	8.0%
Option two				
Pay in 4 instalments	18 September 2020	24	5.5%	8.0%
	13 November 2020		5.5%	8.0%
	8 January 2021		5.5%	8.0%
	12 March 2021		5.5%	8.0%
Option three				
Direct debit agreement	As agreed	l n	5.5%	8.0%

	2020/21 Budget revenue	2019/20 Actual revenue	2019/20 Budget revenue
	\$	\$	\$
Instalment plan admin charge revenue	220,000	255,813	260,000
Instalment plan interest earned	160,000	194,644	185,000
Unpaid rates and service charge interest earned	93,000	93,329	148,100
	473,000	543,786	593,100

To provide equity in the rating of properties across the City the following rate categories have been determined for the implementation of differential rating.

Differential general rate

Residential Category:

The Residential rate imposes a differential rate on land primarily used for residential purposes.

The rate in the dollar has been set on the basis that ratepayers make a reasonable contribution to the cost of local government services and facilities.

Vacant - Residential Category:
The Vacant-Residential rate is imposed on vacant or undeveloped residential properties that are zoned Residential.

The rate in the dollar has been set in an effort to promote development of these properties thereby stimulating growth and development in the community.

Vacant - Commercial Category:
The Vacant-Commercial rate is imposed on vacant or undeveloped non-residential properties that are zoned Mixed Use, Local Centre, District/Regional Centre, Special Use and Commercial

The rate in the dollar for all vacant commercial land has been set in an effort to promote the development of these properties by attracting business and industry to the City thereby stimulating growth and development in the community.

Other - Commercial/Industrial:

The Other – Commercial/Industrial rate is imposed on non-residential properties that are primarily used for commercial or industrial purposes. Examples of properties that fall within this category are retail shops, wholesalers, warehouses, offices, service stations, hotels, taverns, and properties generally used for business purposes.

The rate in the dollar for all Commercial/Industrial Improved property has been set to provide an acceptable standard of infrastructure and parking needs due to the greater volumes of people and vehicular traffic.

(d) Differential Minimum Payment

A minimum rate is applied to all differential rate categories within the City of Vincent. The setting of the minimum rate recognises that every property within the City receives a minimum level of benefit from works and services provided. By adopting a minimum rate, Council take this benefit into consideration

(e)	Waivers or	concessions
	Pate or fee	and obargo

Rate or fee and charge to which the waiver or concession is granted	Туре	Discount (\$)	2020/21 Budget	2019/20 Actual	2019/20 Budget	Circumstances in which the waiver granted	Objects and reasons of the waiver or concession
Rate	Waiver	\$	\$ 140,000	\$ 138,421	\$ 145,000	Various community groups	waiver has been provided for not-for- profit organisations that have a community and/or sporting purpose

| 11

Page 436

CITY OF VINCENT NOTES TO AND FORMING PART OF THE BUDGET FOR THE YEAR ENDED 30 JUNE 2021

2 (a) NET CURRENT ASSETS

Items excluded from calculation of budgeted deficiency

When calculating the budget deficiency for the purpose of Section 6.2 (2)(c) of the Local Government Act 1995 th

Section 6.2 (2)(c) of the Local Government Act 1995 the				
following amounts have been excluded as provided by		2020/21	2019/20	2019/20
Local Government (Financial Management) Regulation 32		Budget	Actual	Budget
which will not fund the budgeted expenditure.	Note	30 June 2021	30 June 2020	30 June 2020
		\$	\$	\$
(i) Operating activities excluded from budgeted deficiency				
The following non-cash revenue or expenditure has been exclude	d			
from operating activities within the Rate Setting Statement.				
Adjustments to operating activities				
Less: Profit on asset disposals	4(b)	(6,502)	(241,247)	(241,185)
Less:Profit on Assets Held for Sale (TPRC Joint Venture)		(250,000)	0	0
Add: Loss on disposal of assets	4(b)	13,303	82,228	207,112
Add: Depreciation on assets	5	11,875,779	10,788,969	11,191,787
Non cash amounts excluded from operating activities		11,632,580	10,629,950	11,157,714
(ii) Current assets and liabilities excluded from budgeted deficie	ncy			
The following current assets and liabilities have been excluded				
from the net current assets used in the Rate Setting Statement.				
Adjustments to net current assets				
Less: Cash - restricted reserves	3	(7,778,256)	(11,025,989)	(8,339,442)
Add: Current liabilities not expected to be cleared at end of year				
- Current portion of borrowings		887,430	647,170	647,170
- Current portion of contract liability held in reserve		(298,300)	0	0
- Current portion of lease liabilities		(91,377)	0	0
-Infringement debtor transferred to non current asset		971,183	971,183	0
Total adjustments to net current assets		(6,309,320)	(9,407,636)	(7,692,272)

2 (a). NET CURRENT ASSETS (CONTINUED)

EXPLANATION OF DIFFERENCE IN NET CURRENT ASSETS AND SURPLUS/(DEFICIT)

	Note	2020/21 Budget 30 June 2021	2019/20 Actual 30 June 2020	2019/20 Budget 30 June 2020
(III) Commonting of a time to death and a second		\$	\$	\$
(iii) Composition of estimated net current assets				
Current assets				
Cash and cash equivalents- unrestricted	3	10,080,280	11,977,766	3,183,124
Cash and cash equivalents - restricted				
Cash backed reserves	3	7,778,256	11,025,989	8,339,442
Unspent grants, subsidies and contributions	10	0	298,300	0
Receivables		1,228,949	2,356,323	5,338,533
		19,087,485	25,658,378	16,861,099
Less: current liabilities				
Trade and other payables		(7,021,222)	(6,832,534)	(4,698,643)
Contract liabilities		298,300	(298,300)	0
Lease liabilities		91,377	0	0
Short term borrowings		(887,430)	(647,170)	(647,170)
Provisions		(5,242,612)	(6,856,975)	(3,816,744)
		(12,761,587)	(14,634,979)	(9,162,557)
Net current assets		6,325,898	11,023,399	7,698,542
Less: Total adjustments to net current assets	2 (a)(ii)	(6,309,320)	(9,407,636)	(7,692,272)
Closing funding surplus / (deficit)		16,578	1,615,763	6,270

2 (b). NET CURRENT ASSETS (CONTINUED)

SIGNIFICANT ACCOUNTING POLICIES

CURRENT AND NON-CURRENT CLASSIFICATION

In the determination of whether an asset or liability is current or non-current, consideration is given to the time when each asset or liability is expected to be settled. The asset or liability is classified as current if it is expected to be settled within the next 12 months, being the City's operational cycle. In the case of liabilities where the City does not have the unconditional right to defer settlement beyond 12 months, such as vested long service leave, the liability is classified as current even if not expected to be settled within the next 12 months. Inventories held for trading are classified as current even if not expected to be realised in the next 12 months except for land held for sale where it is held as non-current based on the City's intentions to release for sale.

TRADE AND OTHER PAYABLES

Trade and other payables represent liabilities for goods and services provided to the City prior to the end of the financial year that are unpaid and arise when the City of Vincent becomes obliged to make future payments in respect of the purchase of these goods and services. The amounts are unsecured, are recognised as a current liability and are normally paid within 30 days of recognition.

CONTRACTASSETS

A contract asset is the right to consideration in exchange for goods or services the entity has transferred to a customer when that right is conditioned on something other than the passage of time.

PROVISIONS

Provisions are recognised when the City has a legal or constructive obligation, as a result of past events, for which it is probable that an outflow of economic benefits will result and that outflow can be reliably measured.

Provisions are measured using the best estimate of the amounts required to settle the obligation at the end of the reporting period.

INVENTORIES

General

Inventories are measured at the lower of cost and net realisable value.

Net realisable value is the estimated selling price in the ordinary course of business less the estimated costs of completion and the estimated costs necessary to make the sale.

Superannuation

The City of Vincent contributes to a number of superannuation funds on behalf of employees.

All funds to which the City of Vincent contributes are defined contribution plans.

LEASE LIABILITIES

The present value of future lease payments not paid at the reporting dates are discounted using the incremental borrowing rate where the implicit interest rate in the lease is not readily determined.

TRADE AND OTHER RECEIVABLES

Trade and other receivables include amounts due from ratepayers for unpaid rates and service charges and other amounts due from third parties for goods sold and services performed in the ordinary course of business.

Receivables expected to be collected within 12 months of the end of the reporting period are classified as current assets. All other receivables are classified as non-current assets.

Collectability of trade and other receivables is reviewed on an ongoing basis. Debts that are known to be uncollectible are written off when identified. An allowance for doubtful debts is raised when there is objective evidence that they will not be collectible.

EMPLOYEE BENEFITS

Short-term employee benefits

Provision is made for the City of Vincent's obligations for short-term employee benefits. Short term employee benefits are benefits (other than termination benefits) that are expected to be settled wholly before 12 months and after the end of the annual reporting period in which the employees render the related service, including wages, salaries and sick leave. Short-term employee benefits are measured at the (undiscounted) amounts expected to be paid when the obligation is settled.

The City of Vincent's obligations for short-term employee benefits such as wages, salaries and personal leave are recognised as a part of current trade and other payables in the statement of financial position. The City of Vincent's obligations for employees' annual leave and long service leave entitlements are recognised as provisions in the statement of financial position.

LAND HELD FOR RESALE

Land held for development and sale is valued at the lower of cost and net realisable value. Cost includes the cost of acquisition, development, borrowing costs and holding costs until completion of development. Finance costs and holding charges incurred after development is completed are expensed.

Gains and losses are recognised in profit or loss at the time of signing an unconditional contract of sale if significant risks and rewards, and effective control over the land, are passed on to the buyer at this point.

Land held for sale is classified as current except where it is held as non-current based on Council's intentions to release for sale.

CONTRACT LIABILITIES

An entity's obligation to transfer goods or services to a customer for which the entity has received consideration (or the amount is due) from the customer. Grants to acquire or construct recognisable non-financial assets to be controlled by the City are recognised as a liability until such time as the City satisfies its obligations under the agreement.

| 13

3. RECONCILIATION OF CASH

For the purposes of the Statement of Cash Flows, cash includes cash and cash equivalents, net of outstanding bank overdrafts. Estimated cash at the end of the reporting period is as follows:

	Note	2020/21 Budget	2019/20 Actual	2019/20 Budget
		\$	\$	\$
Cash at bank and on hand		4,880,497	6,386,368	3,183,124
Term deposits		12,978,039	16,617,387	8,339,442
		17,858,536	23,003,755	11,522,566
- Unrestricted cash and cash equivalents		10,080,280	11,977,766	3,183,124
- Restricted cash and cash equivalents		7,778,256	11,025,989	8,339,442
		17,858,536	23,003,755	11,522,566
The following restrictions have been imposed				
by regulation or other externally imposed				
requirements on cash and cash equivalents:				
Asset Sustainability Reserve		2,721,175	5,295,416	3,865,800
Beatty Park Leisure Centre Reserve		102,913	101,281	101,959
Cash in Lieu Parking Reserve		1,441,794	1,926,742	1,622,556
Hyde Park Lake Reserve		161,935	159,367	160,358
Land and Building Acquisition Reserve		302,450	297,653	299,506
Leederville Oval Reserve		95,696	94,178	36,653
Loftus Community Centre Reserve		37,517	36,922	32,325
Loftus Recreation Centre Reserve		227,300	172,850	121,125
Office Building Reserve - 246 Vincent Street		211,902	401,432	334,423
Parking Facility Reserve		107,375	105,672	106,330
Percentage For Public Art Reserve		12,036	529,109	265,600
Plant and Equipment Reserve		22,965	22,601	22,266
Public Open Space reserve - Haynes Street		160,408	0	0
State Gymnastics Centre Reserve		121,350	109,897	105,424
Strategic Waste Management Reserve		1,013,434	997,361	532,680
Tamala Park Land Sales Reserve		600,808	345,244	99,493
Underground Power Reserve		213,567	210,180	211,490
Waste Management Plant and Equipment Reserve	10	223,631	220,084 298,300	221,454 200,000
Unspent grants, subsidies and contributions	10	7,778,256	11,324,289	8,339,442
Reconciliation of net cash provided by				
operating activities to net result				
Net result		(5,290,640)	(2,807,463)	(2,237,602)
Depreciation	5	11,875,779	10,788,969	11,191,787
(Profit)/loss on sale of asset	4(b)	(243,199)	(409,019)	(34,073)
(Increase)/decrease in receivables		112,352	631,230	575,463
(Increase)/decrease in contract assets		9,760	256,750	(20,036)
Increase/(decrease) in payables		304,677	(363,262)	(555,427)
Increase/(decrease) in contract liabilities		(347,806)	575,282	0
Increase/(decrease) in employee provisions		(377,283)	225,865	0
Non-operating grants, subsidies and contributions		(1,777,283)	(1,265,122)	(1,843,230)
Net cash from operating activities		4,266,357	7,633,230	7,076,882

SIGNIFICANT ACCOUNTING POLICES

CASH AND CASH EQUIVALENTS

Cash and cash equivalents include cash on hand, cash at bank, deposits available on demand with banks, other short term highly liquid investments that are readily convertible to known amounts of cash and which are subject to an insignificant risk of changes in value and bank overdrafts.

Bank overdrafts are shown as short term borrowings in current liabilities in Note 2 - Net Current Assets.

FINANCIAL ASSETS AT AMORTISED COST

The City classifies financial assets at amortised cost if both of the following criteria are met:

- the asset is held within a business model whose objective is to collect the contractual cashflows, and
- the contractual terms give rise to cash flows that are solely payments of principal and interest.

| 14

4. FIXED ASSETS

(a) Acquisition of Assets

The following assets are budgeted to be acquired during the year.

Reporting program

	Law, order, public safety	Education and welfare	Community amenities	Recreation and culture	Transport	Economic services	Other property and services	2020/21 Budget total	2019/20 Actual total	2019/20 Budget total
Asset class	\$	\$	\$	\$	\$	\$	\$	\$	s	\$
Property, Plant and Equipment										
Buildings - non-specialised	0	300,000	3,000	4,363,298			300,000	4,966,298	1,835,954	3,019,133
Furniture and equipment	0	0		71,500		290,000	675,600	1,037,100	370,347	850,547
Plant and equipment	66,000	0	46,000	50,500	11,810		172,500	346,810	2,393,402	3,608,036
	66,000	300,000	49,000	4,485,298	11,810	290,000	1,148,100	6,350,208	4,599,703	7,477,716
Infrastructure										
Infrastructure - roads					2,884,844			2,884,844	2,087,817	3,230,661
Infrastructure - footpaths					595.000			595,000	255,037	1,086,000
Other infrastructure - car park developmen	•				130,000			130,000	170,153	240,000
Other infrastructure - parks development				290,000	100,000			290,000	1,603,167	2,054,000
Other infrastructure - drainage				200,000	190,000			190,000	133,087	160,000
Other infrastructure - right of way					75.000			75,000	167,987	75,000
Other infrastructure - others			35,000		,			35,000	80,506	452,000
•	0	0	35,000	290,000	3,874,844	0	0	4,199,844	4,497,754	7,297,661
Total constables	00.000	200.000	04.000	4.775.200	2 000 054	200.000	4 4 4 0 4 0 0	40 550 052	0.007.457	44.775.077
Total acquisitions	66,000	300,000	84,000	4,775,298	3,886,654	290,000	1,148,100	10,550,052	9,097,457	14,775,377

A detailed breakdown of acquisitions on an individual asset basis can be found in the supplementary information attached to this budget document.

SIGNIFICANT ACCOUNTING POLICIES

RECOGNITION OF ASSETS

Assets for which the fair value as at the date of acquisition is under \$5,000 are not recognised as an asset in accordance with *Financial Management Regulation* 17A (5). These assets are expensed immediately.

Where multiple individual low value assets are purchased together as part of a larger asset or collectively forming a larger asset exceeding the threshold, the individual assets are recognised as one asset and capitalised.

| 15

Item 11.6- Attachment 1

4. FIXED ASSETS

(b) Disposals of Assets

The following assets are budgeted to be disposed of during the year.

	2020/21 Budget Net Book Value	2020/21 Budget Sale Proceeds	2020/21 Budget Profit	2020/21 Budget Loss	2019/20 Actual Net Book Value	2019/20 Actual Sale Proceeds	2019/20 Actual Profit	2019/20 Actual Loss	2019/20 Budget Net Book Value	2019/20 Budget Sale Proceeds	2019/20 Budget Profit	2019/20 Budget Loss
	\$	\$	\$	\$	\$	\$	\$	\$	\$	\$	\$	\$
By Program												
Law, order, public safety		0	0	0	29,177	60,100	30,923	0	11,698	51,499	39,801	0
Health		0	0	0	49,322	61,228	12,032	(126)	48,671	56,170	7,499	0
Education and welfare	11,390	13,300	1,910	0		0	0	0		0	0	0
Community amenities	22,431	23,300	1,328	(459)	18,880	34,201	15,321	0	3,305	9,500	6,195	0
Recreation and culture	62,980	53,400	3,264	(12,844)		0	0	0		0	0	0
Transport		0	0	0		0	0	0	15,269	14,500	0	(769)
Economic services		0	0	0	27,208	57,354	30,146	0	5,129	13,000	7,871	0
Other property and services		0	0	0	237,335	308,058	152,825	(82,102)	436,855	410,331	179,819	(206,343)
	96,801	90,000	6,502	(13,303)	361,922	520,941	241,247	(82,228)	520,927	555,000	241,185	(207,112)
By Class												
Property, Plant and Equipment												
Plant and equipment	96,801	90,000	6,502	(13,303)	361,922	520,941	241,247	(82,228)	520,927	555,000	241,185	(207,112)
	96,801	90,000	6,502	(13,303)	361,922	520,941	241,247	(82,228)	520,927	555,000	241,185	(207,112)

A detailed breakdown of disposals on an individual asset basis can be found in the supplementary information attached to this budget document

SIGNIFICANT ACCOUNTING POLICIES

GAINS AND LOSSES ON DISPOSAL

Gains and losses on disposals are determined by comparing proceeds with the carrying amount. These gains and losses are included in profit or loss in the period which they arise.

Item 11.6- Attachment 1 Page 441

| 16

5. ASSET DEPRECIATION

	Budget	Actual	Budget
	\$	\$	\$
By Program			
Health	54,437	49,902	50,479
Education and welfare	252,076	231,071	251,447
Community amenities	124,143	113,798	150,283
Recreation and culture	5,845,514	5,342,672	5,472,122
Transport	4,525,720	4,166,149	4,382,730
Other property and services	1,073,889	885,377	884,726
	11,875,779	10,788,969	11,191,787
By Class			
Buildings - non-specialised	4,491,267	4,118,983	3,988,247
Furniture and equipment	312,646	278,098	430,030
Plant and equipment	1,187,593	1,086,299	1,099,617
Infrastructure - roads	2,947,104	2,701,512	2,911,479
Infrastructure - footpaths	711,619	652,317	653,345
Other infrastructure - drainage	238,547	218,668	239,935
Other infrastructure - parks development	862,456	790,571	912,628
Other infrastructure - car park development	276,268	253,246	218,069
Other infrastructure - right of way	205,467	188,345	208,982
Other infrastructure - others	525,062	481,305	529,455

SIGNIFICANT ACCOUNTING POLICIES

Right of use - furniture and equipment

DEPRECIATION

The depreciable amount of all fixed assets including buildings but excluding freehold land, are depreciated on a straight-line basis over the individual asset's useful life from the time the asset is held ready for use. Leasehold improvements are depreciated over the shorter of either the unexpired period of the lease or the estimated useful life of the improvements.

The asset's residual values and useful lives are reviewed, and adjusted if appropriate, at the end of each reporting period.

An asset's carrying amount is written down immediately to its recoverable amount if the asset's carrying amount is greater than its estimated recoverable amount.

Major depreciation periods used for each class of depreciable

Buildings - non-specialised 30 to 75 years 3 to 40 years Furniture and equipment Plant and equipment 2.5 to 3.5 years Sealed Roads and Streets:

1,000 to 10,000 years Subgrade Structure Pavement Structure 20 to 120 years Surface Structure 20 to 120 years Infrastructure - footpaths 13 to 113 years Surface Water Channels 50 years Drainage Systems 120 years

Car Parks Infrastructure:

100 to 999 years Car Park Pavement Car Park Seals 30 to 50 years Car Park Other Infrastructure 20 to 60 years

Parks Infrastructure:

Reticulation 20 years Parks Other Infrastructure 3 to 80 years Right of use - furniture and equipment 3 years

AMORTISATION

117,750

11,875,779

2020/21

2019/20

2019/20

The depreciable amount of all intangible assets with a finite useful life, are depreciated on a straight-line basis over the individual asset's useful life from the time the asset is held for use.

19,625

11,191,787

10,788,969

The asset's residual value of intangible assets is considered to be zero and useful live and amortisation method are reviewed at the end of each financial year.

Amortisation is included within Depreciation on non-current assets in the Statement of Comprehensive Income

117

6. INFORMATION ON BORROWINGS

Movement in borrowings and interest between the beginning and the end of the current financial year.

				Budget	Budget	Principal	Budget	Actual	Actual	Actual	Principal	Actual	Budget	Budget	Budget	Principal	Budget
	Loan		Interest	Principal	Principal	outstanding	Interest	Principal	New	Principal	outstanding	Interest	Principal	New	Principal	outstanding	Interest
Purpose	Number	Institution	Rate	1 July 2020	Repayments	30 June 2021	Repayments	1 July Z019	Loans	Repayments	30 June 2020	Repayments	1 July 2019	Loans	Repayments	30 June 2020	Repayments
246 Vincent Street DLGSC building	2B	WATC	1.4%	953,334	(94,342)	858,992	19,846	5,343,970	1,000,000	(5,390,636)	953,334	166,408	5,343,970	1,000,000	(5,379,051)	964,919	209,644
Loftus Centre Redevelopment	5	WATC	6.4%	1,509,639	(174,346)	1,335,293	101,159	1,673,285	0	(163,646)	1,509,639	93,551	1,673,285	0	(163,646)	1,509,639	112,905
Underground Car Park Loftus Rec	6	WATC	3.9%	556,623	(251,149)	305,474	20,754	798,302	0	(241,679)	556,623	31,718	798,302	0	(241,679)	556,623	31,718
Beatty Park Redevelopment	10	WATC	5.5%	5,784,798	(367,593)	5,417,205	346,938	6,132,799	0	(348,001)	5,784,798	320,722	6,132,799	0	(348,001)	5,784,798	368,791
				8,804,394	(887,430)	7,916,964	488,697	13,948,356	1,000,000	(6,143,962)	8,804,394	612,399	13,948,356	1,000,000	(6,132,377)	8,815,979	723,058

All borrowing repayments, other than self supporting loans, will be financed by general purpose revenue. The self supporting loan(s) repayment will be fully reimbursed.

The City does not intend to undertake any new borrowings for the year ended 30 June 2021.

The City had no unspent borrowing funds as at 30 June 2020 nor is it expected to have unspent borrowing funds as at 30 June 2021.

(d) Credit Facilities

2020/21 2019/20 2019/20 Budget Actual Budget 7,916,964 8,804,394 8,815,979

Loan facilities Loan facilities in use at balance date

SIGNIFICANT ACCOUNTING POLICIES

BORROWING COSTS

Borrowing costs are recognised as an expense when incurred except where they are directly attributable to the acquisition, construction or production of a qualifying asset. Where this is the case, they are capitalised as part of the cost of the particular asset until such time as the asset is substantially ready for its intended use or sale.

| 18

ORDINARY COUNCIL MEETING MINUTES

CITY OF VINCENT NOTES TO AND FORMING PART OF THE BUDGET **FOR THE YEAR ENDED 30 JUNE 2021**

7. LEASE LIABILITIES 2020/21 2020/21 2019/20 Actual 2019/20 2019/20 2019/20 Budget Budget Budget 2020/21 Budget 2019/20 Actual Actual Budget Lease Lease Principal Actual Actual Principal Budget Lease Budget Lease Lease Lease Lease Lease Principal Interest Lease Principal New Principal outstanding Interest Principal New Principal outstanding Interest Principal New Principal outstanding Interest 1 July 2020 Institution Rate Term Leases Repayments 30 June 2021 Repayments 1 July 2019 Leases repayments 30 June 2020 repayments 1 July 2019 Leases repayments 30 June 2020 repayments Governance EMV Kit MAIA Financials 1.6% 254,817 0 (91,377) 163,440 3,263 0 359,137 (104,320) 254,817 1,128 3,263 254,817 (91,377) 163,440 0 359,137 (104,320) 254,817 1,128

0

SIGNIFICANT ACCOUNTING POLICIES

LEASES

At the inception of a contract, the City assesses whether the contract is, or contains, a lease. A contract is, or contains, a lease if the contract conveys the right to control the use of an identified asset for a period of time in exchange for consideration.

At the commencement date, a right-of-use asset is recognised at cost and a lease liability. at the present value of the lease payments that are not paid at that date. The lease payments are discounted using the interest rate implicit in the lease, if that rate can be readily determined If that rate cannot be readily determined, the City uses its incremental borrowing rate.

ORDINARY COUNCIL MEETING MINUTES 28 JULY 2020

CITY OF VINCENT
NOTES TO AND FORMING PART OF THE BUDGET
FOR THE YEAR ENDED 30 JUNE 2021

8. CASH BACKED RESERVES

(a) Cash Backed Reserves - Movement

		2020/21		2020/21	2020/21	2019/20		2019/20	2019/20	2019/20		2019/20	2019/20
		Budget	2020/21	Budget	Budget	Actual	2019/20	Actual	Actual	Budget	2019/20	Budget	Budget
		Opening	Budget	Transfer	Closing	Opening	Actual	Transfer	Closing	Opening	Budget	Transfer	Closing
		Balance	Transfer to	(from)	Balance	Balance	Transfer to	(from)	Balance	Balance	Transfer to	(from)	Balance
		\$	\$	\$	\$	\$	\$	\$	\$	\$	\$	\$	\$
(a)	Asset Sustainability Reserve	5,295,417	245,341	(2,819,583)	2,721,175	4,135,364	1,534,402	(374,350)	5,295,416	4,198,844	106,956	(440,000)	3,865,800
(b)	Beatty Park Leisure Centre Reserve	101,281	1,632		102,913	99,246	2,035	0	101,281	99,278	2,681	0	101,959
(c)	Cash in Lieu Parking Reserve	1,926,742	31,052	(516,000)	1,441,794	1,867,959	58,783	0	1,926,742	1,846,678	95,878	(320,000)	1,622,556
(d)	Hyde Park Lake Reserve	159,367	2,568		161,935	156,166	3,201	0	159,367	156,142	4,216	0	160,358
(e)	Land and Building Acquisition Reserve	297,653	4,797		302,450	291,677	5,976	0	297,653	291,632	7,874	0	299,506
(f)	Leederville Oval Reserve	94,178	1,518		95,696	164,016	60,162	(130,000)	94,178	163,981	2,672	(130,000)	36,653
(g)	Loftus Community Centre Reserve	36,922	595		37,517	31,481	5,441	0	36,922	31,475	850	0	32,325
(h)	Loftus Recreation Centre Reserve	172,850	54,450		227,300	118,291	54,559	0	172,850	117,941	3,184	0	121,125
(i)	Office Building Reserve - 246 Vincent Street	401,432	6,470	(196,000)	211,902	421,187	8,426	(28,181)	401,432	445,105	9,318	(120,000)	334,423
(j)	Parking Facility Reserve	105,672	1,703		107,375	103,550	2,122		105,672	103,535	2,795	0	106,330
(k)	Percentage For Public Art Reserve	529,109	8,527	(525,600)	12,036	200,000	329,109		529,109	200,000	265,600	(200,000)	265,600
(1)	Plant and Equipment Reserve	22,601	364		22,965	188,734	3,867	(170,000)	22,601	188,701	3,565	(170,000)	22,266
(m)	Public Open Space reserve - Haynes Street	0	160,408		160,408	0			0	0	0	0	0
(n)	State Gymnastics Centre Reserve	109,897	11,453		121,350	102,201	7,696		109,897	102,652	2,772	0	105,424
(o)	Strategic Waste Management Reserve	997,361	16,073		1,013,434	21,965	975,396		997,361	21,962	510,718	0	532,680
(p)	Tamala Park Land Sales Reserve	345,244	255,564		600,808	4,259,422	303,258	(4,217,436)	345,244	4,258,875	58,054	(4,217,436)	99,493
(q)	Underground Power Reserve	210,180	3,387		213,567	205,961	4,219	0	210,180	205,930	5,560	0	211,490
(r)	Waste Management Plant and Equipment Reserve	220,084	3,547		223,631	215,665	4,419	0	220,084	215,632	5,822	0	221,454
		11,025,990	809,449	(4,057,183)	7,778,256	12,582,885	3,363,071	(4,919,967)	11,025,989	12,648,363	1,088,515	(5,597,436)	8,139,442

8. (a)	CASH BACKED RESERVES (CONTINUED) Asset Sustainability Reserve	For assisting Council in funding its long term asset management objectives and provide a means to spread the cost of intergenerational assets over multiple years.
(b)	Beatty Park Leisure Centre Reserve	For the major upgrade and redevelopment of the Beatty Park Leisure Centre including the replacement or purchase of major plant, equipment, fixtures and fittings.
(c)	Cash in Lieu Parking Reserve	This reserve is established from payment of cash-in-lieu of car parking from development applicants and is to be used for providing and/or upgrading existing and proposed Transport infrastructure as defined in the City's Parking and Access Policy 7.7.1.
(d)	Hyde Park Lake Reserve	For works associated with the investigation, maintenance, remedial works and the rehabilitation of the Hyde Park Lakes and surrounds.
(e)	Land and Building Acquisition Reserve	To ensure that proceeds of real assets disposed of are restricted to purchase other land and buildings for civic purposes.
(f)	Leederville Oval Reserve	For the works associated with the maintenance, repairs, upgrade and replacement of Leederville Oval buildings, fixtures, fittings and associated land.
(g)	Loftus Community Centre Reserve	This reserve is for the purpose of capital improvements, including replacing major items of plant and equipment or renewal and modifications to the Centre.
(h)	Loftus Recreation Centre Reserve	This reserve is for the purpose of capital improvements, including replacing major items of plant and equipment or renewal and modifications to the Centre.
(i)	Office Building Reserve - 246 Vincent Street	For major building upgrade, maintenance, repairs, renovation and replacement of floorcovering, fixtures and fittings associated with the new Office Building and Land.
(j)	Parking Facility Reserve	This reserve is for the purchase and replacement of parking ticket machines, provision and improvement of parking information systems, security lighting, improved pathways and associated infrastructure to access parking areas and associated works.
(k)	Percentage For Public Art Reserve	This reserve is funded from payment of public art contributions from development applicants and is to be used for the acquisition and provision of Public Art and associated infrastructure.
(I)	Plant and Equipment Reserve	For the purchase of replacement plant and equipment associated with City's works.
(m)	Public Open Space reserve - Haynes Street	The purpose of this reserve is for the future development of POS at Haynes Street.
(n)	State Gymnastics Centre Reserve	This reserve is for the purpose of capital improvements, including replacing major items of plant and equipment or renewal and modifications to the Centre.
(0)	Strategic Waste Management Reserve	Investigation and implementation of integrated waste management strategies/programmes and initiatives, (including secondary waste treatment and costs associated with the redevelopment of Lot 118 Tamala Park).
(p)	Tamala Park Land Sales Reserve	For future significant/major capital works, infrastructure, project or debt reduction programme for the benefit of the City.
(p)	Underground Power Reserve	For the purpose of funding the City's contribution to approved underground power projects.
(r)	Waste Management Plant and Equipment Reserve	For the purpose of replacing plant and equipment associated with the City's waste management, minimisation and recycling operations.

9. FEES & CHARGES REVENUE

	2020/21 Budget	2019/20 Actual	2019/20 Budget
	\$	\$	\$
Governance	0	798	1,000
General purpose funding	290,000	363,948	375,000
Law, order, public safety	247,000	235,649	125,950
Health	254,242	374,718	373,943
Education and welfare	65,465	86,291	94,598
Community amenities	758,506	928,871	1,122,845
Recreation and culture	4,132,700	7,213,161	9,084,843
Transport	4,071,894	6,282,462	8,052,177
Economic services	194,100	364,268	351,300
Other property and services	80,629	84,687	98,569
	10 094 536	15 934 853	19 680 225

10. GRANT REVENUE

Unspent grants, subsidies and contributions liability

Increase Liability Total Current
Liability in Reduction Liability Liability 2020/21 2019/20 2019/
1 July 2020 Liability (As revenue) 30 June 2021 30 June 2021 Budget Actual Budget

	Liability 1 July 2020	in Liability	Reduction (As revenue)	Liability 30 June 2021	Liability 30 June 2021	2020/21 Budget	2019/20 Actual	2019/20 Budget
By Program:	\$	\$	\$	S	\$	\$	\$	\$
(a) Operating grants, subsidies and contributions								
General purpose funding				0		575,000	1,185,135	530,000
Law, order, public safety				0		53,000	53,413	3,000
Health				0		3,500	4,648	1,500
Education and welfare	9,500		(9,500)	0		9,500	13,500	0
Community amenities	50,000		(50,000)	0		16,800	262,965	275,500
Recreation and culture				0		68,197	64,683	86,189
Transport				0		25,000	24,344	24,500
Economic services				0		2,200	1,989	2,000
Other property and services				0		41,459	41,712	24,700
	59,500	C	(59,500)	0	0	794,656	1,652,389	947,389
(b) Non-operating grants, subsidies and contributions								
Law, order, public safety				0		0	14,546	0
Recreation and culture	181,000	C	(181,000)	0		270,557	7,899	0
Transport	57,800	0	(57,800)	0		1,506,726	1,242,677	1,843,230
<u> </u>	238,800	C	(238,800)	0	0	1,777,283	1,265,122	1,843,230
Total	298,300	C	(298,300)	0	0	2,571,939	2,917,511	2,790,619

(c) Unspent grants, subsidies and contributions
were restricted as follows:

Unspent grants, subsidies and contributions

Budget	
Closing	Actual
Balance	Balance
30 June 2021	30 June 2020
0	298,300
0	298.300

| 22

11. REVENUE RECOGNITION

or revenue and rec	cognised as follows:	Whon						
Revenue Category	Nature of goods and services	When obligations typically satisfied	Payment terms	Returns/Refunds/ Warranties	Determination of transaction price	Allocating transaction price	Measuring obligations for returns	Revenue recognition
Rates	General Rates	Over time	Payment dates adopted by Council during the year	None	Adopted by Council annually	When taxable event occurs	Not applicable	When rates notice is issued
Specified area ates	Rates charge for specific defined purpose	Over time	Payment dates adopted by Council during the year	Refund in event monies are unspent	Adopted by Council annually	When taxable event occurs	Not applicable	When rates notice is issued
Service charges	Charge for specific service	Over time	Payment dates adopted by Council during the year	Refund in event monies are unspent	Adopted by Council annually	When taxable event occurs	Not applicable	When rates notice is issued
Grant contracts with customers	Community events, minor facilities, research, design, planning evaluation and services	Over time	Fixed terms transfer of funds based on agreed milestones and reporting	if project not	Set by mutual agreement with the customer	Based on the progress of works to match performance obligations	Returns limited to repayment of transaction price of terms breached	Output method base on project milestones and/or completion date matched to performance obligations as inputs are shared
Grants, subsidies or contributions or the construction of ion-financial assets	Construction or acquisition of recognisable non-financial assets to be controlled by the local government	Over time	Fixed terms transfer of funds based on agreed milestones and reporting	Contract obligation if project not complete	Set by mutual agreement with the customer	Based on the progress of works to match performance obligations	Returns limited to repayment of transaction price of terms breached	Output method base on project milestones and/or completion date matched to performance obligations as inputs are shared
Grants with no contract commitments	General appropriations and contributions with no reciprocal commitment	No obligations	Not applicable	Not applicable	Cash received	On receipt of funds	Not applicable	When assets are controlled
icences/ Registrations/ Approvals	Building, planning, development and animal management, having the same nature as a licence regardless of naming.	Single point in time	Full payment prior to issue	None	Set by State legislation or limited by legislation to the cost of provision	Based on timing of issue of the associated rights	No refunds	On payment and issue of the licence, registration or approval
Pool inspections	Compliance safety check	Single point in time	Equal proportion based on an equal annually fee	None	Set by State legislation	Apportioned equally across the inspection cycle	No refunds	After inspection complete based on a 4 year cycle
Other inspections	Regulatory Food, Health and Safety	Single point in time		None	Set by State legislation or limited by legislation to the cost of provision	Applied fully on timing of inspection	Not applicable	Revenue recognised after inspection even occurs
Vaste nanagement collections	Kerbside collection service	Over time	Payment on an annual basis in advance	None	Adopted by Council annually	Apportioned equally across the collection period	Not applicable	Output method based on regular weekly and fortnightly period as proportionate to collection service
Vaste nanagement entry fees	Waste treatment, recycling and disposal service at disposal sites	Single point in time	Payment in advance at gate or on normal trading terms if credit provided	None	Adopted by Council annually	Based on timing of entry to facility	Not applicable	On entry to facility

| 23

11. REVENUE RECOGNITION (CONTINUED)

SIGNIFICANT AC	COUNTING POLICIES (COI	NTINUED) When						
Revenue Category	Nature of goods and services	obligations typically satisfied	Payment terms	Returns/Refunds/ Warranties	Determination of transaction price	Allocating transaction price	Measuring obligations for returns	Revenue recognition
Property hire and entry	Use of halls and facilities	Single point in time	In full in advance	Refund if event cancelled within 7 days	Adopted by Council annually	Based on timing of entry to facility	Returns limited to repayment of transaction price	On entry or at conclusion of hire
Memberships	Gym and pool membership	Over time	Payment in full in advance	Refund for unused portion on application	Adopted by Council annually	Apportioned equally across the access period	Returns limited to repayment of transaction price	Output method Over 12 months matched to access right
Fees and charges for other goods and services	Library fees, reinstatements and private works	Single point in time	Payment in full in advance	None	Adopted by Council annually	Applied fully based on timing of provision	Not applicable	Output method based on provision of service or completion of works
Sale of stock	Kiosk and Beatty Park retail stock	Single point in time	In full in advance, on 15 day credit	Refund for faulty goods	Adopted by council annually, set by mutual agreement	Applied fully based on timing of provision	Returns limited to repayment of transaction price	Output method based on goods
Commissions	Commissions on licencing and ticket sales	Over time	Payment in full on sale	None	Set by mutual agreement with the customer	On receipt of funds	Not applicable	When assets are controlled
Reimbursements	Insurance claims	Single point in time	Payment in arrears for claimable event	None	Set by mutual agreement with the customer	When claim is agreed	Not applicable	When claim is agreed

12. OTHER INFORMATION

Budget	12. OTHER INFORMATION			
S S S S		2020/21	2019/20	2019/20
The net result includes as revenues		Budget	Actual	Budget
(a) Interest earnings Investments - Reserve funds - Other funds - Other funds - Other funds - Other interest revenue (refer note 1b) (b) Other revenue Reimbursements and recoveries Reimbursements and respect and space and recoveries Reimbursement and recoveries Reimbursement and recoveries Reimbursementers and respect and respect and respect and respect and respect and recoveries Reimbursementers and respect a		\$	\$	\$
Investments	The net result includes as revenues			
Reserve funds	(a) Interest earnings			
- Other funds	Investments			
Late payment of fees and charges 90,000 96,329 145,000 Other interest revenue (refer note 1b) 163,000 191,644 189,600 663,205 806,096 1,033,288 (b) Other revenue Reimbursements and recoveries 967,463 1,108,298 1,226,243 The net result includes as expenses (c) Auditors remuneration 70,000 68,000 30,000 Audit services 70,000 68,000 30,000 Other services 5,000 4,500 0 Other services 5,000 4,500 0 (d) Interest expenses (finance costs) (488,697) (612,399) (723,058) Interest expense on lease liabilities (3,263) (1,128) 0 (e) Elected members remuneration (491,960) (613,527) (723,058) Meeting fees 217,000 216,801 216,989 Mayor/President's allowance 64,000 63,354 63,354 Deputy Mayor/President's allowance 10,000 15,711 15,839	- Reserve funds		,	,
Other interest revenue (refer note 1b) 163,000 191,644 189,600 (b) Other revenue 806,096 1,033,288 Reimbursements and recoveries 967,463 1,108,298 1,226,243 The net result includes as expenses 967,463 1,108,298 1,226,243 Co Auditors remuneration 70,000 68,000 30,000 Audit services 5,000 4,500 0 Other services 5,000 4,500 0 (d) Interest expenses (finance costs) (488,697) (612,399) (723,058) Interest expense on borrowings (491,960) (613,527) (723,058) (e) Elected members remuneration (491,960) (613,527) (723,058) (e) Elected members remuneration 64,000 63,354 63,354 Deputy Mayor/President's allowance 64,000 63,354 63,354 Travelling expenses 1,000 1,044 500 Telecommunications allowance 22,500 22,500 22,500 Childcare 5,000 5,155 6,000	- Other funds	230,000	223,297	420,000
(b) Other revenue Reimbursements and recoveries Reimbursements and recoveries 967,463 1,108,298 1,226,243 The net result includes as expenses (c) Auditors remuneration Audit services 70,000 70,000 68,000 75,000 72,500 30,000 (d) Interest expenses (finance costs) Interest expense on borrowings Interest expense on lease liabilities (3,263) (491,960) (613,527) (723,058) (6) Elected members remuneration Meeting fees Mayor/President's allowance Deputy Mayor/President's allowance Travelling expenses 1,000 Travelling expenses Travelling exp	Late payment of fees and charges		•	
(b) Other revenue Reimbursements and recoveries P67,463 1,108,298 1,226,243 The net result includes as expenses (c) Auditors remuneration Audit services P1,000 68,000 30,000 Other services P1,000 72,500 30,000 (d) Interest expenses (finance costs) Interest expense on borrowings Interest expense on lease liabilities P1,000 (491,960) (612,399) (723,058) Interest expense on lease liabilities P1,000 (491,960) (613,527) (723,058) (e) Elected members remuneration Meeting fees Mayor/President's allowance P1,000 (33,354 63,354 Deputy Mayor/President's allowance P1,000 (30,354 63,354 Deputy Mayor/President's allowance P1,000 (15,711 15,839 Travelling expenses P1,000 (10,000 1,044 500 P1,000 (10,000 1,000 1,000 1,000 P1,000 (10,000 1,	Other interest revenue (refer note 1b)	163,000	191,644	·
Reimbursements and recoveries 967,463 1,108,298 1,226,243 1,108,298 1,226,243 1,108,298 1,226,243 1,108,298 1,226,243 1,108,298 1,226,243 1,108,298 1,226,243 1,108,298 1,226,243 1,108,298 1,226,243 1,108,298 1,226,243 1,108,298 1,226,243 1,108,298 1,226,243 1,108,298 1,226,243 1,108,298 1,226,243 1,108,298 1,226,243		663,205	806,096	1,033,288
Section Sect	(b) Other revenue			
Cc Auditors remuneration Audit services 70,000 68,000 30,000 00 00 00 00 00		967,463	1,108,298	1,226,243
(c) Auditors remuneration Audit services 70,000 68,000 30,000 Other services 5,000 4,500 0 75,000 72,500 30,000 (d) Interest expenses (finance costs) Interest expense on borrowings (488,697) (612,399) (723,058) Interest expense on lease liabilities (3,263) (1,128) 0 (e) Elected members remuneration (491,960) (613,527) (723,058) Meeting fees 217,000 216,801 216,989 Mayor/President's allowance 64,000 63,354 63,354 Deputy Mayor/President's allowance 16,000 15,711 15,839 Travelling expenses 1,000 1,044 500 Telecommunications allowance 22,500 22,500 22,500 Childcare 5,000 5,155 6,000 325,500 324,565 325,182 (f) Write offs 250,000 1,816 20,000 Fees and charges 109,000 146,816 20,000 (g) Low Value lease expenses 109,000 146,816 20,000		967,463	1,108,298	1,226,243
Audit services 70,000 68,000 30,000 Other services 5,000 4,500 0 0 75,000 72,500 30,000 (d) Interest expenses (finance costs) Interest expense on borrowings (488,697) (612,399) (723,058) Interest expense on lease liabilities (3,263) (1,128) 0 (491,960) (613,527) (723,058) (e) Elected members remuneration Meeting fees 217,000 216,801 216,989 Mayor/President's allowance 64,000 63,354 63,354 Deputy Mayor/President's allowance 16,000 15,711 15,839 Travelling expenses 1,000 1,044 500 Telecommunications allowance 22,500 22,500 22,500 Childcare 5,000 5,155 6,000 (c) General rate 5,000 5,155 6,000 (c) General rate 250,000 1,816 20,000 (c) Ees and charges 109,000 146,816 20,000 (c) Low Value lease expenses Plant and Equipment 0 138,000 363,429	The net result includes as expenses			
Other services 5,000 4,500 0 75,000 72,500 30,000 (d) Interest expenses (finance costs) Interest expense on borrowings (488,697) (612,399) (723,058) Interest expense on lease liabilities (3,263) (1,128) 0 (491,960) (613,527) (723,058) (e) Elected members remuneration Meeting fees 217,000 216,801 216,989 Mayor/President's allowance 64,000 63,354 63,354 Deputy Mayor/President's allowance 16,000 15,711 15,839 Travelling expenses 1,000 1,044 500 Telecommunications allowance 22,500 22,500 22,500 Childcare 5,000 5,155 6,000 325,500 324,565 325,182 (f) Write offs 250,000 1,816 20,000 Fees and charges 109,000 145,000 0 359,000 146,816 20,000 (g) Low Value lease expenses	(c) Auditors remuneration			
T5,000 T2,500 30,000	Audit services	70,000	68,000	30,000
(d) Interest expenses (finance costs) Interest expense on borrowings (488,697) (612,399) (723,058) Interest expense on lease liabilities (3,263) (1,128) 0 (491,960) (613,527) (723,058) (e) Elected members remuneration (491,960) 216,801 216,989 Mayor/President's allowance 64,000 63,354 63,354 Deputy Mayor/President's allowance 16,000 15,711 15,839 Travelling expenses 1,000 1,044 500 Telecommunications allowance 22,500 22,500 22,500 Childcare 5,000 5,155 6,000 325,500 324,565 325,182 (f) Write offs 250,000 1,816 20,000 Fees and charges 109,000 145,000 0 (g) Low Value lease expenses 0 138,000 363,429	Other services			
Interest expense on borrowings (488,697) (612,399) (723,058) Interest expense on lease liabilities (3,263) (1,128) 0 (491,960) (613,527) (723,058) (e) Elected members remuneration (491,960) (613,527) (723,058) Meeting fees 217,000 216,801 216,989 Mayor/President's allowance 64,000 63,354 63,354 Deputy Mayor/President's allowance 16,000 15,711 15,839 Travelling expenses 1,000 1,044 500 Telecommunications allowance 22,500 22,500 22,500 Childcare 5,000 5,155 6,000 325,500 324,565 325,182 (f) Write offs 250,000 1,816 20,000 Fees and charges 109,000 145,000 0 Control of the state of the sta		75,000	72,500	30,000
Interest expense on lease liabilities		(100.007)	(0.40,000)	(700.050)
(491,960) (613,527) (723,058) (e) Elected members remuneration Meeting fees 217,000 216,801 216,989 Mayor/President's allowance 64,000 63,354 63,354 Deputy Mayor/President's allowance 16,000 15,711 15,839 Travelling expenses 1,000 1,044 500 Telecommunications allowance 22,500 22,500 22,500 Childcare 5,000 5,155 6,000 325,500 324,565 325,182 (f) Write offs 250,000 1,816 20,000 Fees and charges 109,000 145,000 0 (g) Low Value lease expenses 0 138,000 363,429		, , ,		. , ,
(e) Elected members remuneration 217,000 216,801 216,989 Mayor/President's allowance 64,000 63,354 63,354 Deputy Mayor/President's allowance 16,000 15,711 15,839 Travelling expenses 1,000 1,044 500 Telecommunications allowance 22,500 22,500 22,500 Childcare 5,000 5,155 6,000 325,500 324,565 325,182 (f) Write offs 250,000 1,816 20,000 Fees and charges 109,000 145,000 0 (g) Low Value lease expenses 109,000 146,816 20,000 (g) Low Value lease expenses 0 138,000 363,429	Interest expense on lease liabilities			
Meeting fees 217,000 216,801 216,989 Mayor/President's allowance 64,000 63,354 63,354 Deputy Mayor/President's allowance 16,000 15,711 15,839 Travelling expenses 1,000 1,044 500 Telecommunications allowance 22,500 22,500 22,500 Childcare 5,000 5,155 6,000 325,500 324,565 325,182 (f) Write offs General rate 250,000 1,816 20,000 Fees and charges 109,000 145,000 0 (g) Low Value lease expenses 0 138,000 363,429	(a) Florida de combinar accomo de la	(491,960)	(613,527)	(723,058)
Mayor/President's allowance 64,000 63,354 63,354 Deputy Mayor/President's allowance 16,000 15,711 15,839 Travelling expenses 1,000 1,044 500 Telecommunications allowance 22,500 22,500 22,500 Childcare 5,000 5,155 6,000 (f) Write offs General rate 250,000 1,816 20,000 Fees and charges 109,000 145,000 0 (g) Low Value lease expenses 0 138,000 363,429		217,000	216 901	246 090
Deputy Mayor/President's allowance 16,000 15,711 15,839 Travelling expenses 1,000 1,044 500 Telecommunications allowance 22,500 22,500 22,500 Childcare 5,000 5,155 6,000 Write offs General rate 250,000 1,816 20,000 Fees and charges 109,000 145,000 0 (g) Low Value lease expenses Plant and Equipment 0 138,000 363,429				•
Travelling expenses 1,000 1,044 500 Telecommunications allowance 22,500 22,500 22,500 Childcare 5,000 5,155 6,000 325,500 324,565 325,182 (f) Write offs General rate 250,000 1,816 20,000 Fees and charges 109,000 145,000 0 (g) Low Value lease expenses 359,000 146,816 20,000 (g) Low Value lease expenses 0 138,000 363,429			,	
Telecommunications allowance 22,500 22,500 22,500 Childcare 5,000 5,155 6,000 325,500 324,565 325,182 (f) Write offs General rate 250,000 1,816 20,000 Fees and charges 109,000 145,000 0 (g) Low Value lease expenses 359,000 146,816 20,000 (g) Low Value lease expenses 0 138,000 363,429			,	
Childcare 5,000 5,155 6,000 325,500 324,565 325,182 (f) Write offs General rate 250,000 1,816 20,000 Fees and charges 109,000 145,000 0 (g) Low Value lease expenses Plant and Equipment 0 138,000 363,429			•	
325,500 324,565 325,182			*	
(f) Write offs 250,000 1,816 20,000 General rate 250,000 1,816 20,000 Fees and charges 109,000 145,000 0 (g) Low Value lease expenses Plant and Equipment 0 138,000 363,429	3		· · · · · · · · · · · · · · · · · · ·	·
General rate 250,000 1,816 20,000 Fees and charges 109,000 145,000 0 (g) Low Value lease expenses 359,000 146,816 20,000 Plant and Equipment 0 138,000 363,429	(f) Write offs	020,000	32 1,000	525,102
Fees and charges 109,000 145,000 0 359,000 146,816 20,000 (g) Low Value lease expenses 0 138,000 363,429	• •	250,000	1,816	20,000
359,000 146,816 20,000	Fees and charges	*	,	,
Plant and Equipment 0 138,000 363,429	-	359,000	146,816	20,000
Train and Equipment	(g) Low Value lease expenses			
0 138,000 363,429	Plant and Equipment	0	138,000	363,429
		0	138,000	363,429

13. INTERESTS IN JOINT ARRANGEMENTS

Mindarie Regional Council

The Mindarie Regional Council was formally constituted in December 1987. The City of Vincent (along with the Cities of Perth, Wanneroo, Joondalup, Stirling and Towns of Victoria Park and Cambridge) is a member of the Mindarie Regional Council. The primary function of the Regional Council under the constitution agreement is for the orderly and efficient treatment and/or disposal of waste. The City of Vincent is a participant in the Mindarie Regional Council (MRC) and has one twelfth (1/12) equity in the land and assets of the refuse disposal facility as per the constitution amendment (dated 25 November 1996) that recognises the City as a member of the Mindarie Regional Council.

Tamala Park Regional Council

The City of Vincent is a participant (along with the Cities of Perth, Wanneroo, Joondalup, Stirling and Towns of Victoria Park and Cambridge) in the operations of the Tamala Park Regional Council (TPRC). The TPRC was created in 2006 to develop approximately 173 hectares of land for sale immediately north of the land leased by the Mindarie Regional Council. The City has a one twelfth (1/12) equity in the assets and liabilities of the development; as well as a one twelfth (1/12) equity in the assets and liabilities of TPRC as the operator of the development; and a one twelfth (1/12) share in the asset of the lands held for development.

SIGNIFICANT ACCOUNTING POLICIES

INTERESTS IN JOINT ARRANGEMENTS

Joint arrangements represent the contractual sharing of control between parties in a business venture where unanimous decisions about relevant activities are required.

Separate joint venture entities providing joint venturers with an interest to net assets are classified as a joint venture and accounted for using the equity method.

Joint venture operations represent arrangements whereby joint operators maintain direct interests in each asset and exposure to each liability of the arrangement. The City of Vincent's interests in the assets liabilities revenue and expenses of joint operations are included in the respective line items of the financial statements.

14. TRUST FUNDS

Funds held at balance date over which the local government has no control and which are not included in the financial statements are as follows:

Detail	Balance 30 June 2020	Estimated amounts received	Estimated amounts paid	Estimated balance 30 June 2021
	\$	\$	\$	\$
Leederville Gardens Inc Trust	4,973,996	104,610	0	5,078,606
	4,973,996	104,610	0	5,078,606

15. SIGNIFICANT ACCOUNTING POLICIES - OTHER INFORMATION

GOODS AND SERVICES TAX (GST)

Revenues, expenses and assets are recognised net of the amount of GST, except where the amount of GST incurred is not recoverable from the Australian Taxation Office (ATO).

Receivables and payables are stated inclusive of GST receivable or payable. The net amount of GST recoverable from, or payable to, the ATO is included with receivables or payables in the statement of financial position.

Cash flows are presented on a gross basis. The GST components of cash flows arising from investing or financing activities which are recoverable from, or payable to, the ATO are presented as operating cash flows.

CRITICAL ACCOUNTING ESTIMATES

The preparation of a budget in conformity with Australian Accounting Standards requires management to make judgements, estimates and assumptions that effect the application of policies and reported amounts of assets and liabilities, income and expenses.

The estimates and associated assumptions are based on historical experience and various other factors that are believed to be reasonable under the circumstances; the results of which form the basis of making the judgements about carrying values of assets and liabilities that are not readily apparent from other sources. Actual results may differ from these estimates.

ROUNDING OFF FIGURES

All figures shown in this statement are rounded to the nearest dollar.

COMPARATIVE FIGURES

Where required, comparative figures have been adjusted to conform with changes in presentation for the current financial year.

BUDGET COMPARATIVE FIGURES

Unless otherwise stated, the budget comparative figures shown in the budget relate to the original budget estimate for the relevant item of disclosure.

		Carry Forward 2020/21 \$	New Capital 2020/21 \$	Total Budget 2020/21 \$
LAND & BUILDING ASSETS		·	·	
ADMIN CENTRE				
Air Conditioning & HVAC Renewal - Admin Building HVAC	Renewal		300,000	300,000
BEATTY PARK LEISURE CENTRE				
Beatty Park Leisure Centre - Facilities Infrastructure Renewal	Renewal		2,930,000	2,930,000
LIBRARY				
Upgrade Library counter to enhance customer service delivery	Upgrade		50,000	50,000
LOFTUS CENTRE				
Loftus Community Centre – ceiling fabric and lighting renewal	Renewal		170,000	170,000
Loftus Community Centre – Male and Female toilets upgrade	Upgrade		50,000	50,000
Loftus Centre - Stormwater Retention tank	Renewal		120,000	120,000
DEPARTMENT OF SPORTS AND RECREATION				
DLGSC renewal/upgrade-Lease obligation	New		196,000	196,000
MISCELLANEOUS				
Solar Photovoltaic Panel System Installation - Mt Hawthorn Community Centre	New		8,900	8,900
Solar Photovoltaic Panel System Installation - North Perth Town Hall	New		8,900	8,900
Solar Photovoltaic Panel System Installation - Vincent Community Centre	New		20,150	20,150
Solar Photovoltaic Panel System Installation - Britannia Reserve Pavilion	New		8,900	8,900
Solar Photovoltaic Panel System Installation - Perth Soccer Club	New		29,900	29,900
LED floodlight upgrade - Leederville Tennis Club	Upgrade		21,548	21,548
Royal Park Hall - Kitchen and amenities renewal	Renewal		190,000	190,000
Roofing Renewal-Loton Park Tennis Club Room	Renewal		180,000	180,000
Air Conditioning & HVAC Renewal - Belgravia Leisure Centre	Renewal		50,000	50,000
Leederville Oval Stadium - Electrical renewal - 3 boards	Renewal		300,000	300,000
Public Toilet - Hyde park east - renewal	Renewal	151,000		151,000
Loftus Recreation Centre - Change room upgrade	Renewal	181,000	-	181,000
FOR LAND & BUILDING ASSETS		332,000	4,634,298	4,966,298

		Carry Forward	New Capital	Total Budget
		2020/21	2020/21	2020/21
INFRASTRUCTURE ASSETS				
LOCAL ROADS PROGRAM				
Eton St - Gill St to Hobart St	Renewal	-	76,500	76,500
Coronation St - Chamberlain St to Scarborough Beach Rd	Renewal	-	111,500	111,500
Edinboro St-Hobart St to Scarborough Beach Rd	Renewal		42,000	42,000
Edinboro St-Hobart St to Edinboro St Reserve	Renewal	-	108,000	108,000
Seabrook St-Anzac Rd to Brentham St	Renewal	-	30,000	30,000
Lake St-Glendower St to Bulwer St	Renewal	-	69,500	69,500
Lake St-Stuart St to Brisbane St	Renewal		94,500	94,500
Cantle St-Lord St to West Parade	Renewal		74,500	74,500
Chapman St-Lord St to West Parade	Renewal	-	89,000	89,000
Thorley St-Brewer St to Edward St	Renewal	-	52,000	52,000
Blackford St-Egina St to Cul-dee-sac	Renewal	-	29,000	29,000
The Boulevard-Scarborough Beach Rd to Berryman St	Renewal Renewal	-	52,000 68,000	52,000 68,000
Kalgoorlie St-Berryman St too Scarborough Beach Rd Ellesmere St-Matlock St to Flinders St	Renewal	-	69,000	69,000
Laneway Rear of Leederville Hotel-Oxford Street to rear of 226 Carr Place	Renewal	•	23,500	23,500
Norfolk St-Burt St to Forrest St	Renewal		23,500 88,000	88,000
Kadina St-Pennant St to Bourke St	Renewal	-	5,000	5,000
Howlett St-Pennant St to Hardy St	Renewal	-	2,500	2,500
Chamberlain St-Coronation St to Pennant St	Renewal		1,250	1,250
Eton St-Hobart St to Haynes St	Renewal		2,500	2,500
Emmerson St-Morriston St to Loftus St	Renewal	_	1,800	1,800
Cleaver St-Newcastle St to Old Aberdeen Place	Renewal		88,950	88,950
			,	,
ROAD TO RECOVERY				
Sasse Avenue-Purslowe St to Anzac Rd	Renewal	-	212,190	212,190
The Avenue-Vincent Street to Car Park	Renewal	-	31,500	31,500
TRAFFIC MANAGEMENT			50.000	50.000
Alma/Claverton Local Area Traffic Management	Renewal		50,000	50,000
Harold and Lord St Intersection	Renewal		26,000	26,000
BLACK SPOT PROGRAM				
Vincent - Fitzgerald St to Chelmsford Rd	New	72,800	-	72,800
Intersection of Brady and Milton St, Mt Hawthorn	Upgrade		30,000	30,000
Intersection of Bulwer and Stirling St, Perth	Upgrade		100,000	100,000
Intersection of Green, Tyler & Merredin St, Mt Hawthorn/Joondanna	Upgrade		30,000	30,000
Intersection of Beaufort and Harold Streets, Highgate	Upgrade		100,000	100,000
Intersection of Loftus and Vincent Streets, West Perth/Leederville	Upgrade		250,000	250,000
Intersection of Fitzgerald Street & Raglan Road, North Perth	Upgrade		80,000	80,000
Minor Traffic Management Improvement Program	Upgrade		80,000	80,000
STREETSCAPE IMPROVEMENTS				
Minor streetscape improvements	Upgrade		30,000	30,000
Streetscape Improvements-Cleaver St	Upgrade		50,000	50,000
Streetscape Improvements-Angove St and Fitzgerald St	Upgrade		13,000	13,000
Successage improvements-Angove St and Fitzgerald St	Opgrade		13,000	15,000
ROADWORKS - REHABILITATION (MRRG PROGRAM)				
Bulwer St - Beaufort St to Williams St	Renewal	68,154		68,154
Loftus St - Bourke St to Scarborough Beach Rd	Renewal	50,000		50,000
Newcastle St-Beaufort St to Lord St - Eastbound	Renewal	-	143,800	143,800
Smith St-Bulwer to Lincoln St	Renewal	-	127,500	127,500
Brisbane St-Bulwer St to Stirling St	Renewal	-	130,900	130,900

STABLE POOT PATH PROGRAMME			Carry Forward 2020/21	New Capital 2020/21	Total Budget 2020/21
Stable POOTPATH PROGRAMME Golding St Newcastle St to Old Aberdeen St Renewal 38,180	RIGHTS OF WAY				
Golding SA Newcastle St to Old Abertsen SI Renewal 23, 180 33, 180	Annual review based upon the most recent condition assessment survey	Renewal		75,000	75,000
Bibbane Tr. (North)-Lake St to Bisbane Plc Beneval 27,920 27,920 27,920 27,920 27,920 27,920 27,920 27,920 27,920 28,920 26,970	SLAB FOOTPATH PROGRAMME				
Brisbane Trc (South)-Lake St to Brisbane Pic	Golding St-Newcastle St to Old Aberdeen St	Renewal		38,180	38,180
Laite SI-Riversale Tro to Robinson Avenue	Brisbane Trc (North)-Lake St to Brisbane Plc	Renewal		27,920	27,920
Laite St.Newcastle St to Forbes Rd	Brisbane Trc (South)-Lake St to Brisbane Plc	Renewal		26,761	26,761
Leeder St-Jugan St to Cut-de-aac Renewal 3,353 3,355	Lake St-Brisbane Trc to Robinson Avenue	Renewal		5,603	5,603
Caversham St-Claisebrook Rd to Cul-de-aac Renewal 12,669 12,666 Rany St (North)-William St to Mereny Lane Renewal 8,000	Lake St-Newcastle St to Forbes Rd	Renewal		2,310	2,310
Mary St (North)-William St to Mereny Lane Renewal 8,800 8,900	Leeder St-Jugan St to Cul-de-sac	Renewal		3,353	3,353
Many St (South)-William St to Mereny Lane Renewal 8,800 8,800 8,800 10	Caversham St-Claisebrook Rd to Cul-de-sac	Renewal		12,669	12,669
Broome St-Smith St to Brigatti Gardens	Mary St (North)-William St to Mereny Lane	Renewal		8,800	8,800
BicYCLE NETWORK	Mary St (South)-William St to Mereny Lane	Renewal		8,800	8,800
BICYCLE NETWORK	Broome St-Smith St to Brigatti Gardens	Renewal		5,500	5,500
Protence/Strathcona/Golding Safe Active Street	London St-Intersection of Scarborough Beach Road	Renewal		60,104	60,104
Design for Norfolk St N/S Route New 50,000 50,000 Design for Glendalough to Brady New 15,000 15,000 DRAINAGE Britannia Reserve Main Drain Renewal stage 18.2 Renewal 80,000 80,000 Minor drainage improvement program Upgrade 50,000 50,000 Gully Soak-well program Upgrade 50,000 50,000 Gully Soak-well program Upgrade 55,000 50,000 CAR PARK DEVELOPMENT Car Parking Upgrade-Melrose St angled parking Renewal 55,000 55,000 Car Parking Upgrade-Strathcona St angled parking Renewal 20,000 20,000 Car Parking Upgrade-Strathcona St angled parking Renewal 55,000 55,000 Car Parking Upgrade-Strathcona St angled parking Renewal 55,000 55,000 Car Parking Upgrade-Melrose St angled parking Stage 3 Renewal 55,000 55,000 Car Parking Upgrade-Melrose St angled parking Stage 3 Renewal 55,000 55,000 Car Parking Upgrade-Melrose St angled parking Stage 3 Renewal 55,000 55,000 Car Parking Upgrade-Melrose St angled parking Stage 3 Renewal 55,000 55,000 Car Parking Upgrade-Melrose St angled parking Stage 3 Renewal 55,000 55,000 Car Parking Upgrade-Melrose St angled parking Stage 3 Renewal 55,000 55,000 Car Parking Upgrade-Melrose St angled parking Stage 3 Renewal 55,000 55,000 Car Parking Upgrade-Melrose St angled parking Stage 3 Renewal 55,000 55,000 Car Parking Upgrade-Melrose St angled parking Stage 3 Renewal 55,000 55,000 Car Parking Upgrade-Melrose St angled parking Stage 3 Renewal 55,000 55,000 Car Parking Upgrade-Melrose St angled parking Stage 3 Renewal 55,000 55,000 Car Parking Upgrade-Melrose St angled parking Stage 3 Renewal 55,000 55,000 Car Parking Upgrade-Melrose St angled parking Stage 3 Renewal 55,000 55,000 Car Parking Upgrade-Melrose St angled parking Stage 3 Renewal 55,000 55,000 Car Parking Upgrade-Melrose St angled parking Stage 3 Renewal 55,000 55,000 Car Parking Upgrade-	BICYCLE NETWORK				
Design for Glendalough to Brady New 15,000 15,000	Florence/Strathcona/Golding Safe Active Street	New	-	300,000	300,000
Britannia Reserve Main Drain Renewal stage 18.2 Renewal 80,000 80,000 80,000 Minor drainage improvement program Upgrade 50,000 50,000 60	Design for Norfolk St N/S Route	New		50,000	50,000
Britannia Reserve Main Drain Renewal stage 18.2 Renewal 80,000 80,0	Design for Glendalough to Brady	New		15,000	15,000
Minor drainage improvement program	DRAINAGE				
CAR PARK DEVELOPMENT	Britannia Reserve Main Drain Renewal stage 1&2	Renewal		80,000	80,000
CAR PARK DEVELOPMENT Car Parking Upgrade-Melrose St angled parking Renewal 55,000 55,000 Car Parking Upgrade-Strathcona St angled parking Renewal 20,000 20,000 Car Parking Upgrade-Albert St angled parking Stage 3 Renewal 55,000 55,000 Depot - Car park lighting Renewal 55,000 55,000 Depot - Car park lighting Renewal 60,000 60,000 PARKS AND RESERVES Banks Reserve Master Plan Implementation - Stage 1 Upgrade 130,000 130,000 Greening Plan-Pansy Street carpark New 25,000 25,000 Greening Plan-Pansy Street carpark New 30,000 30,000 Greening Plan-Pansy Street Arts Precinct New 30,000 30,000 Greening Plan-Howest End Arts Precinct New 15,000 15,000 Greening Plan-Horham Street New 10,000 10,000 Greening Plan-Hawthorn Street New 10,000 10,000 Greening Plan-Hawthorn Street New 5,000 5,000 Greening Plan-Little Walcott Street New 5,000 5,000 RETICULATION Britannia Reserve - renew groundwater bore (south) No,40 Renewal 45,000 45,000 Kyilla Park - replace irrigation cubicle Renewal 15,000 15,000 STREET FURNITURE Bus Shelter-William St Renewal 20,000 20,000 Bus Shelter-William St Renewal 15,000 15,000	Minor drainage improvement program	Upgrade		50,000	50,000
Car Parking Upgrade-Melrose St angled parking Renewal 55,000 55,000 Car Parking Upgrade-Strathcona St angled parking Renewal 20,000 20,000 Car Parking Upgrade-Albert St angled parking Stage 3 Renewal 55,000 55,000 Depot - Car park lighting Renewal 60,000 60,000 PARKS AND RESERVES Banks Reserve Master Plan Implementation - Stage 1 Upgrade 130,000 130,000 Greening Plan-Pansy Street carpark New 25,000 25,000 Greening Plan-Pansy Street carpark New 5,000 5,000 Greening Plan-Pansy Street New 30,000 30,000 Greening Plan-West End Arts Precinct New 15,000 15,000 Greening Plan-Norham Street New 15,000 15,000 Greening Plan-Havithorn Street New 10,000 10,000 Greening Plan-Little Walcott Street New 5,000 5,000 RETICULATION Britannia Reserve - renew groundwater bore (south) No,40 Renewal 45,000 45,000 Kyilla Park -	Gully Soak-well program	Upgrade		60,000	60,000
Car Parking Upgrade-Strathcona St angled parking Renewal 20,000 20,000 Car Parking Upgrade-Albert St angled parking Stage 3 Renewal 55,000 55,000 Depot - Car park lighting Renewal 60,000 60,000 PARKS AND RESERVES Banks Reserve Master Plan Implementation - Stage 1 Upgrade 130,000 130,000 Greening Plan-Pansy Street carpark New 25,000 25,000 Greening Plan-Pansy Street New 5,000 5,000 Greening Plan-West End Arts Precinct New 30,000 30,000 Greening Plan-Wortham Street New 15,000 15,000 Greening Plan-Highlands Road New 10,000 10,000 Greening Plan-Little Walcott Street New 10,000 10,000 Greening Plan-Little Walcott Street New 5,000 5,000 RETICULATION Britannia Reserve - renew groundwater bore (south) No,40 Renewal 45,000 45,000 Kyilla Park - replace irrigation cubicle Renewal 15,000 20,000 STREET FURNITURE <td>CAR PARK DEVELOPMENT</td> <td></td> <td></td> <td></td> <td></td>	CAR PARK DEVELOPMENT				
Car Parking Upgrade-Albert St angled parking Stage 3 Renewal 55,000 55,000 Depot - Car park lighting Renewal 60,000 60,000 PARKS AND RESERVES Banks Reserve Master Plan Implementation - Stage 1 Upgrade 130,000 130,000 Greening Plan-Pansy Street carpark New 25,000 25,000 Greening Plan-Pansy Street New 30,000 30,000 Greening Plan-West End Arts Precinct New 30,000 30,000 Greening Plan-Hortham Street New 15,000 15,000 Greening Plan-Haythorn Street New 10,000 10,000 Greening Plan-Haythorn Street New 10,000 10,000 Greening Plan-Little Walcott Street New 5,000 5,000 RETICULATION Britannia Reserve - renew groundwater bore (south) No,40 Renewal 45,000 45,000 Kyllia Park - replace irrigation cubicle Renewal 20,000 20,000 STREET FURNITURE Bus Shelter-William St Renewal 15,000 15	Car Parking Upgrade-Melrose St angled parking	Renewal		55,000	55,000
Depot - Car park lighting Renewal Renewal 60,000 60,000	Car Parking Upgrade-Strathcona St angled parking	Renewal		20,000	20,000
PARKS AND RESERVES Banks Reserve Master Plan Implementation - Stage 1 Upgrade 130,000 130,000 Greening Plan-Pansy Street carpark New 25,000 25,000 Greening Plan-Pansy Street New 5,000 5,000 Greening Plan-West End Arts Precinct New 30,000 30,000 Greening Plan-Norham Street New 15,000 15,000 Greening Plan-Highlands Road New 10,000 10,000 Greening Plan-Hawthorn Street New 10,000 10,000 Greening Plan-Little Walcott Street New 5,000 5,000 RETICULATION Britannia Reserve - renew groundwater bore (south) No,40 Renewal 45,000 45,000 Kyilla Park - replace irrigation cubicle Renewal 15,000 15,000 STREET FURNITURE Bus Shelter Replacement Renewal 20,000 20,000 Bus Shelter-William St Renewal 15,000 15,000	Car Parking Upgrade-Albert St angled parking Stage 3	Renewal		55,000	55,000
Banks Reserve Master Plan Implementation - Stage 1 Upgrade 130,000 130,000 25,000 25,000 25,000 25,000 25,000 25,000 25,000 25,000 25,000 5,000 5,000 5,000 5,000 5,000 30,000	Depot - Car park lighting Renewal	Renewal		60,000	60,000
Greening Plan-Pansy Street carpark New 25,000 25,000 Greening Plan-Pansy Street New 5,000 5,000 Greening Plan-West End Arts Precinct New 30,000 30,000 Greening Plan-Norham Street New 15,000 15,000 Greening Plan-Highlands Road New 10,000 10,000 Greening Plan-Little Walcott Street New 10,000 10,000 Greening Plan-Little Walcott Street New 5,000 5,000 RETICULATION Britannia Reserve - renew groundwater bore (south) No,40 Renewal 45,000 45,000 Kyilla Park - replace irrigation cubicle Renewal 15,000 15,000 STREET FURNITURE Bus Shelter Replacement Renewal 20,000 20,000 Bus Shelter-William St Renewal 15,000 15,000	PARKS AND RESERVES				
Greening Plan-Pansy Street New 5,000 5,000 Greening Plan-West End Arts Precinct New 30,000 30,000 Greening Plan-Norham Street New 15,000 15,000 Greening Plan-Highlands Road New 10,000 10,000 Greening Plan-Little Walcott Street New 10,000 10,000 Greening Plan-Little Walcott Street New 5,000 5,000 RETICULATION Britannia Reserve - renew groundwater bore (south) No,40 Renewal 45,000 45,000 Kyilla Park - replace irrigation cubicle Renewal 15,000 15,000 STREET FURNITURE Bus Shelter Replacement Renewal 20,000 20,000 Bus Shelter-William St Renewal 15,000 15,000	Banks Reserve Master Plan Implementation - Stage 1	Upgrade	130,000		130,000
Greening Plan-West End Arts Precinct New 30,000 30,000 Greening Plan-Norham Street New 15,000 15,000 Greening Plan-Highlands Road New 10,000 10,000 Greening Plan-Hawthorn Street New 10,000 10,000 Greening Plan-Little Walcott Street New 5,000 5,000 RETICULATION Britannia Reserve - renew groundwater bore (south) No,40 Renewal 45,000 45,000 Kyilla Park - replace irrigation cubicle Renewal 15,000 15,000 STREET FURNITURE Bus Shelter Replacement Renewal 20,000 20,000 Bus Shelter-William St Renewal 15,000 15,000	Greening Plan-Pansy Street carpark	New		25,000	25,000
Greening Plan-Norham Street New 15,000 15,000 Greening Plan-Highlands Road New 10,000 10,000 Greening Plan-Hawthorn Street New 10,000 10,000 Greening Plan-Little Walcott Street New 5,000 5,000 RETICULATION Britannia Reserve - renew groundwater bore (south) No,40 Renewal 45,000 45,000 Kyilla Park - replace irrigation cubicle Renewal 15,000 15,000 STREET FURNITURE Bus Shelter Replacement Renewal 20,000 20,000 Bus Shelter-William St Renewal 15,000 15,000	Greening Plan-Pansy Street	New		5,000	5,000
Greening Plan-Highlands Road New 10,000 10,000 Greening Plan-Hawthorn Street New 10,000 10,000 Greening Plan-Little Walcott Street New 5,000 5,000 RETICULATION Britannia Reserve - renew groundwater bore (south) No,40 Renewal 45,000 45,000 Kyilla Park - replace irrigation cubicle Renewal 15,000 15,000 STREET FURNITURE Bus Shelter Replacement Renewal 20,000 20,000 Bus Shelter-William St Renewal 15,000 15,000	Greening Plan-West End Arts Precinct	New		30,000	30,000
Greening Plan-Hawthorn Street New 10,000 10,000 Greening Plan-Little Walcott Street New 5,000 5,000 RETICULATION Britannia Reserve - renew groundwater bore (south) No,40 Renewal 45,000 45,000 Kyilla Park - replace irrigation cubicle Renewal 15,000 15,000 STREET FURNITURE Bus Shelter Replacement Renewal 20,000 20,000 Bus Shelter-William St Renewal 15,000 15,000	Greening Plan-Norham Street	New		15,000	15,000
Greening Plan-Little Walcott Street New 5,000 5,000 RETICULATION Britannia Reserve - renew groundwater bore (south) No,40 Renewal 45,000 45,000 Kyilla Park - replace irrigation cubicle Renewal 15,000 15,000 STREET FURNITURE Bus Shelter Replacement Renewal 20,000 20,000 Bus Shelter-William St Renewal 15,000 15,000	Greening Plan-Highlands Road	New		10,000	10,000
RETICULATION Britannia Reserve - renew groundwater bore (south) No,40 Renewal 45,000 45,000 Kyilla Park - replace irrigation cubicle Renewal 15,000 15,000 STREET FURNITURE Bus Shelter Replacement Renewal 20,000 20,000 Bus Shelter-William St Renewal 15,000 15,000	Greening Plan-Hawthorn Street	New			10,000
Britannia Reserve - renew groundwater bore (south) No,40 Renewal 45,000 45,000 Kyilla Park - replace irrigation cubicle Renewal 15,000 15,000 STREET FURNITURE Bus Shelter Replacement Renewal 20,000 20,000 Bus Shelter-William St Renewal 15,000 15,000	Greening Plan-Little Walcott Street	New		5,000	5,000
Kyilla Park - replace irrigation cubicle Renewal 15,000 15,000 STREET FURNITURE Bus Shelter Replacement Renewal 20,000 20,000 Bus Shelter-William St Renewal 15,000 15,000	RETICULATION				
STREET FURNITURE Renewal 20,000 20,000 Bus Shelter-William St Renewal 15,000 15,000	Britannia Reserve - renew groundwater bore (south) No,40	Renewal		45,000	45,000
Bus Shelter Replacement Renewal 20,000 20,000 Bus Shelter-William St Renewal 15,000 15,000	Kyilla Park - replace irrigation cubicle	Renewal		15,000	15,000
Bus Shelter-William St Renewal 15,000 15,000	STREET FURNITURE				
	Bus Shelter Replacement	Renewal		20,000	20,000
FOR INFRASTRUCTURE ASSETS 320.954 3.878.890 4.199.84	Bus Shelter-William St	Renewal		15,000	15,000
	FOR INFRASTRUCTURE ASSETS		320,954	3,878,890	4,199,844

		Carry Forward 2020/21	New Capital 2020/21	Total Budget 2020/21
PLANT & EQUIPMENT ASSETS				
LIGHT FLEET VEHICLE REPLACEMENT PROGRAMME				
Light Fleet - Annual Changeover*	Renewal	-	190,000	190,000
MAJOR PLANT REPLACEMENT PROGRAMME				
Single Axle Tipper Truck	Renewal	145,000		145,000
MISCELLANEOUS Parking Sensors Pilot Project	New	11,810		11,810
raining sensors rilot rioject	MeM	11,010		11,010
TOTAL EXPENDITURE				
FOR PLANT & EQUIPMENT ASSETS		156,810	190,000	346,810
FURNITURE & EQUIPMENT ASSETS				
INFORMATION TECHNOLOGY				
Enterprise Applications upgrade	Upgrade		290,000	290,000
Building Management System software-Admin	New		120,000	120,000
MARKETING & COMMUNICATIONS				
COVID-19 Artwork relief project	New	525,600		525,600
DEPARTMENT OF SPORTS AND RECREATION				
Beatty Park Leisure Centre - Non Fixed Assets Renewal	Renewal		71,500	71,500
MISCALLENEOUS				
Miscellaneous Assets Renewal	Renewal		30,000	30,000
TOTAL EXPENDITURE				
FOR FURNITURE & EQUIPMENT ASSETS		525,600	511,500	1,037,100
TOTAL CAPITAL EXPENDITURE		1,335,364	9,214,688	10,550,052

	Carry Forward 2020/21	New Capital 2020/21	Total Budget 2020/21
SUMMARY BY ASSET CLASS	Carry Forward	New Capital	Total Budget
Land and Building Assets	332,000	4,634,298	4,966,298
Infrastructure Assets	320,954	3,878,890	4,199,844
Plant and Equipment Assets	156,810	190,000	346,810
Furniture and Equipment Assets	525,600	511,500	1,037,100
	1,335,364	9,214,688	10,550,052
FUNDING SOURCE	Carry Forward	New Capital	Total Budget
Municipal	474,195	4,839,724	5,313,919
Reserve	525,600	2,840,250	3,365,850
Grants	238,800	1,538,483	1,777,283
Contribution	3,000	90,000	93,000
	1,241,595	9,308,457	10,550,052
EXPENDITURE TYPE	Carry Forward	New Capital	Total Budget
Upgrade	130,000	1,284,548	1,414,548
Renewal	595,154	7,072,390	7,667,544
New	610,210	857,750	1,467,960
	1,335,364	9,214,688	10,550,052
ASSET CLASS / EXPENDITURE TYPE	Upgrade	Renewal	New
Land and Building Assets	121,548	4,572,000	272,750
Infrastructure Assets	1,003,000	2,659,044	537,800
Plant and Equipment Assets	-	335,000	11,810
Furniture and Equipment Assets	290,000	101,500	645,600
	1,414,548	7,667,544	1,467,960

CITY OF VINCENT INCOME AND EXPENDITURE BY DIRECTORATE FOR THE YEAR ENDED 30 JUNE 2021



Directorate Chief Executive Office				
Service Area	Draft budget 2020/2021	Actuals 2019/2020	Revised Budget 2019/2020	Adopted Budget 2019/2020
CEO Section	504,005	622,876	591,183	644,528
Chief Executive Officer	0	58,653	1	8
Chief Executive Officer Expenditure	625,139	850,737	904,992	1,099,667
Chief Executive Officer Indirect Costs	(625,139)	(792,084)	(904,991)	(1,099,659)
Members Of Council	504,005	564,223	591,182	644,520
Members Of Council Revenue	0	0	0	0
Members Of Council Expenditure	459,245	519,942	538,680	592,358
Members Of Council Indirect Costs	44,760	44,281	52,502	52,162
Human Resources	0	67,087	0	0
Human Resources	0	67,087	0	0
Human Resources Revenue	(35,000)	(38,511)	(40,000)	(40,000)
Human Resources Expenditure	1,011,655	924,663	947,119	1,221,779
Human Resources Indirect Costs	(976,655)	(819,065)	(907,119)	(1,181,779)
Information System	0	300,871	0	0
Information Technology	0	300,871	0	0
Information Technology Expenditure	1,933,153	1,911,141	2,076,241	1,927,532
Information Technology Indirect Costs	(1,933,153)	(1,610,270)	(2,074,882)	(1,927,532)
Information Technology Revenue	0	0	(1,359)	0
Record Management	0	42,068	0	0
Records Management	0	42,068	0	0
Records Management Expenditure	369,557	404,488	430,825	332,999
Records Management Indirect Costs	(369,557)	(361,647)	(429,825)	(331,999)
Records Management Revenue	0	(773)	(1,000)	(1,000)
Sustainability	0	239,790	286,805	289,471
Sustainability and Environment	0	180,018	214,650	217,796
Sustainability and Environment Indirect Cost	0	59,772	72,155	71,675
Sustainability and Environment Indirect Cost	0	59,772	72,155	71,675
Corporate Strategy and Governance	1,316,255	1,019,563	1,125,977	1,381,348
Other Governance	1,316,255	1,019,563	1,125,977	1,381,348
Corporate Strategy and Governance Revenue	0	(25)	0	0
Corporate Strategy and Governance Expenditure	932,497	688,586	729,692	987,426
Corporate Strategy and Governance Indirect Costs	383,758	331,002	396,285	393,922
Grand Total	1,820,260	2,292,255	2,003,965	2,315,347

CITY OF VINCENT INCOME AND EXPENDITURE BY DIRECTORATE FOR THE YEAR ENDED 30 JUNE 2021



Directorate	Community and Business Services			
Service Area	Draft Budget 2020/2021	Actuals 2019/2020	Revised Budget 2019/2020	Adopted Budget 2019/2020
Beatty Park Leisure Centre	2,812,875	1,969,257	2,605,014	1,588,674
Beatty Park Leisure Centre Administration	0	18,597	0	0
Beatty Park Leisure Centre Administration Ind Reve	1,321,350	2,074,904	2,062,321	2,662,200
Beatty Park Leisure Centre Administration Exp	881,896	1,041,886	1,290,160	1,440,199
Beatty Park Leisure Centre Administration Ind Cost	(881,896)	(984,375)	(1,290,160)	(1,440,199)
Beatty Park Leisure Centre Building	0	104,539	0	0
Beatty Park Leisure Centre Building Revenue	(166,966)	(123,492)	(143,536)	(162,907)
Beatty Park Leisure Centre Occupancy Costs	2,469,907	2,487,600	2,622,237	2,647,070
Beatty Park Leisure Centre Indirect Costs	(2,302,941)	(2,259,569)	(2,478,701)	(2,484,163)
Aqua Fitness	16,683	(52,494)	(30,181)	(44,359)
Aqua Fitness Revenue	(12,000)	(24,162)	(23,706)	(33,000)
Aqua Fitness Indirect Revenue	(105,179)	(164,955)	(163,954)	(211,647)
Aqua Fitness Expenditure	33,545	30,844	30,250	69,423
Aqua Fitness Indirect Costs	100,317	105,779	127,229	130,865
Café	0	122,432	144,007	140,425
Cafe Revenue	0	(532,199)	(531,197)	(724,000)
Cafe Indirect Revenue	0	(3,527)	(3,506)	(4,524)
Cafe Expenditure	0	560,518	567,796	752,170
Cafe Indirect Costs	0	97,640	110,914	116,779
Creche	212,498	226,279	246,164	293,265
Creche Revenue	(5,000)	(20,378)	(20,357)	(24,500)
Creche Indirect Revenue	(20,481)	(31,954)	(31,759)	(40,999)
Creche Expenditure	148,375	182,692	188,392	245,518
Creche Indirect Costs	89,604	95,919	109,888	113,246
Health and Fitness	208,425	(125,843)	(11,533)	(283,448)
Health and Fitness Revenue	(45,600)	(131,847)	(130,160)	(170,500)
Health and Fitness Indirect Revenue	(731,234)	(1,147,629)	(1,140,669)	(1,472,463)
Health and Fitness Expenditure	474,825	619,773	635,615	699,683
Health and Fitness Indirect Costs	510,434	533,860	623,681	659,832
Retail	(22,571)	(79,346)	5,348	(72,178)
Retail Revenue	(260,000)	(430,891)	(425,000)	(535,000)
Retail Indirect Revenue	(530)	(622)	(618)	(797)
Retail Expenditure	165,037	275,201	339,774	366,942
Retail Indirect Costs	72,922	76,966	91,192	96,677
Swim School	290,197	(216,887)	(140,992)	(421,610)
Swim School Revenue	(176,500)	(1,197,031)	(1,182,804)	(1,575,000)
Swim School Indirect Revenue	(2,511)	(3,527)	(3,506)	(4,524)
Swim School Expenditure	293,042	792,386	825,924	929,584
Swim School Indirect Costs	176,166	191,285	219,394	228,330
Swimming Pool Areas	1,973,951	1,945,777		
Swimming Pool Areas Revenue	(1,071,600)	(1,451,590)	(1,405,849)	(1,784,100)
Swimming Pool Areas Indirect Revenue	(213,134)	(333,022)	(331,006)	(427,287)
Swimming Pool Areas Expenditure	770,708	1,229,772	1,182,878	1,316,749
Swimming Pool Areas Indirect Costs	2,487,977	2,500,617	2,892,604	
Community Partnerships	1,504,186	943,473		
Recreation and Facilities	1,069,114	271,120	362,245	496,654
Recreation, Arts and Culture Revenue	0	(- 1 /	(3,000)	(3,000)
Recreation, Arts and Culture Expenditure	651,583	159,275		
Recreation, Arts and Culture Indirect Costs	417,531	113,504	122,208	244,785

CITY OF VINCENT INCOME AND EXPENDITURE BY DIRECTORATE FOR THE YEAR ENDED 30 JUNE 2021



Directorate	Community and Business Services			
Service Area	Draft Budget	Actuals	Revised	Adopted
Service Area	2020/2021	2019/2020	Budget 2019/2020	Budget 2019/2020
Senior, Disability and Youth Services	435,072	672,353		
Senior, Disability and Youth Services Revenue	(15,500)	(28,327)	(12,000)	(12,000)
Senior, Disability and Youth Services Expenditure	20,000	445,836	499,355	438,200
Senior, Disability and Youth Serv Indirect Costs	430,572	254,844	278,432	545,964
Marketing and Communications	1,468,375	1,678,978	1,721,419	1,723,787
Marketing and Communications	1,468,375	1,678,978	1,721,419	1,723,787
Marketing and Communications Revenue	(8,000)	0	0	C
Marketing and Communications Expenditure	1,108,394	1,320,309	1,299,105	1,304,253
Art and Culture Indirect Costs	0	(1,980)	0	C
Customer Services	6,914	40,700	0	O
Customer Services Centre Revenue	0	0	0	C
Customer Services Centre Expenditure	581,434	492,296	601,885	645,834
Customer Services Centre Indirect Costs	(574,520)	(451,596)	(601,885)	(645,834)
Finance Services	0	78,857	0	C
Finance Services	0	,	0	0
Finance Services Expenditure	1,057,730	904,730	1,116,439	873,291
Finance Services Indirect Costs	(1,056,930)	(824,550)	(1,114,939)	(873,041)
Finance Services Revenue	(800)		(1,500)	(250)
Library & Local History Services	992,844			
Community Partnerships Management Administration	(983,467)			
Community Partnerships Management Administration	0	,		
Community Partnerships Mgmt Admin Indirect Costs	(983,467)		. , ,	
Library Services	1,625,615			
Library Services Expenditure	1,083,503			
Library Services Indirect Costs	554,612		,	
Library Occupancy Costs	208,014	-		-
Library Occupancy Costs	254,264			
Library Indirect Costs	(46,250)		,	, , ,
Loftus Community Centre Revenue	(51,000)	,	, . ,	
Loftus Community Centre Revenue	(51,000)	, , ,	, , ,	
Loftus Community Centre Expenditure	149,758			
Loftus Community Centre Expenditure	149,758	,	,	
Loftus Community Centre Indirect Costs	43,924		-	
Loftus Community Centre Indirect Costs	43,924		-,	
Rates Services Rates Services		(35,572,031)		
Rates Services Rates Services Expenditure		(35,572,031) 642,748		,
Rates Services Experioritie Rates Services Indirect Costs	668,183 149,175			,
Rates Services Revenue	,	(36,347,532)	,	
TPC, MRC, Insurance and General Purpose Revenue		(1,992,031)		
General Purpose				
General Purpose Revenue	(1,023,205)	(1,865,751) (1,865,751)		
Insurance Claim	(60,000)			
Insurance Claim Expenditure	5,000			
Insurance Claim Recoup	(65,000)	,	,	,
Insurance Premium	(00,000)			
Insurance Premium Expenditure	510,179			
Insurance Premium Recovery	(510,179)		,	
Mindarie Regional Council	(90,629)	,		, , ,
Mindarie Regional Council Expenditure	32,000			
		,_,	,	,

CITY OF VINCENT INCOME AND EXPENDITURE BY DIRECTORATE FOR THE YEAR ENDED 30 JUNE 2021



Directorate	Community and Business Services				
Service Area	Draft Budget 2020/2021	Actuals 2019/2020	Budget	Adopted Budget 2019/2020	
Director Community and Business Services	0	23,290	0	0	
Director Community and Business Services	0	23,290	0	0	
Director Community and Business Services	344,145	259,028	267,657	303,483	
Director Community and Business Ser Indirect Costs	(344,145)	(235,738)	(267,657)	(303,483)	
Grand Total	(30,011,283)	(30,794,405)	(29,248,915)	(29,692,409)	

CITY OF VINCENT INCOME AND EXPENDITURE BY DIRECTORATE FOR THE YEAR ENDED 30 JUNE 2021



Directorate	Strategy and Development			
Service Area	Draft Budget 2020/2021	Actuals 2019/2020	Revised Budget 2019/2020	Adopted Budget 2019/2020
Building Services	325,965	158,434	185,858	238,726
Building Control	325,965	158,434	185,858	238,726
Building Control Revenue	(196,050)	(369,297)	(355,850)	(356,300)
Building Control Expenditure	337,757	355,162	341,441	396,000
Building Control Indirect Costs	184,258	172,569	200,267	199,026
Compliance Services	751,062	671,585	738,332	804,375
Compliance Services	751,062	671,585	738,332	804,375
Compliance Services Revenue	(24,500)	(44,342)	(49,800)	(19,800)
Compliance Services Expenditure	519,900	483,842	519,384	557,159
Compliance Services Indirect Costs	255,662	232,085	268,748	267,016
Health Services	1,453,690	1,111,329	1,288,920	1,309,928
Health Administration and Inspection	1,388,763	1,060,852	1,212,542	1,236,908
Health Administration and Inspection Revenue	(232,020)	(343,006)	(344,605)	(359,520)
Health Administration and Inspection Expenditure	1,073,491	932,810	1,011,857	1,054,766
Health Administration and Inspection Indirect Cost	547,292	471,048	545,290	541,662
Food Control	12,000	8,815	12,000	15,000
Food Control Revenue	(500)	0	(500)	(500)
Food Control Expenditure	12,500	8,815	12,500	15,500
Health Clinics	52,927	41,662	64,378	58,020
Health Clinics Revenue	(28,997)	(39,708)	(19,260)	(19,260)
Health Clinics Expenditure	80,107	79,734	81,887	75,529
Health Clinics Indirect Costs	1,817	1,636	1,751	1,751
Policy and Place Services	2,502,291	1,984,604	2,751,846	2,328,043
Policy and Place Services	2,502,291	1,984,604	2,751,846	2,328,043
Policy and Place Services Revenue	(1,800)	(7,982)	(1,800)	(1,800)
Policy and Place Serv Expenditure	1,831,841	1,420,692	2,087,034	1,777,878
Policy and Place Services Indirect Cost	672,250	571,894	666,612	551,965
Statutory Planning Services	1,554,198	1,095,218	1,261,607	1,082,047
Statutory Planning Services	1,554,198	1,095,218	1,261,607	1,082,047
Statutory Planning Services Revenue	(290,987)	(719,890)	(676,261)	(919,551)
Statutory Planning Services Expenditure	1,293,704	1,317,150	1,348,782	1,416,329
Statutory Planning Services Indirect Costs	551,481	497,958	589,086	585,269
Director Strategy and Development Services	0	28,295	0	0
Director Development Services	0	28,295	0	0
Director Strategy and Development Services	319,543	321,552	329,314	329,631
Director Strategy and Development Ser Indirect Co	(319,543)	(293,257)	(329,314)	(329,631)
Grand Total	6,587,206	5,049,465	6,226,563	5,763,119

CITY OF VINCENT INCOME AND EXPENDITURE BY DIRECTORATE FOR THE YEAR ENDED 30 JUNE 2021



Directorate	Infrastructure and Environment			
Service Area	Draft Budget 2020/2021	Actuals 2019/2020	Revised Budget 2019/2020	Adopted Budget 2019/2020
Community Connections	418,420	172,309	239,306	405,616
Community Connections	418,420	172,309	239,306	405,616
Community Connections Expenditure	199,438			134,372
Community Connections Indirect Costs	268,982	91,535		271,244
Community Connections Revenue	(50,000)	, , ,		
Engineering Design Services	2,024,671			2,500,281
Engineering Design Services	994,166			
Engineering Design Services Revenue	(7,000)	. , , ,	,	,
Engineering Design Services Expenditure	706,170			
Engineering Design Services Indirect Costs	294,996	,		
Bike Station	20,000		*	
Bike Station Expenditure	20,000	,		5,000
Bus Shelter	33,005			
Bus Shelter Revenue	(64,000)	. , ,	. , ,	, , ,
Bus Shelter Expenditure	97,005	,	,	118,864
Crossovers	14,500		15,000	,
Crossovers Revenue	(500)	, ,		0
Crossovers Expenditure	15,000		15,000	
Parking and Street Name Signs	90,000	,		
Parking and Street Name Signs Expenditure	90,000	,	,	86,000
Parklets	3,500	•		
Parklets Expenditure	3,500		,	3,500
Roads Linemarking	68,000	,	,	
Roads Linemarking Expenditure	68,000		,	65,000
Street Lighting	731,500	-	*	-
Street Lighting Revenue	(24,500)	, , ,	, , ,	
Street Lighting Expenditure	756,000			765,000
Tree Lighting Leederville	70,000	-	-	-
Tree Lighting Leederville Expenditure	70,000	,		70,000
Environmental Services	215,348		346,412	
Environmental Services	215,348	-	346,412	
Environmental Services Revenue	(7,000)	, , ,		, , ,
Environmental Services Expenditure	177,610			331,689
Environmental Services Indirect Costs	44,738		,	
Parks Services	11,219,229	, ,		11,129,013 43,069
Child Care Centres and Play Groups	47,788 (9,474)			,
Child Care Centres and Play Groups Revenue Child Care Centres and Play Groups Expenditure	55,009	. , ,	,	
Child Care Centres and Play Groups Indirect Costs	2,253			2,171
Civic Centre Building	2,255	,	,	2,171
Civic Centre Building Expenditure	1,062,941		1,297,790	1,159,985
Civic Centre Building Indirect Costs	(1,062,941)			
Community and Welfare Centres	191,620			
Community and Welfare Centres Community and Welfare Centres Revenue	(31,145)			
Community and Welfare Centres Revenue Community and Welfare Centres Expenditure	215,677			
Community and Welfare Centres Experiatione Community and Welfare Centres Indirect Costs	7,088			
Department of Sports and Recreation Building	14,612			
Department of Sports and Recreation Building Rev	(965,500)	, ,	, ,	, ,
Department of Sports and Recreation Building Exper	, , ,			
Department of Sports and Recreation Building Ind	11,857	,	,	

CITY OF VINCENT INCOME AND EXPENDITURE BY DIRECTORATE FOR THE YEAR ENDED 30 JUNE 2021



ectorate	Infrastructure and Environment				
rvice Area	Draft Budget 2020/2021	Actuals 2019/2020	Revised Budget 2019/2020	Adopted Budget 2019/2020	
Leederville Oval	436,395	395,992	385,155	364,897	
Leederville Oval Revenue	(149,342)	, , ,	(206,355)	(242,274)	
Leederville Oval Expenditure	573,397	513,045	579,638	595,299	
Leederville Oval Indirect Costs	12,340		,	11,872	
Loftus Centre	533,062	618,808	571,312	327,919	
Loftus Centre Revenue	(553,288)	(482,462)	(559,914)	(660,984)	
Loftus Centre Expenditure	1,063,800	1,080,968	1,109,541	967,218	
Loftus Centre Indirect Costs	22,550	20,302		21,685	
nib Stadium	(10,061)	(11,547)	(9,970)	(9,930)	
nib Stadium Revenue	(27,847)	(27,847)	(27,765)	(27,765)	
nib Stadium Expenditure	17,786	16,300	17,795	17,835	
Parks and Reserves	2,742,767	2,669,038	2,743,510	2,899,401	
Parks and Reserves Revenue	0	(48,623)	(50,950)	(50,950)	
Parks and Reserves Expenditure	2,742,431	2,717,358	2,794,136	2,950,027	
Parks and Reserves Indirect Costs	336	303	324	324	
Parks and Reserves Administration	1,230,277	1,411,120	1,170,930	1,077,673	
Parks and Reserves Administration Revenue	(3,200)	(3,578)	(3,450)	(3,200)	
Parks and Reserves Administration Expenditure	1,273,206	1,235,249	1,166,646	1,124,021	
Parks and Reserves Administration Indirect Costs	(39,729)				
Parks Other	1,476,300	,	,	2,249,465	
Parks Other Revenue	(2,000)	(471)	(2,000)	(2,000)	
Parks Other Expenditure	1,478,300	. ,		2,251,465	
Pre Schools and Kindergartens	12,389	, ,	, ,	8,738	
Pre Schools and Kindergartens Revenue	(42,528)	.,	-,	(47,433)	
Pre Schools and Kindergartens Expenditure	53,302	. , ,	,	54,580	
Pre Schools and Kindergartens Indirect Costs	1,615		,	1,591	
Property Management Administration	458,558			506,630	
Property Management Administration Revenue	(2,000)			(2,000)	
Property Management Administration Expenditure	311,490	. , ,	. , ,	312,188	
Property Management Administration Indirect Costs	149,068	,	,	196,442	
Public Halls	470,232	,	,	191,832	
Public Halls Revenue	(12,659)			(164,319)	
Public Halls Expenditure	476,852	. , ,	. , ,	350,409	
Public Halls Indirect Costs	6,039	,	,	5,742	
Reserves Pavilions and Facilities	677,198	,	,	613.682	
Reserves Pavilions and Facilities Revenue	(5,915)		,	(77,631)	
Reserves Pavilions and Facilities Revenue Reserves Pavilions and Facilities Expenditure	677,112	, , ,		683,921	
Reserves Pavilions and Facilities Indirect Costs	6.001	5.950	,	7,392	
Road Reserves	328,005	,	,	428,190	
Road Reserves Road Reserves Expenditure	328,005			428,190	
·	,		,	,	
Sporting Clubs Buildings	822,427			663,651	
Sporting Clubs Buildings Revenue	(128,493)			(132,988)	
Sporting Clubs Buildings Expenditure	922,165	,	,	768,704	
Sporting Clubs Buildings Indirect Costs	28,755	,		27,935	
Sporting Grounds	1,787,660			1,728,986	
Sporting Grounds Revenue	(1,134)	, ,	,	(57,000)	
Sporting Grounds Expenditure	1,788,794	1,826,594	1,711,237	1,785,986	

CITY OF VINCENT INCOME AND EXPENDITURE BY DIRECTORATE FOR THE YEAR ENDED 30 JUNE 2021



Directorate				
Service Area	Draft Budget 2020/2021	Actuals 2019/2020	Revised Budget 2019/2020	Adopted Budget 2019/2020
Ranger Services	1,301,135	(624,529)	(154,488)	(1,955,995
Abandoned Vehicles	361,681	363,654	401,577	400,21
Abandoned Vehicles Expenditure	6,000	3,965	9,000	9,000
Abandoned Vehicles Indirect Costs	365,181	365,509	399,077	404,71
Abandoned Vehicles Revenue	(9,500)	(5,820)	(6,500)	(13,500
Animal Control	183,195	194,448	213,347	227,27
Animal Control Expenditure	14,500	20,323	12,300	12,30
Animal Control Indirect Costs	260,845	274,204	285,054	289,07
Animal Control Revenue	(92,150)	(100,079)	(84,007)	(74,100
Car Park Control	(665,046)	(1,395,160)	(1,466,486)	(2,068,981
Car Park Control Expenditure	765,770	867,886	907,330	822,59
Car Park Control Revenue	(1,430,816)	(2,263,046)	(2,373,816)	(2,891,579
Dog Pound	1,500	4,661	1,300	1,30
Dog Pound Expenditure	1,500	4,661	1,300	1,30
Fire Prevention	31,193	29,303	35,118	33,12
Fire Prevention Expenditure	100	0	0	
Fire Prevention Indirect Costs	32,593	31,985	35,618	36,12
Fire Prevention Revenue	(1,500)	(2,682)	(500)	(3,000
Inspectorial Control	1,912,761	1,379,641	1,923,384	1,012,24
Inspectorial Control Expenditure	843,423	974,163	1,064,287	1,067,19
Inspectorial Control Indirect Costs	2,347,588	2,272,470	2,536,997	2,572,79
Inspectorial Control Revenue	(1,278,250)	(1,866,992)	(1,677,900)	(2,627,750
Kerbside Parking Control	(788,149)	(1,685,631)	(1,641,967)	(1,974,837
Kerbside Parking Control Expenditure	474,829	460,983	549,011	550,76
Kerbside Parking Control Revenue	(1,262,978)	(2,146,614)	(2,190,978)	(2,525,598
Local Laws (Law and Order)	264,000	, , , ,	,	,
Local Laws (Law and Order) Indirect Costs	417,350	423,476	456,089	
Local Laws (Law and Order) Revenue	(153,350)		(76,850)	
Ranger Services Administration	0	. , ,	. , ,	
Ranger Services Administration Expenditure	2,290,735	2,498,574	2,502,430	2,490,00
Ranger Services Administration Indirect Costs	(2,287,735)			, ,
Ranger Services Administration Revenue	(3,000)	. , , ,	. , , ,	
Waste Management Services	6,220,553	. , ,	5,785,410	, ,
Other Waste Services	562,827			
Other Waste Services Revenue	(10,065)			
Other Waste Services Expenditure	572,892	. , ,		
Processable Waste Collection	4,606,001		,	,
Processable Waste Collection Revenue	(374,954)			
Processable Waste Collection Expenditure	4.995.234	. , ,	,	, ,
Processable Waste Collection Indirect Costs	(14,279)	' '	, ,	, ,
Recycling	1,051,725	,	,	
Recycling Expenditure	1,051,725			-

CITY OF VINCENT INCOME AND EXPENDITURE BY DIRECTORATE FOR THE YEAR ENDED 30 JUNE 2021



Directorate	Infrastructure and Environment			
Service Area	Draft Budget 2020/2021	Actuals 2019/2020	Revised Budget 2019/2020	Adopted Budget 2019/2020
Works & Operations Services	7,515,582	6,441,196	7,263,747	6,657,944
Works Depot	0	16,130	0	0
Works Depot Revenue	(1,259)	(1,162)	(1,259)	0
Works Depot Expenditure	196,313	205,508	200,484	199,508
Works Depot Indirect Costs	(195,054)	(188,216)	(199,225)	(199,508)
Depot Occupancy	0	13,989	0	0
Depot Occupancy Costs	341,052	414,108	408,702	368,284
Depot Indirect Costs	(341,052)	(400,119)	(408,702)	(368,284)
Drainage	374,547	344,531	369,047	370,435
Drainage Expenditure	374,547	344,531	369,047	370,435
Footpaths/Cycleways	1,041,319	992,197	1,046,472	988,195
Footpaths/Cycleways Expenditure	1,041,319	992,197	1,046,472	988,195
Plant Operating	373,802	130,875	243,779	227,550
Plant Operating Expenditure	1,491,587	1,453,145	1,497,321	1,481,092
Plant Operating Indirect Costs	(1,117,785)	(1,322,270)	(1,253,542)	(1,253,542)
Public Works Overhead	920,128	617,496	848,828	823,069
Public Works Overhead Revenue	(61,700)	(60,699)	(51,608)	(56,200)
Public Works Overhead Expenditure	542,413	516,724	542,016	543,566
Public Works Overhead Indirect Costs	439,415	161,471	358,420	335,703
Recoverable Works	0	(11,035)	0	0
Recoverable Works Revenue	(12,309)	(48,260)	(50,000)	(50,000)
Recoverable Works Expenditure	12,309	37,225	50,000	50,000
Right of Way	281,467	233,386	283,017	286,532
Rights of Way Expenditure	281,467	233,386	283,017	286,532
Roads	3,091,204	2,834,686	3,077,734	3,041,958
Roads Expenditure	3,091,204	2,834,686	3,077,734	3,041,958
Roadwork Signs and Barricades	2,000	0	2,000	5,000
Roadwork Signs and Barricades Expenditure	2,000	0	2,000	5,000
Street Cleaning	1,345,615	1,155,327	1,307,320	749,205
Street Cleaning Expenditure	1,345,615	1,155,327	1,307,320	749,205
Sump	500	1,920	550	0
Sump Expenditure	500	1,920	550	0
Traffic Control for Roadworks	85,000	111,694	85,000	166,000
Traffic Control for Roadworks Expenditure	85,000	111,694	85,000	166,000
Director Infrastructure and Environment	0	44,193	0	0
Director Engineering	0	44,193	0	0
Director Infrastructure and Environment Expe	450,528	427,016	490,213	486,233
Director Infrastructure and Environment Indirect	(450,528)	(382,823)	(490,213)	(486,233)
Grand Total	28,914,938	25,093,300	26,652,844	25,703,543



CITY OF VINCENT

FEES AND CHARGES 2020/2021 Contents

	Page No.
Library	2
Loftus Community Centre	3
Rates & Governance	4
Rangers & Community Safety Services	5-7
Parking	8-9
Health Services	10-12
Building & Planning	13-18
Waste Services	19
Works Fees & Charges	20
Hire of Hall & Community Centres	21
Sportsgrounds & Reserves	22-23
Beatty Park Leisure Centre	24-29

		2	2019/20	2020/21	GST	Reference (Act, Regulation, Local Law, Policy)	Fee Comparison % Change
LIBRARY							
Photocopying							
Library (coin operated)							
Black and white	per copy	\$	0.30	\$ 0.30	Υ		0%
Colour A4	per copy	\$	2.50	\$ 2.50	Υ		0%
Colour A3	per copy	\$	4.00	\$ 4.00	Υ		0%
General							
Replace lost membership card		\$	6.00	\$ 6.00	N		0%
Administration fee on overdue notices		\$	5.00	\$ 5.00	N		0%
Earbuds for playaway books		\$	3.00	\$ 3.00	Υ		0%
Printing pages from internet	per page	\$	0.30	\$ 0.30	Υ		0%
"Early Businesses" book - softcover		\$	20.00	\$ 20.00	Υ	Y Y Y Local Govt Act 1995	0%
"Beatty Park" book - softcover		\$	5.00	\$ 5.00	Υ		0%
"Beatty Park" book - hardcover		\$	7.50	\$ 7.50	Υ		0%
Red library bags	each	\$	1.00	\$ 1.00	Υ	S6.16	0%
Hot beverages	per cup	\$	3.00	\$ 3.00	Υ		0%
Local history photographs (for private use/community use)	per photo	\$	10.00	\$ 10.00	Υ		0%
Local history photographs (for commercial use)	per photo	\$	20.00	\$ 20.00	Υ		0%
Lost & Damaged Library Items		State Weste (SL	ious as per Libraries of ern Australia WA) Price Tables	Various as per State Libraries of Western Australia (SLWA) Price Tables	N		N/A
State Library external loan fee		\$	16.50	No fee	N		N/A
Refund administration fee		\$	5.00	\$ 5.00	Υ		0%
Media Room Hire							
Commercial use	per hour	\$	43.00	\$ 43.00	Y	Local Govt Act 1995	0%
Community Groups	per hour	\$	22.00	\$ 22.00	Υ	S6.16	0%
Interview Room Hire - Commercial use	per hour	\$	18.00	\$ 18.00	Υ	30.10	0%

		2	019/20	2020/21	GST	Reference (Act, Regulation, Local Law, Policy)	Fee Comparison % Change
Loftus Community Centre							
Annual Membership fees							
Seniors Membership	Per annum	\$	15.00	\$ 15.00	Υ	Local Govt Act 1995 S6.16	0%
Program Fees							
Program and Activity Fees							
Children's Activities							
Playgroup - Includes Playgroup WA membership/insurance	Per annum 4 terms	\$	190.00	\$ 190.00	Υ	Local Govt Act 1995 S6.16	0%
Teen/Adult/Senior's Activities							
Sporting activities	Per session	\$	4.00	\$ 4.00	Υ		0%
Art/craft activities	Per session	\$	6.00	\$ 6.00	Υ		0%
Dance/fitness activities	Per session	\$	4.00	\$ 4.00	Υ		0%
Board games/social sessions	Per session	\$	4.00	\$ 4.00	Υ	Local Govt Act	0%
Short Course Type A	Per course	\$	20.00	\$ 20.00	Υ	1995 S6.16	0%
Short Course Type B	Per course	\$	30.00	\$ 30.00	Υ		0%
Short Course Type C	Per course	\$	40.00	\$ 40.00	Υ		0%
Short Course Type D	Per course	\$	50.00	\$ 50.00	Υ		0%

		2019/20		2020/21	GST	Reference (Act, Regulation, Local Law, Policy)	Fee Comparison % Change
RATES							
Settlement Enquiries							
Orders and requisitions settlement	per Lot	\$ 121.00	\$	121.00	Υ		0%
Rates settlement enquiry fee only	per Lot	\$ 31.00	\$	31.00	Υ	Local Govt. Act 1995 S6.16	0%
Settlement enquiry letter (includes orders, requisitions and rate enquiry)	per Lot	\$ 151.00	\$	151.00	Υ		0%
General Charges			T				
Ownership enquiry fee	per property	\$ 7.00	\$	-	Υ		-100%
Provision of historical rating data per financial year (1993-94 rating year onwards)	per year	\$ 9.00	\$	9.00	Υ		0%
Re-print of annual rate notice		\$ 12.00	\$	12.00	Υ		0%
Instalment administration fee (3 instalments)		\$ 39.00	\$	24.00	N		-38%
Instalment interest		5.5%		5.5%			0%
Rates Smoothing Administration fee		\$ -	\$	-			N/A
Rates Smoothing interest		-		5.5%			N/A
Special payment arrangement administration fee		\$ 40.00	\$	-	N		-100%
Special Payment Arrangement interest		11%	F	5.5%	N	Local Govt. Act 1995 s6.16, s5.94, s6.45, s6.51 & s6.56	-50%
Financial Hardship Administration fee		N/A	\$	-	N	Local Govt. (Financial Management) Regs 1996	N/A
Financial Hardship Late payment penalty interest		11%		0%	N	s68 & s70	-100%
Direct Debit Administration fee		\$ 30.00	\$	-	N		-100%
Late payment penalty interest		11%		8%	N		-27%
Notice of Discontinuance - Issue notification or Notice of Discontinuance		At cost		At cost	Υ		N/A
Dishonoured cheque / Direct Debit dishonoured fee		At cost	(1	At cost minimun \$15)	N		N/A
Legal fees		At cost		At cost	Υ		N/A
Street directory USB format		\$ 40.00	\$	40.00	Υ		0%
GOVERNANCE							
Electoral rolls (Ward) USB		\$ 40.00	\$	40.00	Υ	Local Govt. Act 1995 S6.16, s5.94 & S5.95	0%
Freedom of information request (FOI)		\$ 30.00	s	30.00	N	Freedom of Information Act Regulations 1993.	0%

	2019/20	2020/21	GST	Reference (Act, Regulation, Local Law, Policy)	Fee Comparison % Change
RANGERS AND COMMUNITY SAFETY SERVICES					
DOG S Sterilised Dog					
1 Year	\$ 20.00	Inaccordance with Dog Act 1976, Dog Regs. 2013 s17	N		N/A
3 Years	\$ 42.50	Inaccordance with Dog Act 1976, Dog Regs. 2013 s17	N		N/A
1 Year (Pensioner)	\$ 10.00	Inaccordance with Dog Act 1976, Dog Regs. 2013 s17	N		N/A
3 Years (Pensioner)	\$ 21.25	Inaccordance with Dog Act 1976, Dog Regs. 2013 s17	N		N/A
Lifetime registration period	\$ 5 100.00	Inaccordance with Dog Act 1976, Dog Regs. 2013 s17	N		N/A
Lifetime registration period (pensioner)	\$ 5 50.00	Inaccordance with Dog Act 1976, Dog Regs. 2013 s17	N	Day Ast 4076 Day	N/A
Unsterilised Dog				Dog Act 1976, Dog Regs. 2013	
1 Year	\$ 50.00	Inaccordance with Dog Act 1976, Dog Regs. 2013 s17	N		N/A
3 Years	\$ 5 120.00	Inaccordance with Dog Act 1976, Dog Regs. 2013 s17	N		N/A
1 Year (Pensioner)	\$ 25.00	Inaccordance with Dog Act 1976, Dog Regs. 2013 s17	N		N/A
3 Years (Pensioner)	\$ 60.00	Inaccordance with Dog Act 1976, Dog Regs. 2013 s17	N		N/A
Lifetime registration period	\$	Inaccordance with Dog Act 1976, Dog Regs. 2013 s17	N		N/A
Lifetime registration period (pensioner)	\$ 125.00	Inaccordance with Dog Act 1976, Dog Regs. 2013 s17	N		N/A
CATS					
Annual registration of a cat	\$ 20.00	In accordance with Cat Act 2011, Cat Regs. 2012	N		N/A
3 Years	\$ 6 42.50	In accordance with Cat Act 2011, Cat Regs. 2012	N	Cat Act 2011, Cat Regs. 2012	N/A
3 Years (Pensioner)	\$ 21.25	In accordance with Cat Act 2011, Cat Regs. 2012	N		N/A

	2019/20	2020/21	GST	Reference (Act, Regulation, Local Law, Policy)	Fee Comparison % Change
RANGERS AND COMMUNITY SAFETY SERVICES					
CATS					
Lifetime registration period	\$ 100.00	In accordance with Cat Act 2011, Cat Regs. 2012	N		N/A
Lifetime registration period (Pensioner)	\$ 50.00	In accordance with Cat Act 2011, Cat Regs. 2012	N	Cat Act 2011, Cat Regs. 2012	N/A
Registration after 31 May in any year, for that registration year			N		
Annual application for approval or renewal of approval to breed cats (per cat)	\$ 100.00	In accordance with Cat Act 2011, Cat Regs. 2012	N		N/A

	;	2019/20	20	20/21	GST	Reference (Act, Regulation, Local Law, Policy)	Fee Comparison % Change
RANGERS AND COMMUNITY SAFETY SERVICES							
ANIMALS							
Replacement of registration tags	\$	5.00	\$	5.00	Υ	Local Govt. Act 1995 S6.16	0%
ANIMAL CARE FACILITY							
Seizure and impounding	\$	87.00	А	t Cost	N	Dog Act 1976, Local	N/A
Daily Maintenance (after 24 hours)	\$	28.00	A	t Cost	N	Law 2007, Local	N/A
Euthanasia	\$	71.00	A	t Cost	N	Govt.Act 1995 S6.16	N/A
Administration charge (Microchipping impounded Dog)	\$	35.00	А	t Cost	N		N/A
Release of dogs or cats outside normal working hours – Additional Fee							
On shift	\$	65.00	\$	65.00	N	Dog Act 1976, Local	0%
Call out	\$	152.00	\$	152.00	N	Law 2007, Local Govt.Act 1995 S6.16	0%
Hire of Cat trap	\$	-	\$	25.00	N	Local Govt. Act 1995 S6.16 &Cat Act 2011, Cat Regs. 2012	N/A
ABANDONED VEHICLES							
Towage	\$	130.00	\$	130.00	Υ	Local Govt. Act 1995	0%
Administration fee	\$	270.00	\$	270.00	Υ	S3.39/S3.46, Local	0%
Daily impound fee	\$	23.00	\$	23.00	N	Law 2007	0%
RESIDENTIAL VERGE SIGNAGE							
Sign	\$	18.00	\$	18.00	Υ	Local Govt. Act 1995	0%
Clamp (Sold 2 at a time)	\$	2.00	\$	2.00	Υ	S6.16 & Property Local	0%
Pole	\$	30.00	\$	30.00	Υ	Law 2008	0%
RELEASE FEES (Impounded Items)							
Shopping trolleys, signage etc.	\$	75.00	\$	75.00	N	Local Government Act	0%
Daily impound fee	\$	23.00	\$	23.00	N	1995 - Sect 3.46	0%
<u>PERMITS</u>							
Filming	\$	105.00	\$	105.00	N	Local Govt. Act 1995 S6.16 & Property Local Law 2008	0%
Work Zones							
Establishment fee	\$	686.00	\$	686.00	N		0%
Operating fees daily rate/bay	\$	22.00	\$	22.00	N		0%
Non-refundable administration fee (Skip bin) Verge (Resident only under 14 days)	\$	-	\$	-	N		0%
Non-refundable administration fee (Skip bin) Verge (Resident over 14 days)	\$	42.00	\$	42.00	N	Property Local Law	0%
Non-refundable administration fee (Skip bin) Verge (Commercial)	\$	42.00	\$	42.00	N	2008	0%
Non-refundable administration fee (Skip bin) Road	\$	53.00	\$	53.00	N		0%
Non-refundable administration fee (Closure requiring Traffic Management Plans) - Does not apply to multi unit developments	\$	132.00	\$	132.00	N		0%
Non-refundable administration fee (Long Term Permits requiring Monthly Inspections)	\$	80.00	\$	-	N		-100%

		2019/2	20	;	2020/21	GST	Reference (Act, Regulation, Local Law, Policy)	Fee Comparison % Change
PARKING								
CAR PARKING FEES								
Hourly Rate								
Frame Court Car Park	1st hr free	\$	2.90	\$	2.90	Υ		0%
The Avenue Car Park	1st hr free	\$	2.90	\$	2.90	Y		0%
Barlee Street Car Park	1st hr free	\$	2.90	\$	2.90	Υ		0%
Brisbane Street Car Park	1st hr free	\$	2.90	\$	2.90	Υ		0%
Chelmsford Road Car Park	1st hr free	\$	2.90	\$	2.90	Υ		0%
Ragian Road Car Park	1st hr free	\$	2.90	\$	2.90	Y		0%
View Street Car Park	1st hr free	\$	2.90	\$	2.90	Y		0%
Wasley Street Car Park	1st hr free	\$	2.90	\$	2.90	Υ		0%
nib Stadium Car Park (8am to 10pm Daily)		\$	2.90	\$	2.90	Υ		0%
375 William Street Car Park (8am to 10pm Daily)		\$	4.20	\$	4.20	Υ	Local Govt Act 1995	0%
Rosemount Hotel Car Park	1st hr free	\$	2.90	\$	2.90	Y	S6.16, Parking	0%
All Day Fee		1 .					Facility Local Law	
Frame Court Car Park	1st hr free	\$	18.50	\$	18.50	Υ	2007	0%
Barlee Street Car Park	1st hr free		18.50	\$	18.50	Υ		0%
Brisbane Street Car Park	1st hr free		18.50	\$	18.50	Υ		0%
Chelmsford Road Car Park	1st hr free		18.50	\$	18.50	Υ		0%
Raglan Road Car Park	1st hr free		18.50	\$	18.50	Υ		0%
Leederville Hotel Car Park		\$	18.50	\$	18.50	Υ		0%
View Street Car Park	1st hr free	\$	18.50	\$	18.50	Υ		0%
Wasley Street Car Park	1st hr free	\$	18.50	\$	18.50	Υ		0%
nib Stadium Car Park (8am to 10pm Daily)		\$	18.50	\$	18.50	Υ		0%
Rosemount Hotel Car Park	1st hr free	\$	18.50	\$	18.50	Υ		0%
KERBSIDE PARKING FEES - DAY HOURLY RATE (minimum fee pay	/able \$2)							
William Street (Kerbside)		\$	4.20	\$	4.20	Υ		0%
Brewer Street		\$	2.90	\$	2.90	Υ		0%
Pier Street		\$	2.90	\$	2.90	Υ		0%
Stirling Street		\$	2.90	\$	2.90	Υ		0%
Stuart Street		\$	2.90	\$	2.90	Υ		0%
Newcastle Street - West of Loftus St.		\$	2.90	\$	2.90	Υ		0%
Barlee Street		\$	2.90	\$	2.90	Υ		0%
Beaufort Street		\$	2.90	\$	2.90	Υ		0%
Braid Street		\$	2.90	\$	2.90	Υ		0%
Brisbane Street		\$	2.90	\$	2.90	Υ		0%
Broome Street	1st hr free	\$	2.90	\$	2.90	Υ		0%
Chelmsford Road		\$	2.90	\$	2.90	Υ	Local Govt Act 1995	0%
Clarence Street		\$	2.90	\$	2.90	Y	S6.16, Parking	0%
Fitzgerald Street		\$	2.90	\$	2.90	Y	Facility Local Law	0%
Forbes Road		\$	4.20	\$	4.20	Υ	2007	0%
Frame Court		\$	2.90	\$	2.90	Υ		0%
Grosvenor Road		\$	2.90	\$	2.90	Υ		0%
Harold Street	1st hr free	\$	2.90	\$	2.90	Υ		0%
Leederville Parade		\$	2.90	\$	2.90	Y		0%
Lindsay Street		\$	2.90	\$	2.90	Y		0%
Mary Street	1st hr free	\$	2.90	\$	2.90	Y		0%
Money Street		\$	2.90	\$	2.90	Y		0%
Monger Street		\$	2.90	\$	2.90	Y		0%
Newcastle Street - East of Fitzgerald Street		\$	4.20	\$	4.20	Υ		0%
Oxford Street		\$	2.90	\$	2.90	Υ		0%
Parry Street		\$	2.90	\$	2.90	Υ		0%

		2019/20	2020/21	GST	Reference (Act, Regulation, Local Law, Policy)	Fee Comparison % Change
PARKING						
KERBSIDE PARKING FEES - DAY HOURLY RATE Cont'd						
Raglan Road		\$ 2.90	\$ 2.90	Υ		0%
Richmond Street		\$ 2.90	\$ 2.90	Υ		0%
Vincent Street		\$ 2.90	\$ 2.90	Υ		0%
PARKING PERMITS						
Frame Court Car Park	per month	\$ 180.00	\$ 180.00	Υ		0%
The Avenue Car Park	per month	\$ 180.00	\$ 180.00	Υ		0%
Barlee Street Car Park	per month	\$ 180.00	\$ 180.00	Υ		0%
Brisbane Street Car Park	per month	\$ 180.00	\$ 180.00	Υ	-	0%
Parking Permits - Not for Profit	per month	N/A	\$ 85.00	Y	Local Govt Act 1995	N/A
Parking Permits - Trades	per month	N/A	\$ 145.00	Y	S6.16. Parking	N/A
Commercial parking permits - all other areas	per annum	\$ 1,736.00	\$ 1,736.00	Y	Facility Local Law	0%
Replacement residential parking permits	each	\$ 28.00	\$ 28.00	Υ	2007	0%
Replacement commercial parking permits	each	\$ 28.00	\$ 28.00	Υ		0%
PRIVATE CAR PARK REGISTRATION						
Annual registration fee		\$ 200.00	\$ 200.00	N		0%
Cost of parking sign	each	\$ 35.00	\$ 35.00	Υ		0%
Infringement notice - withdrawal fee	each	\$ 50.00	\$ 50.00	N		0%
LOTON PARK TEMPORARY EVENT PARKING						
Vehicle - Flat rate		\$ 20.00	\$ 20.00	Υ		0%
Vehicle - ACROD permit holder		\$ 10.00	\$ 10.00	Υ		0%

			2019/20		2020/21	GST	Reference (Act, Regulation, Local Law, Policy)	Fee Comparison % Change
HEALTH SERVICES								
FOOD BUSINESSES								
Notification fee		\$	50.00		50.00	N		0%
Registration fee		\$	100.00	\$	100.00	N		0%
Application for fit-out or alteration (where building permit not required)		\$	200.00	\$	200.00	N		0%
Annual Assessment - High Risk		\$	640.00	\$	640.00	N	Food Act 2008, Local Govt.	0%
Annual Assessment - Medium Risk		\$	530.00	\$	530.00	N	Act 1995 S6.16	0%
Annual Assessment - Low Risk		\$	200.00	\$	200.00	N		0%
Food Condemnation assessment	per hour (min 1hr)	\$	80.00	\$	80.00	N		0%
Food Safe Pack		\$	100.00	\$	100.00	N		0%
Food Stallholders/Van - Annual (applies to all markets/fixed venues)								
Annual Food Stallholder/Van Permit		\$	130.00	\$	130.00	N		0%
Annual Food Stallholder/Van Permit (Not-for-profit/Charitable								
Organisations (i.e. fundraising events) and City of Vincent registered fixed		\$	-	\$	-	N		N/A
premises food businesses)								
Food Stallholders/Van - Event Based (e.g. festivals, miscellaneous)					70.00		Local Govt. Act 1995 S6.16.	
One off Food Stallholder/Van Permit		\$	80.00	\$	70.00	N	Trading in public places	-14%
One off Food Stallholder/Van Permit (Not-for-profit/Charitable							Local Law 2008	NI/A
organisations and City of Vincent registered fixed premises food		\$	-	\$	-	N	Local Law 2006	N/A
businesses)								
Mobile Food Vendor 'Vending Vincent'								
Vending Vincent Annual Permit		\$	700.00		700.00	N		0%
Annual Permit - Low risk		\$	650.00	\$	-	N		N/A
PUBLIC BUILDINGS								
Annual Building Assessments:								
Risk Type – High		\$	390.00	\$	390.00	N		0%
Risk Type - Medium		\$	240.00	S	240.00	N		0%
Risk Type - Low		\$	120.00	-	120.00	N		0%
Not-for-profit/Charitable Organisations that are Low Risk		\$	-	\$	120.00		Local Govt. Act 1995 S6.16	N/A
Discount on Annual Building Assessment if a registered food business		Ψ		Ψ				
Discount on Annual Editions 7.55553ment in a registered food Edition			25%		25%	N		0%
Applications to vary, construct, extend or alter:								
Medium or High Risk		\$	871.00		871.00	N	Health (Miscellaneous Provisions) Act 1911 S.176,	0%
Low risk		\$	350.00	\$	350.00	N	Health (Public Buildings) Regulations 1992	0%
Not-for-profit/Charitable Organisations (i.e. fundraising events)		\$	-	\$	-		Schedule 1	N/A

	2019/20	2020/21	GST	Reference (Act, Regulation, Local Law, Policy)	Fee Comparison % Change
HEALTH SERVICES					
OFFENSIVE TRADES					
Laundries and Dry cleaning Establishments	Fees as per Offensive Trades Fees Regulations 1976		N		N/A
Poultry Processing establishments	Fees as per Offensive Trades Fees Regulations 1976	Fees as per Offensive Trades Fees Regulations 1976	N	Fees as per Offensive Trades Fees Regulations 1976	N/A
Fish Processing Establishment in which fish are cleaned and prepared	Fees as per Offensive Trades Fees Regulations 1976	Fees as per Offensive Trades Fees Regulations 1976	N		N/A
Shellfish and Crustacean Processing Establishments	Fees as per Offensive Trades Fees Regulations 1976	Fees as per Offensive Trades Fees Regulations 1976	N	Fees as per Offensive Trades Fees Regulations 1976	N/A
Other Offensive Trades not specified	Fees as per Offensive Trades Fees Regulations 1976		N	Fees as per Offensive Trades Fees Regulations 1976	N/A
<u>OTHER</u>	'	'			
Lodging Houses					
Annual Registration	\$ 530.00	\$ 300.00	N		-77%
Morgues				Local Govt. Act 1995 S6.16	
Annual Licence	\$ 210.00	\$ 210.00	N	LUCIA GUVI. ACI 1993 30.10	0%
Skin Penetration Premises					
Notification and Assessment Fee	\$ 140.00	\$ 140.00	N		0%
Water Sampling/Audits					
Annual Assessment - 1 water body	\$ 400.00	\$ 400.00	N		0%
Each additional water body (per water body)	\$ 240.00	\$ 240.00	N		0%
Second re-sample within the month due to non- compliance	\$ 80.00	\$ 80.00	N	Local Govt. Act 1995 S6.16	0%
Liquor and Gaming Control					
Section 39 Certification	\$ 200.00	+ =====================================			0%
One off liquor or gaming assessment fee	\$ 100.00		N		-100%
Not-for-profit/Charitable Organisations (i.e. fundraising events)	\$ -	\$ -	N		N/A

		2019/20	2020/21	GST	Reference (Act, Regulation, Local Law, Policy)	Fee Comparison % Change
HEALTH SERVICES						
Noise						
Regulation 18 (non-conforming event e.g. concerts) Application		Fee as per Environmental Protection (Noise) Regs 1997	Fee as per Environmental Protection (Noise) Regs 1997	N	Fee as per Environmental	N/A
Regulation 18 (non-conforming event e.g. concerts) Late Fee		Fee as per Environmental Protection (Noise) Regs 1997	Fee as per Environmental Protection (Noise) Regs 1997	N	1997	N/A
Regulation 13 (out-of-hours construction) Application where work is conducted by a business		\$ 130.00	\$ 130.00	N	Local Cout. Act 1005 S6 16	0%
Regulation 13 (bump in/bump out) Not-for-profit/Charitable Organisations (i.e. fundraising events)		\$ -	\$ -	N	Local Govt. Act 1995 St. 10	N/A
<u>GENERAL</u>						
Transfer of an annual permits, licences and registrations (e.g. Lodging Houses)		\$ 100.00	\$ 100.00	N		0%
Reassessment and reporting fee; second follow up/non-compliance with formal directions/notices	per hour (min 1hr)	\$ 80.00	\$ 80.00	N	Policy) N Fee as per Environmental Protection (Noise) Regs 1997 N Local Govt. Act 1995 S6.16 N N Local Govt. Act 1995 S6.16 N V Local Govt. Act 1995 S6.16	0%
Late payment of Health Services fees	per month after first request	\$ 60.00	\$ 60.00	N		0%
Health Work Order/Settlement Enquiry (i.e. Food business, Lodging houses)		\$ 190.00	\$ 190.00	N		0%
Sampling & Inspections (at discretion of Manager):						
Officer Time	per hour (min 1hr)	\$ 80.00	\$ 80.00	Υ	Local Cout. Act 1005 CG 16	0%
Analytical costs		At cost	At cost		LOCAL GOVI. ACT 1995 50.10	N/A
Fees for annual permits, licences and registrations (excluding Offensive Tr up to 30 June	ades) charged on a	monthly pro-rata ba	asis, minimum 1 mo	nth,		
Disposal of Effluent and Liquid Waste						
Application for the approval of an apparatus by Local Governments under the Regulations like Grey water Reuse Systems		Fees as per Health Act 1911- Health (Treatment of Sewage and Disposal of Effluent and Liquid Waste) Regulations 1974	Fees as per Health Act 1911- Health (Treatment of Sewage and Disposal of Effluent and Liquid Waste) Regulations 1974	N	1911-Health (Treatment of	N/A
Issuing of 'Permit to Use an Apparatus'		Fees as per Health Act 1911- Health (Treatment of Sewage and Disposal of Effluent and Liquid Waste) Regulations 1974	Fees as per Health Act 1911- Health (Treatment of Sewage and Disposal of Effluent and Liquid Waste) Regulations 1974		Effluent and Liquid Waste)	N/A

		2019/20	2020/21	GST	Reference (Act, Regulation, Local Law, Policy)	Fee Comparison % Change
BUILDING AND PLANNING						
ARCHIVE SEARCHES						
Plan search and/or retrieval from archives. Note: The plans provided Any additional plans will be charged in Accordance with Part 2 belo		h fee include architectural site	, floor & elevation plans	only.		
City of Vincent only (1993 - current)	10 business days	\$ 75.00	\$ 75.00	N		0%
City of Vincent and City of Stirling/ City of Perth Combined	10 business days	\$ 110.00	\$ 110.00	N		0%
City of Vincent and City of Perth Combined	10 days	\$ -	\$ -	N		N/A
City of Vincent and City of Perth Combined	24 hour service	\$ -	\$ -	N		N/A
Commercial / Mixed Use Development Combined	10 business days	\$ 140.00	\$ 140.00	N		N/A
Scanning charge when more than 10 pages (A2-A0) per page	per page (over 10)	\$ 1.00	\$ 1.00	N		N/A
Supply of USB with plans BUILDING AND PLANNING APPROVAL HARD COPIES		\$ 10.00	\$ 10.00	N		N/A
A4 - black and white	per copy	\$ 0.55	\$ 0.55	Υ		0%
A3 - black and white	per copy	\$ 0.75		Y		0%
A2 - black and white	por copy	0.70	4 0.73		Local Govt Act 1995 S6.16	
1 - 5 copies	рег сору	\$ 4.00	\$ 4.00	Υ		0%
6 - 10 copies	per copy	\$ 3.45	\$ 3.45	Υ		0%
21 or more copies	per copy	\$ 2.80	\$ 2.80	Υ		0%
A1 - black and white						
1 - 5 copies	per copy	\$ 4.65	\$ 4.65	Υ		0%
6 - 10 copies	per copy	\$ 4.10	\$ 4.10	Υ		0%
21 or more copies	per copy	\$ 3.55	\$ 3.55	Υ		0%
A0 - black and white						
1 - 5 copies	per copy	\$ 6.85	\$ 6.85	Υ		0%
6 - 10 copies	per copy	\$ 6.35	\$ 6.35	Υ		0%
21 or more copies	per copy	\$ 5.55	\$ 5.55	Υ		0%
Delivery & collection of plans from a printer where applicable		\$ 93.50	\$ 93.50	Υ		0%
Administration fee associated with the preparation of a subdivision/amalgamation legal agreement		\$ 377.00	\$377.00	Υ		0%
BUILDING AND PLANNING APPROVAL SOFT COPIES						
A4 Black & White or Colour (297x210 mm)	per page	\$ 0.45	\$ 0.45	Υ		0%
A3 Black & White or Colour (420x297 mm)	per page	\$ 0.45	\$ 0.45	Υ	Local Govt Act	0%
A2 Black & White or Colour (594x420 mm)	per page	\$ 1.60		Υ	1995 S6.16	0%
Administration Fee associated with the arrangement of other planning, building or heritage related legal documentation.		\$ 90.00	\$ 90.00	N		0%
HERITAGE FEES					Local Govt Act	
Hire of Brookman and Moir Street Lacework		\$ 36.40		N	1995 S6.16	0%
Bond for Brookman and Moir Street Lacework		\$ 520.00	\$ 520.00	N		0%
FORM 15a – CERTIFICATE OF APPROVAL						
Built Strata Form 15a fee (1 – 5 allotments)		Strata Titles Act 1985 and Strata Titles General Regulations 1996	Strata Titles Act 1985 and Strata Titles General Regulations 1996	N	Strata Titles Act	N/A
Built Strata Form 15a fee (6 – 100 allotments)		Strata Titles Act 1985 and Strata Titles General Regulations 1996	Strata Titles Act 1985 and Strata Titles General Regulations 1996	N	1985 and Strata Titles General Regulations 1996	N/A
Built Strata Form 15a fee (in excess of 100 allotments)		Strata Titles Act 1985 and Strata Titles General Regulations 1996	Strata Titles Act 1985 and Strata Titles General Regulations 1996	N		N/A

	2019/20	2020/21	GST	Reference (Act, Regulation, Local Law, Policy)	Fee Comparison % Change
BUILDING AND PLANNING					
APPLICATIONS FOR BUILDING PERMITS, DEMOLITION PERMITS					
Item 1. Form BA1 - Certified application for a building permit (S. 16(I))					
(a) for building work for a class 1 or class 10 building or incidental structure	In accordance with the Building Regulations 2012, Schedule 2, Division 1	In accordance with the Building Regulations 2012, Schedule 2, Division 1	N		N/A
(b) for building work for a class 2 to class 9 building or incidental structure	In accordance with the Building Regulations 2012, Schedule 2, Division 1	In accordance with the Building Regulations 2012, Schedule 2, Division 1	N	Building Act 2011 & Building Regulations 2012 Schedule 2	N/A
Item 2. Form BA2 - Uncertified application for a building permit (S. 16(I))	In accordance with the Building Regulations 2012, Schedule 2, Division 1	In accordance with the Building Regulations 2012, Schedule 2, Division 1	N		N/A
Item 3. Form BA5 - Application for a demolition permit (S. 16(I))					
(a) for demolition work in respect of a class 1 or class 10 building or incidental structure	In accordance with the Building Regulations 2012, Schedule 2, Division 1	In accordance with the Building Regulations 2012, Schedule 2, Division 1	N	Building Act 2011 & Building	N/A
(b) for demolition work in respect of a class 2 to class 9 building	In accordance with the Building Regulations 2012, Schedule 2, Division 1	In accordance with the Building Regulations 2012, Schedule 2, Division 1	N	Regulations 2012 Schedule 2	N/A
Item 4. Form BA22 - Application to extend the time during which a building or demolition permit has effect (S. 32(3)(f))	In accordance with the Building Regulations 2012, Schedule 2, Division 1	In accordance with the Building Regulations 2012, Schedule 2, Division 1	N	Building Act 2011 & Building Regulations 2012 Schedule 2	N/A
APPLICATION FOR OCCUPANCY PERMITS, BUILDING APPROVAL CERTIFIC	CATES				
Item 1. Form BA9 - Application for an occupancy permit for a completed building (class 2-9) (S. 46)	In accordance with the Building Regulations 2012, Schedule 2, Division 1	In accordance with the Building Regulations 2012, Schedule 2, Division 1	N	Building Act 2011 & Building	N/A
Item 2. Form BA9 - Application for a temporary occupancy permit for an incomplete building (class 2-9) (S. 47)	In accordance with the Building Regulations 2012, Schedule 2, Division 1	In accordance with the Building Regulations 2012, Schedule 2, Division 1	N	Regulations 2012 Schedule 2	N/A
Item 3. Form BA9 - Application for modification of an occupancy permit for additional use of a building on a temporary basis (class 2-9)(S. 48)	In accordance with the Building Regulations 2012, Schedule 2, Division 1	In accordance with the Building Regulations 2012, Schedule 2, Division 1	N	Building Act 2011 & Building	N/A
Item 4. Form BA9 - Application for a replacement occupancy permit for permanent change of the building's use, classification (class 2-9)(S. 49)	In accordance with the Building Regulations 2012, Schedule 2, Division 1	In accordance with the Building Regulations 2012, Schedule 2, Division 1	N	Regulations 2012 Schedule 2	N/A
Item 5. Form BA11 - Application for an occupancy permit for registration of strata scheme, plan of re-subdivision (class 2-9) (S. 50(1) and (2))	In accordance with the Building Regulations 2012, Schedule 2, Division 1	In accordance with the Building Regulations 2012, Schedule 2, Division 1	N	Building Act 2011 & Building	N/A
Item 5. Form BA15 - Application for building approval certificate for registration of strata scheme, plan of re-subdivision (class 1-10) (S. 50(1) and (2))	In accordance with the Building Regulations 2012, Schedule 2, Division 1	In accordance with the Building Regulations 2012, Schedule 2, Division 1	N	Regulations 2012 Schedule 2	N/A
Item 6. Form BA9 - Application for an occupancy permit for a building in respect of which UNAUTHORISED work has been done (class 2 to 9) (S. 51(2))	In accordance with the Building Regulations 2012, Schedule 2, Division 1	In accordance with the Building Regulations 2012, Schedule 2, Division 1	N	Building Act 2011 & Building Regulations 2012 Schedule 2	N/A
Item 7. Form BA13 - Application for a building approval certificate for a building in respect of which unauthorised work has been done (class 1 or 10) (S. 51(3))	In accordance with the Building Regulations 2012, Schedule 2, Division 1	In accordance with the Building Regulations 2012, Schedule 2, Division 1	N	Building Act 2011 & Building Regulations 2012 Schedule 2	N/A
Item 8. Form BA9 - Application to replace an occupancy permit for an existing building (class 2-9) (S. 52(1))	In accordance with the Building Regulations 2012, Schedule 2, Division 1	In accordance with the Building Regulations 2012, Schedule 2, Division 1	N		N/A
Item 9. Form BA13 - Application for a building approval certificate for an existing building where unauthorised work has not been done (class 1 or 10) (S. 52(2))	In accordance with the Building Regulations 2012, Schedule 2, Division 1	In accordance with the Building Regulations 2012, Schedule 2, Division 1	N	Building Act 2011 & Building Regulations 2012 Schedule 2	N/A
Item 10. Application to extend the time during which an occupancy permit or building approval certificate has effect (S. 65(3)(a))	In accordance with the Building Regulations 2012, Schedule 2, Division 1	In accordance with the Building Regulations 2012, Schedule 2, Division 1	N		N/A

		2019/20	2020/21	GST	Reference (Act, Regulation, Local Law, Policy)	Fee Comparison % Change
BUILDING AND PLANNING						
OTHER APPLICATIONS						
Item 1. Application as defined in regulation 31 (for each building standard in respect of which a declaration is sought)		In accordance with the Building Regulations 2012, Schedule 2, Division 3	In accordance with the Building Regulations 2012, Schedule 2, Division 3	N	Building Act 2011 & Building Regulations 2012 Schedule 2	N/A
BUILDING SERVICES LEVY						
*The Building Services Levy is payable to the Permit Authority when t	he application is n	nade.				
Building Permit		In accordance with the Building Services (Complaint Resolution and Administration) Regulations 2011, Part 3, Division 2, Regulation 12(2)	In accordance with the Building Services (Complaint Resolution and Administration) Regulations 2011, Part 3, Division 2, Regulation 12(2)	N	Building Services (Complaint - Resolution and	N/A
Demolition Permit	In accordance with the Building Services (Complaint Resolution and Administration) Regulations 2011, Part 3, Regulations 2011, Part 3,		In accordance with the Building Services (Complaint Resolution and Administration) Regulations 2011, Part 3, Division 2, Regulation 12(3)	N	Administration) Regulations 2011	N/A
Occupancy Permit or Building Approval Certificate		In accordance with the Building Services (Complaint Resolution and Administration) Regulations 2011, Part 3, Division 2, Regulation 12(4)	In accordance with the Building Services (Complaint Resolution and Administration) Regulations 2011, Part 3, Division 2, Regulation 12(4)	N	Building Services (Complaint Resolution and Administration) Regulations 2011	N/A
Occupancy Permit or Building Approval Certificate for unauthorised work		In accordance with the Building Services (Complaint Resolution and Administration) Regulations 2011, Part 3, Division 2, Regulation 12(5)	In accordance with the Building Services (Complaint Resolution and Administration) Regulations 2011, Part 3, Division 2, Regulation 12(5)	N	Building Services (Complaint Resolution and Administration) Regulations 2011	N/A
BUILDING CONSTRUCTION INDUSTRY TRAINING FUND (BCITF)	1					
*The BCITF Levy is payable to the Permit Authority or to BCITF (proof	of payment is req	uired) when the application is	made.			
BCITF Fee		0.2% of the value of construction works, for all works valued at more than \$20,000	0.2% of the value of construction works, for all works valued at more than \$20,000	N	Building and Construction Industry Training Fund and Levy Collection Act 1990	N/A
OTHER INSPECTION FEE						
					Building	0%
Swimming Pool Inspection Fee	per 4 year cycle	\$ 58.45	•	N	Regulations 2012	
	Per year	\$ 14.61	\$ 14.61	N	r53(2)	0%
Swimming pool reinspection due to incomplete/unsatisfactory work	per hour	\$ 80.00		N	Local Govt. Act 1995 S6.16	0%
Preliminary Strata Inspection and Report	per unit	\$ 10.00 50 Minimum	\$ 10.00 50 Minimum	N	Local Govt Act 1995 S6.16	0% N/A
Preliminary Strata Inspection and Report - Archive Search Fee	per unit	\$ 10.00		N	Local Govt Act	0%
. , ,					1995 S6.16	N/A

		2019/20	2020/21	GST	Reference (Act, Regulation, Local Law, Policy)	Fee Comparison % Change
BUILDING AND PLANNING						
FEES FOR PLANNING SERVICES Determining a development application (other than for an extractive industry) where the development has not commenced		The maximum fee in accordance with the Planning and Development Regulations 2009, Schedule 2	The maximum fee in accordance with the Planning and Development Regulations 2009, Schedule 2	N		N/A
Determining a development application (other than for an extractive industry) where the development has commenced or been carried		The maximum fee in accordance with the Planning and Development Regulations 2009, Schedule 2	The maximum fee in accordance with the Planning and Development Regulations 2009, Schedule 2	N	Planning and Development Regulations 2009	N/A
Determining a development application for an extractive industry where the development has not commenced or been carried out		The maximum fee in accordance with the Planning and Development Regulations 2009, Schedule 2	The maximum fee in accordance with the Planning and Development Regulations 2009, Schedule 2	N		N/A
Determining a development application for an extractive industry where the development has commenced or been carried out		The maximum fee in accordance with the Planning and Development Regulations 2009, Schedule 2	The maximum fee in accordance with the Planning and Development Regulations 2009, Schedule 2	N	Planning and	N/A
Determining an application to amend development approval		The maximum fee in accordance with the Planning and Development Regulations 2009, Schedule 2	The maximum fee in accordance with the Planning and Development Regulations 2009, Schedule 2	N	- Development Regulations 2009	N/A
Determining an application to cancel development approval		The maximum fee in accordance with the Planning and Development Regulations 2009, Schedule 2 5A	The maximum fee in accordance with the Planning and Development Regulations 2009, Schedule 2	N		N/A
Determining an initial application for approval of a home occupation where the home occupation has not commenced		The maximum fee in accordance with the Planning and Development Regulations 2009, Schedule 2	The maximum fee in accordance with the Planning and Development Regulations 2009, Schedule 2	N	Planning and Development	N/A
Determining an initial application for approval of a home occupation where the home occupation has commenced		The maximum fee in accordance with the Planning and Development Regulations 2009, Schedule 2	The maximum fee in accordance with the Planning and Development Regulations 2009, Schedule 2	N	Regulations 2009	N/A
Determining an application for a change of use or for an alteration or extension or change of a non-conforming use, where the change or the alteration, extension or change has not commenced or been carried out		The maximum fee in accordance with the Planning and Development Regulations 2009, Schedule 2	The maximum fee in accordance with the Planning and Development Regulations 2009, Schedule 2	N	Planning and	N/A
Determining an application for a change of use or for an alteration or extension or change of a non-conforming use, where the change or the alteration, extension or change has commenced or been carried out		The maximum fee in accordance with the Planning and Development Regulations 2009, Schedule 2	The maximum fee in accordance with the Planning and Development Regulations 2009, Schedule 2	N	- Development Regulations 2009	N/A
Providing a Zoning Certificate or Replying to a property settlement questionnaire	per property	The maximum fee in accordance with the Planning and Development Regulations 2009, Schedule 2	The maximum fee in accordance with the Planning and Development Regulations 2009, Schedule 2	N		N/A
Providing written planning advice	per property	The maximum fee in accordance with the Planning and Development Regulations 2009, Schedule 2	The maximum fee in accordance with the Planning and Development Regulations 2009, Schedule 2	N	Planning and Development Regulations 2009	N/A
Planning scheme amendments, structure plans, activity centre plans or local development plans		The maximum fee in accordance with the Planning and Development Regulations 2009, Schedules 3 an 4	The maximum fee in accordance with the Planning and Development Regulations 2009, Schedule 2	N		N/A

		2019/20	2020/21	GST	Reference (Act, Regulation, Local Law, Policy)	Fee Comparison % Change
BUILDING AND PLANNING						
FEES FOR PLANNING SERVICES						
A DAP application where the estimated cost of the development is not less than \$3 million and less than \$7 million		The maximum fee in accordance with the Planning and Development (Development Assessment Panels) Regulations 2011	The maximum fee in accordance with the Planning and Development (Development Assessment Panels) Regulations 2011	N	Planning and Development (Development Assessment Panels) Regulations 2011	N/A
A DAP application where the estimated cost of the development is not less than \$3 million and less than \$7 million		The maximum fee in accordance with the Planning and Development (Development Assessment Panels) Regulations 2011	The maximum fee in accordance with the Planning and Development (Development Assessment Panels) Regulations 2011	N	Planning and Development (Development Assessment Panels) Regulations 2011	N/A
A DAP application where the estimated cost of the development is not less than \$10 million and less than \$12.5 million		The maximum fee in accordance with the Planning and Development (Development Assessment Panels) Regulations 2011	The maximum fee in accordance with the Planning and Development (Development Assessment Panels) Regulations 2011	N	Planning and Development (Development	N/A
A DAP application where the estimated cost of the development is not less than \$12.5 million and less than \$15 million		The maximum fee in accordance with the Planning and Development (Development Assessment Panels) Regulations 2011	cordance with the Planning and Development Development N Development Assessment (Development		Assessment Panels) Regulations 2011	N/A
A DAP application where the estimated cost of the development is not less than \$15 million and less than \$17.5 million		The maximum fee in accordance with the Planning and Development (Development Assessment Panels) Regulations 2011	The maximum fee in accordance with the Planning and Development (Development Assessment Panels) Regulations 2011	N	Planning and Development (Development Assessment Panels) Regulations 2011	N/A
A DAP application where the estimated cost of the development is not less than \$17.5 million and less than \$20 million		The maximum fee in accordance with the Planning and Development (Development Assessment Panels) Regulations 2011	The maximum fee in accordance with the Planning and Development (Development Assessment Panels) Regulations 2011	N	Planning and Development (Development Assessment Panels) Regulations 2011	N/A
A DAP application where the estimated cost of the development is \$20 million or more		The maximum fee in accordance with the Planning and Development (Development Assessment Panels) Regulations 2011	The maximum fee in accordance with the Planning and Development (Development Assessment Panels) Regulations 2011	N	Planning and Development (Development Assessment Panels) Regulations 2011	N/A
An application under regulation 17 for reconsideration of an application		The maximum fee in accordance with the Planning and Development (Development Assessment Panels) Regulations 2011	The maximum fee in accordance with the Planning and Development (Development Assessment Panels) Regulations 2011	N	Planning and Development (Development Assessment Panels) Regulations 2011	N/A
GENERAL PLANNING FEES						
Issue of written heritage Advice	per property	\$ 88.00	\$ 88.00	Υ	Local Govt Act	0%
Issue of heritage advice - Involves preliminary heritage check	per property	\$ 138.00	\$ 138.00	Υ	1995 S6.16	0%
Issue of heritage advice - Involves full heritage assessment	per property	\$ 192.50		Υ		0%
Providing a subdivision clearance not more than 5 lots		The maximum fee in accordance with the Planning and Development Regulations 2009, Schedule 2	The maximum fee in accordance with the Planning and Development Regulations 2009, Schedule 2	N	Planning and Development Regulations 2009	N/A
Providing a subdivision clearance more than 5 lots but not more than 195 lots		The maximum fee in accordance with the Planning and Development Regulations 2009, Schedule 2	The maximum fee in accordance with the Planning and Development Regulations 2009, Schedule 2	N	Planning and Development Regulations 2009	N/A
Providing a subdivision clearance more than 195 lots		The maximum fee in accordance with the Planning and Development Regulations 2009, Schedule 2	The maximum fee in accordance with the Planning and Development Regulations 2009, Schedule 2	N	Planning and Development Regulations 2009	N/A

			2019/20		2020/21	GST	Reference (Act, Regulation, Local Law, Policy)	Fee Comparison % Change
BUILDING AND PLANNING								
GENERAL PLANNING FEES								
Cash in lieu payment for car parking	per car parking bay, or part thereof	\$	5,400.00	\$	5,400.00	N	Local Govt Act 1995 S6.16	0%
Cash in lieu payment for car parking for development application that meet the optional DAP application.	per car parking bay, or part thereof			payme	le the 'Cash in lieu ent for car parking' harge above.	N	Local Govt Act 1995 S6.16	N/A
Percentage for Public Art Threshold Value		\$	1,092,000.00	\$	1,092,000.00			0%
Change of Property Numbering & Addressing Application		\$	105.00	\$	105.00	N		0%
Development Application Pre-Lodgement Fee (max of 2 DRP meetings only)		\$	705.00	\$	705.00	Υ	Local Govt Act 1995 S6.16	0%
Space marking & Signage of car share space	per car bay	\$	800.00	\$	800.00	N		0%
Making good of car bays after cessation of use for car sharing	per car bay	\$	700.00	\$	700.00	N		0%
Mail out fees								
11-50 letters		\$	100.00	\$	100.00	N	Planning and	N/A
51-100 letters		\$	180.00	\$	180.00	N	Development	N/A
101-150 letters		\$	270.00	\$	270.00	N	Regulations	N/A
151+ letters		\$	350.00	\$	350.00	N	R.49(1)(b)	N/A
GENERAL FEES								
Application for a boundary fence that is not recognised as a 'sufficient fence' in the Fencing Local Law		\$	97.70	\$	97.70	N	Local Govt Act	0%
Administration and Advertising planning related matters not requiring	a planning applica	ation - L	ow Impact Telecommu	nicatio	n Facilities		1995 S6.16	
≤ 500 mailout letters		\$	1,250.00	\$	1,250.00	Υ		0%
>501 mailout letters		\$	1,875.00	\$	1,875.00	Υ		0%

		2019/20	;	2020/21	GST	Reference (Act, Regulation, Local Law, Policy)	Fee Comparison % Change
WASTE SERVICES							
RUBBISH CHARGE PER BIN							
Confiscated Bin Return	per bin	\$ 80.00	\$	80.00	N		0%
Non Rated Properties Garbage 240L (weekly collection)	per annum	\$ 386.00	\$	386.00	N		0%
Non Rated Properties Garbage 140L (weekly collection)	per annum	\$ 243.00	\$	243.00	N		0%
Non Rated Properties Recycling 240L (fortnightly collection)	per annum	\$ 101.00	\$	101.00	N		0%
Non Rated Properties Recycling 360L (fortnightly collection)	per annum	\$ 133.00	\$	133.00	N		0%
One-Off additional Garbage Collection 140L	per bin	\$ 66.00	\$	66.00	N		0%
One-Off additional Garbage Collection 240L	per bin	\$ 110.00	\$	110.00	N		0%
One-off additional Recycling Collection 240L	per bin	\$ 37.00	\$	37.00	N) N t - A ! - !	0%
One-off additional Recycling Collection 360L	per bin	\$ 37.00	\$	37.00	N	 Waste Avoidance and Resources 	0%
Additional Garbage Collection* 140L (weekly collection) - Rated Properties	per annum	\$ 281.00	\$	281.00	N	Recovery Act 2007 s67	0%
Additional Garbage Collection* 240L (weekly collection) - Rated Properties * An exemption may be granted in extenuating circumstances, i.e. special needs/medical	per annum	\$ 475.00	\$	475.00	N		0%
Additional Recycling Services 240L (fortnightly collection) - Rated Properties	per annum	\$ 85.00	\$	85.00	N		0%
Upgrade Recycling Collection from 240L to 360L (fortnightly collection) - Rated Properties (plus establishment fee)	per annum	\$ 43.00	\$	43.00	N		0%
Additional Recycling Collection 360L (fortnightly collection) - Rated Properties	per annum	\$ 128.00	\$	128.00	N		0%
EVENT BINS Event Bins Hire - 240L Garbage and 240L Recycling (including	A pair	\$ 110.00	\$	110.00	Υ		0%
disposal) Event Bins Hire - 240L Recycling (including disposal)	A pair	\$ 55.00	\$	55.00	Υ		0%
Event Bins Recycling Disposal - Contamination fee (Deducted from bond)	per bin	\$ 56.00	\$	56.00	Y	Waste Avoidance and Resources Recovery Act 200' s67	0%
Event Bins Bond for less than 10 pairs hired (not refunded if bins are damaged, lost, overfull or contaminated).	per event (refundable)	\$ 266.00	\$	266.00	N		0%
Event Bins Bond for more than 10 pairs hired (not refunded if bins are damaged, lost, overfull or contaminated).	per event (refundable)	\$ 532.00	\$	532.00	N		0%
COMPOST EQUIPMENT							
Compost Bin (Vincent Residents Only - Limit 2 per HH)*	per item	\$ 30.00	\$	30.00	N	Waste Avoidance	0%
Aerator	per item	\$ 10.00	\$	10.00	N	and Resources Recovery Act 2007	0%
In Ground Worm Farm	per item	\$ 15.00	\$	15.00	Υ	s67	0%
Bokashi Bucket (Vincent Residents Only - Limit 2 per HH)*	per item	\$ 25.00	\$	25.00	Υ		0%
WORM FARM EQUIPMENT							
Total factory (Vincent Residents Only - Limit 2 per household)*	1Kg	\$ 122.00	\$	122.00	Υ		0%
Factory only (Vincent Residents Only - Limit 2 per household)*	each	\$ 76.00	\$	76.00	Υ		0%
Worms Only (Delivered direct from supplier)	1Kg	\$ 71.00	\$	71.00	Υ		0%
Worms Only (Delivered from direct supplier)	½ Kg	\$ 51.00	\$	51.00	Υ		0%
ON DEMAND SERVICES						Local Govt Act	
Mattress Recycling Collection Fee White Goods Collection:	per item	\$ 20.00	\$	20.00	Y Y	1995 S6.16	0%
Non-refrigerant items (ovens, stoves/cookers, washing machines, dishwashers and dryers)	per item	\$ 31.00	\$	31.00	Y		0%
Refrigerant items (fridges and freezers)	per item	\$ 46.00	\$	46.00	Υ	1	0%
Refrigerant (air conditioner unit)	per item	\$ 66.00	\$	66.00	Υ		0%
Native Plant Sales	-						
Native Tubestock	Each	\$ 1.00	\$	1.00	Υ		0%
Kangaroo Paws	Each per 130mm pot	\$ 5.00		5.00	Υ		0%
Small trees	140mm pot	\$ 5.00	\$	5.00	Υ		0%
Native Fertiliser	500g	\$ 5.00	\$	5.00	Υ		0%

		2019/20		2020/21	GST	Reference (Act, Regulation, Local Law, Policy)	Fee Comparison % Change
WORKS FEES AND CHARGES							
WORKS BONDS - ENGINEERING							
Works Bond Inspection Fee	\$	100.00	\$	100.00	N		0%
Value of Development							
Less than \$10,000 to be assessed on a case by case basis		ximum \$500 ed on scope		ed on scope	N		N/A
\$10,001 - \$50,000	\$	1,000.00	\$	1,000.00	N		0%
\$50,001 - \$500,000	\$	3,000.00	\$	3,000.00	N		0%
\$50,001 - \$500,000 (adjoining a sealed ROW)	\$	5,000.00	\$	5,000.00	N		0%
\$500,001 and above to be assessed on a case by case basis	Min	imum \$5,000	Min	imum \$5,000	N		N/A
ROW Bonds						Local Govt Act	
Sewer & Water supply extensions in Road Reserve	\$	2,500.00	\$	2,500.00	N	1995 S6.16	0%
Sewer & Water supply extensions on Private Property	\$	2,000.00	\$	2,000.00	N		0%
Demolitions - residential	\$	2,000.00	\$	2,000.00	N		0%
Demolitions - commercial - less than \$500,000	\$	3,000.00	\$	3,000.00	N		0%
Demolitions - commercial \$500,001 and above to be assessed on a case by case basis	Min	imum \$5,000	Min	imum \$5,000	N		N/A
Verge Tree Preservation Bond							
Tree less than 5 years old	\$	1,500.00	\$	1,500.00	N		0%
Tree 5 to 10 years old	\$	3,000.00	\$	3,000.00	N		0%
Tree over 10 years old	\$	6,000.00	\$	6,000.00	N		0%
Non refundable administration fee		N/A		N/A	N		N/A
NB: If any assessment of additional risk is apparent, an additional bond	amount m	ay be applied	to ar	y of the above	e.		
<u>PERMITS</u>							
Management of Rights of Way							
Closure - Non-refundable application fee	\$	200.00	\$	200.00	N	Local Govt Act	0%
Dedication/Acquisition- Non-refundable application fee	\$	200.00	\$	200.00	N	1995 S6.16	0%
Obstruction - Non-refundable application fee	\$	200.00	\$	200.00	N		0%
Obstruction - Refundable bond	\$	500.00	\$	500.00	N		0%
Parklet Fees							
Preliminary Application Fee	\$	200.00	\$	200.00	N	Local Govt Act	0%
Approval Fee (one off payment)	\$	1,000.00	\$	1,000.00	N	1995 S6.16	0%
Annual Renewal Fee	\$	500.00	\$	500.00	N		0%

		;	2019/20	2	2020/21	GST	Reference (Act, Regulation, Local Law, Policy)	Fee Comparison % Change
HIRE OF HALLS AND COMMUNITY CENTRES								
COMMUNITY FACILITIES								
Category One (incorporates Mount Hawthorn Main Hall, North Perth Main Hall	l)							
Community use	per hour	\$	32.50	\$	32.50	Υ	Local Govt. Act	0%
Commercial use	per hour	\$	65.00	\$	65.00	Υ	1995 S6.16	0%
Wedding ceremony/reception	per hour	\$	75.00	\$	75.00	Υ		0%
Category Two (incorporates Mount Hawthorn Lesser Hall, North Perth Lesser	Hall, Royal Park H	Hall, L	oftus Comn	nunity	Centre -			
Community use	per hour	\$	25.00	\$	25.00	Υ	Local Govt. Act	0%
Commercial use	per hour	\$	50.00	\$	50.00	Υ	1995 S6.16	0%
Wedding ceremony/reception	per hour	\$	65.00	\$	65.00	Υ		0%
Category Three (incorporates Menzies Pavilion, Banks Reserve Pavilion, Loft	us Community Ce	ntre -			and			
Community use	per hour	\$	20.00		20.00	Υ	Local Govt. Act	0%
Commercial use	per hour	\$	40.00	\$	40.00	Υ	1995 S6.16	0%
Wedding ceremony/reception	per hour	\$	60.00	\$	60.00	Υ	Local Govt. Act 1995 S6.16	0%
Category Four (incorporates Woodville Reserve Pavilion, Beatty Park Reserve	e Pavilion, Birdwo	od Sq	juare Pavilio	n)				
Community use	per hour	\$	15.00	\$	15.00	Υ		0%
Commercial use	per hour	\$	30.00	\$	30.00	Υ	1995 S6.16	0%
Wedding ceremony/reception	per hour	\$	50.00	\$	50.00	Υ		0%
Category Five (incorporates Loftus Community Centre - Community Hall)								
Community use	per hour		N/A	\$	40.00	Υ	Local Govt. Act	N/A
Commercial use	per hour		N/A	\$	65.00	Υ	1995 S6.16	N/A
Wedding ceremony/reception	per hour		N/A	\$	75.00	Υ		N/A
Bonds and Other Charges								
Facility Bond			0.0 min - ,000 max		0.0 min - ,000 max	N		N/A
Keys	per key	\$	25.00	\$	25.00	Υ	Y 1995 S6.16 Y Local Govt. Act 1995 S6.16	0%
Cancellation fee - once booking has been completed and confirmation sent	per booking	\$	20.00	\$	20.00	Y Local Govt. Act 1995 S6.16 Y N Local Govt. Act 1995 S6.16 Y Y	0%	
Replacement facility swipe card	per card	\$	35.00	\$	35.00	Υ	Y	0%
BIKE HIRE								
Community Bike Library Hire								
Short term loan - non resident	per loan	\$	10.00	\$	10.00	Υ		0%
Long term loan - non resident	per loan	\$	20.00	\$	20.00	Υ		0%
Bike Maintenance Course		Ť						
Bike Maintenance 1 Course - Resident	per course	\$	15.00	\$	15.00	Υ		0%
Bike Maintenance 1 Course - Non-resident	per course	\$	30.00	\$	30.00	-		0%
Bike Maintenance 2 Course - Resident	per course	\$	15.00	\$	15.00	_	Local Govt. Act	0%
Bike Maintenance 2 Course - Non-resident	per course	\$	30.00	\$	30.00			0%
Cycle Training Course	P =	+		-		<u> </u>		
Learn to Ride Course	per course	\$	30.00	\$	30.00	Υ		0%
Commuter/Social Riding Course	per course	\$	30.00	\$	30.00	Y		0%
Bike Market	percourse	4	30.00	*	30.00	<u>'</u>		3,0
Bike Market Stall Fee	per bay	\$	10.00	\$	10.00	Y		0%
DING WAINGLOWIN 1 66	per bay	Ψ	10.00	Ψ	10.00	'		0 /0

		2019/20	2020/21	GST	Reference (Act, Regulation, Local Law, Policy)	Fee Comparison % Change
SPORTSGROUNDS AND RESERVES						
CASUAL HIRE OF SPORTSGROUNDS						
With facilities (Category Four Facilities)	half day (8am to 1pm or 1pm-6pm)	\$ 240.00	\$ 240.00	Y	_	0%
With facilities (Category Four Facilities)	full day (8am-6pm)	\$ 415.00	\$ 415.00	Y	-	0%
Without facilities (Category Four Facilities)	half day (8am to 1pm or 1pm-6pm)	\$ 165.00	,		_	0%
Without facilities (Category Four Facilities)	full day (8am-6pm)	\$ 265.00	\$ 265.00	Y		0%
SEASONAL HIRE OF SPORTSGROUNDS						
Senior Sportsground Usage Charges						
Matchplay or training (per person per season)		\$ 40.00	\$ 40.00	Υ		0%
Matchplay and training (per person per season)		\$ 80.00	\$ 80.00	Y		0%
Local Sporting Club Casual Sportsground Facility Hire (facility only)	per hour	\$ 5.00	-	_	-	0%
Community objective rebates up to a maximum of 25% as determine				-	-	
Juniors		,			Lead Cout Ast	
Percentage of Juniors Residing within City of Vincent					Local Govt Act 1995 S6.16	
60% or greater		No charge	No charge		1555 66.16	
40% - 60%	per junior	\$ 2.00	_	Y	-	0%
20% - 40%		\$ 3.00		_	-	0%
	per junior			_	-	
0% - 20%	per junior	\$ 5.00		_	-	0%
Local sporting club casual sportsground facility hire (facility only)	per hour	\$ 5.00	\$ 5.00	Y	-	0%
Floodlights						
Charles Veryard Reserve*	per hour	\$ 20.00				0%
Les Lilleyman Reserve*	per hour	\$ 20.00	· ·	_		0%
Britannia Reserve*	per hour	\$ 10.00	\$ 10.00			0%
Birdwood Square*	per hour	\$ 5.00	\$ 5.00			0%
Beatty Park*	per hour	\$ 20.00	\$ 20.00	Y		0%
Menzies Park*	per hour	\$ 10.00	\$ 10.00	Y		0%
Forrest Park*	per hour	\$ 20.00	\$ 20.00	Y		0%
* Based on estimated usage and annual maintenance costs						
SCHOOL HIRE OF SPORTSGROUNDS						
During school hours						
Schools within City of Vincent	per hour	Free	Free	N		N/A
Schools within City of Vincent	half day	Free	Free	N		N/A
Schools within City of Vincent	full day	Free	Free	N		N/A
Schools not within City of Vincent	per hour	\$ 42.00	\$ 42.00	Y	Local Govt Act	0%
Schools not within City of Vincent	half day	\$ 121.50			1995 S6.16	0%
Schools not within City of Vincent	full day	\$ 243.00		_		0%
After school hours		. 2.5.00	. 2.5.00	+ -	-	
Schools within City of Vincent	per hour	\$ 42.00	\$ 42.00	Y	1	0%
Schools within City of Vincent	half day	\$ 121.50			1	0%
Schools within City of Vincent	full day	\$ 243.00			-	0%
CASUAL HIRE OF RESERVES	nan day	245.00	243.00	'		570
Casual park hire (including Leederville Skate Park & Leederville Bas	sketball Court but exclu	ıding Town Centr	es Spaces)		_	
Community Rate	per hour	\$ 36.00	\$ 36.00	Y	Local Court Ard	0%
Commercial Rate	per hour	\$ 100.00		_	Local Govt Act 1995 S6.16	0%
Gazebo Hire						
Community Rate	per hour	\$ 55.00	\$ 55.00	Y	-	0%
Commercial Rate	per hour	\$ 150.00		_	-	0%
Dog Training Classes	p or moun			+ -		270
Charge per six month season		\$ 375.00	\$ 375.00	Y	-	0%
Group Fitness Classes (per 6 month season)		\$ 375.00	J 375.00	'	Local Govt Act	
Up to 5 Persons		\$ 330.00	\$ 330.00	Y	1995 S6.16	0%
OP to 3 Feraulia						0%
5 to 10 Persons						
5 to 10 Persons 10 to 20 Persons		\$ 660.00 \$ 1,370.00		_	-	0%

			2019/20		2020/21	GST	Reference (Act, Regulation, Local Law, Policy)	Fee Comparison % Change
SPORTSGROUNDS AND RESERVES								
<u>EVENTS</u>								
Event Application Fee								
Events up to 1 day		\$	250.00	\$	250.00	Υ		0%
Events 2 days or more		\$	500.00	\$	500.00	Υ		0%
Community Rate	half day	\$	625.00	\$	625.00	Υ		0%
Commercial Rate	half day	\$	1,750.00	\$	1,750.00	Υ	Land Court Ant	0%
Community Rate	full day	\$	1,000.00	\$	1,000.00	Υ	Local Govt Act 1995 S6.16	0%
Commercial Rate	full day	\$	3,500.00	\$	3,500.00	Υ	. 1993 30.10	0%
Bump in / Bump out		Н	lalf of the fee	Н	alf of the fee	Υ		N/A
Wedding Bookings								
Photography / Ceremony on parks	per hour	\$	75.00	\$	75.00	Υ		0%
LEEDERVILLE OVAL								
Casual Hire of Sportsground								
Without facilities half day	half day (8am to 1pm or 1pm-6pm)	\$	175.00	\$	175.00	Υ		0%
Without facilities full day	full day (8am-6pm)	\$	275.00	\$	275.00	Υ		0%
Half Day Event	Tan day (Cann Spin)	Ť		Ť				
Community Rate	half day	\$	625.00	s	625.00	Υ		0%
Under 1000 people - Commercial Rate	half day	\$	2,500.00	\$	2,500.00	Υ		0%
Bump in / Bump out	·	Н	alf of the fee	Н	alf of the fee	Υ		N/A
Full Day Event							-	
Community Rate	full day	\$	1,250.00	s	1.250.00	Υ		0%
Under 1000 people - Commercial Rate	full day	\$	5,000.00			Υ		0%
Bump in / Bump out		Н	alf of the fee	Н		Υ		
Floodlights	per hour	s	275.00	s	276.00	Υ		0%
LEEDERVILLE OVAL CONCERTS / COMMERCIAL EVENTS	,	Ė		Ė				
Event Application Fee	per booking	\$	500.00	s	500 00	Υ	Local Govt Act 1995 S6.16	0%
1000 - 5000 patrons	per day	\$	7,900.00			Y	1993 30.10	0%
5000 - 12000 patrons	per day	S	12,600.00			Y		0%
Bump-in/Bump-out	per day	-	alf of the fee	-		-		0.0
BONDS / CANCELLATION / ADMINISTRATION FEES - SPORTSGROUP			idii oi dio ioo		un or the 100			N/A
General Bond (Refundable)		\$0.	00 min-\$5,000 max	\$0.		N		N/A
Event Bond (Refundable)		\$	\$500 min- 15,000 max	00.00 \$ 5,000.00 Y fee Half of the fee Y 75.00 \$ 276.00 Y 00.00 \$ 500.00 Y 00.00 \$ 7,900.00 Y 00.00 \$ 12,600.00 Y Half of the fee Y 5,000 \$0.00 min-\$5,000 max n-nax \$500 min- \$15,000 max N			N/A	
Cancellation fee - once booking has been completed and confirmation sent	per booking	\$	20.00			Υ		0%
Late booking fee - booking taking place within 24 hours of event/meeting	per booking	\$	20.00	\$	20.00	Υ		0%
Extra Key		\$	25.00	\$	25.00	Υ		N/A
Unauthorised use of halls and/or reserves (prior permission or confirmation not given by Council)			plicable usage e plus 100% penalty		plicable usage e plus 100% penalty	Υ		N/A

	2019/20		2020/21	GST	Reference (Act, Regulation, Local Law, Policy)	Fee Comparison % Change
BEATTY PARK LEISURE CENTRE FEES						
ADMISSION TO POOL PREMISES AND USE OF POOL						
A person 16 years of age and above	\$ 7.20) \$	7.20	Υ		0%
A person 5 years of age and under 16 years of age	\$ 4.50) \$	4.50	Υ		0%
A child aged 3 or 4 years of age (Pre-schooler)	\$ 2.50) \$	2.50	Υ		0%
A child 0-2 years of age (Baby)	Free		Free	N		
Any person under the control of a City of Vincent licensed swimming coach (Trainer)	\$ 4.00	\$	4.00	Υ		0%
A pensioner/senior card holder	\$ 4.50) \$	4.50	Υ		0%
Full time students producing proof of student status	\$ 5.50) \$	5.50	Υ		0%
Family Pass (2 Adults, 2 Children or 1 Adult, 3 Children or 1 Spectator, 4 children)	\$ 18.00	\$	18.00	Υ		0%
Extra Child	\$ 3.00) \$	3.00	Υ		0%
Child - Weeknights 6.30pm to 9pm	\$ 3.00) \$	3.00	Υ	Local Govt Act	0%
Family - Weeknights 6.30pm to 9pm	\$ 10.00) \$	10.00	Υ	1995 S6.16	0%
Locker hire (wallet locker casual rates)	From \$1.00		From \$1.00	Υ		N/A
Hire of swim aids	\$ 2.00) \$	2.00	Υ		0%
Shower fee	\$ 3.00) \$	3.00	Υ		0%
Bike cage fee	\$ 5.00) \$	5.00	Υ		0%
Sauna/Spa/Steam Room/Swim	·					
Adult	\$ 12.00) \$	12.00	Υ		0%
Pensioner/Senior	\$ 8.50) \$	8.50	Υ		0%
Student	\$ 10.50) \$	10.50	Υ		0%
Upgrade Swim to Sauna/Spa/Steam Room						
Adult	\$ 4.80) \$	4.80	Υ		0%
Pensioner/Senior	\$ 4.00) \$	4.00	Υ		0%
Student	\$ 5.00) \$	5.00	Υ		0%
FITNESS CLASSES						
Group Fitness/Swim - 1 hour or 45 minute class	\$ 17.00) \$	17.00	Υ		0%
Group Fitness/Swim - 30 minute class	\$10.00 to \$20.0	00 \$	10.50	Υ		N/A
Aqua Fitness/Swim	\$ 17.00) \$	17.00	Υ		0%
Cycling Fitness	\$ 17.00) \$	17.00	Υ		0%
Fitness Class (Pensioner/Senior)	\$ 10.00) \$	10.00	Υ		0%
HEALTH & FITNESS						
Casual Gym/swim	\$ 17.00	-	17.00	Υ		0%
Casual Gym/swim (Pensioner/Senior)	\$ 10.00) \$	10.00	Υ		0%
Casual Gym/swim/spa/sauna/steam room	\$ 21.80) \$	21.80	Υ		0%
Casual Gym/swim/spa/sauna/steam room (Pensioner/Senior)	\$ 14.00) \$	14.00	Υ		0%
Casual appraisal or workout with gym instructor	\$ 60.00	-	60.00	Υ	Local Govt Act 1995 S6.16	0%
Energy Wise (Seniors Program) per session	\$ 10.00		10.00	Υ	1333 30.10	0%
Energy Wise (Seniors Program) per term - 20 sessions pass	\$ 170.00) \$	170.00	Υ		0%
Personal Training 1 to 1						
½ hour session - member & non-member	\$ 50.00		50.00	Υ		0%
1 hour session - member	\$ 80.00	_	80.00	Υ		0%
1 hour session - non-member	\$ 85.00) \$	85.00	Υ	-	0%
Personal Training 2 to 1						
1 hour session - member	\$ 50.00	_	50.00	Y	-	0%
1 hour session - non-member	\$ 60.00) \$	60.00	Υ	_	0%
Personal Training group session (4+ participants)					-	
1 hour session - member	\$ 30.00	_	30.00	Y	-	0%
1 hour session - non-member	\$ 35.00) \$	35.00	Υ		0%

	2	9019/20	2	020/21	GST	Reference (Act, Regulation, Local Law, Policy)	Fee Comparison % Change
BEATTY PARK LEISURE CENTRE FEES							
FULL MEMBERSHIP							
Individual 12 months	\$	990.00	\$	990.00	Υ		0%
Individual 12 months - Pensioner/Senior discount 15%	\$	841.50	\$	841.50	Υ	1	0%
Individual 12 months - Student discount 10%	\$	891.00	\$	891.00	Υ	1	0%
Individual 12 months - Ratepayer discount 10%	\$	891.00	\$	891.00	Υ	1	0%
Individual 3 months	\$	384.00	\$	384.00	Υ		0%
Individual 3 months - Pensioner/Senior discount 15%	\$	326.40	\$	326.40	Υ	Local Govt Act	0%
Individual 3 months - Student discount 10%	\$	345.60	\$	345.60	Υ	1995 S6.16	0%
Individual 3 months - Ratepayer discount 10%	\$	345.60	\$	345.60	Υ		0%
Individual 1 month	\$	136.00	\$	136.00	Υ		0%
Individual 1 month - Pensioner/Senior discount 15%	\$	115.60	\$	115.60	Υ		0%
Individual 1 month - Student discount 10%	\$	122.40	\$	122.40	Υ		0%
Individual 1 month - Ratepayer discount 10%	\$	122.40	\$	122.40	Υ	-	0%
Pool only membership	,		-				
Individual 12 months	\$	656.00	\$	656.00	Υ		0%
Individual 12 months - Pensioner/Senior discount 15%	\$	557.60	\$	557.60	Y	-	0%
Individual 12 months - Student discount 10%	\$	590.40	\$	590.40	Y	-	0%
Individual 12 months - Statepayer discount 10%	\$	590.40	\$	590.40	Y	-	0%
Individual 3 months	\$	252.50	\$	252.50	Y	-	0%
Individual 3 months - Pensioner/Senior discount 15%	\$	214.65	\$	214.65	Y		0%
Individual 3 months - Pensioner/Seriior discount 15%	\$		\$		Y	Local Govt Act 1995 S6.16	0%
		227.25		227.25		1555 50.10	
Individual 3 months - Ratepayer discount 10%	\$	227.25	\$	227.25	Y	-	0%
Individual 1 month	\$	91.00	\$	91.00	Y		0%
Individual 1 month - Pensioner/Senior discount 15%	\$	77.35	\$	77.35	Y	-	0%
Individual 1 month - Student discount 10%	\$	81.90	\$	81.90	Y	_	0%
Individual 1 month - Ratepayer discount 10%	\$	81.90	\$	81.90	Υ		0%
Monthly Debiting Membership *Direct debit plan. Payment is taken monthly. Our direct debit is processed once a m Administration Fee	onth from a non	ninated bank	accoui	nt or credit o	eard.		
Suspension Fee	\$		\$		Y	-	
Full Membership Monthly	\$	86.55	\$	86.55	Y	-	0%
' '	\$	73.60	\$	73.60	Y	-	0%
Full Membership Monthly - Pensioner/Senior discount 15%	\$		\$	77.90	Y	Land Cout Art	0%
Full Membership Monthly - Student discount 10%		77.90			Y	Local Govt Act 1995 S6.16	
Full Membership Monthly - Ratepayer discount 10%	\$	77.90	\$	77.90		1555 00:10	0%
Pool only Direct Debit	\$	55.45	\$	55.45	Y	-	0%
Pool only Direct Debit - Pensioner/Senior discount 15%	\$	47.13	\$	47.13	Y	-	0%
Pool only Direct Debit - Student discount 10%	\$	49.90	\$	49.90	Y		0%
Pool only Direct Debit - Ratepayer discount 10% Fly in Fly Out Direct Debit - 50% discount on normal rate(max 6 months - proof of employment required)	\$	49.90 43.27	\$	49.90 43.27	Y	_	0%
Child Pool only membership							
Individual 6 months	\$	240.00	\$	240.00	Υ		0%
Pool only Direct Debit	\$	40.00	\$	40.00	Y	1	0%
Direct Debit Membership Monthly with Personal Training	Ψ	40.00	•	-70.00	<u>'</u>		- 70
1 session per week (30 minute)	\$		\$		Υ	-	N/A
2 sessions per week (30 minute)	\$		\$		Y	-	N/A
Corporate Memberships (minimum of 5 people join together)	9		4		'	-	14/73
12 months	\$	848.31	\$	848.31	Υ	Local Govt Act	0%
	\$	70.69	\$	70.69	Y	1995 S6.16	
Ongoing Direct Debit payment (minimum 12 months) Seniors/Pensioners Off Peak Memberships (10am to 3pm Mon to Fri, 10am to c Entertainment book cannot be used with this offer	lose Sat, All de	ay Sunday a	nd Pul	olic Holiday	rs) -		0%
12 month Full Membership	\$	504.90	\$	504.90	Υ		0%
Full Membership Direct Debit monthly	\$	44.16	\$	44.16	Υ]	0%
12 month Pool membership	\$	334.56	\$	334.56	Υ		0%
Pool only Direct Debit monthly	\$	28.27	\$	28.27	Υ		0%

		2019/20		2020/21	GST	Reference (Act, Regulation, Local Law, Policy)	Fee Comparison % Change
BEATTY PARK LEISURE CENTRE FEES							
Off Peak Memberships (10am to 3pm Mon to Fri, 10am to close Sat, All day	Sunday and Publ	ic Holidays).	Ente	rtainment bo	ok		
cannot be used with this offer 12 month Full Membership	\$	594.00	\$	594.00	Υ		0%
Full Membership Direct Debit monthly	\$	51.93	\$	51.93	Y		0%
12 month Pool membership	\$	393.60	\$	393.60	Y		0%
Pool only Direct Debit monthly	\$	33.27	\$	33.27	Y		0%
Renewing Member	•	00.21		00.27			0.70
12 months - full (12.5% discount)	\$	866.25	\$	866.25	Υ		0%
12 months - pool (12.5% discount)	\$	574.00	\$	574.00	Υ		0%
Lost Card fee (Member or Swim School)	\$	5.00	\$	5.00	Υ		0%
Special Promotions			-			Local Govt Act	
2 for 1 promotions		✓		✓	Υ	1995 S6.16	N/A
10-25% discount promotions on any BPLC fee at BPLC Managers		_		_	Υ		N/A
discretion to achieve budget							
5/7 day free trial		✓		·	Υ		N/A
12 months - direct debit (10% discount - one time only conditions apply)		✓		✓	Υ		N/A
No administration fee on membership							N/A
Gym retention challenges (\$80 to \$150 per challenge)		✓		· ·	Υ		N/A
Over 70, 80 and 90 yrs, up to 50% discount on membership fees		✓		·	Y		N/A
Multi Entry Cards (valid for 3 years from date of purchase)					•		1071
Adult Swim							
10 entries	\$	63.00	\$	63.00	Υ		0%
20 entries	\$	119.00	\$	119.00	Y		0%
Child Swim (5 to 15yr old)	Ψ	110.00	Ů	110.00			070
10 entries	\$	38.00	\$	38.00	Υ		0%
20 entries	\$	72.00	\$	72.00	Y	-	0%
Pensioner/Senior Swim	Ψ	72.00		12.00	•		070
10 entries	\$	38.00	\$	38.00	Υ	Local Govt Act	0%
20 entries	\$	72.00	\$	72.00	Y		0%
Student Swim		72.00				1995 S6.16	
10 entries	\$	49.50	\$	49.50	Υ	-	0%
20 entries	\$	93.50	\$	93.50	Y		0%
Trainers			-		_		
10 entries	\$	36.00	\$	36.00	Υ		0%
20 entries	\$	68.00	\$	68.00	Y	1	0%
50 entries	\$	170.00	S	170.00	Υ		0%
Adult Swim/Sauna/Spa/Steam Room	1		-				
10 entries	\$	108.00	\$	108.00	Υ		0%
20 entries	\$	204.00	\$	204.00	Υ		0%
Pensioner Swim/Sauna/Spa/Steam room	1 +	_,	-				
10 entries	\$	76.50	S	76.50	Υ		0%
20 entries	\$	144.50	\$	144.50	Y		0%
Student Swim/Sauna/Spa/Steam room	1		-				
10 entries	\$	94.50	\$	94.50	Υ		0%
20 entries	\$	178.50	\$	178.50	Y		0%
Group Fitness/Swim (30 minute class)	,		-				
10 entries	\$	90.00	\$	90.00	Υ	Local Govt Act	0%
20 entries	\$	170.00	\$	170.00	Y	1995 S6.16	0%
Group Fitness/Swim (1 hour or 45 minute class)	1 .		-		-	1	
10 entries	\$	153.00	\$	153.00	Υ	-	0%
20 entries	\$	289.00	\$	289.00	Υ		0%
Aqua Fitness/Swim							
10 entries	\$	153.00	\$	153.00	Υ		0%
20 entries	\$	289.00	\$	289.00	Υ		0%
Gym/Swim							
10 entries	\$	153.00	\$	153.00	Υ		0%
20 entries	\$	289.00	\$	289.00	Υ	1	0%

		201	19/20		2020/21	GST	Reference (Act, Regulation, Local Law, Policy)	Fee Comparison % Change
BEATTY PARK LEISURE CENTRE FEES								
RPM/Swim								
10 entries		\$	153.00	\$	153.00	Υ		0%
20 entries		\$	289.00	\$	289.00	Υ		0%
Fitness Class/Swim (Pensioner/Senior) or Gym/Swim (Pensioner/Sen	ior)							
10 entries		\$	90.00	\$	90.00	Υ		0%
20 entries		\$	170.00	\$	170.00	Υ		0%
Personal Training 1 to 1 (1/2 hour session)								
10 sessions – member/non-member - Discount 15%		\$	425.00	\$	425.00	Υ		0%
20 sessions – member/non-member - Discount 20%		\$	800.00	\$	800.00	Υ		0%
Personal Training 1 to 1 (1 hour session)								
10 sessions - member		\$	680.00	\$	680.00	Υ	-	0%
20 sessions - member			1,280.00	\$	1,280.00	Υ	1	0%
10 sessions - non-member		\$	722.50	\$	722.50	Y	1	0%
20 sessions - non-member			1,360.00	\$	1,360.00	Y	Local Govt Act	0%
Personal Training 2 to 1 (1 hour session)		1 7	,	,	.,		1995 S6.16	- 7*
10 sessions - member		\$	425.00	\$	425.00	Υ	-	0%
20 sessions - member		\$	800.00	\$	800.00	Y	-	0%
10 sessions - non-member		\$	510.00	\$	510.00	Y	-	0%
20 sessions - non-member		\$	960.00	\$	960.00	Y	-	0%
Special group training programs (i.e. Bootcamps, challenges, 4+ part	icinante)	Ψ	300.00	Ψ	300.00	'	-	070
10 sessions - member	icipuntaj	\$	250.00	\$	250.00	Υ	-	0%
20 sessions - member		\$	400.00	\$	400.00	Y	-	0%
10 sessions - non-member		\$	300.00	\$	300.00	Y		0%
20 sessions - non-member		\$	500.00	\$	500.00	Y		0%
Zo sessions - non-member Crèche		Φ	500.00	Φ	500.00	1	-	0.76
10 entries - member		· C	25.00	6	25.00	V	-	0%
		\$	25.00	\$	25.00 50.00	Y		0%
20 entries - member VACATION CLASSES/IN TERM CLASSES		Ф	50.00	\$	50.00	ĭ		0%
In term Swimming		· C	2.50	6	2.50		-	00/
Term 1 & 4		\$	3.50	\$	3.50	N	-	0%
Term 2 & 3		\$	3.00	\$	3.00	N		0%
CRÈCHE (PER 1.5 HR SESSION)		•	7.00	•	7.00		Local Govt Act 1995 S6.16	201
Non-member - 1st child		\$	7.00	\$	7.00	Y	1995 30.10	0%
Non-member - 2nd child		\$	6.00	\$	6.00	Y	-	0%
Member - 1st child		\$	2.50	\$	2.50	Y		0%
Member - 2nd child		\$	2.00	\$	2.00	Υ		0%
CARNIVAL FEES		-						
Carnival entry fee (School Child & Adult Swimmer)		\$	4.00	\$	4.00	Υ	-	0%
Carnival entry fee (Adult Spectator)		\$	1.00	\$	-	Υ		-100%
LANE/POOL FEES							-	
Clubs/Groups/Carnivals								
12m lane	per hour	\$	7.25		Not available	Υ		N/A
25m lane	per hour	\$	14.25	\$	14.25	Υ		0%
50m lane	per hour	\$	16.25	\$	16.25	Υ		0%
30m Pool								
Lane	per hour	\$	14.00	\$	14.00	Υ	Local Govt Act 1995 S6.16	0%
Half pool	per hour	\$	34.00	\$	34.00	Υ		0%
Whole pool	per hour	\$	51.25	\$	51.25	Υ		0%
Commercial use & casual Use by licensed coach								
25m and 50m	Per hour	\$	31.25	\$	31.25	Υ		0%
30m Pool	Per hour	\$	25.00	\$	25.00	Υ		0%
12m lane	Per hour	\$	13.50	1	Not available	Υ		N/A
Commercial Swimming/Coaching Fee						-		
50m pool (lane per month)	Up to 150 hr/mth	\$	270.00	\$	270.00	Υ		0%

		2019/20		2020/21	GST	Reference (Act, Regulation, Local Law, Policy)	Fee Comparison % Change
BEATTY PARK LEISURE CENTRE FEES							
ROOM HIRE							
Indoor Cycling Room							
Community Group (RPM Class)		\$ 120.00	\$	120.00	Υ		0%
Commercial Group		\$120 - \$350		\$125 - \$360	Υ	1	
Group Fitness Room (Studio 2)						-	
Community Group	per hour	\$ 45.00	\$	45.00	Υ	-	0%
Commercial Group	per hour	\$ 70.00	\$	70.00	Υ	-	0%
Club Room	•					-	
Community Group	per hour	\$ 35.00	\$	35.00	Υ	-	0%
Commercial Group	per hour	\$ 60.00	\$	60.00	Υ	-	0%
Crèche Room			-				
Community Group	per hour	\$ 35.00	\$	35.00	Υ		0%
Commercial Group	per hour	\$ 60.00	\$	60.00	Υ		0%
Lounge Café (Exclusive Use)			-				
Community Group	per hour	\$ 18.00	\$	18.00	Υ		0%
Commercial Group	per hour	\$ 25.00	\$	25.00	Υ		0%
Wellness Rooms (2 Rooms)	,						
Community Group	per hour	\$ 16.00	\$	16.00	Υ		0%
Commercial Group	per hour	\$ 25.00	\$	25.00	Υ	Local Govt Act	0%
Film/Camera Shoot	,					1995 S6.16	
Venue hire (during standard hours and applies to commercial operator only - does not include pool or room hire which are applicable at norma charges		\$ 125.00	\$	125.00	Υ	-	0%
Entry (per person)		\$ 10.00	\$	10.00	Υ		0%
Meeting beyond normal closing hours							
First 2 hours		\$ 150.00	\$	150.00	Υ		0%
Thereafter		\$ 200.00	\$	200.00	Υ		0%
Additional staff hire costs							
Centre Supervisor	per hour	\$ 70.00	\$	70.00	Υ		0%
Lifeguard	per hour	\$ 45.00	\$	45.00	Υ		0%
Group Fitness Instructor	per hour	\$ 40.00	\$	40.00	Υ	1	0%
Health and Fitness staff	per hour	\$ 65.00	\$	46.00	Υ	1	-29%
Café staff	per hour	\$ 45.00	\$	45.00	Υ	1	0%
Security Staff (min 2 persons - per person per hour rate)	per hour	\$ 55.00	\$	55.00	Υ	1	0%
Equipment Hire						1	
Marquee hire /per day		\$ 10.00	\$	10.00	Υ	1	0%
Projector hire /per day		\$ 35.00	\$	35.00	Υ	1	0%

	2	2019/20	20	020/21	GST	Reference (Act, Regulation, Local Law, Policy)	Fee Comparison % Change
BEATTY PARK LEISURE CENTRE FEES							
LEARN TO SWIM PROGRAMME							
Direct debit admin fees							
Initial setup fee (all new enrolments)	\$	10.00	\$	10.00	N		0%
Renew setup fee (re-joining students)	\$	5.00	\$	5.00	N		0%
Adults							
One lesson per week	\$	20.00	\$	20.00	N		0%
Adult multicultural	\$	15.00	\$	15.00	N		0%
Children (Direct debit 4 weekly billing)							
One lesson per week	\$	16.95	\$	16.95	N		0%
Second child	\$	15.75	\$	15.75	N		0%
3 or more children	\$	15.75	\$	15.75	N		0%
2nd lesson per week for same student	25%	discount	25% discount		N		
Pensioner/Senior discount (only one discount can be applied)	15%	discount	15% discount		N	Local Govt Act	
One on one (Special needs)	\$	29.00	\$	29.00	N	1995 S6.16	0%
One on one	\$	50.00	\$	50.00	N		0%
Angelfish first enrolment	\$	16.95	\$	17.00	N		0%
Squad (60 min session)	'						
One (1) session per week	\$	-	\$	-	N		N/A
Pool entry for current Swim School members outside lessons (normal fees apply for accompanying adults and children)		Free		Free			N/A
Special Promotions (Swim School)						1	
2 for 1 promotions		✓		✓	Υ	1	N/A
Free trial (First lesson free)		✓		✓	Υ	1	N/A
No administration fee on Swim School membership		✓		✓	Υ	1	N/A

FINANCIAL HARDSHIP GUIDELINES — RA CITY OF VINCENT



RESPONSIBLE DIRECTORATE	COMMUNITY AND BUSINESS SERVICES
RESPONSIBLE TEAM	Rates
RESPONSIBLE OFFICER	Senior Rates Officer
AFFECTED TEAMS	Nil
RELATED POLICY / LEGISLATION	Section 6.51 of the <i>Local Government Act 1995</i> (the Act.)
/ LOCAL LAW	Section 6.12 of the <i>Local Government Act 1995</i> (the Act.)
	Section 6.45 of the <i>Local Government Act 1995</i> (the Act.)
	Policy 1.2.13 – Recovery of Debts, Rates and Service Charges
RELEVANT DELEGATIONS	2.2.21 – Agreement as to payment of rates and service charges.
SUPPORTING DOCUMENTS / FORMS	Financial hardship application form

OBJECTIVE

The purpose of this document is to provide guidance and support to ratepayers experiencing financial hardship.

SCOPE

These guidelines apply to financial hardship related to:

- 1. Outstanding rates and service charges as at 30 June 2020;
- 2. Rates and service charges levied for the 2020/21 financial year,
- 3. Rates and services charges occurring for the period of time that the Local Government (COVID-19 Response) Ministerial Order 2020 remains effective (SL 2020/67 - Gazetted 8 May 2020); and
- 4. All ratepayers experiencing financial hardship regardless of their status, be they a resident, property owner, or tenant.

CM D20/91104 Page | 1 of 6

FINANCIAL HARDSHIP GUIDELINES — RA CITY OF VINCENT



WHAT IS FINANCIAL HARDSHIP?

You will be considered to be in financial hardship if paying your rates and service charges will affect your ability to meet your basic living needs. That is, you have the intention, but not the capacity to pay.

Financial hardship may be caused by:

- The loss of your (or a family member's) primary income;
- Separation or divorce from your spouse;
- Loss of a spouse or loved-one;
- Domestic or family violence;
- Physical or mental health problems;
- A chronic medical condition:
- Budget management difficulties arising from a low income; or
- Other unforeseen factors affecting your capacity to pay, such as a reduction in income or an increase in non-discretionary spending.

TEMPORARY FINANCIAL HARDSHIP

City of Vincent ratepayers experiencing payment difficulties due to a sudden and/or temporary change in circumstances that adversely affect their finances.

You may have the capacity to pay, but need immediate flexibility. We can assist by offering:

- An immediate extension of time to pay, of up to 6 months; and/or
- A customised payment plan.

IDENTIFYING RATEPAYERS IN FINANCIAL HARDSHIP

If you think you may be experiencing financial hardship we encourage you to contact us as soon as possible. If you have been assessed by a financial counsellor they can contact us on your behalf.

The following indicators are considered by the City of Vincent when determining whether a ratepayer is experiencing financial hardship:

- Recently unemployment or under-employed (i.e. having hours significantly reduced);
- Significant life events such as serious illness, a relationship breakdown, or death in the family;
- Unanticipated circumstances such as caring for and supporting extended family;
- Significantly lower income or loss of income;
- Total income after tax (take home pay) and other financial commitments;
- The total number of children or dependents involved;
- Eligibility for Government funded concessions;
- Advice has been received from an independent financial counsellor; and
- Domestic or family violence.

CM D20/91104 Page | 2 of 6

FINANCIAL HARDSHIP GUIDELINES – RA



Although the above list displays indicators of possible hardship, each situation is treated with sensitivity and understanding according to the individual circumstance.

Ratepayers are to provide all relevant information and documentation that can assist the City to assess the hardship relief request.

PAYMENT PLANS

If you need flexibility with paying your rates, contact the City on 9273 6000.

STEP 1 Submit a Financial Hardship Assistance request

We will provide you with a payment plan that suits you. This may include an extension of time to pay by up to 6 months.

There are no fees or charges applied to a payment plan.

STEP 2 6 month review

Do you need a new or revised payment plan, or a further 6 months to pay?

We will work with you to customise a payment plan that suits you.

STEP 3 Do you need further assistance?

If you are still struggling to meet the requirements of your payment plan at 6 months, you may need further assistance.

The City will assess if you are entitled to assistance through the City of Vincent's Financial Hardship Fund.

We will also assist you to connect with financial support services provided by Federal and State Government agencies.

If we determine you are in financial hardship we will offer you more time to pay your account or have you enter into a payment plan. A payment plan is an agreement between you and the City, where we agree to receive a certain amount of money in regular instalments over an agreed timeframe.

We will involve you and your financial counsellor (if applicable) in setting up a payment plan.

We will work with you to create a payment plan based on how much you can afford to pay and determine a realistic amount based on your individual circumstances.

Some ratepayers may require payment plans on an annual basis.

The payment plan will:

- Have an agreed end date;
- Involve regular weekly, fortnightly or monthly payments;
- Require full payment of the current and existing amounts owing; and
- Be made by a direct debit payment from your bank account.

Page | 3 of 6 CM D20/91104

FINANCIAL HARDSHIP GUIDELINES — RA CITY OF VINCENT



Having problems meeting the requirements of your payment plan?

If your circumstances change and you expect this to impact your ability to meet the terms of your agreement, we ask you to contact the City immediately.

The City may review and revise your payment plan if necessary. If our review indicates you are unable to meet your obligations under the plan it will be revised.

If you do not adhere to the terms of the arrangement, reasonable efforts will be made to contact you before we take further action.

A payment plan may not be offered if you have previously had two payment plans cancelled because of non-payment.

WAIVER OF DEBT, INTEREST AND ADDITIONAL CHARGES

If the City determines that you are in financial hardship, your payment plan will include the following concessions:

- The payment plan will not attract penalty interest or additional charges; and
- Debt recovery will cease while the payment plan is in place.

PAYMENT PLANS FOR LANDLORDS AND COMMERCIAL PROPERTY **OWNERS**

The City understands that COVID-19 restrictions have placed financial pressure on our local businesses.

If you are having payment difficulties for any reason, including economic downturn arising from COVID-19, or your business is experiencing financial hardship, please contact the City to make a suitable payment plan. We will ask you for supporting evidence of your financial situation to assist in preparing the plan.

Have you received your rates notice?

On request, the City will forward your rates notice to your real estate agent or tenant. By doing so you authorise us to discuss the payment of the rates notice with them.

Your liability to pay the rate notice is not affected when it is forwarded to a third party on your request. If the rates remain unpaid, we will make reasonable efforts to contact you, and then commence formal recovery action.

DEBT RECOVERY

We will suspend our debt recovery processes:

- While we are assessing if you are experiencing financial hardship or payment difficulties;
- If you are complying with the payment plan agreed with the City.

If you are unable to make payments in accordance with the agreed payment plan, it is important that you contact us to renegotiate the plan.

If you have failed to make the agreed payments on at least two occasions, we will make reasonable attempts to contact you and discuss your payment situation, before commencing debt recovery.

Page | 4 of 6 CM D20/91104

FINANCIAL HARDSHIP GUIDELINES – RA



If you are contacted about your outstanding rates or service charges, we will advise you of the Recovery of Debt and Service Charge Policy and the process for making a Financial Hardship Application.

The City reserves the right to commence debt recovery, including registering a charge on your property for any outstanding arrears balance, if you do not meet your payment obligations.

COMMUNICATION AND CONFIDENTIALITY

The City will maintain confidential communications at all times.

At your request, we can communicate with a nominated support person or another third party, about the payment of your rates notice.

FINANCIAL CRISIS

Some ratepayers may be experiencing a degree of financial crisis that requires financial support beyond the scope of these guidelines.

The City will assist you to connect with financial support services provided by Federal and State Government agencies.

We encourage you to seek the advice of an independent financial counsellor who can assist you to create a financial plan to suit your circumstances. Financial counsellors provide free, confidential and independent information to help you take control of your financial situation. You can find a financial counsellor by visiting www.financialcounsellor.org or emailing admin@fcawa.org.

If you are unable to visit a face-to-face financial counsellor in person, you can call the National Debt Helpline on 1800 007 007.

The City also has a strong relationship with local charitable organisations who can provide you with immediate financial assistance.

Page | 5 of 6 CM D20/91104

FINANCIAL HARDSHIP GUIDELINES – RA



DEFINITIONS

Term	Definition
Financial Hardship	An ongoing state of financial disadvantage in which the ratepayer is struggling to meet their normal financial obligations, and meet some of all of the financial hardship criteria.
Payment Plan	A payment plan is an agreement between ratepayer and the City where we agree to receive a certain amount of money in regular instalments over an agreed timeframe.
Payment Options	Direct debit, BPay, Telephone, Mail or POST Bill pay.
Fees and Charges	Includes waste collection fees and the State Government's emergency services levy.
Penalty Interest	An amount of interest charged by the City for overdue payment of rates, fees and charges.
Rates Officer	Means any person at the City of Vincent who is suitably trained to assess and apply the City's rates levy, and to assess and apply the financial hardship guidelines.
Ratepayer	A person liable for rates and charges levied on a property under the Local Government Act 1995. This includes residential and business properties.

Page | 6 of 6



COMMUNITY SUBMISSIONS

Intention to Implement Differential and Minimum Rates for 2020/21

Section 6.36(1) Local Government Act 1995

Electors and ratepayers were invited to make submissions on the proposed Differential and Minimum Rates for 2020/21.

The public notice was advertised in the following local newspapers:

- Perth Voice Saturday, 27 June; and
- Vincent Reporter Thursday, 25 June.

Additionally, the information was published on the following website pages:

- News item/public notice https://www.vincent.wa.gov.au/news/
- Rates information page https://www.vincent.wa.gov.au/council/rates/rates-information.aspx

Submissions were required to be made in writing and provided by 5pm 17 July 2020.

Five (5) submissions were received and are detailed below.

SUBMISSION 1:

Received in two parts:

1st email dated 04/07/20

Frankly speaking, I am very worried about the proposed Rate in the dollar value. I can't fully judge what this means to me as I don't know what the new GRV looks like but it would possibly mean a 20% increase in rates at a time where everybody is doing it tough. I also don't know that 'vacant - residential' is particularly fair as the people who own the eyesores in Brisbane St have little incentive to either sell or bring properties up to scratch.

The City should look whether many of the free community service ought to be kept free or whether some can be converted to pay per use. I feel that this is being subsidised by rate payers that may not benefit from it. Our street (Amy and Ruth) gets cleaned once a year and other that rubbish collection and parks/open spaces there is not much that we personally use.

My annual rates will potentially reach \$3k now and I am not sure whether I'd be better off moving somewhere else as this is unaffordable.

I also find your claim that Vincent has low rates quite infuriating. This needs to be seen in the context of the demographics in the suburb and the average house. If I compare this with someone like South Perth for instance I see the true picture emerging.

I am not sure what the answer is but there is a limit to what rate payers will tolerate. If you can't find other revenue streams you might have to consider pay per service alternatives.

I might be worried for no reason but I was shocked to see these values.

2nd email dated 15/07/20

Thanks for your email and the information on my GRV, I appreciate it.

I have had time to rethink and I in my view there are three issues for council to consider:

Rate Rises

The GRV determines the Gross Rental Value which is an indication of the income potential and rates should be set in relation to this. Increasing the cents in the dollar value to the point where Council ends up with the same income is effectively a rate increase. There no longer is a relationship between the major economic indicator being the value of the property and the rates. This is wrong in my book.

It is clear to me that Council can't shed cost from one year to the other when GRV's are adjusted but there needs to be a plan on how to restore the relation between GRV and rates in years to come. This may require a complete rethink. Failing this, WA can abolish the current system as it is rendered ineffective and Council sets rates in a more linear fashion.

2. Community Services

You provide a lot of services free of charge that probably would need to move to a pay-per-use system to make it fair. Also, Council needs to look at other revenue streams outside of rates revenue.

3. Differential Rates

There are a lot of dilapidated properties and empty commercial properties around (some have been empty forever). Differential rates should provide an incentive for owners to take action i.e. if there is no intention so reduce rent or refurbish (not redevelop!) and hence rates for the properties should reflect this i.e. penalise the owner accordingly. We are almost in a state like Hong Kong where there is no incentive to reduce rent.

SUBMISSION 2:

Submission received on 5 July 2020 and reads:

I am sorry you are experiencing stress with managing the budget due to the impact of Covid 19 and the impact of the long overdue revaluation of the GRV (Gross Rental Value, which determines the basis of our rates) that has fallen in favour of ratepayers and not the council this time.

One could say the council has been in the fortunate position the past couple of years where you have been basing, charging and increasing our land rates upon old, over inflated valuation data. Data that is only reviewed every 3 years yet the council is able to review their rate in the dollar that they charge every year? How is that fair to start with?

In 2010 my parents and I subdivided one property into two green titled properties and built a lovely home of each block. At the time we did this, the rates for this property were \$1,147.51. Today after improving that same parcel of land which we paid for everything, (surveying, water corp, utilities etc.) I now pay \$3,043 (not including the fine emergency levy of \$430) for just for my half. You could basically times that by two, making it effectively \$7,000 that you are now receiving from that same parcel of land.

It feels as if we are being punished for investing in the area and building two lovely dwellings, rather than maintaining the dilapidated 1970's eyesore that was here before?

If you do the maths on that, the rate of increase is outrageous in anyone's eyes, roughly an increase of 53% per annum for the past 10 years or 530% over the past decade.

I understand that what you are now proposing, (not by reading what is on your website as I do not have a law degree, from how it reads on the website nothing is changing with my rates, particularly where it states "Despite the challenges, we remain committed to a zero increase in total rates revenue and a zero increase in fees and charges.") by ringing and asking the rates accounts clerk "how much will my rates be for 20/21?" I found out that there will be a further increase of \$300 per annum on my property alone?!

I feel I am continually subjected to unrealistic demands of the council in regards to rate increases, even during times of National and International duress you still wish to increase the rates? Nearly every government department, bank, utility provider and large institution has applied a moratorium of freezing rates right now and certainly no increases in pricing during this financially difficult time for many.

I think your proposal to increase the rate in the dollar for some right now, is not well considered at all. I for one am financially disadvantaged by your upcoming proposals.

If your blanket calculations are freezing and reducing rates for some and increasing rates for others, then there is a discrepancy there that needs to be addressed, as you are continually discriminating against me by my falling outside of your typical guidelines and I request you address this matter immediately.

I want my rates to decrease in line with others, just as my property valuation has dramatically decreased in North Perth over the past decade.

SUBMISSION 3:

Submission was received on 5 July 2020 and reads:

To encourage development/population growth and stop land hoarding I'm all for an increase in tax for vacant residential. To encourage growth in small business I'm for an increase in tax for vacant commercial.

SUBMISSION 4:

Submission was received on 15 July 2020 and reads:

I support the decision to not increase rates in light of the current deflationary environment and economic hardship being suffered across the city. However it is hard to comment further without seeing a budget. To comment on the rates (revenue side of the cashflow statement) I think it's important to also have information on the expense side of the cashflow statement. For example, does the city plan to run a deficit this year? Have costs gone down due to suspended services? Are services being cut? Normally the City would release a financial year budget well before this time of year. I understand that there is a lot of uncertainty at the moment but I still think it's important for ratepayers to understand the assumptions that have been made. Given the uncertainty perhaps multiple budget scenarios could have been presented.

SUBMISSION 5:

Submission was received on 17 July 2020 and reads:

This year I felt compelled to respond to the open consultation for the 2020/21 rates setting to voice my concern over the hardship that an unprecedented <u>18.9%</u> increase in residential rates will have on our entire community.

I stumbled across the consultation notice when looking for an unrelated item of information on the council website. I couldn't' recall any mention of the open consultation in the regular email mailout sent to ratepayers however, after checking, buried below the large and colourful photographs and informational text about Covid, Bulk Verge Collections and proposals for a new park, I found the single web link titled "2020/2021 Rates Setting" which would be easily overlooked by all but the most diligent readers. Whilst I don't wish to think the worst, the easily overlooked and inconspicuous web link appeared very much as though it was placed to not draw attention to this important matter but at the same time purporting to satisfy the CoV's obligation to advertise and make the community aware of the open consultation.

After reading the written materials contained in the consultation I was incensed by what I considered a blatant attempt to mislead and misinform the City's rate payers primarily by failing to

clearly set out the key information and by making anecdotal statements that were inadequately supported by any factual data.

The consultation material on the City's web site opens with a statement from our Mayor reassuring residents that the CoV understands the dire economic circumstances that all ratepayers face in light of the Covid19 pandemic and its impact on individuals financial circumstances. The Mayor gives a commitment that the CoV remains "committed to a zero increase in total rates revenue."

After reading the Mayor's statement I was left to question how our council could be so far detached from the reality of today's situation. If our Mayor genuinely had an ounce of compassion and understanding, she would know that the community needs much more from it's council than a simple freezing of revenues.

As a case in point, during the course of writing this letter, the local television news channel reported unemployment in Western Australia today reached a historic high of 8.7%. Over 138,000 Western Australians are out of work and many times more having had their hours cut dramatically. The reality of the situation is that we are still not out of the woods and more job losses are likely to follow in the coming weeks and months. Our counselors must surely be aware of these issues?

The web site and consultation makes no mention of the fact that in real terms the proposal will increase residential rates by a whopping **18.9%** over 2019/20 rates. The **18.9%** figure is conspicuous by its absence from the consultation materials.

Claims are made that two thirds of residents will be better off with no increase at all or even a drop in rates whilst the other third of ratepayers will have an increase primarily because of home improvement or renovations they have undertaken. Once again, the absence of information makes it impossible to confirm the validity of these statements however anecdotal evidence suggests the claims are not accurate.

Of 16,874 residential rateable properties in the City of Vincent, the City's own modelling shows that at least 11,000 residential properties will see an increase in real terms. The timely and much needed fall in GRV, the first in 20 years, should have led to a fall in rates for many if not all residential property owners however, the rate in the dollar increase will see those savings offset and in many cases completely wiped by the 18.9% rates increase. In spite of statements claiming that only those properties that have undergone improvements or renovations will incur a rates increase, my own experience differs. My residential property rates will increase in 2020/21 by approximately 5.5% over the 2019/20 rates in spite of a fall in my property GRV and there being no changes or improvements made since the last triennial valuation.

The consultation also points to a forecast loss of revenue from Beatty Park and Parking being significant factors as well as an unexplained link to the introduction of a mandatory code of conduct for commercial tenancies and a fall in revenues. In spite of being cited as key drivers for setting the proposed rates, no data is presented to demonstrate the real impact is in dollar terms or how the forecast loss of revenue has been calculated.

Then there is the proposal to "stabilise the rate in the dollar" for commercial properties which in plain english means NO CHANGE of the rate in the dollar from 2019/20 for commercial and vacant commercial premises. Simply put, the full benefit of any reduction in GRV will pass back to the commercial property owner as commensurate reduction in rates. This is an absolutely disgraceful proposal not least for the reason that council does not have the mandate to use ratepayers funds to subsidise commercial enterprise. There is a genuine question of legality of this approach since rates are levied for the provision of community services and infrastructure, not to subsidise private enterprise which is exactly what the proposal seeks to do.

The premise that subsiding local business by lowering commercial rates, at the same time increasing residential rates, will lift the financial pressure on our local businesses is misguided and flawed. If hit with increased rates, already cash-strapped and financially struggling residents will simply tighten their spending even further. I, like many others, will spend less at local businesses due to the increased living costs. The idea also seems to overlook the fact that most local businesses do not own the buildings, offices and factories they occupy. They are more often than not leased. The building owners are mostly large corporations or business entities who will benefit directly from the commercial rates cut. There is no way to know if any of the commercial rate cuts will actually filter down to the business operators who, when all is said and done, need customers through the doors. If the customers are no longer spending due to higher living costs, then the local business owner's problems are only made worse.

Furthermore, it is also fact that businesses are already receiving unprecedented assistance and generous subsidies and cash handouts from State and Federal Governments not limited to sweeping tax concessions, payroll tax reductions, Job Keeper allowances to retain staff and now the recently introduced "Mandatory Code of Conduct for Commercial Tenancies' gives local business the power to negotiate reduce lease rates. Conversely, the vast majority of residents receive little or no assistance from the government which begs the question, why give local businesses even more financial support than they currently receive when the vast majority of our local residents receive little or no financial support? Shouldn't the support be aimed at residents for this reason?

The proposal to fix the rate in the dollar at the 2019/20 rate for only commercial premises is not an acceptable outcome of the 2020/21 rate setting and should be wholly rejected.

Turning to the matter of the Council's revenue targets for 2020/21. In spite of a proposed revenue freeze from the 2019/20 levels, I believe there is an argument that could be mounted that revenue raised from rates already far exceeds requirements.

I recall a newspaper article in the Perth Voice dated 21st April 2017 in which Mayor Emma Cole poses for a photograph in front of a recently installed netball goal post. The newspaper article caption reads "Ask and You Shall Receive." I remember thinking to myself that the council is clearly awash with cash and actively looking for ways to spend it for fear of reaching the end of the financial year with a surplus. The newspaper article described an open invitation by the City to its residents for project ideas upon which it could spend the funds contained in it's apparently bulging coffers.

With Ms Coles address to the ratepayers and the newspaper article in mind I set about to find some comparative data upon which to support my conclusion that revenue generation and operating costs far exceed the City's needs by focusing on one of the City's consistently largest expenditure categories over the last 10 years.

In 2019/2020 the CoV budgeted approximately \$58.5 million in revenue on \$62.5 million in operating costs. Of the various expenditure categories, the \$25 million spent on "Recreation and Culture" exceeded every other major spend category by a significant margin with Transport a distant second place at \$14 million.

Recreation and Culture spend is categorised as "activities associated with public halls, recreation administration, sportsgrounds, parks and reserves. Beatty Park Leisure Centre, Vincent Library and cultural activities are included". Aside from the Library, on the surface the expenditure appears to fall into an area being largely discretionary in nature. Thinking back to the newspaper article, I expect this is exactly from where the money would be sourced to fund ad hoc projects that the Mayor invited the community to submit, among other things.

The extract below from the "MyCouncil" website shows spending on Recreation and Culture ballooned from \$15 million in 2011/2012 to the astonishing figure of \$25 million in 2019/2020, up 66% and expected to remain unchanged in 2020/2021.

ancial Year	Name	Governance	General Purpose Funding	Law, Order, Public Safety	Health	Education and Welfare	Housing	Community Amenities	Recreation and Culture	Transport	Economic Services	Other Property and Services	Total Expenditure
2010/2011	Vincent	\$2,198,501	\$461,387	\$1,073,599	\$822,428	\$1,036,369	\$0	\$7,019,387	\$15,409,603	\$9,205,279	\$948,406	\$1,447,107	\$39,622,066
2011/2012	Vincent	\$2,597,756	\$644,299	\$1,146,436	\$942,881	\$1,200,886	\$0	\$8,294,514	\$15,145,846	\$10,002,156	\$966,529	\$1,477,645	\$42,418,948
2012/2013	Vincent	\$2,263,127	\$539,358	\$1,248,138	\$1,085,800	\$1,313,527	\$0	\$8,422,997	\$18,839,646	\$11,889,464	\$720,537	\$590,220	\$46,912,814
2013/2014	Vincent	\$3,032,377	\$556,229	\$1,335,546	\$1,087,639	\$1,371,202	\$0	\$8,546,970	\$22,575,970	\$12,141,987	\$706,764	\$2,438,591	\$53,793,275
2014/2015	Vincent	\$2,565,486	\$695,252	\$1,253,980	\$1,058,758	\$1,290,551	\$0	\$8,842,025	\$22,313,848	\$12,860,706	\$678,330	\$2,384,077	\$53,943,013
2015/2016	Vincent	\$2,996,102	\$562,291	\$1,313,045	\$1,031,406	\$1,094,493	\$0	\$9,199,250	\$22,808,861	\$11,496,118	\$725,390	\$1,923,474	\$53,150,430
2016/2017	Vincent	\$3,219,212	\$656,733	\$1,257,510	\$1,153,655	\$1,137,051	\$0	\$10,144,593	\$21,386,119	\$11,613,576	\$681,758	\$1,812,486	\$53,062,693
2017/2018	Vincent	\$3,787,893	\$872,245	\$1,301,976	\$1,198,977	\$1,470,827	\$0	\$11,048,332	\$25,210,801	\$13,830,331	\$714,969	\$1,781,013	\$61,217,364
2018/2019	Vincent	\$2,812,931	\$897,155	\$1,392,622	\$1,243,162	\$1,091,576	\$0	\$11,894,978	\$24,735,304	\$14,333,239	\$761,862	\$1,803,792	\$60,966,621

The table above sets out in indisputable fashion just how successive council's push for a more vibrant and cosmopolitan city over the seven short years between 2011/12 to 2018/19 has come at a hefty cost to the ratepayers.

Of course, hand in hand with the explosion in spending on Recreation and Culture (and other areas) is the inevitable administrative overhead and increase in staffing numbers and employee costs.

Employee costs made up \$25.5 million dollars of the total \$62 million budget in 2019/20. The figure is up from previous years primarily because more employees are needed to carry out the administration needed to spend the vast sums of money raised from the year on year increase in rates revenue.

When comparing the City of Vincent's operating expenditure performance against other councils in the Perth metro area it becomes immediately apparent that the City of Vincent's expenditure on Recreation and Culture far exceeds most other metro councils when compared on an equal basis.

Of all councils in the Perth metro area the CoV's spend on Recreation and Culture puts the CoV in the top 15 highest spending councils in spite the council occupying an total area of just 11 square kilometers. By contrast, the City of Stirling had the highest spend of all councils in metro Perth on Recreation and Culture of all metro councils however, it spreads its \$66 million dollar spend over the 100 square kilometers that fall inside its boundaries. The City of Stirling has 10 times the area of the City of Vincent upon which to spread it's funding but it makes do with little more than double that which the City of Vincent spends.

Looking at it another way, the City spent \$25 million in 2019/20 (approximately \$1500 per residential rateable property) on Recreation and Culture for a population of just 36,000 people. By comparison the City of South Perth spent \$20 million on Recreation and Culture for a population of 45,000 people whilst at the same time covering an area of 20km2, twice that of the CoV. On a per head of population basis the CoV spends \$694 per resident against South Perth's \$444, a staggering 156% more per resident than our close neighbouring and arguably equally cosmopolitan, culturally and socially active councils.

Whilst these are only two very simple examples, other comparisons made between the City of Vincent and other metro councils consistently demonstrate that the City of Vincent has one of the highest spend rates per capita on non-essential infrastructure, projects and services than any other metro council in the Perth metro area.

With GRV valuations falling for the first time in 20 years and with the Covid19 pandemic battering our state's economy, it has never been a more critical time to objectively look at curbing, cutting back and eliminating unnecessary spending, waste, uneconomic practices and policies. We cannot for a moment contemplate placing the burden on residents already struggling financially under the weight of higher costs of living, lower wages and higher unemployment.

Our council must show leadership and abandon the desire to keep an unsustainable revenue target. Spending on non-core activities, projects and services must be curbed and even eliminated, at least in the short term. Public art, sculptures, upgrades to sporting grounds and parks and the establishment of new facilities should all be closely scrutinized and only proceed if there is a genuine public need and within the council's reduced means. Other programs should be delayed or put on hold indefinitely.

At a very broad brush level, the reported 12.4% overall reduction in GRV for residential/commercial properties applying from July 2020 equates to a mere \$4.2 million dollars in rates revenue. It should be eminently possible to find these savings by cutting back on non-essential spend without compromising essential services such as roads, drainage, security and health.

I believe the community expects its council to show they genuinely understand what it means to be in financial hardship and make the cuts to spending that every member of our community has been forced to make in their own personal lives. People are on a daily basis being forced to weigh decisions between putting food on the table, fuel in the car, buying books and stationery for their children's schooling, heating the home or paying the mortgage. I implore the City's councillors not to add to the stress and burdens that so many Australians currently endure.

I ask the City's councillors to take a stand and **vote against any increase in the 2020/21 differential rates.** Instead propose a freeze on the rates in the dollar for all property owners. Direct the City's CEO to instead look inwards for the savings needed to balance the operating budgets.

I am available to discuss anything in this letter at your convenience and invite you to call me at any time to provide feedback and for further discussion.

These community submissions were provided to Elected Members for consideration at the Briefing Session held on 21 July 2020.

VIRGINIA MILTRUP
EXECUTIVE DIRECTOR COMMUNITY & BUSINESS SERVICES



Presented by:
David MacLennan – Chief Executive Officer
Virginia Miltrup – Executive Director
Community and Business Services



BUDGET SETTING 2020-2021

COUNCIL BRIEFING 21 JULY 2020



Pre COVID-19

- July to December 2019 Deep review of projects and services
- December 2019 PWC Benchmarking provides data comparing Vincent to medium sized Councils
- January 2020 Long Term Financial Plan established that we need to focus more on maintaining our ageing assets
- Late February 2020 Landgate advised that the Gross Rental Revaluation may reflect a decline in property values for Vincent
- March 2020 Mid year Budget review for 2019/20 adopted by Council
- March 2020 Asset sustainability ratio became a focus of the Audit committee as it was well below acceptable targets
- January to March 2020 Budget setting for 2020/21 was in progress



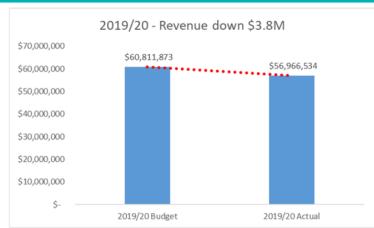


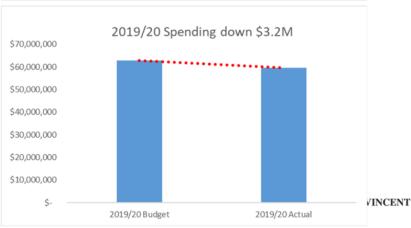
Impact of COVID-19 on 2019/20 Budget

- 15 March 2020 State of Emergency declared
- End March 2020 New state of operating
- 7 April 2020 City of Vincent provides a speedy response to COVID-19 impacts on our Community, launches COVID-19 Committee
- April 2020 Immediately ceased discretionary spending and projects
- 21 April 2020 Prepared revised Q4 budget, estimated revenue reduction of \$4M
- May 2020 Revised Q4 budget approved

2019/20 Result:

Delivered an operating surplus of \$280,399 due to careful management of expenses





Budget Themes

- Conservative & pessimistic outlook
- Hardship support for property owners
- Use of special purpose cash reserves to support community grants
- Reduced discretionary expenditure
- Maintained permanent employment of staff
- Quarterly budget reviews

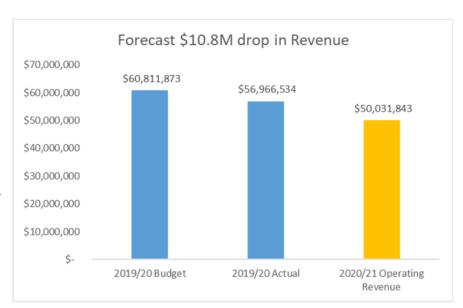



2020/21 Revenue outlook

Assumptions:

ORDINARY COUNCIL MEETING MINUTES

- Maintained total rates yield at 2019/20 level
- Beatty Park ~ 50%
- Parking revenue ~ 50%
- Interest reduction ~ Ministerial order
- Lease waivers for community groups who are tenants
- Lease waivers & deferrals for commercial tenants
- No increase to fees & charges
- Financial Hardship support

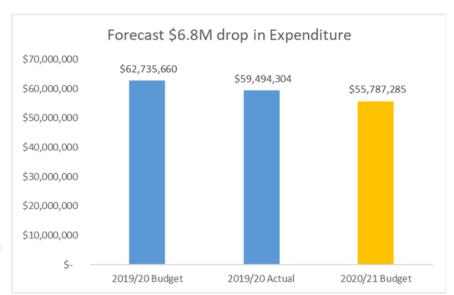


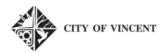


2020/21 Expenditure outlook

Assumptions:

- Employees voted to freeze salaries ~ \$380K
- Beatty Park expenditure reduction
- Curtailed marketing and events
- Reduction in interest charges on loans





Capital Budget

Assumptions:

- Project can be resourced inhouse;
- Attractive business case:
 - Cheaper to do now than later
 - Will create future savings
 - Urgent and necessary during COVID-19
- Ultimately, capacity to pay determines feasibility

What is planned:

- \$10.5M capital works
- \$1.3M carry forward from 2019/20
- 73% of Capital works -> Asset sustainability



Projects of Note

- Economic rebound plan for local economy
- Community rebound plan for sporting and community groups
- Three bin Food Organics Garden Organics Waste Collection (FOGO)
- 5 x Solar PVC installation in City-owned buildings
- \$2.9M Beatty Park maintenance
- Greening program, maintaining parks & open space, continues
- Road Maintenance continues



Special Purpose Reserves & Cash Position

- \$2.8M ~ Asset Sustainability
- \$516,000 ~ Transport and Parking projects
- \$525,600 ~ Percent for Public Art
- \$1M ~ Charitable support within Vincent community via Leederville Gardens Trust

Reserves:

Opening Balance: \$11M

Closing Balance: \$7.8M

Net reduction: \$3.2M

Net decrease in cash: \$5.1M



Landgate - Triennial GRV Revaluation

- City of Vincent (and other LGAs) sought freeze
- GRV Revaluation adds volatility to the rates levy
- Rates strategy:
 - 2019 rates growth funds hardship fund \$250K
 - Total rates revenue at 2019 levels
 - Minimum rates at 2019 levels
 - Rates modelling softens impact on Commercial (no RID change)
 - Additional financial hardship support provided to individuals and families

TOTAL VALUE OF RATEABLE PROPERTIES (N=18,993)



First GRV reduction in 7 years



Rates options – we looked at 17 scenarios (here are 3 scenarios)

Scenario	Rate in Dollar Change	Number impacted	City revenue
No change to Rate in the Dollar	No change	1.4% (234) Residential increase 2.6% (46) Commercial increase	-\$2.7M
No change to total rates revenue, allocated proportionally, based on GRV	Residential increase RID +17% Commercial increase RID +3.65%	26% (5047) Residential increase 47% (748) Commercial increase	No change + \$435K to hardship funding
* Current Proposal * No change to total rates revenue, No change to commercial RID	Residential increase RID +18.9% Commercial increase RID 0%	37% (6166) Residential increase 3.2% (49) Commercial increase	No change + \$435K to hardship funding

INCENT

Residential Rates Impact



28 JULY 2020





Roughly:

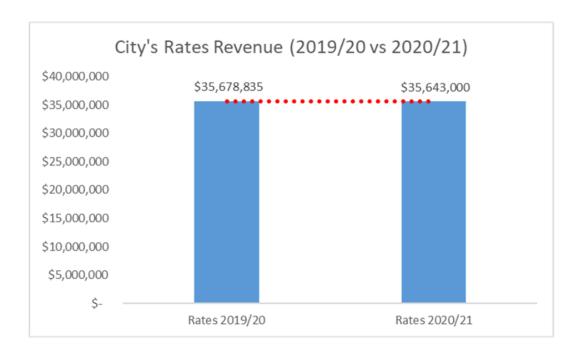
- 34% (5808) have a decrease in rates
- 28% (4903) have the same rates
- 37% (6166) have an increase in rates

Increase to Rates:

- 41% (2528) less than 3.99% increase
- 81% (4995) less than 9.99% increase



Total Rates Revenue





Financial Support - \$435K

NEW Rates Smoothing - \$50K

 ALL RATEPAYERS can pay weekly, fortnightly or monthly throughout the year

FINANCIAL HARDSHIP SUPPORT \$135k

- Defer payments for 6 months
- Flexible fee-free payment plans
- Waiver of interest and fees on hardship payment plans (costs \$135K)

RATES GROWTH FROM 2019/20 is redirected to a Financial Hardship Fund

FINANCIAL HARDSHIP FUND \$250K

 Further \$250K funding to support those in financial crisis



12.1 REPORT AND MINUTES OF THE AUDIT COMMITTEE MEETING HELD ON 30 JUNE 2020

Attachments: 1. Audit Committee Minutes 30 June 2020 🗓 ื

RECOMMENDATION:

That Council:

- 1. RECEIVES this report from the Audit Committee meeting of 30 June 2020 and the minutes of that meeting at Attachment 1; and
- 2. APPROVES the recommendations of the Audit Committee as follows:
 - 2.1 NOTES the status of the City's Audit Log as at 24 June 2020;
 - 2.2 NOTES the update on the City's Asset Management Framework and approach to reversing a long term decline in the Asset Sustainability Ratio;
 - 2.3 NOTES the City's COVID-19 risk assessment; and
 - 2.4 NOTES the COVID-19 financial impact report.

COUNCIL DECISION ITEM 12.1

Moved: Cr Topelberg, Seconded: Cr Gontaszewski

That the recommendation be adopted.

CARRIED UNANIMOUSLY (8-0)

For: Mayor Cole, Cr Gontaszewski, Cr Castle, Cr Fotakis, Cr Hallett, Cr Loden, Cr Topelberg and Cr

Smith

Against: Nil

(Cr Wallace was on approved leave of absence for the Meeting.)



MINUTES

Audit Committee 30 June 2020

Item 12.1- Attachment 1 Page 528

30 JUNE 2020

Table of Contents

1 Int	troduction and Welcome	3
2 Ap	pologies / Members on Approved Leave of Absence	3
3 De	eclarations of Interest	3
4 Cc	onfirmation of Minutes	3
5 Bu	usiness Arising	5
5.1	1 Review of the City's Audit Log	5
5.2	2 Asset Sustainability Ratio	11
5.3	3 COVID-19 Risk Assessment	13
5.4	4 COVID-19 Financial Impacts	14
6 Ge	eneral Business	15
7 Ne	ext Meeting	15
8 CI	osure	15

30 JUNE 2020

MINUTES OF CITY OF VINCENT
AUDIT COMMITTEE
HELD AS E-MEETING AND
AT THE ADMINISTRATION AND CIVIC CENTRE
244 VINCENT STREET, LEEDERVILLE
ON TUESDAY, 30 JUNE 2020 AT 1PM

PRESENT: Mr Conley Manifis Independent External Member (Chair)

Cr Joshua Topelberg South Ward (Deputy Chair)

Cr Dan Loden North Ward (joined at 1.13pm, during

Item 5.1)

Cr Ashley Wallace South Ward

Cr Susan Gontaszewski South Ward (joined at 1.13pm, during

Item 5.1)

Mr Robert Piper Independent External Member
Ms Elizabeth Hunt Independent External Member

IN ATTENDANCE: David MacLennan Chief Executive Officer

Virginia Miltrup Executive Director Community &

Business Services

Andrew Murphy Executive Director Infrastructure &

Environment

Vanisha Govender Executive Manager Financial Services
Meluka Bancroft Executive Manager Corporate Strategy &

Governance

Wendy Barnard Council Liaison Officer

1 INTRODUCTION AND WELCOME

The Presiding Member, Conley Manifis, declared the meeting open at 1.09pm and read the following Acknowledgement of Country statement:

"The City of Vincent would like to acknowledge the Traditional Owners of the land, the Whadjuk people of the Noongar nation and pay our respects to Elders past, present and emerging".

2 APOLOGIES / MEMBERS ON APPROVED LEAVE OF ABSENCE

The Audit Committee noted that Cr Gontaszewski's leave of absence from 29 June 2020 to 4 September 2020 inclusive has been cancelled.

3 DECLARATIONS OF INTEREST

Conley Manifis declared an impartiality interest. The extent of his interest is that his company is contracted by the Office of the Auditor General to complete external audits.

4 CONFIRMATION OF MINUTES

COMMITTEE DECISION

Moved: Cr Topelberg, Seconded: Cr Wallace

That the minutes of the Audit Committee held on 5 May 2020 be confirmed.

CARRIED UNANIMOUSLY (5-0)

For: Mr Manifis, Cr Topelberg, Cr Wallace, Mr Piper and Ms Hunt

Page 3

Item 12.1- Attachment 1 Page 530

30 JUNE 2020

Against: Nil

(Cr Loden was absent from the Council Chamber and did not vote.)

(Cr Gontaszewski was absent from the Council Chamber and did not vote.)

Page 4

30 JUNE 2020

5 BUSINESS ARISING

5.1 REVIEW OF THE CITY'S AUDIT LOG

Attachments: 1. Audit Log as at 24 June 2020 J

RECOMMENDATION:

That the Audit Committee recommends to Council that it NOTES the status of the City's Audit Log as at 24 June 2020, at Attachment 1.

COMMITTEE DECISION ITEM 5.1

Moved: Cr Topelberg, Seconded: Mr Piper

That the recommendation be adopted.

CARRIED UNANIMOUSLY (7-0)

For: Mr Manifis, Cr Topelberg, Cr Loden, Cr Wallace, Cr Gontaszewski, Mr Piper and Ms Hunt

Against: Nil

Page 5

Item 12.1- Attachment 1 Page 532

AUDIT COMMITTEE MINUTES 30 JUNE 2020

CITY OF VINCENT AUDIT LOG

AUDIT DETAILS	MANAGEMENT RESPONSE	ACTION	PROPOSED COMPLETION DATE
Asbestos Review 2019 (2) Development of an Asbestos Management Plan Findings: The City does not currently have a plan / process for managing asbestos on City land (freehold and Crown land) or on private property.	Responsible Officer: Executive Director Infrastructure & Environment Comments: City to prepare an Asbestos Management Plan as recommended by the legal advice dated 5 April 2019.	April 2019: At its meeting on 9 April 2019, the Audit Committee requested Administration to reopen this item and provide further advice prior to October 2019 detailing how the City's Asbestos Management Framework will meet legislative requirements.	30/09/2019
Recommendation: At the 26 February 2019 Audit Committee it was resolved that: "the City obtains legal advice in relation to asbestos management and provides it to the next Audit Committee meeting." Administration presented the legal advice dated 5 April 2019 to the 9 April 2019 Audit Committee. The legal advice recommends that the City have an asbestos management plan (framework) which outlines how the City will inspect, identify and manage ACM on City land and respond to ACM identified on private property. The plan will outline what the appropriate response will be to material identified as containing asbestos, which will depend on the specific circumstances, including the consideration of cost and risk to public safety. The Audit Committee resolved at this meeting that:		November 2019: Asbestos awareness training for front line staff has been arranged for the 14 and 15 of November. The City is working with LGIS to develop a framework to meet the requirements of the recommendation contained in the legal advice. Officer time has been limited in both organisations and the matter has been delayed. Proposed new timeframe March 2020. February 2020: LGIS has been engaged to prepare the framework and draft framework is estimated to be available by end of April 2020.	31/3/2020
"Administration report back to the Audit Committee no later than October 2019 detailing how the City's asbestos management framework will meet legislative requirements." Risk Rating (prior to controls) High Risk Rating (with current controls): Medium		March 2020: City will liaise with LGIS in respect to a revised completion date due to COVID-19. LGIS are still developing the framework. The draft framework will be presented to the 30 June 2020 Audit Committee meeting. June 2020 LGIS has provided the draft framework. City officers	30/06/2020 1/09/2020
Neddill .		are meeting with LGIS to review and finalise the framework. The updated framework will be presented to the 1 September 2020 Audit Committee meeting.	
EA: 2019/6 Office of the Auditor General's Performance Audit 2019 - Fraud Prevention in Local Government - Findings and Recommendations Finding: 1. Entities have not implemented a coordinated approach to manage their fraud risk. 2. Entities could make themselves more fraud resistant if they strengthen their controls; and 3. Better reporting avenues would help entities detect and respond to fraud. Recommendation: Assess fraud risks across business Risk Rating (prior to controls): High Risk Rating (with current controls): Medium	Responsible Officer: Executive Manager Corporate Strategy and Governance Comments: Governance will manage the annual review of fraud risks via the City's Corporate Risk Register.	November 2019: The Corporate Risk Register is being developed by BDO Pty Ltd. It is proposed that the risk register will be presented to the Audit Committee for review in early 2020. February 2020: The Corporate Risk Register will be provided to Audit Committee at its 3 March meeting. The risk treatment plans for high and extreme risks will require approval by Council. March 2020 The Corporate Risk Register was provided to the Audit Committee at its 3 March 2020 meeting. Further changes were requested in respect to the risk ratings and risk management action implementation dates. The updated Corporate Risk Register will be provided to the Audit Committee at its 5 May 2020 meeting. May 2020	30/06/2020
		Presented to 5 May 2020 meeting.	Completed

Item 5.1- Attachment 1

AUDIT COMMITTEE MINUTES 30 JUNE 2020

CITY OF VINCENT AUDIT LOG

EA: 2019/7 Office of the Auditor General's Performance Audit 2019 - Fraud Prevention in Local Government - Findings and Recommendations Finding: 1. Entities have not implemented a coordinated approach to manage their fraud risk. 2. Entities could make themselves more fraud resistant if they strengthen their controls; and 3. Better reporting avenues would help entities detect and respond to fraud. Recommendation: Develop a fraud and corruption control plan and review at least every 2 years. Risk Rating (prior to controls): High Risk Rating (with current controls): N/A	Responsible Officer: Executive Manager Corporate Strategy and Governance Comments: Governance will review the City's current Fraud and Corruption Prevention Policy and prepare a control plan which incorporates this policy. The proposed implementation date for the plan is June 2020. The plan will be reported to Audit Committee annually and updated as required.	November 2019: Governance to engage a consultant to undertake review and implementation of the fraud control plan in January 2020. The two-yearly review of the plan will be included in the compliance calendar. February 2020: Yet to commence. Further resourcing or a consultant is required. March 2020 Initial discussions with City of Nedlands in respect to a shared resource / consultant have occurred, but currently on hold due to change in priorities due to COVID-19.	30/06/2020
		June 2020 No progress to date	31/12/2020
EA: 2019/8 Office of the Auditor General's Performance Audit 2019 - Fraud Prevention in Local Government - Findings and Recommendations Finding: 1. Entities have not implemented a coordinated approach to manage their fraud risk. 2. Entities could make themselves more fraud resistant if they strengthen their controls; and 3. Better reporting avenues would help entities detect and respond to fraud.	Responsible Officer: Executive Manager Corporate Strategy and Governance Executive Manager Human Resources Comments: Human Resources with the support of Governance will develop and implement an online fraud awareness training program to be completed by all staff. New staff will be required to complete the training as part of their online induction process and current staff will receive notification to	November 2019: Development of the training program will commence in September 2020. Requires linkage to the Fraud Management Plan and Risk Management Framework. February 2020: No progress to date. March 2020	
Recommendation: Develop and implement a periodic fraud awareness and training program Risk Rating (prior to controls): High Risk Rating (with current controls): N/A	complete the training annually via the induction portal.	No progress to date June 2020 No progress to date	30/9/2020

Item 5.1- Attachment 1

AUDIT COMMITTEE MINUTES 30 JUNE 2020

CITY OF VINCENT AUDIT LOG

EA: 2019/10 Office of the Auditor General's Performance Audit 2019 - Fraud Prevention in Local Government - Findings and Recommendations Finding: 1. Entitles have not implemented a coordinated approach to manage their fraud risk. 2. Entities could make themselves more fraud resistant if they strengthen their controls; and 3. Better reporting avenues would help entities detect and respond to fraud. Recommendation: Have policies and procedures in place to verify the identity and integrity of employees and suppliers Risk Rating (prior to controls) Medium Risk Rating (with current controls): Low	Responsible Officer: Procurement Contracts Officer Executive Manager Human Resources Comments: 1) Human Resources will develop and implement a recruitment and selection procedure (which will include identity and integrity checks) for the City. Human Resources will periodically monitor employees for change of circumstances via a declaration form which WALGA are currently preparing to supply to Local Governments. 2) Procurement will review and update the City's supplier verification process. The proposed implementation date is March 2020.	November 2019: The Human Resources team are currently developing a recruitment and selection procedure in combination with a review of position descriptions, requirements for qualification and police clearances (only certain positions require clearances) per position. Procurement will review policy documents of other local governments and determine threshold. February 2020: HR have drafted a new Recruitment, Selection and Appointment procedure. To be reviewed by EMC based on new recruitment, selection and appointment changes to processes. March 2020 Recruitment, Selection and Appointment procedure completed, subject to Executive approval at its 23 April Meeting. June 2020 Recruitment, Selection and Appointment procedure completed, and approved by Executive Management Committee. Implementation in July 2020.	1) 30/4/2020 2) 30/3/2020 1) 31/5/2020 31/7/2020
EA: 2019/11 Office of the Auditor General's Performance Audit 2019 - Fraud Prevention in Local Government - Findings and Recommendations Finding: 1. Entities have not implemented a coordinated approach to manage their fraud risk. 2. Entities could make themselves more fraud resistant if they strengthen their controls; and 3. Better reporting avenues would help entities detect and respond to fraud. Recommendation: Collect, review and manage fraud information and identify trends and emerging issues Risk Rating (prior to controls): High Risk Rating (with current controls): N/A	Responsible Officer: Executive Manager Corporate Strategy and Governance Comments: The City will investigate systems and processes to report, review and manage any potential fraud, including anonymous reporting and the escalation of fraud reporting. The proposed implementation date is December 2020. The fraud reporting system, as referred to in 6. Above, should enable this data to be easily compiled. Governance will review the data annually.	November 2019 The City will engage a consultant to prepare the fraud management plan, and the fraud reporting system will be considered as part of this review. February 2020: No progress to date. March 2020: No progress to date. June 2020 No progress to date	31/12/2020

Item 5.1- Attachment 1

AUDIT COMMITTEE MINUTES 30 JUNE 2020

CITY OF VINCENT AUDIT LOG

EA: 2019/12(6)	Responsible Officer:	November 2019	30/04/2020
Butler Settineri – Payroll – Internal Audit Review	Executive Manager Human Resources	Review all staff members that are currently completing	
LEAVE	Comments	a hard copy leave form and train staff on the online	
LEAVE	Comments:	leave processes through Civica.	
General Findings:	It is our intent by March 2020 that all staff transition to complete online	February 2020:	
•	leave via CIVICA.	Only staff not completing online timesheets are outdoor	
The leave forms for two employees [names removed for privacy] were not filed		workers. A new time sheeting form has been	
electronically within the TRIM and Civica Authority system and could not be located		implemented as a pilot with Waste and Engineering	
in employee files. The City has recently moved to an "online" leave management		Operations with success. Will rollout time sheeting	
system for all staff other than the Works Department and Beatty Park Leisure Centre.		process to all outdoor workers by 30 April 2020.	
Contro.		March 2020:	
Recommendations – General Findings:		Develop online training for outdoor workers to complete	
		electronic leave forms through Authority.	
All manual leave application forms, duly approved and authorised, be filed		L 0000	
electronically within the TRIM and Civica Authority system. All staff be transitioned to the "online" leave management system to ensure a more accurate leave recording		June 2020 Preparation of training material is taking place for	31/072020
and processing system.		training in July 2020.	31/072020
and processing system.		and the state of t	
Risk Rating (prior to controls			
Low			
Blat Batta (vitt assessed assets)			
Risk Rating (with current controls)			
Low			

Item 5.1- Attachment 1

AUDIT COMMITTEE MINUTES 30 JUNE 2020

CITY OF VINCENT AUDIT LOG

EA: 2019/12(9) Butler Settineri – Payroll – Internal Audit Review Recommendation - Specific Findings:	Responsible Officer: Executive Manager Human Resources	November 2019 These reports are HARD Coded by Civica and would require a new report to be developed and/or written for both findings. This will require Civica to confirm that	
Gross pay paid at penalty rates to "outside workers" and certain Beatty Park Leisure Centre employees is incorrectly reflected under the "Allowances" column on the Pay Edit Report. A large number of employees salary sacrifice additional superannuation contribution. Audit noted that superannuation contributions reflected as "Council" on the Pay Edit Listing don't represent 9.5% of gross earnings but instead the additional 6% Council portion were applicable. This was due to an error in the set-up of reporting fields on the Pay Edit Report Risk Rating (prior to controls Low		they can make these changes in the Authority system. February 2020: No progress to date. March 2020: EM Human Resources to follow up with Civica to see if they can arrange an individual work around for the City of Vincent. June 2020 Civica requires more information, it is envisaged that changing the hard code per the recommendation will be	30/6/2020
Risk Rating (with current controls)		costly to the City. A quote has been requested.	
EA: 2019/13 Moore Stephens / OAG – Audited Financial Statements and Concluding Memorandum General Findings: 1. Significant Adverse Trends: The Asset Sustainability Ratio has been below the DLGSCI standard for all 3 years reported in the annual financial report. Recommendation: Provide a report to the Minster for Local Government explaining the City's non-compliance with the Asset Sustainability Ratio and the action the City will take to rectify this. Risk Rating (prior to controls): High	Responsible Officer: Executive Director Community and Business Services Comments: In accordance with section 7.12A of the Local Government Act 1995, a response must be provided to the Minister for Local Government by 28 February 2020 detailing the action the City has taken or intends to take to address the Asset Sustainability Ratio non-compliance.	As per the November 2019 Audit Committee recommendation (Item 5.3 26/11/19 meeting) and Council's resolution of December 2020 (Item 12.7 10/12/19), Administration will track the Asset Sustainability Ratio non-compliance through the Audit Log and provide a response to the Minister for Local Government within the deadline. February 2020: The draft response to the Minister for Local Government will be provided to the Audit Committee at its 3 March 2020 Meeting, and to Council at its 17 March 2020 meeting. The draft letter will be simultaneously provided to DLGSC, with an update on the timing of the approved letter.	31/3/2020
Risk Rating (with current controls): High		March 2020: The City has met the compliance requirements by providing the Council and Audit Committee minutes to the Minister (letter sent on 28th February 2020). Action needs to be taken to address the ratio non-compliance.	31/12/2020
		June 2020 Report to be provided to Audit Committee meeting on 30 June 2020 regarding the factors that resulted in the non-compliance and how they have been addressed.	30/06/2020 Completed

SC2566 - D19/147633 Updated 24 June 2020

Item 5.1- Attachment 1 Page 10

30 JUNE 2020

5.2 ASSET SUSTAINABILITY RATIO

Attachments: 1. LTFP - Capital Works Schedule 🗓 🖫

RECOMMENDATION:

That the Audit Committee recommends to Council that it NOTES the update on the City's Asset Management Framework and approach to reversing a long term decline in the Asset Sustainability Ratio.

COMMITTEE DECISION ITEM 5.2

Moved: Cr Topelberg, Seconded: Cr Gontaszewski

That the recommendation be adopted.

CARRIED UNANIMOUSLY (7-0)

For: Mr Manifis, Cr Topelberg, Cr Loden, Cr Wallace, Cr Gontaszewski, Mr Piper and Ms Hunt

Against: Nil

Item 5.2 Page 11

Item 12.1- Attachment 1 Page 538

AUDIT COMMITTEE MINUTES 30 JUNE 2020

BASE - 30 June 202

City of Vincent

Forecast Statement of Capital Funding - for the period 2020 - 2030 - Version 2.1

Buildings											
Bullings-Renewal 4,94,000 4,15,000 5,169,00 1,160,00 1	2028-29 2029-30 Grand Total	2027-28	2026-27	2025-26	2024-25	2023-24	2022-23	2021-22	2020-21	Year	Sum of Capital Project Value for Ye
Buildings-1 Formal											Buildings
Mainting 1		, ,							, ,	-	
Margangan Marg		124,407	121,968	119,790	63,612						
Part and Equipment Total	1,373,540							,		Buildings - New	
Infrastructure-Remenal 18,000 33,07 37,07 31	5,018,607 5,118,979 52,081,392	4,920,203	4,823,728	4,647,390	4,652,532	4,284,414	4,062,520	4,507,070	4,990,750		
Part and Equipment Part Angele Part An		050.050		607 760			507.151	452.007	****		Footpaths
Part						613,070		453,027			
Part		34,272	33,600	33,000	32,400		31,200		20,000		
Plant and Equipment	905,383 923,491 7,082,403	007.634	693.050	670.762	650 439	612.070	639 654	452.027	200.000	Infrastructure - New	Factorthe Total
Plant Replicement Plant and Equipment Plant Plant Disposal Plant Equipment Plant Disposal Pl	905,383 925,491 7,082,403	887,031	682,939	670,763	650,428	613,070	628,651	455,027	200,000		
Plant and Equipment - Renewal 100,00 1,059,70 1,485,50 1,286,00 1,584,500 1,512,500 1,542,811 1,773,670 1,695,500 1,695,700 1,										Plant Replacement	Plant and Equipment
Plant and Equipment-Ungrade Plant Companie Plant Co	1,573,667 1,605,141 17,603,540	1 542 811	1 512 560	1 524 050	1 648 080	1 236 490	1 483 560	1 059 780	100 000	•	
Piete and Equipment Never Piete and Equipment Never Piete and Equipment Total Clipsopial Piete and Equipment Total Clipsopial Piete and Equipment Total Clipsopial Piete and Equipment Total Piete and Equipment Tot	590,510	2,512,011	1,512,500	2,324,030	2,010,000	1,250,150	1,103,300	1,033,100	100,000		
Part	216,400										
Prising Infrastructure - Renewal 8,000 81,000 1,000	220,100										
Infrastructure - Renewal 19,000 18,000 1	1,573,667 1,605,141 18,410,450	1,542,811	1,512,560	1,524,050	1,648,080	1,236,490	1,483,560	1,059,780	100,000		Plant and Equipment Total
Principar											Drainage
Description Infrastructure - New No. Si, 200 S	161,600							81,600	80,000	Infrastructure - Renewal	
Paint Pain	139,830 142,626 1,383,144	137,088	134,400	132,000	129,600	74,200	62,400	51,000	50,000	Infrastructure - Upgrade	
Roads	69,915 71,313 759,972	68,544	67,200	66,000	64,800	63,600	62,400	61,200	60,000	Infrastructure - New	
Infrastructure - Renewal 2,199,801 2,381,995 3,250,337 3,546,461 3,729,465 3,726,089 3,955,118 4,66,201 5,054,40 5,554,00 161,720 161,022 163,40 161,622 161,622 161,640 1	209,745 213,940 2,304,716	205,632	201,600	198,000	194,400	137,800	124,800	193,800	190,000		Drainage Total
Infrastructure - Upgrade 360,00 46,750 26,700 37,80 148,500 151,00 151,00 160,22 163,4 164,600											Roads
Negati Name	5,045,144 5,554,047 42,237,401	4,646,220	3,955,118	3,765,089	3,729,445	3,546,461	3,250,537	2,381,895	2,199,891	Infrastructure - Renewal	
Roads South Sout		157,080	154,000	151,250	148,500	39,750	226,200		360,000		
Rights of Ways	2,558,314									Infrastructure - New	
Infrastructure - Neenwal 75,000	5,205,366 5,717,473 48,100,928	4,803,300	4,109,118	3,916,339	3,877,945	3,586,211	3,476,737	2,879,145	2,559,891		
Infrastructure - Upgrade Infrastructure - New											Rights of Ways
Infrastructure - New	104,872 106,970 1,086,158	102,816	100,800	99,000	91,800	90,100	83,200	81,600	75,000		
Rights of Ways Total 75,000											
Park Development	404.072 405.070 4.005.450	402.046	****	00.000	04.000	00.400	02 200	04.500	75.000	Infrastructure - New	p'-b
Infrastructure - Renewal 60,000 477,870 979,680 916,900 1,498,500 1,059,300 1,181,600 1,205,232 1,229,337 1,253,9 1,125,100 1,125,100 1,125,100 1,125,100 1,225,100	104,872 106,970 1,086,158	102,816	100,800	99,000	91,800	90,100	83,200	81,600	75,000		
Infrastructure - Upgrade 40,00 244,800 83,200 865,411 37,800 324,000 336,000 342,720 349,750 345,650 348,000 3	1,229,337 1,253,923 10,506,342	1 205 222	1 191 600	1.050.200	1 400 500	916 900	979 690	477 970	60,000	Infractructure - Penewal	Park Development
Infrastructure New 110,000 494,700 348,400 318,000 324,000 572,000 336,000 342,720 349,574 356,58	3,043,211	1,203,232	1,181,000	1,039,300							
Park Development Total 21,000 1,217,370 1,411,280 2,10,311 1,860,300 1,631,300 1,517,600 1,547,952 1,589,911 1,610,44 1,620 1,647,940		342 720	336,000	572 000							
Car Park Development										minuscrate new	Park Development Total
Infrastructure - Renewal 44,800 573,750 404,581 463,644 534,654 452,947 875,672 893,185 911,049 929,2	2,010,011 2,010,100 21,000,010	2,2,2	2,027,000	2,002,000	2,000,000	2,200,022	2,122,200	2,227,570	220,000		
Infrastructure - Upgrade 40,200 230,010 71,760 45,262 29,808 11,000 11,000 11,000 11,000 145,000 145,000 146,341 508,906 564,462 463,947 875,672 893,185 911,049 929,200 11,000	911,049 929,270 6,542,553	893.185	875.672	452.947	534.654	463.644	404.581	573.750	44.800	Infrastructure - Renewal	
Infrastructure - New	503,040	000,200	0.0,0.2								
Other Infrastructure Assets Infrastructure - Renewal 20,000 161,160 183,040 201,930 192,780 196,900 206,080 210,202 214,406 218,680 196,900	143,000										
Infrastructure - Renewal 20,000 161,160 183,040 201,930 192,780 196,900 206,080 210,202 214,406 218,66 216,660	911,049 929,270 7,188,593	893,185	875,672	463,947	564,462	508,906	476,341	803,760	130,000		Car Park Development Total
Infrastructure - Upgrade 5,100 5,200 5,300 5,400 5,500 5,600 5,712 5,826 5,90 Infrastructure - New 500,000 1,692,690 65,000 66,290 67,500 68,750 70,000 71,400 72,828 74,20 Office Furniture and Equipment - Renewal 27,500 901,374 1,152,476 525,283 348,624 528,495 869,624 989,016 1,008,797 1,028,99 Office Furniture and Equipment - Upgrade 444,000 321,300 36,400 10,600 Office Furniture and Equipment - New 16,320 10,400 10,600 Office Furniture and Equipment Total 471,500 1,238,994 1,199,276 535,883 510,624 759,495 1,049,944 989,016 1,008,797 1,028,99 Office Furniture and Equipment Total 471,500 1,238,994 1,199,276 13,366,664 14,316,252 14,181,481 15,155,660 16,179,860 16,809,457 17,553,68 Office Furniture and Equipment Total 4,264,200 1,451,460 620,360 1,092,357 609,120 683,540 629,883 488,559 467,731 477,08 Office Furniture and Equipment Total 4,264,200 1,451,460 620,360 1,092,357 609,120 683,540 629,883 488,559 467,731 477,08 Office Furniture and Equipment Total 4,264,200 1,451,460 620,360 1,092,357 609,120 683,540 629,883 488,559 467,731 477,08 Office Furniture and Equipment Total 4,264,200 4,264 4,264,200 4,											Other Infrastructure Assets
Infrastructure - New 500,000 1,692,690 65,000 66,250 67,500 68,750 70,000 71,400 72,828 74,20	214,406 218,694 1,987,191	210,202	206,080	196,900	192,780	201,930	183,040	161,160	20,000	Infrastructure - Renewal	
Other Infrastructure Assets Total 520,000 1,858,950 253,240 273,480 265,680 271,150 281,680 287,914 293,060 298,90 Office Furniture and Equipment - Renewal Office Furniture and Equipment - Upgrade Office Furniture and Equipment - Upgrade Office Furniture and Equipment - New 27,500 901,374 1,152,476 525,283 348,624 528,495 869,624 989,016 1,008,797 1,028,99 Office Furniture and Equipment - Upgrade Office Furniture and Equipment - New 16,320 10,400 10,600 231,000 180,320 180,320 10,28,99 1,019,276 535,883 510,624 759,495 1,049,944 989,016 1,088,797 1,028,99 1,019,276 535,883 510,624 759,495 1,049,944 989,016 1,088,797 1,028,99 1,019,276 535,883 510,624 759,495 1,049,944 989,016 1,088,797 1,028,99 1,019,276 535,883 510,624 759,495 1,049,944 989,016 1,088,797 1,028,99 1,019,276 13,366,664 143,165,252 14,181,434 15,155,660 16,1	5,826 5,943 158,171	5,712	5,600	5,500	5,400	5,300	5,200	5,100		Infrastructure - Upgrade	
Office Furniture and Equipment - Renewal Office Furniture and Equipment - Lograde 44,000 321,300 36,400 10,600 10,600 10,600 231,000 180,320 10,008,797 1,028,90 16,703,130 1,238,994 1,199,276 535,883 510,624 759,495 1,049,944 989,016 1,008,797 1,028,90 1,040 10,600 10	72,828 74,285 2,837,703	71,400	70,000	68,750	67,500	66,250	65,000	1,692,690	500,000	Infrastructure - New	
Office Furniture and Equipment - Renewal Office Furniture and Equipment - Upgrade A44,000 321,300 36,400 160,000 180,320 170,000 180,320 170,000 170,0	293,060 298,921 4,983,065	287,314	281,680	271,150	265,680	273,480	253,240	1,858,950	520,000	l	Other Infrastructure Assets Total
Office Furniture and Equipment - Upgrade Office Furniture and Equipment - Upgrade Office Furniture and Equipment - New Office Furniture and Equipment - New Office Furniture and Equipment Total Off										it	Office Furniture and Equipment
Office Furniture and Equipment - New 16,320 10,400 10,600 Office Furniture and Equipment Total 471,500 1,238,994 1,199,276 535,883 510,624 759,495 1,049,944 989,016 1,008,797 1,028,996 1,008,797 1,028,996 1,008,797 1,049,944 1,008,797 1,028,996 1,008,797 1,049,944 1,008,797 1,089,947 1,755,366 1,008,797 1,028,998 1,755,560 16,179,860 16,809,457 17,553,698 1,008,797 1,008,797 1,028,998 1,008,797 1,028,998 1,008,797 1,028,998 1,008,797 1,028,998 1,008,797 1,028,998 1,008,797 1,028,998 1,008,797 1,028,998 1,008,797	1,008,797 1,028,973 7,740,073	989,016	869,624	528,495	348,624	525,283		901,374	27,500	Office Furniture and Equipment - Renewal	
Renewal 7,351,191 1,030,136 11,84,445 11,94,565 45,309 1,092,376 53,883 510,624 759,495 1,049,944 989,016 1,080,797 1,088,978 1,028,986 1,049,445 14,316,252 14,814,344 15,155,660 16,179,860 16,809,457 17,553,66 17,553,66 1,049,445 1,049,445 11,794,658 13,250,832 12,791,144 14,052,572 15,238,637 15,849,409 16,754,335 1,049,445 1,049,445 11,794,658 13,250,832 12,791,144 14,052,572 15,238,637 15,849,409 16,754,335 1,049,445 1,049,445 11,794,658 13,250,832 12,791,144 14,052,572 15,238,637 15,849,409 16,754,335 1,049,445 1,049,445 11,794,658 13,250,832 12,791,144 14,052,572 15,238,637 15,849,409 16,754,335 14,770,845 14,770,845 14,770,845 14,770,845 14,770,845 14,770,845 14,770,845 14,770,845 14,770,845 14,770,845 14,770,845 14,770,845 14,770,845 14,770,845 14,770,845	1,865,020		180,320	231,000	162,000		36,400	321,300	444,000	Office Furniture and Equipment - Upgrade	
Grand Total 9,447,141 14,293,496 13,199,605 13,366,664 14,316,252 14,181,434 15,155,660 16,179,860 16,809,457 17,553,6 Renewal 7,351,191 10,307,136 11,824,445 11,794,658 13,250,832 12,791,144 14,052,572 15,238,637 15,849,409 16,574,39 Upgrade 1,264,200 1,451,460 620,360 1,092,357 609,120 683,540 629,888 458,559 467,731 477,08 New 831,750 2,534,900 754,800 479,650 456,300 706,750 473,200 482,664 492,317 502,16	682,320										
Renewal 7,351,191 10,307,136 11,824,445 11,794,658 13,250,832 12,791,144 14,052,572 15,238,637 15,849,409 16,574,39 Upgrade 1,264,200 1,451,460 620,360 1,092,357 609,120 683,540 629,888 458,559 467,731 477,08 New 831,750 2,534,900 754,800 479,650 456,300 706,750 473,200 482,664 492,317 502,16										Total	
Upgrade 1,264,200 1,451,460 620,360 1,092,357 609,120 683,540 629,888 458,559 467,731 477,08 New 831,750 2,534,900 754,800 479,650 456,300 706,750 473,200 482,664 492,317 502,16	16,809,457 17,553,646 169,383,630	16,179,860	15,155,660	14,181,434	14,316,252	13,366,664	13,199,605	14,293,496	9,447,141		Grand Total
Upgrade 1,264,200 1,451,460 620,360 1,092,357 609,120 683,540 629,888 458,559 467,731 477,08 New 831,750 2,534,900 754,800 479,650 456,300 706,750 473,200 482,664 492,317 502,16											
New 831,750 2,534,900 754,800 479,650 456,300 706,750 473,200 482,664 492,317 502,16			, , , , , , , , , , , , , , , , , , , ,								
	492,317 502,164 9,130,495	482,664	473,200	706,750	456,300	479,650	754,800	2,534,900	831,750	New	
9,447,141 14,293,496 13,199,605 13,366,664 14,316,252 14,181,434 15,155,660 16,179,860 16,809,457 17,553,64	16,809,457 17,553,646 154,594,206	16,179,860	15,155,660	14,181,434	14,316,252	13,366,664	13,199,605	14,293,496	9,447,141		

Item 5.2- Attachment 1 Page 12

30 JUNE 2020

5.3 COVID-19 RISK ASSESSMENT

Attachments: Nil

RECOMMENDATION:

That the Audit Committee recommends to Council that it NOTES the City's COVID-19 risk assessment.

COMMITTEE DECISION ITEM 5.3

Moved: Cr Gontaszewski, Seconded: Cr Wallace

That the recommendation be adopted.

CARRIED UNANIMOUSLY (7-0)

For: Mr Manifis, Cr Topelberg, Cr Loden, Cr Wallace, Cr Gontaszewski, Mr Piper and Ms Hunt

Against: Nil

Item 5.3 Page 13

Item 12.1- Attachment 1 Page 540

AUDIT COMMITTEE MINUTES

30 JUNE 2020

5.4 COVID-19 FINANCIAL IMPACTS

Attachments: Nil

RECOMMENDATION:

That the Audit Committee recommends to Council that it NOTES the COVID-19 financial impact report.

COMMITTEE DECISION ITEM 5.4

Moved: Cr Gontaszewski, Seconded: Cr Topelberg

That the recommendation be adopted.

CARRIED UNANIMOUSLY (7-0)

For: Mr Manifis, Cr Topelberg, Cr Loden, Cr Wallace, Cr Gontaszewski, Mr Piper and Ms Hunt

Against: Nil

Item 5.4 Page 14

AUDIT COMMITTEE MINUTES

30 JUNE 2020

6 GENERAL BUSINESS

6.1 Cybersecurity

Mr Piper asked if there have been any cybersecurity issues at the City. The Executive Manager ICT advised that the City is not aware of any.

Cr Wallace asked how susceptible the City is to a ransomware attack. The Executive Manager ICT advised that an investigation is being undertaken to improve the City's ability to recover information

The Chair, Mr Manifis, queried what training staff had been given regarding cyber threats. The Executive Manager ICT advised that training opportunities have been identified, specifically in respect to access control.

6.2 Western Australian Public Sector Audit Committee – Better Practice Guide

Mr Piper asked if the Western Australian Public Sector Audit Committee Better Practice Guide, issued by the Office of the Auditor General, could be reviewed by the City.

MOTION BE PUT

Moved: Mr Piper, Seconded: Cr Gontaszewski

That the motion be now put that the Chief Executive Officer undertake a gap analysis of the Western Australian Public Sector Audit Committee – Better Practice Guide and report back to the next Audit Committee meeting on 1 September 2020.

COMMITTEE DECISION 6.2

Moved: Mr Piper, Seconded: Cr Gontaszewski

That the Chief Executive Officer reviews the Western Australian Public Sector Audit Committee – Better Practice Guide and prepares a gap analysis report for the Audit Committee Meeting on 1 September 2020.

CARRIED UNANIMOUSLY (7-0)

For: Mr Manifis, Cr Topelberg, Cr Loden, Cr Wallace, Cr Gontaszewski, Mr Piper and Ms Hunt

Against: Nil

7 NEXT MEETING

1 September 2020

8 CLOSURE

There being no further business the meeting closed at 1.58pm.

Page 15

AUDIT COMMITTEE MINUTES

30 JUNE 2020

These Minutes were confirmed by the Audit Committee as a true record and accurate of the Audit Committee meeting held on 30 June 2020.

Signed: Conley Manifis

Dated

Page 16

12.4 ADVERTISING OF NEW LEASE OF PORTION OF THE BEATTY PARK LEISURE CENTRE TO BEATTY PARK PHYSIOTHERAPY PTY LTD

Attachments: 1. Valuation Report for Beatty Park Physio February 2020 - Confidential

RECOMMENDATION:

That Council:

 APPROVES providing local public notice pursuant to section 3.58 of the Local Government Act 1995 of the proposed lease to Beatty Park Physiotherapy Pty Ltd (ACN 614 728 095) for a portion of the Beatty Park Leisure Centre, 220 Vincent Street, North Perth (Centre) on the following key terms:

1.1 Initial term: 5 years (subject to redevelopment clause) commencing 1

October 2020 (or such other date as agreed by the parties);

1.2 Option: 5 years (at City's discretion and subject to redevelopment

clause);

1.3 Premises area: 365.20m² (including pilates studio);

1.4 Rent: \$82,170 per annum including GST \$225 per m² including GST for

a Premises area of 365.20m²;

1.5 Rent review: annual CPI rent review to occur on 1 July each year of the Lease

commencing from 1 July 2021;

1.6 Outgoings: flat outgoings amount for new lease is proposed at \$21,912 per

annum including GST, equivalent to \$60 per m² for a Premises area of 365.20m², subject to a CPI increase annually on 1 July of

each year of the Lease;

1.7 Repair/maintenance: the tenant is responsible for general minor maintenance of

premises which includes replacement of fittings and fixtures including light globes and taps, re-painting of painted surfaces within the premises to ensure they remain in good repair and

cleaning (including carpets annually);

1.8 Capital upgrades: The tenant is responsible for capital upgrade and capital

expansion of all assets within the leased area and the

maintenance of the Premises fit-out;

1.9 Responsibilities of City: maintenance of roofing, mechanical services (excluding air-

conditioning system at the Premises) and main structure of the Premises (unless the damage is caused by the tenant), capital renewal and upgrade of existing assets at the City's discretion

and cleaning of the common areas within the Centre;

1.10 Redevelopment (excl. Premises):

1.10.1 the City may undertake alterations, redevelopment, repair or major works to the Centre (other than the Premises) at any time, subject to providing the tenant with 3 months' notice.

1.10.2 No compensation will be payable to the tenant for any loss of business as a result of such works. If the tenant suffers loss as a result of a downturn in foot traffic/customers which is a direct result of the works, the City will provide the tenant with a rent abatement in line with the reduction in customers.

1.11 Redevelopment (incl. Premises):

1.11.1 The City may undertake alterations, redevelopment, repair or major works (Redevelopment Works) to the Centre (including the Premises) at any time after

the second anniversary of the commencement date of the lease.

- 1.11.2 If the Redevelopment Works require vacant possession of the Premises or access to and operation of the business from the Premises would be impractical, the City may terminate the lease subject to providing the tenant with a minimum of 6 months' notice.
- 1.11.3 If the Lease is terminated within the first four years of the term, the City may, in its absolute discretion, assist the tenant with a contribution towards relocation costs to move the business to another premises or location.
- 1.12 Licence to use pool: a licence fee of \$3,840 per annum (\$320 per month) including

GST is payable by the tenant. The licence fee will be reviewed annually at CPI on 1 July of each year of the Lease. A maximum of 130 clients may use the pools over the course of any calendar month, any clients using/accessing the pools (over and above the 130 maximum) will be charged to the tenant at a rate of \$5.00

per additional client.

1.13 Use of gym: the tenant's clients may use the Centre gym subject to the client

being in the presence of a physiotherapist from the tenant's business at all times, a charge of \$10 per entry per client and the total client visits will be invoiced to the tenant at the end of each

calendar month.

- 2. If no submissions are received for alternative leasing proposals as a result of the public notice period in recommendation 1. above, DELEGATES BY ABSOLUTE MAJORITY to the Chief Executive Officer the power to enter into the lease in recommendation 1. above, and AUTHORISES the Mayor and Chief Executive Officer to affix the common seal and execute the lease.
- NOTES that if any submissions for alternative leasing proposals are received as a result of the
 public notice period in recommendation 1. above, the Chief Executive Officer will provide the
 submissions to Council for consideration and Council will determine whether to proceed with
 the proposed lease to BP Physio.
- 4. NOTES that the COVID-19 Relief and Recovery Committee approved financial relief to the BP Physio at its 12 May 2020 Meeting (Item 7.3), and APPROVES an amendment to the financial assistance as detailed below, noting that BP Pysio will request no further financial assistance:
 - "1.2 Beatty Park Physiotherapy Pty Ltd (BP Physio) estimated downturn of 60%:
 - 1.2.1 waiver of BP Physio's obligation to pay an estimated 30% of rent and variable outgoings becoming due and payable between 1 April 2020 and 30 September 2020 30 June 2020;
 - 1.2.1 deferral of the BP Physio's obligation to pay an estimated 30% of rent and variable outgoings becoming due and payable between 1 April 2020 and 30 June;"

AMENDMENT 1

Moved: Cr Gontaszewski, Seconded: Cr Topelberg

That the recommendation be amended to remove Recommendation 4 as follows:

- 4. NOTES that the COVID-19 Relief and Recovery Committee approved financial relief to the BP Physio at its 12 May 2020 Meeting (Item 7.3), and APPROVES an amendment to the financial assistance as detailed below, noting that BP Physio will request no further financial assistance:
 - "1.2 Beatty Park Physiotherapy Pty Ltd (BP Physio) estimated downturn of 60%:
 - 1.2.1 waiver of BP Physio's obligation to pay an estimated 30% of rent and variable outgoings becoming due and payable between 1 April 2020 and 30 September 2020

30 June 2020;

1.2.2 deferral of the BP Physio's obligation to pay an estimated 30% of rent and variable outgoings becoming due and payable between 1 April 2020 and 30 June;".

AMENDMENT CARRIED (8-0)

For: Mayor Cole, Cr Gontaszewski, Cr Castle, Cr Fotakis, Cr Hallett, Cr Loden, Cr Topelberg and Cr

Smith

Against: Nil

(Cr Wallace was on approved leave of absence for the Meeting.)

COUNCIL DECISION 12.4

That Council:

 APPROVES providing local public notice pursuant to section 3.58 of the Local Government Act 1995 of the proposed lease to Beatty Park Physiotherapy Pty Ltd (ACN 614 728 095) for a portion of the Beatty Park Leisure Centre, 220 Vincent Street, North Perth (Centre) on the following key terms:

1.1 Initial term: 5 years (subject to redevelopment clause) commencing 1

October 2020 (or such other date as agreed by the parties);

1.2 Option: 5 years (at City's discretion and subject to redevelopment

clause);

1.3 Premises area: 365.20m² (including pilates studio);

1.4 Rent: \$82,170 per annum including GST \$225 per m² including GST for

a Premises area of 365.20m²;

1.5 Rent review: annual CPI rent review to occur on 1 July each year of the Lease

commencing from 1 July 2021;

1.6 Outgoings: flat outgoings amount for new lease is proposed at \$21,912 per

annum including GST, equivalent to \$60 per m² for a Premises area of 365.20m², subject to a CPI increase annually on 1 July of

each year of the Lease;

1.7 Repair/maintenance: the tenant is responsible for general minor maintenance of

premises which includes replacement of fittings and fixtures including light globes and taps, re-painting of painted surfaces within the premises to ensure they remain in good repair and

cleaning (including carpets annually);

1.8 Capital upgrades: The tenant is responsible for capital upgrade and capital

expansion of all assets within the leased area and the

maintenance of the Premises fit-out;

1.9 Responsibilities of City: maintenance of roofing, mechanical services (excluding air-

conditioning system at the Premises) and main structure of the Premises (unless the damage is caused by the tenant), capital renewal and upgrade of existing assets at the City's discretion

and cleaning of the common areas within the Centre;

1.10 Redevelopment (excl. Premises):

1.10.1 the City may undertake alterations, redevelopment, repair or major works to the Centre (other than the Premises) at any time, subject to providing the tenant with 3

months' notice.

- 1.10.2 No compensation will be payable to the tenant for any loss of business as a result of such works. If the tenant suffers loss as a result of a downturn in foot traffic/customers which is a direct result of the works, the City will provide the tenant with a rent abatement in line with the reduction in customers.
- 1.11 Redevelopment (incl. Premises):
 - 1.11.1 The City may undertake alterations, redevelopment, repair or major works (Redevelopment Works) to the Centre (including the Premises) at any time after the second anniversary of the commencement date of the lease.
 - 1.11.2 If the Redevelopment Works require vacant possession of the Premises or access to and operation of the business from the Premises would be impractical, the City may terminate the lease subject to providing the tenant with a minimum of 6 months' notice.
 - 1.11.3 If the Lease is terminated within the first four years of the term, the City may, in its absolute discretion, assist the tenant with a contribution towards relocation costs to move the business to another premises or location.
- 1.12 Licence to use pool: a licence fee of \$3,840 per annum (\$320 per month) including

GST is payable by the tenant. The licence fee will be reviewed annually at CPI on 1 July of each year of the Lease. A maximum of 130 clients may use the pools over the course of any calendar month, any clients using/accessing the pools (over and above the 130 maximum) will be charged to the tenant at a rate of \$5.00

per additional client.

1.13 Use of gym: the tenant's clients may use the Centre gym subject to the client

being in the presence of a physiotherapist from the tenant's business at all times, a charge of \$10 per entry per client and the total client visits will be invoiced to the tenant at the end of each

calendar month.

- 2. If no submissions are received for alternative leasing proposals as a result of the public notice period in recommendation 1. above, DELEGATES BY ABSOLUTE MAJORITY to the Chief Executive Officer the power to enter into the lease in recommendation 1. above, and AUTHORISES the Mayor and Chief Executive Officer to affix the common seal and execute the lease.
- NOTES that if any submissions for alternative leasing proposals are received as a result of the
 public notice period in recommendation 1. above, the Chief Executive Officer will provide the
 submissions to Council for consideration and Council will determine whether to proceed with
 the proposed lease to BP Physio.

CARRIED (8-0)

For: Mayor Cole, Cr Gontaszewski, Cr Castle, Cr Fotakis, Cr Hallett, Cr Loden, Cr Topelberg and Cr

Smith

Against: Nil

(Cr Wallace was on approved leave of absence for the Meeting.)

At 8:08 pm, Cr Alex Castle left the meeting.

12.8 PROPOSED TRANSFER OF ANZAC COTTAGE TO THE NATIONAL TRUST OF WESTERN AUSTRALIA

Attachments: 1. Transfer proposal from the National Trust dated 7 July 2020 #

2. Details of the National Trust J.

RECOMMENDATION:

That Council:

- 1. RECEIVES the proposal from the National Trust of Western Australia (National Trust) for the City of Vincent to transfer ANZAC Cottage, located at 38 Kalgoorlie Street, Mount Hawthorn (ANZAC Cottage), to the National Trust, as at Attachment 1;
- 2. REQUESTS the Chief Executive Officer to provide local public notice of the proposed transfer of ANZAC Cottage to the National Trust for a period of 21 days;
- 3. NOTES the Chief Executive Officer will report back to Council on the outcome of the public consultation period in Recommendation 2. above; and
- 4. NOTES the proposed mutual surrender of the lease of ANZAC Cottage, between the City and the Vietnam Veterans Association Australia WA Branch, would occur concurrently with the proposed transfer of ANZAC Cottage to the National Trust.

COUNCIL DECISION ITEM 12.8

Moved: Cr Topelberg, Seconded: Cr Hallett

That the recommendation be adopted.

CARRIED UNANIMOUSLY (7-0)

For: Mayor Cole, Cr Gontaszewski, Cr Fotakis, Cr Hallett, Cr Loden, Cr Topelberg and Cr Smith

Against: Nil

(Cr Castle was absent from the Council Chamber and did not vote.)

(Cr Wallace was on approved leave of absence for the Meeting.)

At 8:16 pm, Cr Alex Castle returned to the meeting



7 July 2020

Mr David MacLennan Chief Executive Officer City of Vincent PO Box 82, Leederville WA 6902

Dear David

The National Trust proposes the City of Vincent transfer the title of ANZAC Cottage in Mt Hawthorn to the National Trust to ensure the enduring care and conservation of the place and to ensure that the communities of Mt Hawthorn and City of Vincent and Australia more broadly can access and be uplifted by the special stories which tell of the ANZAC spirit embedded in the place's history.

In making this submission the National Trust undertakes that ANZAC Cottage would remain open to the Mt Hawthorn and broader community as a memorial to those who fought in World War I and subsequent wars and that it would encourage a high level of community participation in the heritage values of the place. We recognise the special place the cottage holds in the heart of Mt Hawthorn people and in particular the relationship that exists between the local schools and the cottage. Moreover, there is also a special connection between the wider Western Australian community and the cottage and it is our intention to reach out to all who value the opportunity to participate in the cottage's rich and evolving history.

The National Trust understands that ANZAC Cottage is currently leased to the VVAA(WA) and it is our understanding that the VVAA(WA) is prepared to forfeit the lease in return for continued access to the cottage and that it supports the transfer of the title to the National Trust. An appropriate MOU and User Agreement would be struck which would provide the VVAA(WA) with access and enjoyment of the place. Friends of ANZAC Cottage are also invested in the place, in particular through the long association of Anne Chapple's family. The National Trust would respect this connection and likewise strike an MOU and User Agreement that would provide for the continued education and community outreach programs so successfully managed by the Friends group.

Conversations held recently with both groups evidence a willingness to cooperate as significant stakeholders who hold a mutual bond with the cottage and whose aims are aligned in sharing and telling the stories of the cottage.

The National Trust of Australia (WA) | ABN 83 697 381 616
The Old Observatory, 4 Havelock Street, West Perth | PO Box 1162, West Perth WA 6872 e trust@ntwa.com.au t (08) 9321 6088 | www.nationaltrust.org.au/wa

It is a rare opportunity to propose the acquisition of a place of such state and national significance and the Trust believes the transfer of title in favor of the National Trust meets the City's objectives for the cottage.

National Trust Senior Manager Asset management and Trust CEO recently inspected the cottage with the City's Coordinator Asset Management, Mr James Hopper. The outcome of the inspection provides the Trust with confidence to take on the cottage, in the knowledge that it will not present a substantial liability in maintenance and capital costs for the foreseeable future. We propose for further discussion, that the City assist with any unforeseen maintenance that arises over say, the next 3-5 years, so as to ensure that the liability presented by ANZAC Cottage can be managed within the Trust's resources.

In welcoming the community to ANZAC Cottage, we would apply a fee to visitation, in the same way the Trust does for all its places open to the public, which would be used to offset maintenance and capital expenses in the future. Such a fee can be moderated for community and education groups.

The National Trust of Western Australia aspires to awaken people to the value of heritage. In so doing the National Trust aims to enhance people's understanding of why heritage is important, how it enables us to explore our identity and our place in the world and how an understanding of the value of heritage contributes to a sense of well-being in society. We aim to achieve this through activities which conserve the places in our care; by educating people about the value of heritage; by raising awareness for the vital role of heritage in our society; by engaging the community, by making places accessible; and by encouraging participation in heritage based experiences through activation of the many places in our care.

Many of the places the Trust cares for explore the stories of colonisation and settlement in the nineteenth century. However, a significant association exists between places currently under the custodianship of the Trust which tell the story of World War I and the ANZAC spirit. Charles Harper was a successful businessman and politician who built Woodbridge at Guildford. Two of his sons died at the battle of the Nek, at Gallipoli. Thomas Hardey settled his family on what was to be known as Peninsula Farm in Maylands in 1830. His grandson fought in World War I and his descendants attend an ANZAC Day service there each year. The Trust's care of these places assures future generations will have access to appropriately conserved buildings and well told stories.

Community is at the heart of the National Trust's mission. Inviting the community into our places to share stories and reaching out to the community to better understand the significance of place and identity is central to all we do.

We look forward to continuing our discussion with a view to finalising the transfer of ANZAC Cottage to the National Trust of Western Australia so that the community of Mt Hawthorn, City of Vincent and the broader West Australian and indeed national community can continue to commemorate the spirit of ANZAC so magnificently enshrined in the place.

Yours sincerely

Julian Donaldson

Chief Executive Officer



INTRODUCING THE NATIONAL TRUST OF WESTERN AUSTRALIA

Statutory Status

The National Trust was founded in 1959 and constituted as a Statutory Authority under the National Trust of Australia (WA) Act 1964. The Act provides for a Council to administer the Trust. Council comprises 16 councillors elected from the membership of the Trust and 9 appointed councillors. The Trust has broad powers including: power to accept a gift of real or personal property; invest funds; sell or dispose of property; mortgage, charge or lease property vested in it; accept a covenant. The National Trust is a registered charity.

Purpose

The Trust pioneered heritage conservation in Western Australia and is chartered to conserve and interpret the natural, Aboriginal and historic heritage of our state.

What makes the National Trust unique is its focus on place. No other organisation within the history and heritage sector has this remit.

Strategy

The aim of the National Trust's strategic plan is to Awaken Our Community to the Value of Heritage

It aims to achieve this by connecting communities to the value of Western Australia's heritage diverse natural and cultural heritage.

Preserving and promoting the stories of place is at the heart of the Trust's purpose. Stories connect West Australians with their heritage.

By awakening people to the value of heritage the Trust aims to enhance people's understanding of why heritage is important, how it enables us to explore our identity and our place in the world, and how an understanding of the value of heritage contributes to a sense of well-being in society.

The Trust will achieve its aims by continuing to conserve the places in its care; by educating people about the value of heritage; by raising awareness of the vital role heritage plays in our society; by engaging the community; by making places accessible; by finding new and compatible uses for our properties; and by encouraging participation in heritage-based experiences.

The National Trust of Australia (WA) | ABN 83 697 381 616
The Old Observatory, 4 Havelock Street, West Perth | PO Box 1162, West Perth WA 6872 e trust@ntwa.com.au t (08) 9321 6088 | www.nationaltrust.org.au/wa

Scope of Activities

- The National Trust cares for 63 places, comprising some 240 buildings, from the Masonic Lodge in Cue in the north to the Israelite Bay Telegraph Station in the south east including the heritage values of the Goldfields Water Supply Scheme from Mundaring to Kalgoorlie and a diverse collection of places in between.
- Some are open to the public: Peninsula Farm in Maylands, Strawberry Hill in Albany, Woodbridge in Guildford, Ellensbrook in Margaret River, Samson House in Fremantle, Old Blythewood in Pinjarra, the York Courthouse.
- Some are leased for which we receive a commercial return, such as 57 Murray Street and Old Boys School in Perth, Wanslea in Cottesloe, North Fremantle Primary School, and the Victoria Hospital in Geraldton.
- Others are vacant such as the wonderful collection of places on the historic Greenough Flats
- Gallop House, in Dalkeith is home to a composer in residence as a part of our community engagement program.
- The East Perth Cemeteries is the burial place for most of Perth's citizens between 1829 and 1900 and is rich in history and significance.
- Our places represent the state's earliest farming endeavours from Strawberry Hill in Albany, to Peninsular Farm in Maylands, Gallop House in Dalkeith, Woodbridge in Guildford and Avondale, once a State agricultural research farm, in Beverley.
- There is a strong ANZAC storyline that connects Woodbridge in Guildford and Peninsula Farm in Maylands.
- The Trust contributes to Aboriginal heritage in a number of ways:
 - By providing a means for communities to become sustainable through foundations established in partnership with resource companies and Aboriginal Corporations.
 - Through language reclamation delivered in the Goldfields where we operate
 the Goldfields Aboriginal Language Centre whose aim is to rescue, revive
 and maintain over a dozen endangered Aboriginal languages.
 - A land management program to conserve the internationally significant rock art of the Woodstock Abydos region.
- Funding heritage conservation
 - The Trust manages numerous appeals which provide tax deductible donations for people wishing to contribute to the conservation of places they are passionate about
- · Heritage advice
 - The Trust provides advice to all levels of government and the broad community on heritage issues.
- Natural heritage

 The Trust has some 66,000 hectares under covenant and employs two officers to inspect these places.

Education

 The Trust runs a large education program that can see up to 10,000 students in a year participate in curriculum aligned programs at places such as Woodbridge in Guildford, Samson House in Fremantle, Peninsula Farm in Maylands, East Perth Cemeteries and Wonnerup in Busselton.

Collections

The Trust has a sizable collection of artefacts – some of which are
provenanced to place and some are not. Digitisation and sharing the
collection on line is making this collection more broadly available to the
community.

Archaeology

o This is important work that goes hand in hand with conservation.

Public Programs

- The Heritage Festival is our largest public program, which runs for a month over April and May each year and which sees over 40,000 people participate in a range of heritage activities across the state.
- We have a composer in residence at Gallop House, and throughout the year there are a number of events which showcase the composer and his or her work as well as offering people the opportunity to view the house.
- A Writer in Residence program launched this year and will see four writers respond to one of the Trust's places.
- o We present the CY O'Connor and Curtin Family Home lecture each year.
- An ANZAC Day Service is held at Peninsula Farm, Christmas Carols at Peninsula Farm, and Remembrance Day is commemorated at Woodbridge.
- Numerous small events are held to provide the community with the opportunity to participate in heritage experiences.

Archive

 The Trust manages an archive of historic data relating to the identification and assessment of heritage places in Western Australia which has been gathered over more than half a century.

Revenue

The Trust turns over around \$8,000,000 a year and receives around 40% of its operating revenue through an appropriation from the State, this covers around two thirds of our staffing costs and contributes approximately \$600,000 to operating expenditure. The balance of our income comes from leases and grants.

Priorities

- Increase visitation and public participation in heritage places by telling the stories of pre-settlement, settlement, and the development of Western Australia's contemporary multicultural society through the lens of the places in our care.
- 2. We aspire to enhance the conservation and interpretation of priority places over the next three years: Samson House in Fremantle, Peninsula Farm in Maylands, Wonnerup House in Busselton and Old Blythewood in Pinjarra.
- 3. We aim to significantly increase our membership and our volunteer cohort.
- 4. We aim to diversify and increase our income.
- 5. Capitalise on cultural tourism opportunities.

12.9 ADVERTISING OF AMENDED DEVELOPMENT ON CITY OWNED AND MANAGED LAND POLICY

Attachments: 1. Updated Draft Policy - Development on City Owned and Managed Land

Policy 🗓 🛣

2. Table of Submissions and Administration's Comments 🗓 🖺

RECOMMENDATION:

That Council:

- 1. APPROVES the amended draft policy 'Development on City Owned and Managed Land Policy', as at Attachment 1;
- 2. AUTHORISES the Chief Executive Officer to provide local public notice of the amended new policy in Recommendation 1. above and invite public comments for a period of at least 21 days; and
- 3. NOTES that at the conclusion of the public notice period any submissions received would be presented to Council for consideration.

COUNCIL DECISION ITEM 12.9

Moved: Cr Gontaszewski, Seconded: Cr Hallett

That the recommendation be adopted.

CARRIED UNANIMOUSLY (8-0)

For: Mayor Cole, Cr Gontaszewski, Cr Castle, Cr Fotakis, Cr Hallett, Cr Loden, Cr Topelberg and Cr

Smith

Against: Nil

(Cr Wallace was on approved leave of absence for the Meeting.)

Development on City owned and managed land policy CITY OF VINCENT

Responsible directorate	Office of the CEO	
Responsible team	Corporate Strategy and Governance - Lands	
Responsible officer	Executive Manager Corporate Strategy and Governance	
Affected teams	Lands, Development and Design, Engineering, Policy and Place	
Legislation / local law requirements	Land Administration Act 1997; Local Government Act 1995; Planning and Development Act 2005	
Relevant delegations	Nil	
Related policy procedures and	Policy 2.2.13 – Parklets	
supporting documentation	Policy 7.4.9 – Encroachments over Crown lands	
	Local Planning Policy 7.1.1 – Built Form	
	Local Planning Policy 7.5.1 – Minor Nature Development	

PURPOSE

To provide a consistent and efficient process for the City to assess third party (**Applicant**) proposals to install temporary community signage or permanent structures (**Developments**) on City owned and managed land, which includes verges, footpaths, parks and other public open spaces.

OBJECTIVE

To enable temporary community signage and permanent structures on City owned and managed land that meets the following objectives:

- Aligns with the following Strategic Community Plan priorities:
 - o Thriving Places create, enhance and promote great places and spaces for everyone to enjoy
 - Sensitive Design create unique, high quality developments that respect the City's character and respond to specific local circumstances.
- Activates the space for the benefit of the community, which could be in the form of creating public seating, tables or shelter:
- Does not privatise or enclose the space to the detriment of other users of the space;
- Adds to the amenity of the streetscape or park; and
- Does not dominate the streetscape or inhibit the normal use of the street.

SCOPE

The policy covers Developments on the following land (together defined as City Land):

City freehold land: land which the City owns beneficially and is listed as the registered proprietor on the
Certificate of Title, such as a park or other public open space;

Page | 1 TRIM Reference: D20/27760

Development on City owned and managed land policy



- Road reserve: the verge, kerb and footpath areas adjacent to roads which the City has care, control and
 management of under section 55(2) of the Land Administration Act 1997 (LAA);
- Crown reserve: parks or public recreation areas reserved by the Minister for Lands for a purpose in the public
 interest and vested (pursuant to a Management Order) in the City under section 46 of the LAA.

For the purpose of this policy the City is considered the "landowner" of City Land.

Developments or infrastructure on City land proposed by a local or public authority or government department are to be considered in accordance with the *Public Works Act 1902*, the *Main Roads Act 1930* or other enabling legislation, and are not governed by this Policy.

Developments or infrastructure on City land that solely benefits the applicant or privatises the spaces to the exclusion of the public is not governed by this Policy. If a proposal is submitted to the City it would be dealt with as follows, noting that these proposals are at Council's absolute discretion:

- (a) A landowner assessment fee of \$300 per application (as set out in the City's Schedule of Fees and Charges, as amended from time-to-time) and plans that are of a standard required for a Development Application must be submitted to the City.
- (b) The CEO will consider the proposal with reference to any relevant plans and strategies (including the Strategic Community Plan and Public Open Space Strategy) and the impact on the use of the City Land by the community. If the proposal does not align with the City's relevant plans and strategies, the CEO may refuse the proposal (without providing it to Council). If the proposal is assessed to align with the City's plans and strategies and the impact on the community use of the City Land has some community benefit, the CEO shall present the proposal to Council for consideration.
- (c) If the proposal is presented to Council, Council may, at its absolute discretion, approve the use of the City Land for this proposal, subject to the applicant entering into a licence on terms determined by a resolution of Council.
- (d) Depending on the type and purpose of the development, the consent of the Minister for Lands may be required, and if the development is for a commercial purpose the Minister for Lands may require the applicant to enter into a lease or licence or similar legal arrangement with the Minister for Lands, as opposed to the City;
- (e) If the approval of Council and/or the Minister for Lands is obtained, the development would then be progressed by the CEO in accordance with the Structures and Shelters process as outlined in this Policy, with the next step being the submission of a Development Application.

Page | 2 TRIM Reference: D20/27760

Development on City owned and managed land policy



POLICY

This Policy provides guidance on what type of temporary community signage and permanent structures would be permitted on City Land. Depending on the scale and location of the permanent structure it may be necessary for the application to be considered by Council on a case-by-case basis. Council has discretion to approve or refuse permanent structures and shelters, as detailed in this Policy.

The permitted design of permanent structures on City owned or managed land will depend on the location and the streetscape.

The table below details the application, design and approval requirements for the three types of Developments governed by this Policy.

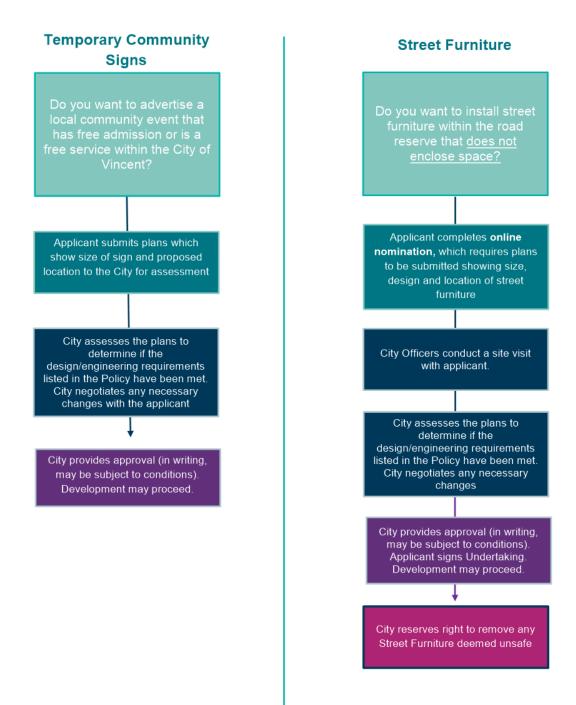
TYPE	DEVELOPMENT DESCRIPTION		APPLICATION CHECKLIST	DECISION MAKER	APPROVAL & FEE
Temporary Community Signs	Advertising a local community event that has free admission or a free service within the City Examples: carols by candlelight banners and hawker's market signage located in a park or public space. Fixed furniture within the road	V V V	No application fee No DA Plan of sign (dimensions, material and colours) Location plan No application fee	Administration (CEO) Administration	No permit, licence or fee City to issue letter of approval No fee
Furniture	reserve that does not enclose space and provides public benefit by activating the street/town centre Examples: free standing fixed bench, fixed seating, fixed umbrellas* or large fixed planter boxes within the verge/footpath area, which public can easily walk around *fixed umbrellas currently require a DA	\ \ \ \	No DA (refer to Policy 7.5.1) Plan of street furniture, including dimensions Location plan Complete online nomination	(CEO) Site visit required	City to issue letter of approval with undertaking
Structures and Shelters	Structures or shelters that create a separate space, but do not privatise it, and provide public benefit by activating the street/town centre, OR any permanent development within a park/public open space that is open to the public Examples: structures the public can walk into - canopy structure, enclosed verandah or deck within verge/footpath/park	\ \ \ \ \ \ \ \	\$200 application fee Site plan, floor plan and elevations Location plan Proposal summary DA required (to be submitted if licence approved)	Council approval of licence DA can be approved under delegated authority	Licence Annual fee of \$30/m²



Page | 3 TRIM Reference: D20/27760

Development on City owned and managed land policy CITY OF VINCENT

Application assessment processes

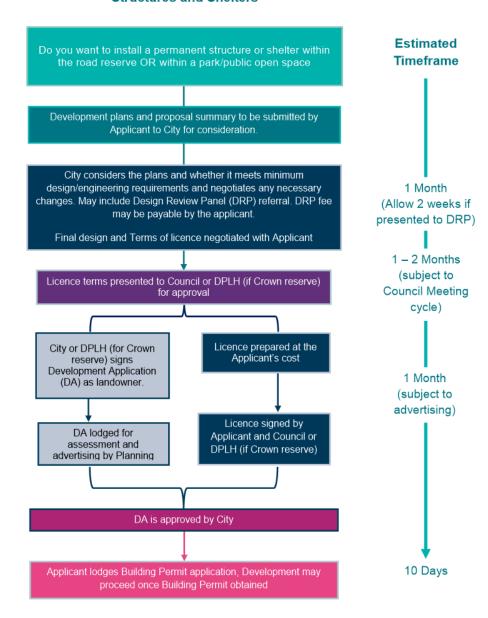


Page | 4 CM D20/84083

Development on City owned and managed land policy CITY OF VINCENT

Application assessment processes

Structures and Shelters



Page | 5

Development on City owned and managed land policy



1) Temporary Community Signs

- (a) To install a temporary community sign or sign for a free community event for 30 days or less, within the City of Vincent, a location plan and plan of the sign shall be submitted online here.
- (b) The sign must meet the following requirements -

1	advertising a local community event with free admission that is open to the general public or a free service that is located or accessible within the City;
2	located minimum 1.5 m away from any traffic signage and located as to not impede sight lines for pedestrians or vehicles;
3	does not exceed 1.5m in height and does not exceed an area of 1.5 m ² ;
4	is not attached to a tree;
5	is placed so as not to obstruct or impede use of any pedestrian path;
6	is not attached to any existing street furniture;
7	is not located within or adjacent to the road reserve of Charles Street or East Parade;
8	is made of non-reflective material and is not of a colour distracting to vehicle drivers;
9	relates only to the event or service, with the exception that a third party sponsoring the event may include a logo or similar acknowledgement on the sign, provided it does not occupy more than 20% of the sign's face area. This does not include the City's logo;
10	is removed within 24 hours after the date of the event or, if advertising a service, immediately on the conclusion of the 30 day period;
11	complies with the City Local Government Property Local Law – signage provisions.

- (c) The City agrees that a temporary community sign may be installed for a maximum of 30 days in any 12 month period without the need for Development Approval as long as the sign meets the above requirements.
- (d) Any sign that does not comply with the provisions above and does not have Development Approval from the City will be removed by the City immediately and held for 24 hours before disposal.



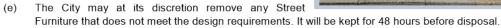
Page | 6 CM D20/84083

Development on City owned and managed land policy 🝕



2) Street Furniture

- (a) To install Street Furniture submit plans online here.
- (b) The Street Furniture must meet the below design requirements.
- (c) The Street Furniture is generally exempt from requiring a Development Application, as set out in the <u>City's Policy</u> 7.5.1. - Minor Nature Development.
- (d) A site visit by City Officers would be required and scheduled once the proposed plans are submitted online.





	DESIGN REQUIREMENTS FOR STREET FURNITURE
1	The Street Furniture must be all times open and inviting to enjoyment by the general public;
2	There must be a minimum 2m clear pedestrian zone (reduction to 1.5m at City's sole discretion) aligned to the front boundary of the adjacent building, unless justified to abut the kerb buffer ;
3	There must be 600mm minimum space maintained clear at all times between the face of the kerb and the start of either the frontage zone or the clear pedestrian zone;
4	The Street Furniture must be located wholly within the frontage zone of the Applicant's business or land;
5	The Street Furniture is located outside of any clear corner zone as measured at a 45° angle from the corner of the business to the kerb;
6	For any structures extending greater than 4m in length adjacent to the carriageway a break must be provided to allow pedestrian access to the kerb;
7	A minimum clearance of 2.4 metres shall be provided from finished ground level to the lowest part of the canopy, umbrella, arbour, shade sail or other similar shelter;
8	Any existing street trees/plantings must be incorporated into the design;
9	If the Street Furniture is above or within 1m of any public utility service pit, the Street Furniture must be capable of removal without damage to the Street Furniture or the service pit.

	UNDERTAKING TERMS
1	Applicant to hold a valid annual Outdoor Eating Permit (apply online here), which includes public liability insurance.
2	Applicant to indemnify the City and the Minister for Lands (if Crown land or Crown road reserve);
3	Applicant to maintain and repair the Street Furniture at the Applicant's cost;
4	A new undertaking will be required with new business/land owner on sale/transfer of business/land;
5	Applicant to remove the Street Furniture and make good to the satisfaction of the City at the request of the City, public utility provider or the Minister for Lands (if Crown land or Crown road reserve); and
6	Applicant to immediately remove any street furniture that is not in accordance with the design requirements, or in the event the City removes the structure as it is unsafe or not in compliance, pay the costs associated with the removal within 14 days of the City issuing notice of the costs.

Page | 7

Development on City owned and managed land policy 🍣 🦫



3) Structures and Shelters

- (a) Council will consider these structures on a case by case basis, considering the design requirements set out below. Council at its discretion may grant a licence on the terms set out below.
- (b) The purpose of the structure is to activate the public space by providing shelter and amenity to the street, town centre or public space, without privatising, enclosing or unduly restricting pedestrian access to the road, footpath and adjacent shops.
- (c) A landowner assessment fee of \$200 per application (as set out in the City's Schedule of Fees and Charges as amended from time to time) is required. If a licence is granted by Council a DA with applicable fee must be submitted to the City.
- (d) The structure must align with the existing streetscape and provide a public benefit consistent with the existing use of the space.
- (e) The structure may be referred to the City's Design Review Panel (DRP) by the City or the applicant. A fee may be payable depending on the level of assessment required.
- (f) Structures/ shelters on City land may form part of a development on the adjacent private land. The Development Application for the development on the private land can be progressed independently of the structure/ shelter proposed on City land. In the event that the Applicant wants the development to be considered as a whole, the Chief Executive Officer's approval to sign the DA as the landowner of the City land can be sought. The signing of the DA does not indicate that the City supports the proposed development and is at the Chief Executive Officer's sole discretion, and will be subject to the Applicant undertaking to enter into a licence if the DA is approved.

	DESIGN REQUIREMENTS
1	Is at all times unenclosed and inviting to enjoyment by the general public, adding amenity to the street,
2	There is a minimum 2m clear pedestrian zone (reduction to 1.5m at Council's sole discretion) aligned to the front boundary of the business, unless justified to abut the kerb buffer;
3	600mm minimum space maintained clear at all times between the face of the kerb and the start of either the frontage zone or the clear pedestrian zone;
4	The structure is located wholly within the frontage zone of the Applicant's business or land;
5	The structure is located outside of any clear corner zone as measured at a 45° angle from the corner of the business to the kerb;
6	For any structures extending greater than 4m in length adjacent to the carriageway a break must be provided to allow pedestrian access to the kerb;
7	A minimum clearance of 2.4 metres shall be provided from finished ground level to the lowest part of the canopy, umbrella, arbour, shade sail or other similar shelter;
8	The structure incorporates any existing verge trees;
9	15% of the structure area is plantings (including planter boxes) or tree canopy;
10	The structure does not obstruct access to any public utility service pit or infrastructure;
11	The structure does not fully enclose more than 60% of any side (which means at least 40% of each side of the structure is open)
12	Any café blinds forming part of or in any way attached to the structure are to be made of transparent material, be removable and be removed daily at closure of the business.

Page | 8 CM D20/84083

Development on City owned and managed land policy CITY OF VINCENT

	LICENCE REQUIREMENT/TERMS – SUBJECT TO COUNCIL APPROVAL
1	licence fee of \$30/m² (indexed annually by CPI);
2	term of up to 5 years with a 5 year licence extension option;
3	hold public liability insurance to a minimum value of \$20,000,000 (per claim);
4	indemnify City and the Minister for Lands (if Crown land or Crown road reserve);
5	maintain and repair the Development at the Applicant's cost;
6	assign the licence to new business/land owner on sale/transfer of business/land;
7	remove the Development and make good to the satisfaction of the City at the request of the City, public utility provider or the Minister for Lands (if Crown land or Crown road reserve) or on termination of the licence;
8	no compensation is payable for disruption or damage when the City, a public utility provider or the Minister makes a request under subclause (7) above; and
9	City may require a caveat to be registered against the Applicant's land/business premises.
10	The City's cost of preparing the licence, caveat (if required) and registration of the caveat will be payable by the Applicant.

SIGNING OF DEVELOPMENT APPLICATIONS AS THE LANDOWNER

Development Applications are required for Structures and Shelters only*.

If the Structure or Shelter is located on:

- (a) on a road reserve or Crown reserve and the proposal is inconsistent with the reserve's purpose, the Development Application is required to be signed by the Minister for Lands as the landowner prior to lodgement with the City for planning assessment; or
- (b) on City owned freehold land or Crown reserve where the proposal is consistent with the reserve's purpose, the City will sign the Development Application as landowner.

For (a), the City will forward the Development Application to the Minister for Lands once the City has assessed the Development Application and the Applicant undertakes to enter into the licence on the terms approved by Council.

*A DA is currently required for fixed umbrellas, as set out in the City's Policy 7.5.1 - Minor Nature Development

Page | 9

Development on City owned and managed land policy



GLOSSARY

activity corridor means the areas identified by the same name in the City's Planning Policy 7.1.1 - Built Form;

carriageway means the part of the road reserve built for the movement and parking of powered, wheeled vehicles;

clear corner zone means the area as measured at a 45° angle from the building corner left clear of any structures and street furniture including litter bins, signs and the like must remain for the free passage of the public within the pedestrian path and the carriageway;

clear pedestrian zone means the area between 2m and 1.5m wide left clear of any structures and street furniture including litter bins, signs and the like must at all times be maintained for the free passage of the public within the pedestrian path part of the road reserve;

frontage zone means the area immediately adjacent to the abutting property between the property boundary and the end of the kerb buffer, excluding the clear pedestrian zone;

kerb buffer means the 600mm minimum space maintained clear at all times between the face of the kerb and the start of either the frontage zone or the clear pedestrian zone;

pedestrian path means the part of the road reserve built for the movement and rest of pedestrians, and can include street furniture so long as a clear pedestrian zone is maintained;

public benefit means the unrestricted use of a space, fitting, structure or item of street furniture for rest, shelter or the use intended by design without any obligation or implied obligation to pay any fee or purchase any product from an adjacent or associated business;

street furniture means any structure, bench, seat, litter bin, bicycle rack, payphones, street kiosks, vending machines, table, free standing unit and other items that may be reasonably characterised as street furniture for the use or enjoyment of the public within the Road Reserve; and

town centre means the areas identified by the same name in the City's Planning Policy 7.1.1 - Built Form.

OFFICE USE ONLY	
Initial Council adoption	DATE: <approval date="">, REF# <trim ref=""></trim></approval>
Reviewed / Amended	DATE: <approval date="">, REF#: <trim ref=""></trim></approval>
Next Review Date	DATE: <review date="">,</review>

Page | 10 CM D20/84083

Development on City Owned and Managed Land Policy: Summary of Submissions

Community Submissions

Relevant Development	Comment or Query	Administration Response
Туре		
Tier1/ Community Signage	 Silent on support/opposition. Forms for application should be simple and specific for each type of development. Previous signage has been approved and hung within 20 metres of signalled intersections. Why has this requirement changed? 	1. Agreed. Applications for signs and street furniture can be made via an online form (specific form for each type). The online form will be simple and require minimal information – location plan and plan showing dimensions. Applications for structures will require higher level of detail.
		2. Setting signage away from an intersection reduces the exposure of the sign to passing traffic, particularly traffic stopped at traffic lights. However, signs at intersections create concerns around distraction for drivers when navigating cycle, pedestrian and cross-directional traffic.
Tier 3/ Street Furniture	Silent on support/opposition. 1. It is proposed that small developments should not incur a fee (Tier 3).	No application fee is payable for signs and street furniture. \$200 application fee payable for structures and shelters.
	We have in consideration now a wide scope for small projects. This proposed system increases the challenges here for us financially and detracts from the motivation.	2. Noted and agreed – fee removed. It is understood that the nominal fee may have an unintended impact discouraging proposals being presented to the City.
Tier 3/ Street Furniture	Silent on support/opposition. 1. Does this system of compliance apply to Town Team initiatives?	Yes. The policy will apply to any permanent fixtures installed on City freehold or Crown land (including road reserves) by private party.
	Does this mean every project proposed under Tier 3 will incur a fee?	Application fee has been removed for street furniture.
	3. With very small scale projects, what specific support exists at least in principle to Town Team initiatives like ours now resulting from this revision process?	There is the opportunity for collaboration with the City on small projects. The City's Place Managers can assist with this

Tier 3/ Street Furniture Tier 4/ Structures and Shelters

Opposed

- There are already examples where development on verge areas creates conflict between business workers and patrons with pedestrians and bike riders. These conflict areas create the potential for collisions and injury.
- The policy should include greater consideration about the consequences where footpaths are taken over by the types of development that the policy deals with. If such development means that footpath cannot be used as a transport route for riders and pedestrians, then the policy should require an alternative to be provided. For example, take away road space used for parking and repurpose it for pedestrians and riders.
- The placement of large structures on footpaths can create enclosed hidden spaces where the risk of physical assault is heightened. The creation of places where people are hidden form an unlicensed view is against the principle of safe community design (CPTED).

- The City reserves right of removal for any development in the road reserve. Should any Street Furniture or Structures or Shelters result in an increase in physical injury, the City will respond accordingly. Further, the City has reviewed all insurance claims for injury from public street furniture or within town centres for the past five years, with no incidents on record.
- 2. The proposed policy looks to enable Street Furniture and Structures and Shelters within the City's town centres. The City's town centres include infrastructure to improve conditions for sharing of the whole road including shared cycling areas and traffic calming. It is anticipated that further development along the kerb will have a further traffic calming effect and improving the environment for walking and cycling in the whole of the street. It is noted that a firm requirement that 2m-1.5m clear zone be maintained for pedestrian passage.
- The City is unaware of any increase in crime associated with installation of street furniture or Parklets within the City's town centres. Should an issue emerge the City will take appropriate action which may include removal of installations.

Whole Document

Opposed

- It is not clear early in the document that Tiers 3/Street Furniture and Tier 4/Structures and Shelters exclude proposals that privatise portions of the public domain, and even then, it is not absolutely clear and inconsistently defined. The Tier 3/Street Furniture examples given on page 2 of 'developments' appear to have privatised part of the footpath and is inconsistent with the requirement to not privatise the site.
- It is agreed that privatisation of the public realm does not align with the purpose of this policy. The policy purpose and objective has been updated, and the scope of the policy changes to remove any developments that are for a purely private purpose of exclude public use.
- It is considered that the distinction between Street Furniture and Structures and Shelters is in risk, scale and impact. To capture this

- 2. Why is there a distinction between proposals that seek to enclose an area and those that don't, if the intention is that they both should be available to everybody?
- Why pay \$30/m² (which is way too low) if everybody can use the space but you have 'enclosed' it rather than left it unenclosed.
- 4. The design requirement for Tier 3/Street Furniture explicitly says 'does not privatise the site' yet the corresponding clause for Tier 4/Structures and Shelters drops the 'does not privatise the site' but still keeps the remainder of the statement 'with or without association of the Applicant's business'. The requirement should be the same for both.
- 5. It needs to be made clear in the descriptions of Tiers 3/Street Furniture and Tier 4/ Structures and Shelters (table on page 2) that public access and the public's ability to use the infrastructure must be maintained and not be tied to the adjacent business. Any intention to obtain exclusive private access should be considered as a Tier 5/Private infrastructure proposal. I think Tier 3/Street Furniture and Tier 4/ Structures and Shelters should be treated in a similar way to a Parklet in that anybody may use it and there must be a sign to that effect.
- 6. It is also not clear why public notice is required for Tier 4/Structures and Shelters but not for Tier 3/Street Furniture. I accept there may be a requirement for public notice if the market value is greater than \$5,000 per annum. However I think the key words are 'market value' that is not the same as licence fee. This calls into question exactly what

- distinction, street furniture (an object in space) is separated from larger shelters or structures (the enclosure of space). All developments are intended to be accessible outside of the adjacent businesses trading hours.
- 3. It is acknowledged that installation of a more substantial Structures and Shelters will be intended to provide financial benefit to the adjacent business. However, as the road reserve is Crown land it is problematic to obtain valuations for the land impacted. \$30/m² is a nominal rate fee and subject to reconsideration.
- 4. It is agreed that the current language around privatisation and open to the general public is inconsistent and may be confusing. It is agreed the statement around public access should be consistent across both development types.
- City will consider requirement for a sign similar to the requirement from the City's Parklet Policy 2.2.13 cl. 10.4 – 'Public Parklet' Sign and section 12. – Maintenance.
- 6. Regarding public notification, the Local Government Act 1995 requires public notice of any leased or licenced property unless granted exemption in a regulation. Local Government (Functions and General) Regulations 1996, Regulation 30(2)(a) exempts property with a market value less than \$5,000. As market value is problematic to determine the provision is included at cl. 4(c) to make clear the City's legislative requirement may be relevant.
- Each comment has been addressed in turn below:

- market value is, how it is determined, who determines it, and why it does not apply for Tier 3/Street Furniture sites. I'd suggest that there is a connection between 'market value' and the cost of the proposed infrastructure that needs recognition and may provide a better way of differentiation between Tier 3/Street Furniture and Tier 4/ Structures and Shelters.
- The distinction between Tiers 3/Street Furniture and Tier 4/ Structures and Shelters needs review and should consider:
 - a. The proposition that Tiers
 3/Street Furniture and Tier 4/
 Structures and Shelters are
 equivalents of a Parklet, albeit
 one that is on the footpath rather
 than the road;
 - That there really isn't a difference between enclosed and unenclosed areas if the intention is that neither will privatise the footpath:
 - That both enclosed and unenclosed proposals should have signs that make it clear that anybody can use them;
 - d. That there will be a penalty if a business tries to claim that only their patrons may use such a facility;
 - e. Is the distinction between Tiers 3/Street Furniture and Tier 4/ Structures and Shelters actually the market value (however defined)? Should proposals with a lower market value should be treated differently than those with a higher market value.
- The fact that 'Design Requirements' and 'Licence Requirements' are in one table makes it look as if the two are related. They should be split into two tables.

- a. It is acknowledged that Structures and Shelters could be considered the equivalent of a Parklet allowed under City Policy 2.2.13. It is considered that Tier 3 developments are of lower impact and are more comparable with City owned public seating, bins, bike racks or other typical street furniture.
- b. The wording around privatisation of the area is problematic as addressed in comment 4. above.
 Is it considered that there is an appreciable impact and risk distinction between Street Furniture and Structures and Shelters
- As stated in comment 5. above, the provisions of Parklet Policy 2.2.13 will be reviewed.
- d. Penalties beyond removal of development at cost of owner have not been considered at this time.
- The proposed policy intends to adopt a more permissible approach to Tiers 3/Street Furniture than Tier 4/ Structures and Shelters in recognition of distinction in risk and impact.
- Agreed. This is a formatting issue and alternative layouts have been drafted
- Requirement for Section 70A notifications for Street Furniture has been removed. Regarding the caveat for Structures and Shelters, an absolute caveat over the adjacent property would enable the City to enforce the obligations of the installing party or the landowner.
- 10. It is intended that Street Furniture be considered in the City's Planning Policy – Minor nature Developments pending review as development that is exempt from

- 9. The requirements for Section 70A (Tier 3/Street Furniture) and a caveat (Tier 4/Structures and Shelters) need review. What is the caveat supposed to cover? If it is the potential cost of removing a structure than it just reinforces the concept that the differences between development types are related to the size/cost of the structure rather than whether it is enclosed or not.
- 10. It is not clear why a DA is required for an enclosed structure but not an unenclosed structure - does the Planning and Development Act 2005 allow this?
- 11. The minimum height for 'above head canopy, umbrella etc.' should be from the footpath immediately under the component and not the adjacent road surface it is about people on the footpath, not the cars on the road.
- 12. The definition of clear pedestrian zone should indicate a minimum width of 1.5 metres to reinforce the need to allow free pedestrian access, particularly for those in wheelchairs.
- 13. The definition/use of 'frontage zone' is confusing and not consistent with the photo on page 5. Is it supposed to define the limits along the length of the building rather than the distance from a building?
- 14. The policy should have a number to make easier to reference.
- 15. The 'heading block' with the responsible directorate is of minor importance and should be moved to the end of the document for that the 'policy' component takes precedence.

- requiring a development application.
- Agreed. Wording of minimum above head heights will be considered.
- 12. 2m 1.5m minimum clear pedestrian zone is included as design requirement 1 for both Tier 3 and 4.
- 13. The definition of 'frontage zone' can be considered for rewording.
- Numbering of the policy will be in accordance with the City's standards at time of adoption.
- 15. Final formatting and style is yet to be determined. Diagrams will be included to clarify design requirements.

Whole Document

Silent on support/opposition.

- Is it worth providing a definition for public benefit?
- For Tier 1/Temporary Signs, an area of 1m2 is pretty small. This would be useful for pedestrians. Moving vehicles would struggle to see/ read
- 3. Is there something the City can build in about identifying locations where these services would be appropriate and reallocating service nodes?
- 4. Is Tier 2/Public Infrastructure this covered in the act elsewhere?
- The requirement for public liability of Tier 3/Street Furniture, is 20 million too high for many businesses?
- Do you need a note here about distances from intersections? Not for over regulation but these pinch points can get a little tight if there is too much 'public realm content' there.
- 7. How will you co-ordinate between several of these in a row. Good problem to have – but access through is important too. Is this between different operators? Who gets priority if 2 in a row?
- 2.4 from the surface of the adjacent carriage way. Shouldn't this be from the footpath? (kerb depths vary everywhere and will reduce your 2.4m)
- For Tier 4 licence fees, will you prorata if just for part of the year?
- 10. How will power access be managed?
- 11. Gas cannisters on heaters?

- Definition has been included for 'public benefit'.
- Agreed. Current 1m² limit on signage may be considered too small to be of benefit applicant proposing a sign. Balance needs to be found between sign readability, distraction to vehicle operators and impact.
- For Street Furniture, wording will be included in reference to accessing service pits. For Shelters and Structures, such concerns will be raised during the design process.
- Policy has been updated to reference relevant legislation for public works.
- Public liability coverage for Street Furniture to be reviewed alongside existing requirements of Outdoor Eating Permit.
- Agreed. Exclusion controls around trafficable corners may be required.
- The role of the Place Managers for each town centre is to balance competing interests and needs. Place Managers will take action as necessary to maintain the useability of the public realm.
- 8. Yes, wording updated.
- The anticipated licence term for Structures and Shelters is 5 years with a 5 year option. It is not expected that developments of this scale and expense will be in place for less than one year.
- Power solutions will have to be either provided from the adjacent business or through non-grid means (ie. solar lights).

- 12. Overhead catenary lighting?
- 13. How will the balance be struck between permitting development and not impeding long term plans for the town centres?
- 14. What happens when temporary in nature development need to be removed if they become beloved community features but imped a larger purpose?
- 15. Only applies to 'city streets' Main Roads etc may have a different view. Is it worth distinguishing this?

- Heating and micro climate solutions can be negotiated with Administration during the design stages.
- 12. As above.
- 13. The risk level of each development type is considered in-line with relative application complexity. For lower risk proposals (Temporary Signage and Street Furniture) it is proposed the City accept the low level risk alongside reservation of rights to remove any installation. For the remaining higher impact developments careful consideration will be required before granting any proposal approval to build.
- 14. The City has a number of alternative options for businesses, community groups and residents to engage with City Land. Should a development need be removed opportunity will be explored to provide similar service in another format if deemed appropriate by the City as the issue arises.
- 15. Agreed. Roads under management of Main Roads of Western Australia do not fit within the definition of 'City Land' and therefore are not suitable for consideration under this Policy.

State Government Submissions

Main Roads Western Australia			
Whole	Supportive	1. The City does not have care,	
Document	 Any proposals for Tier 1/Temporary Signs proposed along State controlled roads (East Parade and Charles Street) should be submitted as a development application and referred to Main Roads. 	control and management of State controlled roads, therefore it is inappropriate for proposals to be considered in such locations under this Policy as noted above. Exclusion of State controlled roads from the operation of the Policy on	

- 2. Any proposals for Tiers 3/Street Furniture and Tier 4/ Structures and Shelters proposals within land reserved Primary Regional Road under the City's LPS2 (East Parade, Lord Street, Leederville Parade, Mitchell Freeway and Graham Farmer Freeway) should also be submitted as a development application and referred to Main Roads.
- that basis that these roads are managed by Main Roads.
- Land reserved as Primary Regional Road are largely State controlled roads as noted above and are not considered under this Policy. Other land reserved are considered unlikely to attract proposals, Administration can deal with any applications as they arise from time to time.

Department of Planning, Lands and Heritage (Lands Team)

Whole Document

Supportive

Notes on developments in road reserves:

- 1. Commercial signage on a road reserve is usually unsupported.
- Development proposals that take exclusive use of the road and/or generate commercial benefit to other than the adjacent business will usually require tenure under the Land Administration Act 1997, this may involve the sale of the land or closure of the road, easement or lease.

Notes on signing development applications as landowner:

 The City may sign on behalf of the Minister for Lands on Crown Reserves with a Management Order in favour of the City and the development is not for commercial benefit, or if the land is a road and proposal considered a 'minor building encroachment'.

- Agreed. Temporary Signage permits signs advertising a local community event or service to include third party sponsorship or acknowledgement to a maximum of 20% sign face area.
- Noted. The Policy, particularly Structures and Shelters includes the requirement for proposals to be freely accessible to the public. Any other proposals will be referred to the Department of Lands.
- Noted. Any proposals under the Policy on Crown Reserves will be referred as appropriate. Proposals under the Policy are not anticipated to be consistent with the definition of 'minor building encroachment'.

10.2 TENDER 576/20 - PAVEMENT PROFILING & SUPPLY AND LAYING OF HOT MIXED ASPHALT - APPOINTMENT OF SUCCESSFUL TENDERER

Attachments: 1. Evaluation Schedule - Confidential

RECOMMENDATION:

That Council ACCEPTS the tenders submitted from WestCoast Profilers Pty Ltd, for profiling services, and Asphaltech Pty Ltd, for the supply and laying of hot mixed asphalt, for Tender 576/20 for Pavement Profiling & Supply and Laying of Hot Mixed Asphalt.

Moved: Cr Loden, Seconded: Cr Castle

That the recommendation be adopted.

PROCEDURAL MOTION

MEETING BE NOW CLOSED

Moved: Cr Hallett, Seconded: Cr Castle

That the meeting be now closed to discuss the confidential attachments.

CARRIED UNANIMOUSLY (8-0)

For: Mayor Cole, Cr Gontaszewski, Cr Castle, Cr Fotakis, Cr Hallett, Cr Loden, Cr Topelberg and Cr

Smith

Against: Nil

(Cr Wallace was on approved leave of absence for the Meeting.)

PROCEDURAL MOTION

Moved: Cr Topelberg, Seconded: Cr Castle

That Council resume an "open meeting".

CARRIED UNANIMOUSLY (8-0)

For: Mayor Cole, Cr Gontaszewski, Cr Castle, Cr Fotakis, Cr Hallett, Cr Loden, Cr Topelberg and Cr

Smith

Against: Nil

(Cr Wallace was on approved leave of absence for the Meeting.)

COUNCIL DECISION 10.2

That the recommendation be adopted.

CARRIED UNANIMOUSLY (8-0)

For: Mayor Cole, Cr Gontaszewski, Cr Castle, Cr Fotakis, Cr Hallett, Cr Loden, Cr Topelberg and Cr

Smith

Against: Nil

(Cr Wallace was on approved leave of absence for the Meeting.)

At 8.32pm, Cr Alex Castle left the meeting.

At 8:54 pm, Cr Alex Castle returned to the meeting.

12.3	APPOINTMENT OF	F ELECTED	MEMBERS AN	D COMMUNITY	/ REPRESENTATIVES	TO ADVISORY
	GROUPS					

Attachments:

- 1. Nominations for Children and Young People Advisory Group Confidential
- 2. Nominations for Arts Advisory Group Confidential
- 3. Nominations for Sustainability and Transport Advisory Group Confidential
- 4. Summary of nominations and recommendations for CYPAG Confidential
- 5. Summary of nominations and recommendations for Arts Advisory Group Confidential
- 6. Summary of nominations and recommendations for Sustainability and Transport Advisory Group Confidential

RECOMMENDATION:

That Council:

1.	APPOINTS the following Elected Members as Council's representatives on the below advisory
	groups for a term expiring on 16 October 2021:

1.1.	Arts Advisory	Group	(2 Elected	Members)

	Members:
	1. Cr;
	2. Cr;
	2. 01,
	and the Chair of the Advisory Group will be Cr;
1.2.	Children and Young People Advisory Group (2 Elected Members)
	Members:
	1. Cr;
	2. Cr;
	2. 3,
	and the Chair of the Advisory Group will be Cr;
1.3.	Sustainability and Transport Advisory Group (2 Elected Members)
	Members:
	1. Cr;
	2. Cr;
	2. 01,
	and the Chair of the Advisory Group will be Cr;

- 2. RECEIVES the community nominations at Confidential Attachments 1, 2 and 3;
- 3. APPROVES an amendment to clause 3.2 of the Arts Advisory Group Terms of Reference to increase community membership from "up to 10" to "up to 11".
- 4. APPOINTS the following community representatives to the City's advisory groups for a term expiring on 16 October 2021:
- 4.1 Arts Advisory Group (up to 11 community members), as detailed in Confidential Attachment 4;
 - 1. Applicant 2;
 - 2. Applicant 3;
 - 3. Applicant 5
 - 4. Applicant 6;

- 5. Applicant 7;
- 6. Applicant 8;
- 7. Applicant 9;
- 8. Applicant 12;
- 9 Applicant 13;
- 10. Applicant 14.
- 11. Applicant 18;
- 4.2 Children and Young People Advisory Group (up to 6 community members), as detailed in Confidential Attachment 5;
 - 1. Applicant 1;
 - 2. Applicant 2;
 - 3. Applicant 3;
 - 4. Applicant 4; and
 - 5. Applicant 5.
- 4.3 Sustainability and Transport Advisory Group (up to 10 community members), as detailed in Confidential Attachment 6.
 - 1. Applicant 1;
 - 2. Applicant 2;
 - 3. Applicant 3;
 - 4. Applicant 4;
 - 5. Applicant 6;
 - 6. Applicant 7;
 - 7. Applicant 8;
 - 8. Applicant 9;
 - 9. Applicant 10; and
 - 10. Applicant 11.

COUNCIL DECISION ITEM 12.3

Moved: Cr Topelberg Seconded: Cr Hallett

That the recommendation be adopted.

MEETING BE NOW CLOSED

Moved: Cr Topelberg, Seconded: Cr Gontaszewski

PROCEDURAL MOTION

That the meeting be now closed.

CARRIED UNANIMOUSLY (7-0)

For: Mayor Cole, Cr Gontaszewski, Cr Fotakis, Cr Hallett, Cr Loden, Cr Topelberg and Cr Smith

Against: Nil

(Cr Castle was absent from the Council Chamber and did not vote.)

(Cr Wallace was on approved leave of absence for the Meeting.)

MEETING PROCEDURES LOCAL LAW BE SUSPENDED

Moved: Cr Topelberg, Seconded: Cr Gontaszewski

That the Meeting Procedures Local Law be suspended.

CARRIED UNANIMOUSLY (7-0)

For: Mayor Cole, Cr Gontaszewski, Cr Fotakis, Cr Hallett, Cr Loden, Cr Topelberg and Cr Smith

Against: Nil

(Cr Castle was absent from the Council Chamber and did not vote.)

(Cr Wallace was on approved leave of absence for the Meeting.)

RESUMPTION OF MEETING PROCEDURES LOCAL LAW

Moved: Cr Topelberg, Seconded: Cr Fotakis

A motion was moved that Council resume the Meeting Procedures Local Law.

CARRIED UNANIMOUSLY (7-0)

For: Mayor Cole, Cr Gontaszewski, Cr Fotakis, Cr Hallett, Cr Loden, Cr Topelberg and Cr Smith

Against: Nil

(Cr Castle was absent from the Council Chamber and did not vote.)

(Cr Wallace was on approved leave of absence for the Meeting.)

PROCEDURAL MOTION

Moved: Cr Loden, Seconded: Cr Fotakis

That Council resume an "open meeting".

CARRIED UNANIMOUSLY (7-0)

For: Mayor Cole, Cr Gontaszewski, Cr Fotakis, Cr Hallett, Cr Loden, Cr Topelberg and Cr Smith

Against: Nil

(Cr Castle was absent from the Council Chamber and did not vote.)

(Cr Wallace was on approved leave of absence for the Meeting.)

COUNCIL DECISION ITEM 12.3

RECOMMENDATION:

That Council:

- 1. APPOINTS the following Elected Members as Council's representatives on the below advisory groups for a term expiring on 16 October 2021:
- 1.1. Arts Advisory Group (2 Elected Members)

Members:

- 1. Cr Smith:
- 2. Cr Fotakis

and the Chair of the Advisory Group will be Cr Fotakis;

1.2. Children and Young People Advisory Group (2 Elected Members)

Members:

- 1. Cr Castle:
- 2. Cr Smith

and the Chair of the Advisory Group will be Cr Castle;

1.3. Sustainability and Transport Advisory Group (2 Elected Members)

Members:

- 1. Cr Loden;
- 2. Cr Hallett

and the Chair of the Advisory Group will be Cr Loden;

- 2. RECEIVES the community nominations at Confidential Attachments 1, 2 and 3;
- 3. APPROVES an amendment to clause 3.2 of the Arts Advisory Group Terms of Reference to increase community membership from "up to 10" to "up to 11".
- 4. APPOINTS the following community representatives to the City's advisory groups for a term expiring on 16 October 2021:
- 4.1 Arts Advisory Group (up to 11 community members), as detailed in Confidential Attachment 4;
 - 1. Paula Hart;
 - 2. Simon Venturi
 - 3. Liz Gray
 - 4. Claudia Alessi;
 - 5. Sioux Tempestt;
 - 6. Alexandra Thomson;
 - 7. Johnny Doan;
 - 8. Nathan Giles:
 - 9 Sharmila Wood
 - 10. Eduardo Cossio.
 - 11. Suzanne Worner;
- 4.2 Children and Young People Advisory Group (up to 6 community members), as detailed in Confidential Attachment 5:
 - 1. Suzanne Lawrence;
 - 2. David Reid
 - 3. Shan Stockdale
 - 4. Abid Imam; and
 - 5. Daniel Langlands.

Item 12.3

- 4.3 Sustainability and Transport Advisory Group (up to 10 community members), as detailed in Confidential Attachment 6.
 - 1. Chris Cutress;
 - 2. Adam Wilmot
 - 3. Katherine Celenza;
 - 4. Julian Ledger;
 - 5. Catrina Wold;
 - 6. Suzanne Randle;
 - 7. Jacinta Key;
 - 8. Ian Kininmonth;
 - 9. Helen Griffiths; and
 - 10. Christopher Wilson.

CARRIED UNANIMOUSLY (7-0)

For: Mayor Cole, Cr Gontaszewski, Cr Fotakis, Cr Hallett, Cr Loden, Cr Topelberg and Cr Smith

Against: Nil

(Cr Castle was absent from the Council Chamber and did not vote.)

(Cr Wallace was on approved leave of absence for the Meeting.)

13 MOTIONS OF WHICH PREVIOUS NOTICE HAS BEEN GIVEN

Nil

14 QUESTIONS BY MEMBERS OF WHICH DUE NOTICE HAS BEEN GIVEN (WITHOUT DISCUSSION)

Nil

15 REPRESENTATION ON COMMITTEES AND PUBLIC BODIES

Nil

16 URGENT BUSINESS

Nil

17 CONFIDENTIAL ITEMS/MATTERS FOR WHICH THE MEETING MAY BE CLOSED

Nil

18 CLOSURE

There being no further business, the Presiding Member, Mayor Emma Cole, declared the meeting closed at 8.55pm with the following persons present:

PRESENT: Mayor Emma Cole Presiding Member

Cr Susan Gontaszewski South Ward **North Ward Cr Alex Castle** Cr Joanne Fotakis **North Ward** Cr Jonathan Hallett **South Ward North Ward** Cr Dan Loden Cr Joshua Topelberg **South Ward** Cr Sally Smith **North Ward Cr Ashley Wallace South Ward**

IN ATTENDANCE: David MacLennan Chief Executive Officer

Andrew Murphy Executive Director Infrastructure &

Environment

Meluka Bancroft Executive Manager Corporate Strategy &

Governance

Wendy Barnard Council Liaison Officer

Virginia Miltrup Executive Director Community &

Business Services

Jay Naidoo A/Executive Director Strategy &

Development

Public: No members of the public.

These Minutes were confirmed by the Council as a true and accurate record of the Ordinary Meeting of the Council held on 28 July 2020.

Signed: Mayor Emma Cole

Dated 18 August 2020